# Texas State University System Quarterly Board of Regents Meeting Thursday, November 18, 2021 - 12:30 PM Sam Houston State University Lowman Student Center 1802 Avenue I Huntsville, TX 77340

# AGENDA

| 1. | Log | jistical Agenda   | 4      |
|----|-----|---|--------|
| 2. | Gei | neral Motions   | 6      |
|    | Α.  | TSUS: Approval of Minutes August 2021                                     | 6<br>7 |
|    | В.  | TSUS: Approval of Consent Agenda  | 25     |
|    | C.  | TSUS: Election of Chairman of the Board                                   | 26     |
|    | D.  | TSUS: Election of the First Vice Chairman of the Board                    | 27     |
|    | Ε.  | TSUS: Election of the Second Vice Chairman of the Board                   | 28     |
|    | F.  | TSUS: INFORMATIONAL: Calendar of Upcoming Board Meetings                  | 29     |
| 3. | Aca | ademic and Health Affairs   | 30     |
|    | Α.  | LSCO: New Program Proposal – Cosmetology Operator Certificate and         | 32     |
|    |     | Cosmetology Operator Business Management Associate of Applied             |        |
|    |     | Science Degree  |        |
|    | В.  | LSCO: New Program Proposal – Court Reporting Certificates and             | 34     |
|    |     | Associate of Applied Science Degree                                       |        |
|    | C.  | LSCO: New Program Proposal – Dental Office Basic Certificate and Dental   | 37     |
|    |     | Assisting Associate of Applied Science Degree                             |        |
|    | D.  | LSCO: New Program Proposal - Massage Therapy Certificate and              | 39     |
|    |     | Associate of Applied Science Degree                                       |        |
|    | Ε.  | LSCO: New Program Proposal – Mechanical, Manufacturing, and               | 41     |
|    |     | Maintenance Certificate and Associate of Applied Science Degree           |        |
|    | F.  | LSCO: New Program Proposal – Pharmacy Technology Business                 | 44     |
|    |     | Management Associate of Applied Science Degree                            |        |
|    | G.  | LSCO: New Program Proposal – Production Welder Certificate and            | 46     |
|    |     | Welding Technology Associate of Applied Science Degree                    |        |
|    | Η.  | TSUS: INFORMATIONAL: Certified Enrollment Report Summer 2021              | 48     |
|    | ١.  | TSUS: INFORMATIONAL: Preliminary Enrollment Report Fall 2021              | 53     |
|    | J.  | Academic and Health Affairs CONSENT Agenda                                | 57     |
|    | K.  | LU: CONSENT: Addition of a Graduate Certificate in Fermentation Science   | 58     |
|    |     | and Engineering   |        |
|    | L.  | LU: CONSENT: Addition of a Graduate Certificate in History                | 59     |
|    | М.  | LU: CONSENT: Modification of M.Ed. Degree Plans and Certificate           | 60     |
|    |     | Programs  |        |
|    | Ν.  | SHSU: CONSENT: Certificate Program, Addition—Undergraduate                | 61     |
|    |     | Certificate in Security and Resilience in the Chemical and Energy Sectors |        |
|    | О.  | SHSU: CONSENT: Certificate Program, Addition—Undergraduate                | 63     |
|    |     | Certificate in Security and Resilience in the Transportation Sector       |        |
|    | Ρ.  | SHSU: CONSENT: Certificate Program, Addition—Undergraduate                | 65     |
|    | _   | Certificate in Security and Resilience in the Healthcare Sector           |        |
|    | Q.  | SHSU: CONSENT: Creation of New Departments—Newton Gresham                 | 67     |
|    | _   | Library   |        |
|    | R.  | SHSU: CONSENT: Relocation—Graduate Certificate in Educational             | 69     |
|    |     | Technology  |        |

|    |          | LIT: CONSENT: Addition of a Level I Certificate in Swift Programming<br>LIT: CONSENT: Revision of Associate in Applied Science in Computer | 70<br>71   |
|----|----------|--|------------|
|    | U.       | Information Systems<br>LIT: CONSENT: Revision of Associate in Applied Science in Cyber   | 72         |
|    |          | Security Technology  |            |
|    | V.       | LIT: CONSENT: Revision of Level I Certificate in Cyber Defense<br>Technology   | 73         |
|    | w        | LIT: CONSENT: Revision of Associate in Applied Science in Real Estate  | 74         |
|    |          | LIT: CONSENT: Revision of Associate in Applied Science in Management   | 75         |
|    |          | Development  |            |
|    | Υ.       | LIT: CONSENT: Revision of Level I Certificate in Management  | 76         |
|    | Z.       | Development<br>LIT: CONSENT: Revision of Associate of Applied Science in Accounting  | 77         |
|    | Ζ.       | Technology   | 11         |
|    | AA.      | LIT: CONSENT: Revision of Associate of Applied Science in Child Care   | 78         |
|    |          | and Development  |            |
|    | BB.      | LIT: CONSENT: Revision of Level II Certificate in Child Care Administrator   | 79         |
|    | CC.      | LIT: CONSENT: Revision of Associate of Applied Science in Health   | 80         |
|    |          | Information Technology   |            |
|    |          | LSCO: CONSENT: Program Modification – Dental Assisting Certificate   | 81         |
|    | EE.      | LSCO: CONSENT: Program Modifications – Information Technology  | 82         |
|    |          | Support Assistant Certificates and Information Technology Support<br>Specialist Degree   |            |
|    | FF       | TSUS: CONSENT: Curriculum Changes  | 85         |
|    |          | TSUS: CONSENT: Out-of-State/Out-of-Country Study Programs  | 94         |
| 4. |          | ance and Audit   | 100        |
|    | Α.       | TSUS: Tuition and Fee Rates  | 101        |
|    |          | TSUS: Investment Policy  | 147        |
|    |          | TSUS: INFORMATIONAL: Operating Budget Adjustments FY21   | 171        |
|    |          | TSUS: INFORMATIONAL: Annual Foundation Reports (AFR)   | 211        |
|    | Ε.       | TSUS: INFORMATIONAL: Status of Implementation of Audit and   | 230        |
|    | F        | Compliance Recommendations   | 040        |
|    |          | Finance and Audit CONSENT Agenda   | 249        |
| 5. | G.       | SRSU: CONSENT: Easement Agreement with AEP   | 250<br>252 |
| 5. | A.       | SHSU: Design Development Documents for Recreational Sports   | 252        |
|    | 73.      | Renovation and Expansion   | 200        |
|    | В.       | TSUS: INFORMATIONAL: Planning and Construction Report  | 336        |
|    | C.       | Planning and Construction CONSENT Agenda   | 374        |
|    | D.       | TSUS: CONSENT: Addition to 2022-2027 Capital Improvements Program  | 375        |
| 6. | Rule     | es and Regulations   | 377        |
| _  | Α.       | TSUS: Approval of Rules and Regulations  | 378        |
| 7. |          | ernment Relations  | 390        |
| 8. |          | tracts   | 391        |
|    | Α.       | LU: CONSENT: Employment Contract Amendment with A'Quonesia (Aqua)<br>Franklin as Women's Head Basketball Coach                             | 392        |
|    | В.       | SHSU: CONSENT: Agreement with IMG Learfield Ticket Solutions, LLC  | 393        |
|    | D.<br>С. | SHSU: CONSENT: Contract between Sam Houston State University and   | 395        |
|    | υ.       | Staples, Inc.  | 000        |
|    | D.       | SHSU: CONSENT: Contract with Stephen F. Austin University and RCM  | 396        |
|    |          | Entertainment, L.P., d/b/a Lone Star Sports and Entertainment, for the   |            |
|    |          | Battle of the Piney Woods <sup>2</sup>   |            |

9. Personnel

| Α.      | TSUS: CONSENT: Faculty Personnel   | 399 |
|---------|--|-----|
| 10. Mis | cellaneous   | 462 |
| Α.      | SRSU: Naming of the Randy Jackson Field House                              | 463 |
| В.      | TSUS: Conferring of Regents' Professor Award (SHSU: Helena Halmari)        | 465 |
| С.      | TSUS: Conferring of Regents' Professor Award (TXST: Susan Morrison)        | 467 |
| D.      | TSUS: Conferring of Regents' Professor Award (TXST: Rodney Rohde)          | 469 |
| Ε.      | TSUS: Conferring of Regents' Student Scholar Award (LU: Taliah Belcher)    | 471 |
| F.      | TSUS: Conferring of Regents' Student Scholar Award (SHSU: Carolyn<br>Jess) | 473 |
| G.      | TSUS: Conferring of Regents' Student Scholar Award (SRSU: Gabriela         | 475 |
|         | Olivas)  |     |
| Η.      | TSUS: Conferring of Regents' Student Scholar Award (TXST: Lauren           | 477 |
|         | Green)   |     |
| I.      | TSUS: CONSENT: Gift Report   | 479 |
| 11. Pre | sidents Report   | 507 |

# THE TEXAS STATE UNIVERSITY SYSTEM BOARD OF REGENTS MEETING Sam Houston State University November 18-19, 2021

President's Office Administration Building, Room 303 Huntsville, TX 77340 Phone: (936) 294-1013 University Hotel 1610 Bobby K. Marks Drive Huntsville, TX 77341 Phone: (936) 291-2151

#### Hospitality Room - University Hotel, Bluebonnet Room (off Hotel Lobby)

 Wednesday:
 4:30 p.m. - 6:00 p.m.

 8:30 p.m. - 11:00 p.m.

 Thursday:
 Early Riser Continental Breakfast: 7:00 a.m. - 9:00 a.m.

 4:30 p.m. - 6:00 p.m.

 8:30 p.m. - 11:00 p.m.

 8:30 p.m. - 11:00 p.m.

 Friday:

 Early Riser Continental Breakfast: 7:00 a.m. - 9:00 a.m.

#### Thursday – November 18

| 8:45 - 9:15 a.m. | Golf Carts depart hotel lobby to Presidents' Meeting and Chief Finance Officers Meeting  |
|------------------|--|
| 9:00 a.m.        | Presidents' Meeting (Presidents and Chancellor Only)<br>Lowman Student Center (LSC), Room 323  |
| 9:30 a.m.        | Chief Finance Officers (Staff Only)<br>Lowman Student Center (LSC), Room 325   |
| 9:45 a.m.        | Golf Carts depart hotel lobby to<br>Chief Student Affairs Officers Meeting   |
| 10:00 a.m.       | Chief Student Affairs Officers (Staff Only)<br>Lowman Student Center (LSC), Room 320   |
| 11:30 a.m.       | Lunch<br>Lowman Student Center (LSC), White Ballroom B   |
| 12:30 p.m.       | BOARD OF REGENTS MEETING<br>Lowman Student Center (LSC), White Ballroom A  |
| 12:30 p.m.       | Convene in Open Session  |
|                  | 1. Welcome/Remarks by Chairman   |
|                  | 2. Approval of Previous Meeting Minutes  |
|                  | 3. Update from THECB Commissioner Harrison Keller  |
|                  | <ul> <li>4. Reports &amp; Motions <ul> <li>Academic and Health Affairs</li> <li>Finance and Audit</li> <li>Planning and Construction</li> <li>Government Relations</li> <li>Contracts</li> <li>Personnel</li> <li>Miscellaneous</li> </ul> </li> </ul> |

~2:00 p.m. Recess into Executive Session

•

- Personnel, Legal and Real Estate Matters
  - Chancellor Reviews: Dr. Denise Trauth, TXST
    - Dr. Betty Reynard, LSCPA
- ~2:00 p.m. Breakout Meetings (*will convene when Open Session concludes*)

Academic & Health Affairs (Staff Only) LSC, Room 323 Finance (Staff Only) LSC, Room 325 Student Affairs (Staff Only) LSC, Room 320 Student Advisory Board LSC, Room 324

- 5:45 p.m. Meet in hotel lobby to depart for reception/dinner
- 6:00 p.m. Reception/Dinner Lowman Student Center, Orange Ballroom (Business Attire)

#### Friday – November 19

- 8:45 a.m. Golf Carts depart hotel lobby
- 9:00 a.m. Student Advisory Board Breakfast (Regents, Chancellor, and Presidents) Lowman Student Center (LSC), Room 241 A&B
- 9:00 a.m. Breakfast for Remaining Attendees Lowman Student Center (LSC), White Ballroom B

10:00 a.m. <u>BOARD OF REGENTS MEETING</u> Lowman Student Center (LSC), White Ballroom A

- 1. Welcome/Remarks by Chairman
- 2. Student Advisory Board Report
- 3. Campus Update Sam Houston State University Dr. Michael Stephenson
- 4. Regents' Awards (Professor and Student Scholar)
- 5. Foundation Update Mr. Mike Wintemute
- 6. Reports & Motions General Motions/Consent Agenda
- 7. Public Comments
- 8. Adjourn

\*Boxed Lunches available in LSC, White Ballroom B

as of 11/2/21 LT

# Texas State University System General Motions

# 2. General Motions

- 2.A. TSUS: Approval of Minutes August 2021
- 2.B. TSUS: Approval of Consent Agenda
- 2.C. TSUS: Election of Chairman of the Board
- 2.D. TSUS: Election of the First Vice Chairman of the Board
- 2.E. TSUS: Election of the Second Vice Chairman of the Board
- 2.F. TSUS: INFORMATIONAL: Calendar of Upcoming Board Meetings

# **TSUS: Approval of Minutes August 2021**

Upon motion of Regent \_\_\_\_\_\_, seconded by Regent \_\_\_\_\_, it was ordered that:

The minutes of the quarterly Board of Regents meeting held August 12 - 13, 2021, be approved.

# **MINUTES**

# OF

# THE BOARD OF REGENTS

# OF

# THE TEXAS STATE UNIVERSITY SYSTEM

**Quarterly Board Meeting** 

August 12 - 13, 2021

# TABLE OF CONTENTS

|        | IITTEE MEETINGS                      |   |
|--------|--------------------------------------|---|
|        | ADEMIC AND HEALTH AFFAIRS COMMITTEE  |   |
|        | ANNING AND CONSTRUCTION COMMITTEE    |   |
|        | JANCE AND AUDIT COMMITTEE            |   |
| RU     | ILES AND REGULATIONS COMMITTEE       | 8 |
| BOARI  | D OF REGENTS MEETING                 | 9 |
| Ι.     | CALL TO ORDER                        | 9 |
| II.    | ATTENDANCE                           |   |
| III.   | WELCOME REMARKS                      |   |
| IV.    | CHANCELLOR'S COMMENTS                |   |
| V.     | APPROVAL OF MINUTES                  |   |
| VI.    | ACADEMIC AND HEALTH AFFAIRS          | 9 |
| VII.   | FINANCE AND AUDIT1                   |   |
| VIII.  | PLANNING AND CONSTRUCTION1           |   |
| IX.    | RULES AND REGULATIONS1               |   |
| Х.     | GOVERNMENTAL RELATIONS1              | 2 |
| XI.    | CONTRACTS1                           |   |
| XII.   | PERSONNEL1                           |   |
| XIII.  | MISCELLANEOUS1                       |   |
| XIV.   | RECESS TO EXECUTIVE SESSION1         |   |
| XV.    | RECONVENE IN OPEN SESSION1           | 5 |
| XVI.   | RECESS OPEN SESSION1                 | 5 |
| XVII.  | RECONVENE1                           |   |
| XVIII. | STUDENT ADVISORY BOARD (SAB) REPORT1 | 6 |
| XIX.   | CAMPUS UPDATE1                       | 6 |
| XX.    | TSUS FOUNDATION UPDATE1              |   |
| XXI.   | APPROVAL OF CONSENT AGENDA1          |   |
| XXII.  | GENERAL MOTIONS1                     |   |
| XXIII. | PUBLIC COMMENTS1                     | - |
| XXIV.  | ADJOURNMENT1                         | 6 |
| CONS   | ENT/APPENDIX1                        | 7 |

# **COMMITTEE MEETINGS**

The committee meetings were each held prior to the Board of Regents meeting via teleconference as follows:

| • | Academic and Health Affairs | August 2, 2021 | 2:00 p.m.  | CDT |
|---|-----------------------------|----------------|------------|-----|
| • | Finance and Audit           | August 3, 2021 | 11:00 a.m. | CDT |
| • | Planning and Construction   | August 3, 2021 | 2:00 p.m.  | CDT |
| • | Rules and Regulations       | August 4, 2021 | 11:00 a.m. | CDT |

# ACADEMIC AND HEALTH AFFAIRS COMMITTEE

#### **Committee Members**

Regent Garry Crain, Committee Chair; Regent Nicki Harle; Regent Stephen Lee

#### Call to Order

The Academic and Health Affairs Committee of the Texas State University System was called to order on August 2, 2021 at 2:00 p.m. CDT by Committee Chair Garry Crain. The meeting was held telephonically.

#### Present

Regent Garry Crain, Committee Chair; Regent Nicki Harle; Regent Stephen Lee

#### **Also Present**

Regent Don Flores; Student Regent Camile Settegast; Dr. Brian McCall, Chancellor; Dr. John Hayek, Vice Chancellor for Academic and Health Affairs; Mr. Daniel Harper, Vice Chancellor and Chief Financial Officer; Mr. Sean Cunningham, Vice Chancellor for Governmental Relations; Ms. Nelly Herrera, Vice Chancellor and General Counsel; Mr. Derrick Alexander, Director of Creative Services; Ms. Laura Tibbitts, Director of Administration; various component campus representatives

#### Absent

None

#### **Discussion Items**

Committee Chair Garry Crain called on Dr. John Hayek to present the agenda items.

Dr. Hayek presented LU: New Degree - Bachelor of Science degree in Sport and Recreational Management. The committee approved the item to be taken to the full Board.

- Dr. Hayek briefly outlined the Consent Agenda items, which consisted of:
- LU: Addition of a Graduate Certificate in Sustainable Infrastructure Engineering in the Department of Civil and Environmental Engineering
- LU: Addition of Online Offering for the Bachelor of Business Administration (BBA) majors of Marketing, Human Resources Management and Finance
- LU: Addition of Two Graduate Certificate Programs in the Department of Nutrition, Hospitality & Human Services
- LU: Existing Degree Program Title Change and CIP Code Change Requests
- LU: Modification of the Degree Program of Master of Science in Applied Psychology Clinical Psychology Concentration
- LU: Modification of the Degree Program of Master of Science in Nutrition
- LU: Modification of the Degree Program of Master of Science in Speech-Language Pathology
- LU: New MBA Concentration in Accounting
- LU: Proposed Changes to Bachelor of Science in Studio Art, Art Education Concentration
- LU: Proposed Changes to Bachelor of Business Administration (BBA) Accounting Degree
- LU: Proposed Changes to Bachelor of Arts in American Sign Language Tracks
- LU: Proposed Changes to Bachelor of Business Administration (BBA) Finance Degree
- LU: Revision of Bachelor of Arts in Music Degree Plan
- LU: Revision of Bachelor of Music with Teacher Certification- Choir Degree Plan
- LU: Revision of Bachelor of Music with Teacher Certification- Band Degree Plan

- SHSU: Continued Authorization of the Sam Houston State University Charter School
- SHSU: Semester Credit Hour (SCH) Change Request—Doctor of Osteopathic Medicine
- SHSU: Semester Credit Hour (SCH) Change Request— Master of Science in Statistics
- SHSU: Degree Program Deletion: Master of Education in Instructional Leadership
- SRSU: Relocation Communication Program to Department of Behavioral and Social Sciences
- TXST: Change the Name of the Department of Geography to the Department of Geography and Environmental Studies
- LIT: Revision of Associate of Applied Science in Health Information Technology
- LIT: Revision of Level I Certificate in Health Informatics
- LIT: Revision of Level II Certificate in Medical Coding Specialist
- LSCPA: Modification of Level One Certificate and AAS Degree in Graphic Design
- **TSUS:** Curriculum Changes
- TSUS: Out-of-State/Out-of-Country Course Offerings

The committee approved the items to be included on the Consent Agenda.

#### Adjournment

There being no further business before the Committee, Committee Chair Garry Crain adjourned the meeting at 2:28 p.m. CDT.

# PLANNING AND CONSTRUCTION COMMITTEE

#### **Committee Members**

Regent Bill Scott, Committee Chair; Regent Duke Austin; Regent Alan Tinsley

#### Call to Order

The Planning and Construction Committee of the Texas State University System was called to order on August 3, 2021 at 2:01 p.m. CDT by Committee Chair Bill Scott. The meeting was held telephonically.

#### Present

Regent Bill Scott, Committee Chair; Regent Duke Austin; Regent Alan Tinsley

#### **Also Present**

Regent Don Flores; Student Regent Camile Settegast; Dr. Brian McCall, Chancellor; Mr. Daniel Harper, Vice Chancellor and Chief Financial Officer; Ms. Nelly Herrera, Vice Chancellor and General Counsel; Ms. Therese Sternenberg, Assistant Vice Chancellor; Mr. Peter Maass, Director of Capital Projects Administration; Mr. Derrick Alexander, Director of Creative Services; Ms. Candice Woodruff, Director of Policy & Planning; Ms. Laura Tibbitts, Director of Administration; various component campus representatives

#### Absent

None

#### **Discussion Items**

Committee Chair Bill Scott called on Mr. Daniel Harper to present the agenda items.

Mr. Harper presented SRSU: Sul Ross State University Campus Master Plan. The committee approved the item to be taken to the full Board.

Mr. Harper presented TSUS: Planning and Construction Report. This item was informational only. No action was taken.

Mr. Harper briefly outlined the Consent Agenda item, which consisted of:

TSUS: Addition to 2022-2027 Capital Improvements Program.

The committee approved the item to be included on the Consent Agenda.

#### Adjournment

There being no further business before the Committee, Committee Chair Bill Scott adjourned the meeting at 2:08 p.m. CDT.

# FINANCE AND AUDIT COMMITTEE

#### **Committee Members**

Regent Duke Austin, Committee Chair; Regent Don Flores; Regent Bill Scott; Regent Alan Tinsley

#### Call to Order

The Finance and Audit Committee of the Texas State University System was called to order on August 3, 2021 at 11:04 a.m. CDT by Committee Chair Duke Austin. The meeting was held telephonically.

#### Present

Regent Duke Austin, Committee Chair; Regent Don Flores; Regent Bill Scott; Regent Alan Tinsley

#### **Also Present**

Regent Charlie Amato; Student Regent Camile Settegast; Dr. Brian McCall, Chancellor; Mr. Daniel Harper, Vice Chancellor and Chief Financial Officer; Ms. Carole Fox, Chief Audit Executive; Ms. Nelly Herrera, Vice Chancellor and General Counsel; Dr. John Hayek, Vice Chancellor for Academic and Health Affairs; Ms. Kelly Wintemute, Compliance Officer; Mr. Pierce Mitchell, Assistant Vice Chancellor for Governmental Relations; Mr. Derrick Alexander, Director of Creative Services; Ms. Candice Woodruff, Director of Policy & Planning; Ms. Laura Tibbitts, Director of Administration; various component campus representatives

#### Absent

None

#### **Discussion Items**

Committee Chair Duke Austin called on Mr. Daniel Harper to present the agenda items. Mr. Harper asked Ms. Carole Fox to present one of the agenda items.

Mr. Harper presented TSUS: Operating Budgets for Fiscal Year 2022 and asked each institution to provide an overview of its FY 2022 Operating Budget. The committee approved the item to be taken to the full Board.

Ms. Fox presented TSUS: Fiscal Year 2022 Audit and Compliance Plan. The committee approved the item to be taken to the full Board.

Mr. Harper presented TSUS: Status of Implementation of Audit and Compliance Recommendations. This item was informational only. No action was taken.

#### Adjournment

There being no further business before the Committee, Committee Chair Duke Austin adjourned the meeting at 11:47 a.m. CDT.

# **Committee Members**

Regent Don Flores, Committee Chair; Regent Sheila Faske; Regent Alan Tinsley

#### Call to Order

The Rules and Regulations Committee of the Texas State University System was called to order on August 4, 2021 at 11:00 a.m. CDT by Committee Chair Don Flores. The meeting was held telephonically.

#### Present

Regent Don Flores, Committee Chair; Regent Sheila Faske; Regent Alan Tinsley

#### Also Present

Regent Charlie Amato; Student Regent Camile Settegast; Dr. Brian McCall, Chancellor; Ms. Nelly Herrera, Vice Chancellor and General Counsel; Mr. Daniel Harper, Vice Chancellor and Chief Financial Officer; Dr. John Hayek, Vice Chancellor for Academic and Health Affairs; Ms. Carole Fox, Chief Audit Executive; Ms. Therese Sternenberg, Assistant Vice Chancellor; Mr. Pierce Mitchell, Assistant Vice Chancellor for Governmental Relations; Mr. Derrick Alexander, Director of Creative Services; Ms. Candice Woodruff, Director of Policy & Planning; various component campus representatives

#### Absent

None

#### **Discussion Item**

Committee Chair Don Flores called on Ms. Nelly Herrera to present the agenda item.

Ms. Herrera briefly outlined the Consent Agenda item, which consisted of:

TSUS: Approval of Rules and Regulations.

The proposed rule changes consist of three System rules.

Regent Tinsley, on behalf of Regent Scott, presented a change to the proposed language in Paragraph 4.31 of Chapter II, Financial Reports and Annual Operating Budgets. Regent Tinsley made a motion, and it was seconded by Regent Amato.

Regent Tinsley, on behalf of Regent Scott, presented a change to the proposed language in Paragraph 6.(18)(1) of Chapter III, Investment Policy. Regent Tinsley made a motion, and it was seconded by Regent Amato.

The committee approved the item to be included on the Consent Agenda with the above proposed changes to the two rules and the third rule regarding Information Technology as presented.

# Adjournment

There being no further business before the Committee, Committee Chair Don Flores adjourned the meeting at 11:13 a.m. CDT.

#### **BOARD OF REGENTS MEETING**

#### I. CALL TO ORDER

The Quarterly Board of Regents meeting of The Texas State University System was called to order on Thursday, August 12, 2021 at 12:30 p.m. CDT by Chairman of the Board Charlie Amato. The meeting was held in the Espino Conference Rooms of the Morgan University Center at Sul Ross State University, located at 400 N. Harrison, Alpine, Texas. Noting the presence of a quorum, Chairman Amato called upon Regent Don Flores to lead in the United States flag pledge, Regent Nicki Harle to lead in the Texas flag pledge, and Regent Alan Tinsley to deliver the invocation.

#### II. ATTENDANCE

#### Present

Chairman Charlie Amato First Vice Chairman Duke Austin Second Vice Chairman Garry Crain Regent Don Flores Regent Nicki Harle Regent Alan Tinsley Student Regent Camile Settegast Absent Regent Sheila Faske Regent Stephen Lee Regent Bill Scott

# Also Present

Chancellor Brian McCall; President Jaime Taylor, LU; President Alisa White, SHSU; President Pete Gallego, SRSU; President Lonnie Howard, LIT; President Thomas Johnson, LSCO; President Betty Reynard, LSCPA

# III. WELCOME REMARKS

Chairman Amato welcomed all present. Chairman Amato also welcomed new regents, Ms. Sheila Faske, Mr. Stephen Lee, and Student Regent Camile Settegast and welcomed back Regent Alan Tinsley who was reappointed. Regent Sheila Faske and Regent Stephen Lee were unable to attend the meeting.

# IV. CHANCELLOR'S COMMENTS

Chancellor Brian McCall introduced Dr. Jaime Taylor, the new president for Lamar University.

# V. APPROVAL OF MINUTES

Upon motion of Regent Flores, seconded by Regent Austin, with all Regents voting aye, it was ordered that the minutes of the quarterly Board of Regents meeting held May 20 – 21, 2021 are approved.

Upon motion of Regent Crain, seconded by Regent Harle, with all Regents voting aye, it was ordered that the minutes of the special called telephonic Board of Regents meeting held June 30, 2021 are approved.

# VI. ACADEMIC AND HEALTH AFFAIRS

Regent Garry Crain, Chair of the Academic and Health Affairs Committee, presented the following agenda item:

# 2021-73 LU: New Degree - Bachelor of Science degree in Sport and Recreational Management

Upon motion of Regent Crain, seconded by Regent Harle, with all Regents voting aye, it was ordered that Lamar University is authorized to offer a Bachelor of Science degree in Sport and Recreational Management (in all modes: on campus, online, and hybrid) that will provide workforce-focused training in cutting-edge topics in human resource and facility management, marketing, event promotion, budgeting and programming for recreational and sport organizations. This program would begin effective Fall 2022, following notification to the Texas Higher Education Coordinating Board and Commission on Colleges of the Southern Association of Colleges and Schools.

Regent Crain noted that the following items are found on the Consent Agenda:

- LU: Addition of a Graduate Certificate in Sustainable Infrastructure Engineering in the Department of Civil and Environmental Engineering
- LU: Addition of Online Offering for the Bachelor of Business Administration (BBA) majors of Marketing, Human Resources Management and Finance
- LU: Addition of Two Graduate Certificate Programs in the Department of Nutrition, Hospitality & Human Services
- LU: Existing Degree Program Title Change and CIP Code Change Requests
- LU: Modification of the Degree Program of Master of Science in Applied
   Psychology Clinical Psychology Concentration
- LU: Modification of the Degree Program of Master of Science in Nutrition
- LU: Modification of the Degree Program of Master of Science in Speech-Language Pathology
- LU: New MBA Concentration in Accounting
- LU: Proposed Changes to Bachelor of Science in Studio Art, Art Education Concentration
- LU: Proposed Changes to Bachelor of Business Administration (BBA) Accounting Degree
- LU: Proposed Changes to Bachelor of Arts in American Sign Language Tracks
- LU: Proposed Changes to Bachelor of Business Administration (BBA) Finance Degree
- LU: Revision of Bachelor of Arts in Music Degree Plan
- LU: Revision of Bachelor of Music with Teacher Certification- Choir Degree Plan
- LU: Revision of Bachelor of Music with Teacher Certification- Band Degree Plan
- SHSU: Continued Authorization of the Sam Houston State University Charter School
- SHSU: Semester Credit Hour (SCH) Change Request—Doctor of Osteopathic Medicine
- SHSU: Semester Credit Hour (SCH) Change Request— Master of Science in Statistics
- SHSU: Degree Program Deletion: Master of Education in Instructional Leadership
- SRSU: Relocation Communication Program to Department of Behavioral and Social Sciences
- TXST: Change the Name of the Department of Geography to the Department of Geography and Environmental Studies
- LIT: Revision of Associate of Applied Science in Health Information Technology
- LIT: Revision of Level I Certificate in Health Informatics

- LIT: Revision of Level II Certificate in Medical Coding Specialist
- LSCPA: Modification of Level One Certificate and AAS Degree in Graphic Design
- TSUS: Curriculum Changes
- TSUS: Out-of-State/Out-of-Country Course Offerings

These items were voted on and passed under the approval of the Consent Agenda. These items can be found immediately following the meeting minutes.

# VII. FINANCE AND AUDIT

Regent Duke Austin, Chair of the Finance and Audit Committee, presented the following agenda items:

# 2021-74 TSUS: Operating Budgets for Fiscal Year 2022

Upon motion of Regent Austin, seconded by Regent Tinsley, with all Regents voting aye, it was ordered that the Fiscal Year 2022 Operating Budgets for Components of the Texas State University System are approved.

# 2021-75 TSUS: Fiscal Year 2022 Audit and Compliance Plan

Upon motion of Regent Austin, seconded by Regent Flores, with all Regents voting aye, it was ordered that the Fiscal Year 2022 Audit and Compliance Plan for the Texas State University System is approved.

#### Informational Item – TSUS: Status of Implementation of Audit and Compliance Recommendations

The Status of Implementation of Audit and Compliance Recommendations were presented as an informational item only. No action was taken.

# VIII. PLANNING AND CONSTRUCTION

Regent Duke Austin, committee member of the Planning and Construction Committee, introduced Mr. Shad Comeaux of Freese and Nichols to present the Sul Ross State University Campus Master Plan.

Regent Duke Austin, committee member of the Planning and Construction Committee, presented the following agenda items:

# 2021-76 SRSU: Sul Ross State University Campus Master Plan

Upon motion of Regent Austin, seconded by Regent Crain, with all Regents voting aye, it was ordered that the 2021-2031 Campus Master Plan for Sul Ross State University is approved.

# Informational Item – TSUS: Planning and Construction Report

The Planning and Construction Report was presented as an informational item only. No action was taken.

Regent Austin noted that the following item is found on the Consent Agenda:

• TSUS: Addition to 2022-2027 Capital Improvements Program

This item was voted on and passed under the approval of the Consent Agenda. This item can be found immediately following the meeting minutes.

# IX. RULES AND REGULATIONS

Regent Flores, Chair of the Rules and Regulations Committee, noted that the following item is found on the Consent Agenda:

• TSUS: Approval of Rules and Regulations

This item, with changes as discussed and approved at the Rules and Regulations Committee meeting, was voted on and passed under the approval of the Consent Agenda. This item can be found immediately following the meeting minutes.

# X. GOVERNMENTAL RELATIONS

Chairman Amato called on Regent Harle, who asked Vice Chancellor Sean Cunningham to make a brief report. Vice Chancellor Cunningham presented a legislative update concerning state and federal issues that have the potential to impact the Texas State University System.

# XI. CONTRACTS

Chairman Amato noted that all contracts are on the Consent Agenda and that Ms. Nelly Herrera, Vice Chancellor and General Counsel, is available to answer any questions.

**SHSU: Contract for Student Financial Planning Services with Oracle America, Inc.** The contract commencing September 1, 2021, for a period not to exceed three years, for student financial planning services between Sam Houston State University and Oracle America, Inc. in an amount projected to be \$1,341,649.08, is approved.

# TXST: Contract Amendment for Shuttle Services with Transdev, Inc.

The Amendment to the contract between Texas State University and Transdev, Inc., changing the three-year extension to three one-year extensions and providing the University with a right of refusal to purchase the bus fleet for an amount not to exceed \$2,500,000, is approved.

# TXST: Contract with Texas A&M University for an Intercollegiate Football Game

The contract between Texas State University and Texas A&M University for an intercollegiate football game to be held on September 4, 2027, at Kyle Field in College Station, Texas, is approved.

# TXST: Contracts for Temporary Personnel/Skilled Labor Services with Priority Personnel, Inc., Key Staff, Inc., Infojini, Inc., and Midtown Personnel, Inc.

The contracts for temporary personnel/skilled labor services between Texas State University and Priority Personnel, Inc., Key Staff, Inc., Infojini, Inc., and Midtown Personnel, Inc., commencing on September 1, 2021, for a period of three years, with a possible two-year renewal, individually in amounts not to exceed \$5,000,000, and with total expenditures between all four not to exceed \$6,000,000, is approved.

# XII. PERSONNEL

Chairman Amato noted that the following item is found on the Consent Agenda:

• TSUS: Faculty Matters

This item was voted on and passed under the approval of the Consent Agenda. This item can be found immediately following the meeting minutes.

# XIII. MISCELLANEOUS

Chairman Amato presented the following agenda items:

# 2021-77 SRSU: Naming the Christine Young Robinson Mall

Upon motion of Regent Flores, seconded by Regent Tinsley, with all Regents voting aye, it was ordered that Sul Ross State University is authorized to name the University Mall the Christine Young Robinson University Mall.

# 2021-78 TXST: Resolution Honoring Vice President for Student Affairs Dr. Joanne H. Smith

Upon motion of Regent Flores, seconded by Regent Crain, with all Regents voting aye, it was ordered that the following resolution be adopted honoring Dr. Joanne H. Smith in recognition of twenty-eight years of distinguished service to Texas State University and The Texas State University System.

# **Resolution Honoring Dr. Joanne H. Smith**

Whereas, Dr. Joanne Smith, Vice President for Student Affairs, retired from Texas State University in May 2020, following more than twenty-eight years of highly-praised and loudly-applauded leadership and service to the university's students, faculty, and staff; and,

Whereas, Dr. Smith provided six years of highly-praised and loudly-applauded leadership and service to Arizona State University serving as assistant director of operations in residence life; and,

Whereas, Dr. Smith provided ten years of highly-praised and loudly-applauded leadership and service to McPherson College as director of housing and orientation and assistant dean of students and minority counselor; and,

Whereas, Dr. Smith provided a total of forty-four years of excellent and revered service to higher education in leadership positions outlined forthwith; and,

Whereas, Dr. Smith earned a bachelor's degree in elementary education and mathematics from Edinboro University of Pennsylvania, a master's degree in student personnel and guidance from Wichita State University, and a Ph.D. in student personnel administration from Kansas State University, preparing herself for a career in higher education; and,

Whereas, Dr. Smith joined Texas State University in 1992 as director of residence life and was promoted to associate vice president for student affairs and director of enrollment management in 2000, and, beginning in 2005, led the university's student affairs division with clear vision, careful attention, abundant skill, and an unwavering commitment to student success, guiding the university through unprecedented growth, achievement, and recognition; and, Whereas, Dr. Smith held and valued the title of Assistant Professor, was one of the founding faculty members of the Student Affairs in Higher Education master's program, and had many opportunities to educate and engage students; and,

Whereas, Dr. Smith exemplifies a commitment to serve through significant, continued, and unselfish service and leadership activities that have benefited both Texas State University and the profession as a whole; and,

Whereas, Dr. Smith was awarded the Esther Lloyd-Jones Professional Service Award by the American College Personnel Association and the Dr. Kent L. Gardner Award by the Association of Fraternity/Sorority Advisors; and,

Whereas, Dr. Smith actively participated in and provided leadership through her appointment to, membership in, and service on numerous national, state, and regional associations including the American College Personnel Association, the National Association of Student Personnel Administrators, the Association of College and University Housing Officers-International, and the Southwest Association of College and University Housing Officers; and,

Whereas, Dr. Smith provided professional service to many national, state, and regional public and private entities through invited talks, lectures, professional presentations, and consultancies; and,

Whereas, Dr. Smith provided solid support and appreciated guidance to the Texas State University President as a respected and trusted member of the President's Cabinet for fifteen years; and,

Whereas, Dr. Smith expressed in so many ways her love of the Texas State University Bobcat Family; and,

Whereas, Dr. Smith is enthusiastically nominated, strongly endorsed, and wholeheartedly supported by students, faculty, staff, and administrators, from Texas State University and beyond, for this important recognition; and,

Whereas, Dr. Smith is joined on this pride-filled occasion by her many friends and colleagues;

Now, Therefore, Be It Resolved, that the Board of Regents of The Texas State University System enthusiastically and unanimously adopt this Resolution, recognizing Dr. Joanne H. Smith and thanking her for her service to The Texas State University System, its component institutions, and their students, faculty, and staff.

Adopted by the Board of Regents of The Texas State University System on this twelfth day of August 2021.

Chairman Amato noted that the following item is found on the Consent Agenda:

• TSUS: Gift Reports

This item was voted on and passed under the approval of the Consent Agenda. This item can be found immediately following the meeting minutes.

# XIV. RECESS TO EXECUTIVE SESSION

Chairman Amato recessed the Board to Executive Session at 1:14 p.m. CDT in accordance with *Chapter 551* of the Texas *Government Code* to discuss legal, real estate and personnel issues.

# XV. RECONVENE IN OPEN SESSION

The Board reconvened in open session at 3:02 p.m. CDT on Thursday, August 12, 2021.

# XVI. RECESS OPEN SESSION

At 3:02 p.m. CDT, Chairman Amato recessed the meeting until the following morning.

# XVII. RECONVENE

The Quarterly Board of Regents meeting of the Texas State University System was reconvened on Friday, August 13, 2021 at 10:00 a.m. CDT by Chairman of the Board Charlie Amato. The meeting was held in the Espino Conference Rooms of the Morgan University Center at Sul Ross State University, located at 400 N. Harrison, Alpine, Texas. A quorum was present. Regents Sheila Faske, Stephen Lee, and Bill Scott are absent.

# XVIII. STUDENT ADVISORY BOARD (SAB) REPORT

Chairman Amato asked each president to introduce his or her respective students to the Board. SAB members reported to the Board. The SAB report included a welcome and a written report distributed to the Regents covering topics such as Covid-19, mental health, emergency readiness plans, and fees.

#### XIX. CAMPUS UPDATE

Chairman Amato called on President Pete Gallego to present a campus update for Sul Ross State University.

#### XX. TSUS FOUNDATION UPDATE

Mr. Mike Wintemute, Executive Director of the Foundation, made a presentation to the Board regarding the current status of Foundation funds, awards and scholarships.

# XXI. APPROVAL OF CONSENT AGENDA

#### 2021-79 TSUS: Approval of Consent Agenda

Upon motion of Regent Amato, seconded by Regent Crain, with all Regents voting aye, the Board acknowledge those items on the Consent Agenda which have been reviewed and approved at the campus level as being presented to the board for informational purposes only, and that all other items on the Consent Agenda that are not for informational purposes only, are approved.

#### XXII. GENERAL MOTIONS

Chairman Amato outlined one general informational item regarding the schedule of upcoming board meetings:

Dates: Host: City:

November 18 – 19, 2021 Sam Houston State University Huntsville

# XXIII. PUBLIC COMMENTS

Chairman Amato called for public comments. There were no public comments.

#### XXIV. ADJOURNMENT

Chairman Amato adjourned the meeting at 10:55 a.m. CDT.

Attested by: Brian McCall, Ph.D. Chancellor and Secretary to the Board

# **CONSENT/APPENDIX**

# **TSUS:** Approval of Consent Agenda

| Upon motion of Regent | , seconded by Regent, |
|-----------------------|-----------------------|
| it was ordered that:  |                       |

The Board acknowledge those items on the Consent Agenda which have been reviewed and approved at the campus level as being presented to the board for informational purposes only, and that all other items on the Consent Agenda that are not for informational purposes only, be approved.

#### Background

This clarification is provided to acknowledge items presented to the Board for informational purposes only, and those items presented for approval, on the Consent Agenda. Because Consent Agenda items have been reviewed at the System and campus levels and are otherwise considered routine in nature, the Board determines it to be in the public interest that such items be approved under one vote unless any board member requests that an item(s) be removed for separate discussion and vote. *Consent items are found at the end of each section.* 

#### **TSUS: Election of Chairman of the Board**

Upon motion of Regent \_\_\_\_\_\_, seconded by Regent \_\_\_\_\_, it was ordered that:

Regent \_\_\_\_\_\_ be elected as Chairman of the Board to serve a term, commencing immediately upon passage of this motion, and ending in November 2022.

# Explanation

The Texas State University System chairman is elected by majority vote of the Board at the November meeting each year as per *Rules and Regulations, Chapter I, Sub-paragraph 5.1.* 

# TSUS: Election of the First Vice Chairman of the Board

Upon motion of Regent \_\_\_\_\_\_, seconded by Regent \_\_\_\_\_, it was ordered that:

Regent \_\_\_\_\_\_ be elected as the First Vice Chairman of the Board to serve a term commencing immediately upon passage of this motion, and ending in November 2022.

# Explanation

The Texas State University System first vice chairman is elected by majority vote of the Board at the November meeting each year, as per *Rules and Regulations, Chapter I, Sub-paragraph 5.1*.

#### TSUS: Election of the Second Vice Chairman of the Board

Upon motion of Regent \_\_\_\_\_\_, seconded by Regent \_\_\_\_\_, it was ordered that:

Regent \_\_\_\_\_\_ be elected as the Second Vice Chairman of the Board to serve a term commencing immediately upon passage of this motion, and ending in November 2022.

# Explanation

The Texas State University System second vice chairman is elected by majority vote of the Board at the November meeting each year as per *Rules and Regulations, Chapter I, Sub-*paragraph 5.1.

# TSUS: INFORMATIONAL: Calendar of Upcoming Board Meetings

| <u>Dates:</u>          | Host:                         | <u>City:</u> |
|------------------------|-------------------------------|--------------|
| February 17 – 18, 2022 | Lamar University              | Beaumont     |
| May 19 – 20, 2022      | Sam Houston State University  | Huntsville   |
| August 11 – 12, 2022   | Texas State University System | Austin       |
| November 17 – 18, 2022 | Texas State University        | San Marcos   |

#### Texas State University System Academic and Health Affairs

Garry Crain, Chair Nicki Harle Stephen Lee

#### 3. Academic and Health Affairs

- 3.A. LSCO: New Program Proposal Cosmetology Operator Certificate and Cosmetology Operator Business Management Associate of Applied Science Degree
- 3.B. LSCO: New Program Proposal Court Reporting Certificates and Associate of Applied Science Degree
- 3.C. LSCO: New Program Proposal Dental Office Basic Certificate and Dental Assisting Associate of Applied Science Degree
- 3.D. LSCO: New Program Proposal Massage Therapy Certificate and Associate of Applied Science Degree
- 3.E. LSCO: New Program Proposal Mechanical, Manufacturing, and Maintenance Certificate and Associate of Applied Science Degree
- 3.F. LSCO: New Program Proposal Pharmacy Technology Business Management Associate of Applied Science Degree
- 3.G. LSCO: New Program Proposal Production Welder Certificate and Welding Technology Associate of Applied Science Degree
- 3.H. TSUS: INFORMATIONAL: Certified Enrollment Report Summer 2021
- 3.I. TSUS: INFORMATIONAL: Preliminary Enrollment Report Fall 2021

# 3.J. Academic and Health Affairs CONSENT Agenda

- 3.K. LU: CONSENT: Addition of a Graduate Certificate in Fermentation Science and Engineering
- 3.L. LU: CONSENT: Addition of a Graduate Certificate in History
- 3.M. LU: CONSENT: Modification of M.Ed. Degree Plans and Certificate Programs
- 3.N. SHSU: CONSENT: Certificate Program, Addition—Undergraduate Certificate in Security and Resilience in the Chemical and Energy Sectors
- 3.O. SHSU: CONSENT: Certificate Program, Addition—Undergraduate Certificate in Security and Resilience in the Transportation Sector
- 3.P. SHSU: CONSENT: Certificate Program, Addition—Undergraduate Certificate in Security and Resilience in the Healthcare Sector
- 3.Q. SHSU: CONSENT: Creation of New Departments—Newton Gresham Library
- 3.R. SHSU: CONSENT: Relocation—Graduate Certificate in Educational Technology
- 3.S. LIT: CONSENT: Addition of a Level I Certificate in Swift Programming
- 3.T. LIT: CONSENT: Revision of Associate in Applied Science in Computer Information Systems
- 3.U. LIT: CONSENT: Revision of Associate in Applied Science in Cyber Security Technology

- 3.V. LIT: CONSENT: Revision of Level I Certificate in Cyber Defense Technology
- 3.W. LIT: CONSENT: Revision of Associate in Applied Science in Real Estate
- 3.X. LIT: CONSENT: Revision of Associate in Applied Science in Management Development
- 3.Y. LIT: CONSENT: Revision of Level I Certificate in Management Development
- 3.Z. LIT: CONSENT: Revision of Associate of Applied Science in Accounting Technology
- 3.AA. LIT: CONSENT: Revision of Associate of Applied Science in Child Care and Development
- 3.BB. LIT: CONSENT: Revision of Level II Certificate in Child Care Administrator
- 3.CC. LIT: CONSENT: Revision of Associate of Applied Science in Health Information Technology
- 3.DD. LSCO: CONSENT: Program Modification Dental Assisting Certificate
- 3.EE. LSCO: CONSENT: Program Modifications Information Technology Support Assistant Certificates and Information Technology Support Specialist Degree
- 3.FF. TSUS: CONSENT: Curriculum Changes
- 3.GG. TSUS: CONSENT: Out-of-State/Out-of-Country Study Programs

# LSCO: New Program Proposal – Cosmetology Operator Certificate and Cosmetology Operator Business Management Associate of Applied Science Degree

| Upon motion of Regent | , seconded by Regent | 7 |
|-----------------------|----------------------|---|
| it was ordered that:  |                      |   |

Lamar State College Orange be authorized to create a new Cosmetology Operator Certificate (13-semester credit hours) and a Cosmetology Operator Business Management Associate of Applied Science (AAS) Degree (60-semester credit hours) to be implemented upon final approval by the TSUS Board of Regents, the Texas Higher Education Coordinating Board (THECB) and the Southern Association of Colleges and Schools Commission on Colleges (SACSCOC) effective Fall 2022.

# Explanation

Hairstylists and cosmetologists work primarily in a salon providing haircutting, hairstyling, and a range of other beauty services. Cosmetology Operators in the state of Texas are licensed by the Texas Department of Licensing and Regulation (TDLR). Orange county high schools, including Little Cypress-Mauriceville, West Orange-Stark, Bridge City, and Vidor all have vibrant cosmetology programs which focus on preparing students to become cosmetology operators, licensed by TDLR.

According to the U.S. Department of Labor's Bureau of Labor Statistics, employment of cosmetologists and hairstylists is projected to grow 19 percent from 2020 to 2030, much faster than the average for all occupations. About 85,300 openings for hairstylists and cosmetologists are projected each year, on average, over the next decade. Most of those openings are expected to result from the need to replace workers who transfer to different occupations or exit the labor force, such as to retire. Upon entry in to the cosmetology career field, operators can design flexible schedules that will enable them to pursue additional college level coursework while earning a consistent wage.

The Cosmetology Operator Certificate is designed for dual enrollment, providing high school students the preparatory education and experience in the cosmetology career field. The certificate is to be used as a stackable credential in the proposed Cosmetology Operator Business Management Associate of Applied Arts and Science Degree. Additionally, Bachelor of Applied Arts and Sciences (BAAS) programs are available throughout the state of Texas.

Both of the proposed programs will meet all of the requirements and guidelines for approval by the Texas Higher Education Coordinating Board (THECB) and the Southern Association of Colleges and Schools Commission on Colleges (SACSCOC).

| COURSE REQUIREMENTS |  | Credit<br>Hours | Lecture/Lab<br>Hours | Contact<br>Hours |
|---------------------|--|-----------------|----------------------|------------------|
| *CSME 1401          | Orientation to Cosmetology                         | 4               | 4-2-7                | 144              |
| *CSME 1405          | Fundamentals of Cosmetology                        | 4               | 4-2-7                | 144              |
| *CSME 1410          | Introduction to Haircutting and Related Theory     | 4               | 4-2-7                | 144              |
| *CSME 1453          | Chemical Reformation and Related Theory            | 4               | 4-2-7                | 144              |
| *CSME 1443          | Manicuring and Related Theory                      | 4               | 4-2-8                | 160              |
| *CSME 2401          | Orientation to Cosmetology                         | 4               | 4-2-7                | 144              |
| *CSME 2541          | Preparation for the State Licensing Examination    | 5               | 4-2-7                | 144              |
| *CSME 1447          | Principles of Skin Care/Facials and Related Theory | 4               | 4-2-7                | 144              |
|                     | TOTAL  | 33              |                      | 1168             |

# Proposed Cosmetology Operator Business Management Associate of Applied Science Degree:

| COURSE REQUIREMENTS |  | Credit<br>Hours | Lecture/Lab<br>Hours | Contact<br>Hours |
|---------------------|--|-----------------|----------------------|------------------|
| EDUC 1300           | Learning Frameworks                              | 3               | 3-3-0                | 48               |
| ENGL 1301           | Composition I                                    | 3               | 3-3-0                | 48               |
| LPC                 | Language, Philosophy, and Culture CORE           | 3               | 3-3-0                | 48               |
| SBC                 | Social, Behavioral Science CORE                  | 3               | 3-3-0                | 48               |
| MATH 1332           | Contemporary Mathematics                         | 3               | 3-3-0                | 48               |
| BUSI 1301           | Business Principles                              | 3               | 3-3-0                | 48               |
| Elective            | BUSI, BMGT, ACCT, MRKG, COSC or approved elected | 3               | 3-3-0                | 48               |
| ACNT 1311           | Introduction to Computerized Accounting          | 3               | 3-2-2                | 64               |
| BUSG 2309           | Small Business Management/Entrepreneurship       | 3               | 3-3-0                | 48               |
| *CSME 1401          | Orientation to Cosmetology                       | 4               | 4-2-7                | 144              |
| *CSME 1405          | Fundamentals of Cosmetology                      | 4               | 4-2-7                | 144              |
| *CSME 1410          | Introduction to Haircutting and Related Theory   | 4               | 4-2-7                | 144              |
| *CSME 1453          | Chemical Reformation and Related Theory          | 4               | 4-2-7                | 144              |
| *CSME 1443          | Manicuring and Related Theory                    | 4               | 4-2-8                | 160              |
| *CSME 2401          | Orientation to Cosmetology                       | 4               | 4-2-7                | 144              |
| *CSME 2541          | Preparation for the State Licensing Examination  | 5               | 4-2-7                | 144              |
|                     | TOTAL  | 60              |                      | 1616             |

# LSCO: New Program Proposal – Court Reporting Certificates and Associate of Applied Science Degree

Upon motion of Regent \_\_\_\_\_\_, seconded by Regent \_\_\_\_\_, it was ordered that:

Lamar State College Orange be authorized to create two new Court Reporting Level One Certificates (21 semester hours and 42 semester hours) and a Court Reporting Associate of Applied Science Degree (60 semester hours) to be implemented upon final approval by the TSUS Board of Regents, the Texas Higher Education Coordinating Board (THECB) and the Southern Association of Colleges and Schools Commission on Colleges (SACSCOC) effective Fall 2022.

#### Explanation

If approved, LSCO's two new Court Reporting Certificates and AAS Degree will provide students a new avenue for training, skills, and knowledge to work locally, within Southeast Texas or Southwest Louisiana. Students completing either Court Reporting award will have an interest in pursuing a career related to repairing and maintaining equipment used in industry and manufacturing.

Court Reporting is a sector of the business industry and is licensed in Texas by the Judicial Branch Certification Commission (JBCC). Most court reporters work in courts or legislatures. However, some work from either their home or a central office providing broadcast captioning for television stations or for hard-of-hearing individuals. A court reporter makes a verbatim record of legal proceedings in a courtroom or deposition setting and provides a certified transcript for use by the legal profession. Simultaneous captioners (provide similar transcriptions for television or for presentations in other settings, such as press conferences and business meetings, for people who are deaf or have hearing impairments.

Employment of court reporters is projected to grow 9 percent from 2019 to 2029, much faster than the average for all occupations. According to the U.S. Department of Labor's Bureau of Labor Statistics, the median annual wage for court reports was \$60,130 in 2019. Students completing the AAS and working as a Certified Shorthand Reporter for a minimum of three years will be qualified to teach in this program.

The proposed programs will meet all of the requirements and guidelines for approval by the Texas Higher Education Coordinating Board (THECB), Texas Judicial Branch Certification Commission (JBCC), and the Southern Association of Colleges and Schools Commission on Colleges (SACSCOC).

# Proposed Machine Shorthand Scopist Level One Certificate:

| COURSE REQUIREMENTS |                                   | Credit<br>Hours | Lecture/Lab<br>Hours | Contact<br>Hours |
|---------------------|-----------------------------------|-----------------|----------------------|------------------|
| *CRTR 1202          | Law and Legal Terminology         | 2               | 2-2-0                | 32               |
| *CRTR 1312          | Court Reporting Communications I  | 3               | 3-3-0                | 48               |
| *CRTR 1314          | Court Reporting Technology I      | 3               | 3-3-0                | 48               |
| *CRTR 1404          | Machine Shorthand I               | 4               | 4-4-0                | 64               |
| *CRTR 1406          | Machine Shorthand II              | 4               | 4-4-0                | 64               |
| *CRTR 2311          | Court Reporting Communications II | 3               | 3-3-0                | 48               |
| *CRTR 2206          | Essentials of Medical Terminology | 2               | 2-2-0                | 32               |
|                     | TOTAL                             | 21              |                      | 336              |

# Proposed Court Reporting Level One Certificate:

| COURSE REQUIREMENTS |  | Credit<br>Hours | Lecture/Lab<br>Hours | Contact<br>Hours |
|---------------------|--|-----------------|----------------------|------------------|
| *CRTR 1202          | Law and Legal Terminology                            | 2               | 2-2-0                | 32               |
| *CRTR 1312          | Court Reporting Communications I                     | 3               | 3-3-0                | 48               |
| *CRTR 1314          | Court Reporting Technology I                         | 3               | 3-3-0                | 48               |
| *CRTR 1404          | Machine Shorthand I                                  | 4               | 4-4-0                | 64               |
| *CRTR 1406          | Machine Shorthand II                                 | 4               | 4-4-0                | 64               |
| *CRTR 2311          | Court Reporting Communications II                    | 3               | 3-3-0                | 48               |
| *CRTR 2206          | Essentials of Medical Terminology                    | 2               | 2-2-0                | 32               |
| *CRTR 2401          | Intermediate Machine Shorthand                       | 4               | 4-4-0                | 64               |
| *CRTR 1308          | Realtime Court Reporting I                           | 3               | 3-3-0                | 48               |
| *CRTR 2312          | Court Reporting Procedures                           | 3               | 3-3-0                | 48               |
| *CRTR 2303          | Advanced Machine Shorthand                           | 3               | 3-3-0                | 48               |
| *CRTR 2280          | Cooperative Education Court Reporting/Court Reporter | 2               | 3-0-0-8              | 128              |
| *CRTR 2335          | Accelerated Machine Shorthand                        | 3               | 3-3-0                | 48               |
| *CRTR 2331          | Court Reporter Certification Preparation             | 3               | 3-3-0                | 48               |
|                     | TOTAL  | 42              |                      | 768              |

| COURSE REQUIREMENTS |  | Credit<br>Hours | Lecture/Lab<br>Hours | Contact<br>Hours |
|---------------------|--|-----------------|----------------------|------------------|
| *CRTR 1202          | Law and Legal Terminology                            | 2               | 2-2-0                | 32               |
| *CRTR 1312          | Court Reporting Communications I                     | 3               | 3-3-0                | 48               |
| *CRTR 1314          | Court Reporting Technology I                         | 3               | 3-3-0                | 48               |
| *CRTR 1404          | Machine Shorthand I                                  | 4               | 4-4-0                | 64               |
| EDUC 1300           | Learning Frameworks                                  | 3               | 3-3-0                | 48               |
| *CRTR 1406          | Machine Shorthand II                                 | 4               | 4-4-0                | 64               |
| *CRTR 2311          | Court Reporting Communications II                    | 3               | 3-3-0                | 48               |
| *CRTR 2206          | Essentials of Medical Terminology                    | 2               | 2-2-0                | 32               |
| ENGL 1301           | Composition I  | 3               | 3-3-0                | 48               |
| *CRTR 2401          | Intermediate Machine Shorthand                       | 4               | 4-4-0                | 64               |
| *CRTR 1308          | Realtime Court Reporting I                           | 3               | 3-3-0                | 48               |
| *CRTR 2312          | Court Reporting Procedures                           | 3               | 3-3-0                | 48               |
| *CRTR 2303          | Advanced Machine Shorthand                           | 3               | 3-3-0                | 48               |
| LPC                 | Language, Philosophy, and Culture CORE               | 3               | 3-3-0                | 48               |
| *CRTR 2280          | Cooperative Education Court Reporting/Court Reporter | 2               | 3-0-0-8              | 128              |
| *CRTR 2335          | Accelerated Machine Shorthand                        | 3               | 3-3-0                | 48               |
| SBC                 | Social, Behavioral Science CORE                      | 3               | 3-3-0                | 48               |
| MATH 1332           | Contemporary Mathematics                             | 3               | 3-3-0                | 48               |
| Elective            | BUSI, BMGT, ACCT, MRKG, COSC or approved elective    | 3               | 3-3-0                | 48               |
| *CRTR 2331          | Court Reporter Certification Preparation             | 3               | 3-3-0                | 48               |
|                     | TOTAL  | 60              |                      | 1056             |

# Proposed Court Reporting Associate of Applied Arts and Science Degree:

# LSCO: New Program Proposal – Dental Office Basic Certificate and Dental Assisting Associate of Applied Science Degree

Upon motion of Regent \_\_\_\_\_\_, seconded by Regent \_\_\_\_\_, it was ordered that:

Lamar State College Orange be authorized to create a new Dental Office Basic Certificate (15semester credit hours) and a Dental Assisting Associate of Applied Science (AAS) Degree (60semester credit hours) to be implemented upon final approval by the TSUS Board of Regents, the Texas Higher Education Coordinating Board (THECB) and the Southern Association of Colleges and Schools Commission on Colleges (SACSCOC) effective Fall 2022.

## Explanation

Dental Assistants work under the supervision of a licensed dentist and assist in the care and treatment of dental patients. They perform a variety of important functions in the dental office including, but not limited to preparing the patient for treatment, providing the dentist with necessary instruments, instruct patients in proper oral hygiene, record dental services, and perform various laboratory procedures as well as managerial duties for the office. Employment may be sought as a chairside assistant, receptionist, and office manager to the general or specialty dentist in private offices, clinics, and institutions.

According to the U.S. Department of Labor's Bureau of Labor Statistics, employment of dental assistants is projected to grow 11 percent from 2020 to 2030, faster than the average for all occupations. The median annual wage for dental assistants was \$41,180 in 2020. About 44,000 openings for dental assistants are projected each year, on average, over the next decade. Most of those openings are expected to result from the need to replace workers who transfer to different occupations or exit the labor force, such as to retire.

The Dental Office Basic Certificate is designed for dual enrollment, providing high school students the preparatory education and experience in the dental career field. The certificate is to be used as a stackable credential in the Dental Assisting Program. If approved, this certificate will prepare students for employment as front office staff in dental offices.

The Dental Assisting Associate of Applied Science Degree is designed to use the existing stackable credentials in LSCO's current Dental Assisting Program. If approved, the new AAS will provide students the opportunity to gain competencies not only in dental assisting field, but also in oral and written communication as well as math and business management specific to the workplace.

Both of the proposed programs will meet all of the requirements and guidelines for approval by the Texas Higher Education Coordinating Board (THECB) and the Southern Association of Colleges and Schools Commission on Colleges (SACSCOC).

# Proposed Dental Office Basic Level One Certificate:

| COURSE REQ | UIREMENTS                                       | Credit<br>Hours | Lecture/Lab<br>Hours | Contact<br>Hours |
|------------|---|-----------------|----------------------|------------------|
| EDUC 1300  | Learning Frameworks                             | 3               | 3-3-0                | 48               |
| Elective   | BUSI, BMGT, ACCT, MRKG, COSC or approved        | 3               | 3-3-0                | 48               |
| *DNTA 1202 | Communication and Behavior in the Dental Office | 2               | 2-2-1                | 48               |
| *DNTA 1213 | Emergency Management                            | 2               | 2-2-1                | 48               |
| DNTA 1311  | Dental Science                                  | 3               | 3-2-2                | 64               |
| DNTA 1251  | Dental Office Management                        | 2               | 2-2-1                | 48               |
|            | TOTAL   | 15              |                      | 304              |

# Proposed Dental Assisting Associate of Applied Science Degree:

| COURSE REG | UIREMENTS  | Credit<br>Hours | Lecture/Lab<br>Hours | Contact<br>Hours |
|------------|--|-----------------|----------------------|------------------|
| EDUC 1300  | Learning Frameworks                              | 3               | 3-3-0                | 48               |
| ENGL 1301  | Composition I                                    | 3               | 3-3-0                | 48               |
| LPC        | Language, Philosophy, and Culture CORE           | 3               | 3-3-0                | 48               |
| SBC        | Social, Behavioral Science CORE                  | 3               | 3-3-0                | 48               |
| MATH 1332  | Contemporary Mathematics                         | 3               | 3-3-0                | 48               |
| *DNTA 1202 | Communication and Behavior in the Dental Office  | 2               | 2-2-1                | 48               |
| *DNTA 1213 | Emergency Management                             | 2               | 2-2-1                | 48               |
| *DNTA 1447 | Advanced Dental Science                          | 4               | 4-2-6                | 128              |
| Elective   | BUSI, BMGT, ACCT, MRKG, COSC or approved elected | 2               | 2-2-0                | 32               |
| DNTA 1311  | Dental Science                                   | 3               | 3-2-2                | 64               |
| DNTA 1315  | Chairside Assisting                              | 3               | 3-2-3                | 80               |
| DNTA 1401  | Dental Materials                                 | 4               | 3-3-2                | 80               |
| DNTA 1305  | Dental Radiology                                 | 3               | 3-2-2                | 64               |
| DNTA 1249  | Dental Radiology in the Clinical                 | 2               | 2-1-2                | 48               |
| DNTA 1251  | Dental Office Management                         | 2               | 2-2-1                | 48               |
| DNTA 1353  | Dental Assisting Applications                    | 3               | 3-2-2                | 64               |
| DNTA 1241  | Dental Laboratory Procedures                     | 2               | 2-1-2                | 48               |
| DNTA 1245  | Preventative Dentistry                           | 2               | 2-2-0                | 32               |
| DNTA 1660  | Clinical   | 6               | 6-0-0-18             | 288              |
| DNTA 2461  | Clinical   | 4               | 4-0-0-12             | 192              |
| *DNTA 1103 | Registered Dental Assistant Exam Review          | 1               | 1-1-1                | 32               |
|            | TOTAL  | 60              |                      | 1536             |

# LSCO: New Program Proposal - Massage Therapy Certificate and Associate of Applied Science Degree

Upon motion of Regent \_\_\_\_\_\_, seconded by Regent \_\_\_\_\_, it was ordered that:

Lamar State College Orange be authorized to create a new Massage Therapy Level One Certificate (29 semester hours) and Massage Therapy Associate of Applied Science Degree (60 semester hours) to be implemented upon final approval by the TSUS Board of Regents, the Texas Higher Education Coordinating Board (THECB), and the Southern Association of College and Schools Commission on Colleges (SACSCOC) effective Fall 2022.

# Explanation

Massage therapy is a healthcare profession regulated by the Texas Department of Licensing and Regulation (TDLR). Massage therapists treat clients by using touch to manipulate the muscles and other soft tissues of the body. With their touch, therapists relieve pain, help heal injuries, improve circulation, relieve stress, increase relaxation, and aid in the general wellness of clients.

Massage therapy is one of the fastest-growing industries of our time, setting records by reaching high growth in a slow economy. The demand for professionally trained massage therapists continues to rise. The starting pay for a licensed massage therapist varies depending on whether the therapist becomes an employee, self-employed, or a business owner. According to the U.S. Department of Labor's Bureau of Labor Statistics, the median annual wage for massage therapists was \$42,820 in 2019. Employment of massage therapists is projected to grow 22 percent from 2018 to 2028, much faster than the average for all occupations. Demand will likely increase as more healthcare providers understand the benefits of massage and these services become part of treatment plans. Continued growth in the demand for massage services will lead to new openings for massage therapists.

The proposed certificate is a stackable credential to the Massage Therapy Business Management AAS degree, preparing students to open or manage a small business in massage therapy.

Both of the proposed programs will meet all of the requirements and guidelines for approval by the Texas Higher Education Coordinating Board (THECB) and the Southern Association of Colleges and Schools Commission on Colleges (SACSCOC).

| COURSE REQ | UIREMENTS                           | Credit Hours | Lecture/Lab<br>Hours | Contact<br>Hours |
|------------|-------------------------------------|--------------|----------------------|------------------|
| *MSSG 1411 | Massage Therapy Fundamentals I      | 4            | 4-2-6                | 128              |
| *MSSG 1105 | Hydrotherapy/Therapeutic Modalities | 1            | 1-1-1                | 32               |
| *MSSG 1413 | Anatomy & Physiology for Massage    | 4            | 4-3-3                | 96               |
| *HITT 1305 | Medical Terminology                 | 3            | 3-3-0                | 48               |
| *MSSG 1109 | Health and Hygiene                  | 1            | 1-1-0                | 16               |
| EDUC 1300  | Learning Framework                  | 3            | 3-3-0                | 48               |

# Proposed Massage Therapy Level One Certificate:

| *MSSG | 1207 | <b>Business Practices and Professional Ethics</b> | 2  | 2-2-0 | 32  |
|-------|------|---|----|-------|-----|
| *MSSG | 2311 | Massage Therapy Fundamentals II                   | 3  | 3-1-6 | 112 |
| *MSSG | 2314 | Pathology for Massage                             | 3  | 3-3-0 | 48  |
| *MSSG | 2413 | Kinesiology for Massage                           | 4  | 4-3-3 | 96  |
| *MSSG | 2186 | Internship – Massage Therapy/Therapeutic Massage  | 1  | 1-0-4 | 64  |
|       |      | TOTAL   | 29 |       | 720 |

# Proposed Massage Therapy Business Management Associate of Applied Arts and Science Degree:

| COURSE REQUIREMENTS   | Credit<br>Hours | Lecture/Lab<br>Hours | Contact<br>Hours |
|---|-----------------|----------------------|------------------|
| EDUC 1300 Learning Framework                                | 3               | 3-3-0                | 48               |
| ENGL 1301 Composition I                                     | 3               | 3-3-0                | 48               |
| LPC Language, Philosophy, and Culture CORE                  | 3               | 3-3-0                | 48               |
| SBC Social, Behavioral Science CORE                         | 3               | 3-3-0                | 48               |
| MATH 1332 Contemporary Mathematics                          | 3               | 3-3-0                | 48               |
| ACNT 1311 Introduction to Computerized Accounting           | 3               | 3-2-2                | 64               |
| BUSG 2309 Small Business Management/Entrepreneurship        | 3               | 3-3-0                | 48               |
| MRKG 1301 Customer Relationship Management                  | 3               | 3-3-0                | 48               |
| BMGT 1301 Supervision                                       | 3               | 3-3-0                | 48               |
| BUSI 1301 Business Principles                               | 3               | 3-3-0                | 48               |
| BUSI, BMGT, ACCT, MRKG, COSC or approved elective           | 4               | 4-3-0                | 48               |
| *MSSG 1411 Massage Therapy Fundamentals I                   | 4               | 4-2-6                | 128              |
| *MSSG 1105 Hydrotherapy/Therapeutic Modalities              | 1               | 1-1-1                | 32               |
| *MSSG 1413 Anatomy & Physiology for Massage                 | 4               | 4-3-3                | 96               |
| *HITT 1305 Medical Terminology                              | 3               | 3-3-0                | 48               |
| *MSSG 1109 Health and Hygiene                               | 1               | 1-1-0                | 16               |
| *MSSG 1207 Business Practices and Professional Ethics       | 2               | 2-2-0                | 32               |
| *MSSG 2311 Massage Therapy Fundamentals II                  | 3               | 3-1-6                | 112              |
| *MSSG 2314 Pathology for Massage                            | 3               | 3-3-0                | 48               |
| *MSSG 2413 Kinesiology for Massage                          | 4               | 4-3-3                | 96               |
| *MSSG 2186 Internship – Massage Therapy/Therapeutic Massage | 1               | 1-0-4                | 64               |
| TOTAL   | 60              |                      | 1216             |

# LSCO: New Program Proposal – Mechanical, Manufacturing, and Maintenance Certificate and Associate of Applied Science Degree

Upon motion of Regent \_\_\_\_\_\_, seconded by Regent \_\_\_\_\_, it was ordered that:

Lamar State College Orange be authorized to create a new Mechanical, Manufacturing, and Maintenance (MMM) Level One Certificate (39 semester hours) and Mechanical, Manufacturing, and Maintenance Associate of Applied Science Degree (60 semester hours) to be implemented upon final approval by the TSUS Board of Regents, the Texas Higher Education Coordinating Board (THECB) and the Southern Association of Colleges and Schools Commission on Colleges (SACSCOC), effective Fall 2022.

## Explanation

If approved, LSCO's new Mechanical, Manufacturing, and Maintenance (MMM) Certificate and AAS will provide students a new avenue for training, skills, and knowledge to work locally, within Southeast Texas or Southwest Louisiana. Students completing the MMM Certificate or Degree will have an interest in pursuing a career related to repairing and maintaining equipment used in industry and manufacturing.

Mechanical and/or maintenance technicians perform routine checks as well as troubleshoot and quickly repair mechanical or electrical problems that arise within manufacturing process and support equipment or systems. Students pursuing this certificate or degree will be exposed to multiple facets of machinery and equipment while acquiring a foundation for entry level employment with local distribution, manufacturing, and refinery businesses. They will acquire knowledge and skills to be competitive within the employment pool for the following careers, as noted by ONET online:

- Electrical and Electronics Engineering Technicians
- Electro-Mechanical Technicians
- Industrial Engineering Technicians
- Electrical and Electronics Repairers, Commercial, and Industrial Equipment
- Industrial Machinery Mechanics

Between now and 2028, South Texas is projected to see 10% to 39% employment change in the nine Standard Occupational Classifications (SOC) codes related to the training, skills, and knowledge which will be provided by the Mechanical, Manufacturing, and Maintenance Certificate and Degree.

The proposed program is a 39-semester credit hour Level One Certificate and a 60-semester credit hour Associate of Applied Science Degree that will meet all of the requirements and guidelines for approval by the Texas Higher Education Coordinating Board (THECB) and Schools Commission on Colleges (SACSCOC).

| COURSE REQ | UIREMENTS                               | Credit<br>Hours | Lecture/Lab<br>Hours | Contact<br>Hours |
|------------|---|-----------------|----------------------|------------------|
| OSHT 2401  | OSHA Regulations                        | 4               | 4-4-0                | 64               |
| PTAC 2314  | Principles of Quality                   | 3               | 3-3-0                | 48               |
| *MCHN 1320 | Precision Tools and Measurements        | 3               | 3-3-0                | 48               |
| *ELPT 1311 | Basic Electrical Theory                 | 3               | 3-2-3                | 80               |
| INTC 1301  | Principles of Industrial Measurements I | 3               | 3-3-0                | 48               |
| RBTC 1401  | Programmable Logic Controllers          | 4               | 3-3-2                | 80               |
| *ELPT 1341 | Motor Control                           | 3               | 3-2-2                | 64               |
| *RBTC 1309 | Pneumatics                              | 3               | 3-2-2                | 64               |
| INTC 1457  | AC/DC Motor Control                     | 4               | 4-3-4                | 112              |
| *HYDR 1305 | Basic Hydraulics                        | 3               | 3-2-2                | 64               |
| *INMT 2345 | Industrial Troubleshooting              | 3               | 3-2-4                | 96               |
| *MCHN 1338 | Basic Machine Shop I                    | 3               | 3-2-3                | 80               |
|            | TOTAL                                   | 39              |                      | 848              |

# Proposed Mechanical, Manufacturing, and Maintenance Level One Certificate:

# Proposed Mechanical, Manufacturing, and Maintenance Associate of Applied Arts and Science Degree:

| COURSE REQ | DUIREMENTS  | Credit<br>Hours | Lecture/Lab<br>Hours | Contact<br>Hours |
|------------|---|-----------------|----------------------|------------------|
| MATH 1332  | Contemporary Mathematics                            | 3               | 3-3-0                | 48               |
| LPC        | Language, Philosophy, and Culture CORE              | 3               | 3-3-0                | 48               |
| SBC        | Social, Behavioral Science CORE                     | 3               | 3-3-0                | 48               |
| ENGL 1301  | Composition I                                       | 3               | 3-3-0                | 48               |
| COSC 1301  | Introduction to Computing or approved CORE elective | 3               | 3-3-0                | 48               |
| OSHT 2401  | OSHA Regulations                                    | 4               | 4-4-0                | 64               |
| INTC 1301  | Principles of Industrial Measurements I             | 3               | 3-3-0                | 48               |
| PTAC 2314  | Principles of Quality                               | 3               | 3-3-0                | 48               |
| *MCHN 1320 | Precision Tools and Measurements                    | 3               | 3-3-0                | 48               |
| *ELPT 1311 | Basic Electrical Theory                             | 3               | 3-2-3                | 80               |
| RBTC 1401  | Programmable Logic Controllers                      | 4               | 3-3-2                | 80               |
| *ELPT 1341 | Motor Control                                       | 3               | 3-2-2                | 64               |
| *RBTC 1309 | Pneumatics  | 3               | 3-2-2                | 64               |
| INTC 1457  | AC/DC Motor Control                                 | 4               | 4-3-4                | 112              |

| *HYDR 1305 Basic Hydraulics                                  | 3  | 3-2-2    | 64        |
|--|----|----------|-----------|
| *INMT 2345 Industrial Troubleshooting                        | 3  | 3-2-4    | 96        |
| *MCHN 1338 Basic Machine Shop I                              | 3  | 3-2-3    | 80        |
| INTC 2480 Cooperative Education – Instrumentation Technology | 4  | 4-0-0-21 | 336       |
| Program Elective   | 2  | 2-X-X    | 32-80     |
| TOTAL  | 60 |          | 1456-1504 |

# LSCO: New Program Proposal – Pharmacy Technology Business Management Associate of Applied Science Degree

Upon motion of Regent \_\_\_\_\_\_, seconded by Regent \_\_\_\_\_, it was ordered that:

Lamar State College Orange be authorized to create a new Pharmacy Technology Business Management Associate of Applied Science (AAS) Degree (60-semester credit hours) to be implemented upon final approval by the TSUS Board of Regents, the Texas Higher Education Coordinating Board (THECB) and the Southern Association of Colleges and Schools Commission on Colleges (SACSCOC) effective Fall 2022.

## Explanation

Pharmacy technicians work under the supervision of a registered pharmacist. They work in pharmacies, including those found in drug, general merchandise stores, and hospitals. They help dispense prescription medication to customers or health professionals.

The Pharmacy Technology Business Management Associate of Applied Science Degree is designed to use the existing courses within the current Pharmacy Technology Level One Certificate which is fully accredited by the American Society of Health-System Pharmacists. If approved, the new AAS will provide students the opportunity to gain competencies not only in dental assisting field, but also in oral and written communication as well as math and business management specific to the workplace.

The proposed program is a 60-semester credit hour, Associate of Applied Science (AAS) Degree that will meet all of the requirements and guidelines for approval by the Texas Higher Education Coordinating Board (THECB) and the Southern Association of Colleges and Schools Commission on Colleges (SACSCOC).

# Proposed Pharmacy Technology Business Management Associate of Applied Science (AAS):

| COURSE REQUIREMENTS |   | Credit<br>Hours | Lecture/Lab<br>Hours | Contact<br>Hours |
|---------------------|---|-----------------|----------------------|------------------|
| EDUC 1300           | Learning Frameworks                               | 3               | 3-3-0                | 48               |
| ENGL 1301           | Composition I                                     | 3               | 3-3-0                | 48               |
| LPC                 | Language, Philosophy, and Culture CORE            | 3               | 3-3-0                | 48               |
| SBC                 | Social, Behavioral Science CORE                   | 3               | 3-3-0                | 48               |
| MATH 1332           | Contemporary Mathematics                          | 3               | 3-3-0                | 48               |
| BUSI 1301           | Business Principles                               | 3               | 3-3-0                | 48               |
| ACNT 1311           | Introduction to Computerized Accounting           | 3               | 3-2-2                | 64               |
| BUSG 2309           | Small Business Management/Entrepreneurship        | 3               | 3-3-0                | 48               |
| MRKG 1301           | Customer Relationship Management                  | 3               | 3-3-0                | 48               |
| BMGT 1301           | Supervision                                       | 3               | 3-3-0                | 48               |
| Elective            | BUSI, BMGT, ACCT, MRKG, COSC or approved elective | 2               | 2-2-0                | 32               |

| PHRA 1301 | Introduction to Pharmacy             | 3  | 3-3-0    | 48   |
|-----------|--------------------------------------|----|----------|------|
| PHRA 1305 | Drug Classification                  | 3  | 3-3-0    | 48   |
| PHRA 1313 | Community Pharmacy Practice          | 3  | 3-2-4    | 64   |
| PHRA 2360 | Clinical Pharmacy Practice           | 3  | 3-0-0-12 | 192  |
| PHRA 1304 | Pharmacology and Disease Process     | 3  | 3-3-0    | 48   |
| PHRA 1309 | Pharmaceutical Mathematics I         | 3  | 3-2-2    | 64   |
| PHRA 1445 | IV Admixture and Sterile Compounding | 4  | 3-2-4    | 96   |
| PHRA 1349 | Institutional Pharmacy Practice      | 3  | 3-2-4    | 96   |
| PHRA 2361 | Clinical Pharmacy Practice           | 3  | 3-0-0-12 | 192  |
|           | TOTAL                                | 60 |          | 1376 |

# LSCO: New Program Proposal – Production Welder Certificate and Welding Technology Associate of Applied Science Degree

Upon motion of Regent \_\_\_\_\_\_, seconded by Regent \_\_\_\_\_, it was ordered that:

Lamar State College Orange be authorized to create a new Production Welder Certificate (22semester credit hours) and a Welding Technology Associate of Applied Science (AAS) Degree (60-semester credit hours) to be implemented upon final approval by the TSUS Board of Regents, the Texas Higher Education Coordinating Board (THECB) and the Southern Association of Colleges and Schools Commission on Colleges (SACSCOC) effective Fall 2022.

## Explanation

Welders work in a variety of industries ranging from shipbuilding, automobile manufacturing and repair, aerospace applications, and thousands of other manufacturing jobs. They use large machinery as well as hand-held or remotely controlled equipment to join, repair, or cut metal parts and products. They may work outdoors, often in inclement weather, or indoors, sometimes in a confined area.

According to the U.S. Department of Labor's Bureau of Labor Statistics there are about 49,200 openings for welders, cutters, solderers, and brazers are projected each year, on average, over the next decade. Most of those openings are expected to result from the need to replace workers who transfer to different occupations or exit the labor force, such as to retire. Welders, Cutters, Solderers, and Brazers jobs is included on all 24 regional targeted occupation lists published by the Texas Workforce Commission, substantiating the high wage, high demand for welders within the entire state of Texas.

The Production Welder Certificate is designed for dual enrollment, providing high school students the preparatory education and experience in the welding industry. The certificate is to be used as a stackable credential in the proposed Welding Technology Associate of Applied Science Degree.

If approved, the proposed Welding Technology Associate of Applied Science Degree will provide students the opportunity to gain competencies not only in welding field, but also in oral and written communication as well as math and business management specific to the workplace for those who intend on seeking opportunities to complete a Bachelor of Applied Arts and Sciences in preparation for supervisory roles within the industry.

Both of the proposed programs will meet all of the requirements and guidelines for approval by the Texas Higher Education Coordinating Board (THECB) and the Southern Association of Colleges and Schools Commission on Colleges (SACSCOC).

# Proposed Production Welder Level One Certificate:

| COURSE REQ | UIREMENTS   | Credit<br>Hours | Lecture/Lab<br>Hours | Contact<br>Hours |
|------------|---|-----------------|----------------------|------------------|
| WLDG 1323  | Welding, Safety, Tools, and Equipment             | 3               | 3-3-0                | 48               |
| WLDG 1327  | Welding Codes and Standards                       | 3               | 3-3-0                | 48               |
| *WLDG 1421 | Welding Fundamentals                              | 4               | 4-2-4                | 96               |
| WLDG 1428  | Introduction to Shielded Metal Arc Welding (SMAW) | 4               | 4-2-4                | 96               |
| *WLDG 1447 | Intermediate Shielded Metal Arc Welding (SMAW)    | 4               | 4-2-4                | 96               |
| WLDG 2443  | Advanced Shielded Metal Arc Welding (SMAW)        | 4               | 4-2-4                | 96               |
|            | TOTAL   | 22              |                      | 480              |

# Proposed Welding Technology Associate of Applied Science Degree:

| COURSE REQ                      | COURSE REQUIREMENTS   |    | Lecture/Lab<br>Hours        | Contact<br>Hours |
|---------------------------------|---|----|-----------------------------|------------------|
| EDUC 1300                       | Learning Frameworks   | 3  | 3-3-0                       | 48               |
| ENGL 1301                       | Composition I   | 3  | 3-3-0                       | 48               |
| LPC                             | Language, Philosophy, and Culture CORE                            | 3  | 3-3-0                       | 48               |
| SBC                             | Social, Behavioral Science CORE                                   | 3  | 3-3-0                       | 48               |
| MATH 1332                       | Contemporary Mathematics  | 3  | 3-3-0                       | 48               |
| OSHT 2401                       | OSHA Regulations  | 4  | 4-2-4                       | 96               |
| WLDG 1323                       | Welding Safety, Tools, and Equipment                              | 3  | 3-3-0                       | 48               |
| WLDG 1327                       | Welding Codes and Standards                                       | 3  | 3-3-0                       | 48               |
| WLDG 1428                       | Introduction to Shielded Metal Arc Welding (SMAW)                 | 4  | 4-2-4                       | 96               |
| WLDG 2443                       | Advanced Shielded Metal Arc Welding                               | 4  | 4-2-4                       | 96               |
| *WLDG 1421<br>*WLDG 248         | Welding Fundamentals <i>OR</i><br>8 Internship                    | 4  | 4-2-4 <i>OR</i><br>4-0-0-12 | 96-192           |
| WLDG 1434                       | Introduction to Gas Tungsten Arc (GTAW) Welding                   | 4  | 4-2-4                       | 96               |
| WLDG 1437                       | Introduction to Welding Metallurgy                                | 4  | 4-4-0                       | 64               |
| WLDG 2406                       | Intermediate Pipe Welding   | 4  | 4-2-4                       | 96               |
| WLDG 2413                       | Intermediate Welding Using Multiple Processes                     | 4  | 4-2-4                       | 96               |
| *WLDG 1457<br><i>OR</i> *WLDG 2 | Intermediate Shielded Metal Arc Welding (SMAW)<br>2489 Internship | 4  | 4-2-4 <i>OR</i><br>4-0-0-12 | 96-192           |
| *CVOP 1145                      | Commercial Driver License Overview                                | 1  | 1-1-1                       | 32               |
| *CVOP 1202                      | Commercial Driver License Driving Skills                          | 2  | 2-0-5                       | 80               |
|                                 | TOTAL   | 60 |                             | 1280-1472        |

# TSUS: INFORMATIONAL: Certified Enrollment Report

Summer 2021 Certified Enrollment Report for the Texas State University System components.

## Explanation

In accordance with the System *Rules and Regulations, Chapter III, Section 5 Academic and Health Affairs Procedures, Subsection 5.2 Reports,* The Academic and Health Affairs Committee shall examine reports on the academic well-being of the Component Institutions on a regular basis, including, but not limited to, student enrollment, student success, and faculty workload.

| TSUS Component      | ;          | 2020    | 2021    | 1-Yr Change |
|---------------------|------------|---------|---------|-------------|
|                     | Headcount  | 9,513   | 9,450   | -1%         |
| lamar               | Flex-Entry | 2,843   | 3,309   | -           |
| Lamar               | SCH        | 85,902  | 88,768  | 3%          |
|                     | FTSE       | 8,663   | 9,009   | 4%          |
|                     | Headcount  | 8,687   | 8,480   | -2%         |
| Sam Houston         | Flex-Entry | 40      | 373     | -           |
|                     | SCH        | 58,308  | 56,746  | -3%         |
|                     | FTSE       | 5,228   | 5,138   | -2%         |
|                     | Headcount  | 1,116   | 1,158   | 4%          |
| Sul Ross-Total      | Flex-Entry | -       | 70      | -           |
| Sul NOSS-TOLAI      | SCH        | 7,784   | 7,688   | -1%         |
|                     | FTSE       | 710     | 705     | -1%         |
|                     | Headcount  | 647     | 668     | 3%          |
| Sul Ross-Alpine     | Flex-Entry | -       | 65      | -           |
| Sui Koss-Alpine     | SCH        | 4,361   | 4,337   | -1%         |
|                     | FTSE       | 413     | 413     | 0%          |
|                     | Headcount  | 469     | 490     | 4%          |
| Sul Ross-Rio Grande | Flex-Entry | -       | 5       | -           |
| Sui Ross-Rio Grunue | SCH        | 3,423   | 3,351   | -2%         |
|                     | FTSE       | 297     | 293     | -1%         |
|                     | Headcount  | 14,132  | 13,226  | -6%         |
| Texas State         | Flex-Entry | -       | -       | -           |
| Texas State         | SCH        | 87,316  | 80,898  | -7%         |
|                     | FTSE       | 7,628   | 7,081   | -7%         |
|                     | Headcount  | 1,282   | 1,213   | -5%         |
|                     | Flex-Entry | 52      | 13      | -           |
| LIT                 | SCH        | 6,988   | 7,057   | 1%          |
|                     | FTSE       | 582     | 588     | 1%          |
|                     | Contact    | 151,712 | 160,256 | 6%          |
|                     | Headcount  | 1,323   | 945     | -29%        |
|                     | Flex-Entry | -       | 35      | -           |
| LSC-O               | SCH        | 8,972   | 6,838   | -24%        |
|                     | FTSE       | 748     | 570     | -24%        |
|                     | Contact    | 211,600 | 169,760 | -20%        |
|                     | Headcount  | 1,194   | 869     | -27%        |
|                     | Flex-Entry | 112     | 44      | -           |
| LSC-PA              | SCH        | 9,090   | 6,154   | -32%        |
|                     | FTSE       | 758     | 513     | -32%        |
|                     | Contact    | 214,032 | 155,584 | -27%        |
|                     | Headcount  | 37,247  | 35,341  | -5%         |
|                     | Flex-Entry | 3,047   | 3,844   | -           |
| Total               | SCH        | 264,360 | 254,149 | -4%         |
|                     | FTSE       | 24,316  | 23,605  | -3%         |
|                     | Contact    | 577,344 | 485,600 | -16%        |

#### Table 1. THECB Reportable Enrollment Data: Summary

Note: Table compares current year certified data to prior year certified data. The THECB is piloting changes to the reporting of flex entry courses, year-to-year decreases/increases in those data do not necessarily indicate a decrease/increase in enrollment. SHSU headcount includes SHSU-COM. SRSU total headcount includes duplicate counts of students co-enrolled at both campuses.

Source: THECB Accountability System and TSUS Official Enrollment Reports.

Doctoral-Doctoral-**TSUS** Component Undergrad Master's Research Professional Post-Bach Total 9,450 5,407 Headcount 3,084 312 15 632 Flex-Entry 1,890 1,203 9 207 3,309 Lamar 1,932 88,768 SCH 34,600 52,116 120 -9,009 FTSE 2,883 5,791 322 13 \_ Headcount 6,341 1,715 307 117 8,480 -Flex-Entry 339 373 34 \_ Sam Houston 1,473 SCH 44,952 56,746 10,321 \_ -FTSE 3,746 1,147 246 5,138 \_ Headcount 29 816 313 -1,158 -Flex-Entry 19 51 70 \_ \_ Sul Ross-Total SCH 5,361 2,327 7,688 ---FTSE 447 259 705 --\_ Headcount 401 248 \_ -19 668 Flex-Entry 14 51 65 \_ Sul Ross-Alpine 2,490 1,847 4,337 SCH \_ -\_ FTSE 208 205 \_ \_ 413 Headcount 415 65 --10 490 5 Flex-Entry 5 \_ \_ Sul Ross-Rio Grande 480 SCH 2,871 3,351 --\_ FTSE 239 53 293 Headcount 10,998 1,680 189 126 233 13,226 Flex-Entry **Texas State** SCH 69,909 9,135 621 1,233 80,898 \_ FTSE 5,826 1,015 104 137 7,081 \_ Headcount 1,213 -1,213 --Flex-Entry 13 13 \_ -\_ \_ LIT SCH 7,057 7,057 --FTSE 588 \_ \_ 588 Contact 160,256 \_ \_ \_ 160,256 945 Headcount 945 --\_ -Flex-Entry 35 35 -\_ \_ LSC-O SCH 6,838 \_ \_ 6,838 FTSE 570 570 \_ \_ -\_ 169,760 Contact 169,760 -\_ --Headcount 869 \_ -\_ -869 Flex-Entry 44 44 \_ \_ -LSC-PA SCH 6,154 6,154 \_ \_ -\_ FTSE 513 513 --\_ Contact 155,584 155,584 808 141 1,011 35,341 Headcount 24,266 9,115 Flex-Entry 2,340 1,288 9 207 3,844 Total SCH 174,871 73,899 4,026 1,353 254,149 FTSE 14,573 8,211 671 150 23,605 Contact 485,600 485,600

Table 2. THECB Reportable Enrollment Data: Detail

Source: TSUS Official Enrollment Reports.

|        |            | Quarter II |        |             |        | Quarter III & IV |             |
|--------|------------|------------|--------|-------------|--------|------------------|-------------|
| TSUS ( | Component  | 2020       | 2021   | 1-Yr Change | 2020   | 2021             | 1-Yr Change |
|        | Headcount  | 1,100      | 701    | -36%        | 797    | 3,893            | 388%        |
| LIT    | FTSE       | 176        | 166    | -6%         | 226    | 612              | 171%        |
|        | Contact    | 52,880     | 49,741 | -6%         | 67,863 | 183,629          | 171%        |
|        | Headcount  | 180        | 140    | -22%        | 86     | 501              | 483%        |
| LSC-O  | FTSE       | 29         | 16     | -46%        | 30     | 85               | 184%        |
|        | Contact    | 8,783      | 4,784  | -46%        | 8,974  | 25,532           | 185%        |
|        | Headcount  | 194        | 44     | -77%        | 50     | 153              | 206%        |
| LSC-PA | FTSE       | 122        | 29     | -77%        | 34     | 116              | 241%        |
|        | Contact    | 36,551     | 8,560  | -77%        | 10,312 | 34,768           | 237%        |
|        | Headcount  | 1,474      | 885    | -40%        | 933    | 4,547            | 387%        |
|        | Total FTSE | 327        | 210    | -36%        | 290    | 813              | 180%        |
|        | Contact    | 98,214     | 63,085 | -36%        | 87,149 | 243,929          | 180%        |

### Table 3. THECB Reportable Continuing Education Enrollment Data: Summary

Source: TSUS Official Enrollment Reports.

| TSUS Component  |           | 2020  | 2021  | 1-Yr Change |
|-----------------|-----------|-------|-------|-------------|
|                 | Headcount | 666   | 633   | -5%         |
| Lamar           | SCH       | 3,628 | 3,354 | -8%         |
|                 | FTSE      | 403   | 362   | -10%        |
|                 | Headcount | 136   | 176   | 29%         |
| Sam Houston     | SCH       | 689   | 948   | 38%         |
|                 | FTSE      | 85    | 106   | 26%         |
|                 | Headcount | 7     | 29    | 314%        |
| Sul Ross-Alpine | SCH       | 43    | 112   | 160%        |
|                 | FTSE      | 4     | 11    | 144%        |
|                 | Headcount | 6     | 2     | -67%        |
| Sul Ross-RGC    | SCH       | 40    | 12    | -70%        |
|                 | FTSE      | 4     | 1     | -71%        |
|                 | Headcount | -     | 47    | -           |
| Texas State     | SCH       | -     | 286   | -           |
|                 | FTSE      | -     | 29    | -           |
|                 | Headcount | 2     | 12    | 500%        |
| LIT             | SCH       | 11    | 54    | 391%        |
|                 | FTSE      | 1     | 5     | 391%        |
|                 | Contact   | 208   | 1,024 | 392%        |
|                 | Headcount | 811   | 899   | 11%         |
| Total           | SCH       | 4,371 | 4,766 | 9%          |
| TOLAI           | FTSE      | 492   | 515   | 4%          |
|                 | Contact   | 208   | 1,024 | 392%        |

Source: TSUS Official Enrollment Reports.

| Definitions of Terms                   |   |  |  |  |
|--|---|--|--|--|
| Contact Hours                          | A unit of measure that represents an hour of scheduled instruction given to students of which 50 minutes must be of direct instruction. Also referred to as clock hour.   |  |  |  |
| Flex-Entry                             | Means by which institutions can report and be funded for semester credit/contact hours in classes that were not organized by the census date (universities) or did not have its census date until after the census date of the term (CTC) but otherwise met the state-mandated funding requirements.  |  |  |  |
| Full-Time Student Equivalent<br>(FTSE) | Uses semester credit hours (SCH) to calculate the number of full-time equivalent students at an institution. The THECB uses<br>the following formulas:<br>1 undergraduate FTSE student = 15 SCH (12 SCH in Summer)<br>1 master's FTSE student = 12 SCH (9 SCH in Summer)<br>1 doct-professional FTSE student = 12 SCH (9 SCH in Summer)<br>1 doct-research FTSE student = 9 SCH (6 SCH in Summer)<br>1 continuing ed FTSE student = 300 contact hours |  |  |  |
| Headcount                              | The unduplicated count of students enrolled in a semester or term.  |  |  |  |
| Out-of-State/Online                    | Enrollment of an non-Texas resident living out-of-state in a fully online course.   |  |  |  |
| Semester Credit Hour (SCH)             | A unit of measure representing an hour (50 minutes) of instruction over a 15-week period in a semester or trimester system or a 10-week period in a quarter system.   |  |  |  |

# **TSUS: INFORMATIONAL: Preliminary Enrollment Report**

Fall 2021 Preliminary Enrollment Report for the Texas State University System components. The certified enrollment data for Fall 2021 will be reviewed at the February meeting.

# **BACKGROUND**

In accordance with the System *Rules and Regulations, Chapter III, Section 5 Academic and Health Affairs Procedures, Subsection 5.2 Reports,* The Academic and Health Affairs Committee shall examine reports on the academic well-being of the Component Institutions on a regular basis, including, but not limited to, student enrollment, student success, and Faculty workload.

#### Texas State University System Preliminary Enrollment Report Fall 2021

| TSUS Component      | incht Butu. St | 2020      | 2021      | 1-Yr Change |
|---------------------|----------------|-----------|-----------|-------------|
|                     | Headcount      | 16,852    | 16,290    | -3%         |
|                     | Flex-Entry     | -         | -         | -           |
| Lamar               | SCH            | 168,260   | 162,341   | -4%         |
|                     | FTSE           | 12,343    | 11,915    | -3%         |
|                     | Headcount      | 22,013    | 21,759    | -1%         |
| Care Haustan        | Flex-Entry     | -         | -         | -           |
| Sam Houston         | SCH            | 259,771   | 252,606   | -3%         |
|                     | FTSE           | 17,715    | 17,283    | -2%         |
|                     | Headcount      | 2,475     | 2,346     | -5%         |
| Sul Ross-Total      | Flex-Entry     | -         | -         | -           |
| Sui KOSS-TOldi      | SCH            | 23,326    | 20,762    | -11%        |
|                     | FTSE           | 1,605     | 1,432     | -11%        |
|                     | Headcount      | 1,559     | 1,496     | -4%         |
| Sul Ross-Alpine     | Flex-Entry     | -         | -         | -           |
| Sui Noss-Aipine     | SCH            | 16,187    | 14,459    | -11%        |
|                     | FTSE           | 1,117     | 1,002     | -10%        |
|                     | Headcount      | 916       | 850       | -7%         |
| Sul Ross-Rio Grande | Flex-Entry     | -         | -         | -           |
| Sui Noss-Nio Grunue | SCH            | 7,139     | 6,303     | -12%        |
|                     | FTSE           | 488       | 430       | -12%        |
|                     | Headcount      | 37,894    | 37,910    | 0%          |
| Texas State         | Flex-Entry     | -         | -         | -           |
| Texas State         | SCH            | 454,531   | 452,654   | 0%          |
|                     | FTSE           | 30,932    | 30,818    | 0%          |
|                     | Headcount      | 4,402     | 4,450     | 1%          |
|                     | Flex-Entry     | -         | -         | -           |
| LIT                 | SCH            | 38,885    | 38,423    | -1%         |
|                     | FTSE           | 2,592     | 2,562     | -1%         |
|                     | Contact        | 823,232   | 846,576   | 3%          |
|                     | Headcount      | 2,388     | 2,276     | -5%         |
|                     | Flex-Entry     | -         | -         | -           |
| LSC-O               | SCH            | 20,950    | 20,068    | -4%         |
|                     | FTSE           | 1,397     | 1,338     | -4%         |
|                     | Contact        | 427,760   | 422,560   | -1%         |
|                     | Headcount      | 2,757     | 2,583     | -6%         |
|                     | Flex-Entry     | -         | -         | -           |
| LSC-PA              | SCH            | 24,166    | 21,555    | -11%        |
|                     | FTSE           | 1,611     | 1,437     | -11%        |
|                     | Contact        | 508,528   | 455,376   | -10%        |
|                     | Headcount      | 88,781    | 87,614    | -1%         |
|                     | Flex-Entry     | -         | -         | -           |
| Total               | SCH            | 989,889   | 968,409   | -2%         |
|                     | FTSE           | 68,196    | 66,783    | -2%         |
|                     | Contact        | 1,759,520 | 1,724,512 | -2%         |

Table 1. THECB Reportable Enrollment Data: Summary

Note: Table compares current year preliminary data to prior year preliminary data. Preliminary data reflect enrollment as of the census day, before the last payment deadline. SHSU data include SHSU-COM. SRSU total headcount includes duplicate counts of students co-enrolled at both campuses. LU and SHSU data include non-reportable out-of-state/online students, these students will be backed out of the certified enrollment report.

Source: TSUS 12th Day Preliminary Snapshot reports.

#### Texas State University System Preliminary Enrollment Report Fall 2021

#### Table 2. THECB Reportable Enrollment Data: Detail

|                     |            |           |          | Doctoral- | Doctoral-    |         |          |
|---------------------|------------|-----------|----------|-----------|--------------|---------|----------|
| TSUS Component      |            | Undergrad | Master's | Research  | Professional | Other** | Total    |
|                     | Headcount  | 8,483     | 6,305    | 333       | 40           | 1,129   | 16,290   |
| Lamar               | Flex-Entry | -         | -        | -         | -            | -       |          |
|                     | SCH        | 100,777   | 58,796   | 2,366     | 402          | -       | 162,34   |
|                     | FTSE       | 6,718     | 4,900    | 263       | 34           | -       | 11,91    |
|                     | Headcount  | 18,369    | 2,644    | 388       | 185          | 173     | 21,75    |
| Sam Houston*        | Flex-Entry | -         | -        | -         | -            | -       |          |
| Sammouston          | SCH        | 229,329   | 16,814   | 1,950     | 4,513        | -       | 252,60   |
|                     | FTSE       | 15,289    | 1,401    | 217       | 376          | -       | 17,28    |
|                     | Headcount  | 1,837     | 509      | -         | -            | -       | 2,34     |
| Cul Dess Total      | Flex-Entry | -         | -        | -         | -            | -       |          |
| Sul Ross-Total      | SCH        | 17,896    | 2,866    | -         | -            | -       | 20,76    |
|                     | FTSE       | 1,193     | 239      | -         | -            | -       | 1,43     |
|                     | Headcount  | 1,090     | 406      | -         | -            | -       | 1,49     |
|                     | Flex-Entry | -         | -        | -         | -            | -       | ,        |
| Sul Ross-Alpine     | SCH        | 12,169    | 2,290    | -         | -            | -       | 14,45    |
|                     | FTSE       | 811       | 191      | -         | -            | _       | 1,00     |
|                     | Headcount  | 747       | 103      | -         | -            | _       | 85       |
|                     | Flex-Entry | -         | -        | -         | -            | _       |          |
| Sul Ross-Rio Grande | SCH        | 5,727     | 576      | _         | -            | _       | 6,30     |
|                     | FTSE       | 382       | 48       | _         | _            | _       | 43       |
|                     | Headcount  | 33,522    | 3,663    | 455       | 126          | 144     | 37,91    |
|                     | Flex-Entry | 55,522    | 5,005    | 455       | 120          | 144     | 57,91    |
| Texas State         | SCH        | -         | -        | 2 054     | 1 462        | -       | 452.65   |
|                     | FTSE       | 419,128   | 29,110   | 2,954     | 1,462        | -       | 452,65   |
|                     |            | 27,942    | 2,426    | 328       | 122          | -       | 30,81    |
|                     | Headcount  | 4,450     | -        | -         | -            | -       | 4,45     |
|                     | Flex-Entry | -         | -        | -         | -            | -       | 20.42    |
| LIT                 | SCH        | 38,423    | -        | -         | -            | -       | 38,42    |
|                     | FTSE       | 2,562     | -        | -         | -            | -       | 2,56     |
|                     | Contact    | 846,576   | -        | -         | -            | -       | 846,57   |
|                     | Headcount  | 2,276     | -        | -         | -            | -       | 2,27     |
|                     | Flex-Entry | -         | -        | -         | -            | -       | -        |
| LSC-O               | SCH        | 20,068    | -        | -         | -            | -       | 20,06    |
|                     | FTSE       | 1,338     | -        | -         | -            | -       | 1,33     |
|                     | Contact    | 422,560   | -        | -         | -            | -       | 422,56   |
|                     | Headcount  | 2,583     | -        | -         | -            | -       | 2,58     |
|                     | Flex-Entry | -         | -        | -         | -            | -       | -        |
| LSC-PA              | SCH        | 21,555    | -        | -         | -            | -       | 21,55    |
|                     | FTSE       | 1,437     | -        | -         | -            | -       | 1,43     |
|                     | Contact    | 455,376   |          | -         |              | _       | 455,37   |
|                     | Headcount  | 71,520    | 13,121   | 1,176     | 351          | 1,446   | 87,61    |
|                     | Flex-Entry | -         | -        | -         | -            | -       | -        |
| Total               | SCH        | 847,176   | 107,586  | 7,270     | 6,377        | -       | 968,40   |
|                     | FTSE       | 56,478    | 8,966    | 808       | 531          | -       | 66,78    |
|                     | Contact    | 1,724,512 | -,       |           |              | -       | 1,724,51 |

Note: SHSU data include SHSU-COM. SRSU total headcount includes duplicate counts of students co-enrolled at both campuses. LU and SHSU data include non-reportable out-of-state/online students, these students will be backed out of the certified enrollment report.

\* Other includes post-bach, graduate readmits, etc.

Source: TSUS 12th Day Preliminary Snapshot reports.

#### Texas State University System Preliminary Enrollment Report Fall 2021

| Definition of Terms                    |   |  |  |  |
|--|---|--|--|--|
| Contact Hours                          | A unit of measure that represents an hour of scheduled instruction given to students of which 50 minutes must be of direct instruction. Also referred to as clock hour.   |  |  |  |
| Flex-Entry                             | Means by which institutions can report and be funded for semester credit/contact hours in classes that were not organized by the census date (universities) or did not have its census date until after the census date of the term (CTC) but otherwise met the state-mandated funding requirements.  |  |  |  |
| Full-Time Student Equivalent<br>(FTSE) | Uses semester credit hours (SCH) to calculate the number of full-time equivalent students at an institution. The THECB uses<br>the following formulas:<br>1 undergraduate FTSE student = 15 SCH (12 SCH in summer)<br>1 master's FTSE student = 12 SCH (9 SCH in summer)<br>1 doct-professional FTSE student = 12 SCH (9 SCH in summer)<br>1 doct-research FTSE student = 9 SCH (6 SCH in summer)<br>1 continuing ed FTSE student = 300 contact hours |  |  |  |
| Headcount                              | The unduplicated count of students enrolled in a semester or term.  |  |  |  |
| Semester Credit Hour (SCH)             | A unit of measure representing an hour (50 minutes) of instruction over a 15-week period in a semester or trimester system or a 10-week period in a quarter system.   |  |  |  |

## Texas State University System Academic and Health Affairs

Garry Crain, Chair Nicki Harle Stephen Lee

# 3.J. Academic and Health Affairs CONSENT Agenda

- 3.K. LU: CONSENT: Addition of a Graduate Certificate in Fermentation Science and Engineering
- 3.L. LU: CONSENT: Addition of a Graduate Certificate in History
- 3.M. LU: CONSENT: Modification of M.Ed. Degree Plans and Certificate Programs
- 3.N. SHSU: CONSENT: Certificate Program, Addition—Undergraduate Certificate in Security and Resilience in the Chemical and Energy Sectors
- 3.O. SHSU: CONSENT: Certificate Program, Addition—Undergraduate Certificate in Security and Resilience in the Transportation Sector
- 3.P. SHSU: CONSENT: Certificate Program, Addition—Undergraduate Certificate in Security and Resilience in the Healthcare Sector
- 3.Q. SHSU: CONSENT: Creation of New Departments-Newton Gresham Library
- 3.R. SHSU: CONSENT: Relocation—Graduate Certificate in Educational Technology
- 3.S. LIT: CONSENT: Addition of a Level I Certificate in Swift Programming
- 3.T. LIT: CONSENT: Revision of Associate in Applied Science in Computer Information Systems
- 3.U. LIT: CONSENT: Revision of Associate in Applied Science in Cyber Security Technology
- 3.V. LIT: CONSENT: Revision of Level I Certificate in Cyber Defense Technology
- 3.W. LIT: CONSENT: Revision of Associate in Applied Science in Real Estate
- 3.X. LIT: CONSENT: Revision of Associate in Applied Science in Management Development
- 3.Y. LIT: CONSENT: Revision of Level I Certificate in Management Development
- 3.Z. LIT: CONSENT: Revision of Associate of Applied Science in Accounting Technology
- 3.AA. LIT: CONSENT: Revision of Associate of Applied Science in Child Care and Development
- 3.BB. LIT: CONSENT: Revision of Level II Certificate in Child Care Administrator
- 3.CC. LIT: CONSENT: Revision of Associate of Applied Science in Health Information Technology
- 3.DD. LSCO: CONSENT: Program Modification Dental Assisting Certificate
- 3.EE. LSCO: CONSENT: Program Modifications Information Technology Support Assistant Certificates and Information Technology Support Specialist Degree
- 3.FF. TSUS: CONSENT: Curriculum Changes
- 3.GG. TSUS: CONSENT: Out-of-State/Out-of-Country Study Programs

# LU: Addition of a Graduate Certificate in Fermentation Science and Engineering

| Upon motion of Regent | , seconded by Regent | , it was |
|-----------------------|----------------------|----------|
| ordered that:         |                      |          |

Lamar University be authorized to offer a 12-SCH Graduate Certificate in Fermentation Science and Engineering, effective Spring 2022. The program modality will be face-to-face.

## Explanation

The Fermentation Science and Engineering certificate program targets graduate and senior-level students in engineering, chemistry and biology majors, and post-baccalaureate (non-degree seeking) students from similar fields. Program objectives include: 1) augmenting the competence of STEM students with cross-training in engineering, chemistry, and biology to enhance employment opportunities in the fields of brewery operations, food engineering, wastewater treatment, pharmaceutical engineering, analytical chemistry, etc. 2) preparing students for the Institute of Brewing and Distilling examination, an internationally recognized qualification exam that demonstrates expertise in brewery operations. The program will provide a certification eliglible workforce to the growing microbrewing industry in SE Texas and beyond.

The certificate requires 12 SCHs in four courses. Three (3) required core courses and one (1) elective as listed below:

#### Core courses

CHEN 5379 Applied Bioprocess and Fermentation Engineering CHEN 5374/6374 Bioprocess Engineering CHEN 5389 Applied Bioprocess and Fermentation Laboratory

#### Electives

CVEN 5329 Water Supply & Treatment CHEM 5346 Science of Brewing BIOL 5437 Environmental Microbiology

## LU: Addition of a Graduate Certificate in History

| Upon motion of Regent | <br>, seconded by Regent _ | , it was |
|-----------------------|----------------------------|----------|
| ordered that:         |                            |          |

Lamar University be authorized to offer an 18-SCH Graduate Certificate in History, effective Fall 2022. The program modality will be offered online, hybrid or face to face.

### Explanation

The 18-hour graduate certificate in History offers students a set of skills and knowledge that promotes their professional success. The online program opens new opportunities to students by providing them with sufficient credit hours to teach history at the secondary and post-secondary level. This will enable high school social studies teachers to teach dual-credit, advanced placement courses. Additionally, the certificate will enable teachers to teach core curriculum courses in two-year institutions of higher education. The online certificate program provides an easy transition to the Master of Arts program in History, as the credits earned in the certificate program can be applied toward the MA degree. The online 18-hour certificate program fulfills the Lamar University mission of engaging and empowering its students. By its very nature, History as a discipline revolves around research, critical thinking, and the written and oral expression of student ideas. The educational objectives of the program are to produce students who develop and advance professionally through the acquisition of a graduate-level knowledge and understanding of history, think critically and ethically about the world in which they live, and contribute in meaningful ways to the betterment of their schools and communities.

# 18-Hour Graduate Certificate in History (Students select 6 hours from World History courses: HIST 5344, HIST 5354 and HIST 5365), plus 12 hours from the following:

- HIST 5305: Graduate Seminar in American Slavery
  HIST 5306: Graduate Seminar in Women and Gender in American History
  HIST 5312: Graduate Seminar in the American Revolution
  HIST 5332: Graduate Seminar in the Gilded Age and Progressive Era
  HIST 5344: Graduate Seminar in Witchcraft and the Occult in Early Modern Europe
  HIST 5354: Graduate Seminar in the Holocaust
- HIST 5365: Graduate Seminar in East Asia Since 1800

# LU: Modification of M.Ed. Degree Plans and Certificate Programs

Upon motion of Regent \_\_\_\_\_\_, seconded by Regent \_\_\_\_\_\_, it was ordered that:

Lamar University be authorized to modify degree plans for M.Ed. in Educational Administration, Educational Diagnostician, Special Education Generalist, Teacher Leadership, School Counseling, Marriage, Couple and Family Counseling, and Clinical Mental Health Counseling to include two previously-approved interdisciplinary courses.

## Explanation

Two new courses, PEDG 5307 Research Methods and EDLD 5321 School Law, were developed to be added to the degree plans for programs listed above. These courses were designed so that each discipline interacts with components of other disciplines and can be taught by faculty from any discipline. The total number of credit hours for each degree will remain unchanged.

The following chart presents the new two courses that will be added and the two courses that will be deleted. No degree plan will change in number of credit hours.

| PROGRAM          | COURSES TO BE ADDED  | COURSES TO BE                   |
|------------------|----------------------|---------------------------------|
|                  |                      | DELETED                         |
| AMET –           | PEDG 5307 Research   | EDLD 5301Research               |
| Educational      | Methods              |                                 |
| Technology       | EDLD 5321 School Law | EDLD 5344 School Law            |
|                  |                      |                                 |
| AMSA –           | PEDG 5307 Research   | EDLD 5301Research               |
| Educational      | Methods              |                                 |
| Administration   | EDLD 5321 School Law | EDLD 5344 School Law            |
|                  |                      |                                 |
| AMSD -           | PEDG 5307 Research   | SPED 5305 Research in Special   |
| Educational      | Methods              | Education                       |
| Diagnostician    | EDLD 5321 School Law | SPED 5304 Special Education Law |
|                  |                      |                                 |
| AMSP – Special   | PEDG 5307 Research   | SPED 5305 Research in Special   |
| Education        | Methods              | Education                       |
| Generalist       | EDLD 5321 School Law | SPED 5304 Special               |
|                  |                      | Education Law                   |
|                  |                      |                                 |
| AMTL – Teacher   | PEDG 5307 Research   | PEDG 5310 Research for          |
| Leadership       | Methods              | Teachers                        |
|                  | EDLD 5321 School Law | PEDG 5344 School Law            |
|                  |                      |                                 |
| AMSC -School     | PEDG 5307 Research   | CNDV 5353 Research and          |
| Counseling       | Methods              | Program Evaluation              |
| AMCD – Marriage, | PEDG 5307 Research   | CNDV 5353 Research and          |
| Couply & Family  | Methods              | Program Evaluation              |
| Counseling       |                      |                                 |
| AMHC – Clinical  | PEDG 5307 Research   | CNDV 5353 Research and          |
| Mental Health    | Methods              | Program Evaluation              |
| Counseling       |                      |                                 |

# SHSU: Certificate Program, Addition—Undergraduate Certificate in Security and Resilience in the Chemical and Energy Sectors

| Upon motion of Regent | , seconded by Regent | , it was |
|-----------------------|----------------------|----------|
| ordered that:         |                      |          |

Sam Houston State University be authorized to offer an online certificate program, leading to the Undergraduate Certificate in Security and Resilience in the Chemical and Energy Sector, housed in the Department of Security Studies (2552) within the College of Criminal Justice (03 0740) to be implemented, as of Fall 2022, upon final approval by the TSUS Board of Regents and the Texas Higher Education Coordinating Board.

# Explanation

The online Undergraduate Certificate in Security and Resilience in the Chemical and Energy Sector is designed to educate students working in, or seeking careers in, areas relating to security and resilience of infrastructures in the chemical and energy sectors.

Southeast Texas is a global hub for the energy industry and a major national hub for the chemical industry. Forty-four of the country's 128 publicly traded oil and gas companies are based in the Houston area. The region's nine refineries produce over 2.6 million barrels of crude oil every day—one of the highest rates of production in the world. The Houston Ship Channel is the nation's largest petrochemical complex. Texas also produces more chemicals than any other state in the nation, and chemical production is the largest manufacturing industry in the state. Nationwide, the chemical sector employs more than 100,000 workers directly and another 500,000 who work in related industries that support the chemical sector with approximately half of those jobs in the Houston region.

Regional employment in these sectors is significantly higher than the national average. Areas the size of Texas typically employ 64,932 workers, whereas there are 279,441 workers in these sectors in Texas. These sectors also boast the highest salary compared to other industries in Texas (the average worker in these sectors earned \$162,343 in 2020).

While many jobs in the energy and chemical sectors do not directly involve homeland security functions, those employees tasked with ensuring the security and resilience of companies operating in these sectors fulfill key homeland security functions. This category of employees includes not only those involved in the security of plants, pipelines, and other facilities, as well as those involved in the security of computer networks used in communications and operations; but also employees with an emergency/crisis management role; employees responsible for continuity of operations; employees responsible for ensuring the resiliency of systems; and employees responsible for communicating with staff, management, and external stakeholders during disasters and other crises.

Furthermore, since the establishment in 2018 of the Bachelor of Arts and Bachelor of Science degrees in Homeland Security Studies at Sam Houston State University, student enrollments have increased dramatically and, overall, the Department of Security Studies has seen an enrollment increase of 556%, virtually all coming from the undergraduate programs.

Consequently, there is very strong student demand for the undergraduate programs in Homeland Security Studies, and it is expected that the proposed undergraduate certificate program will prove popular, both for degree-seeking students as well as for purely certificateseeking students.

In addition, the State of Texas is providing special item funding to Sam Houston State University (SHSU) specifically for the establishment of a SHSU Homeland Security Institute. The Institute will focus on two missions: education and research. This proposed undergraduate certificate program has been expressly approved by the State in its special item funding being provided to SHSU.

Students will complete a total of 15 semester credit hours, taking the following five courses:

- SCST 3383 Energy Security
- SCST 2365 Introduction to Emergency Management
- SCST 4367 Critical Infrastructure Security
- SCST 2366 Introduction to Cybersecurity
- SCST 4301 Chemical and Energy Sector Resilience

Upon completion of the Undergraduate Certificate in Security and Resilience in the Chemical and Energy Sector students will be able to:

- summarize key concepts in risk evaluation;
- describe interdependencies within the chemical and energy sectors;
- interpret the role of planning and liaison in crisis management;
- recognize a range of cyber vulnerabilities impacting critical infrastructures; and
- integrate vulnerabilities, features, and stakeholders pertaining to the maintenance of resilience in the chemical and energy sectors.

# SHSU: Certificate Program, Addition—Undergraduate Certificate in Security and Resilience in the Transportation Sector

Upon motion of Regent \_\_\_\_\_\_, seconded by Regent \_\_\_\_\_, it was ordered that:

Sam Houston State University be authorized to offer an online certificate program, leading to the Undergraduate Certificate in Security and Resilience in the Transportation Sector, housed in the Department of Security Studies (2552) within the College of Criminal Justice (03 0740) to be implemented, as of Fall 2022, upon final approval by the TSUS Board of Regents and the Texas Higher Education Coordinating Board.

# Explanation

The online Undergraduate Certificate in Security and Resilience in the Transportation Sector is designed to educate students working in, or seeking careers in, areas relating to security and resilience of infrastructures in the transportation sector.

Eastern and Central Texas are roughly equidistant from both coasts and thus serve as a logistical hub for many companies. The Port of Houston is the largest international trading port in the United States by volume and the largest container port on the Gulf Coast. Dallas has the ninth busiest airport in the nation. Texas also has more miles of rail (over 10,000) and more railway employees than any other state in the nation.

Regional employment in the transportation sector in Texas is higher than the national average (an average area of this size typically has 451,364 transportation sector jobs, whereas Texas has 502,681). Between 2015 and 2021, transportation sector jobs increased by one-third. During the same period, jobs in Texas for Transportation Security Administration screeners increased by 3.5 precent.

While many jobs in the transportation sector do not directly involve homeland security functions, those employees tasked with ensuring the security and resilience of companies operating in these sectors, fulfill key homeland security functions. This category of employees includes not only those in the security of airports, airlines, rail systems and railroad companies, ports and shipping companies, roadway systems, and other facilities and assets, as well of those involved in security computer networks used in communications and operations; but also employees with an emergency/crisis management role, employees responsible for continuity of operations, employees responsible for ensuring the resiliency of systems, and employees responsible for communicating with travelers, staff, management, and external stakeholders during disasters and other crises.

Since the establishment of the Bachelor of Arts and Bachelor of Science programs in Homeland Security Studies at Sam Houston State University in 2018, student enrollments have increased dramatically and, overall, the Department of Security Studies has seen an enrollment increase of 556 percent, virtually all this coming from the undergraduate programs. Consequently, there is very strong student demand for the undergraduate programs in Homeland Security Studies, and it is expected that the proposed certificate program will prove popular, both for degree-seeking students as well as for purely certificate-seeking students.

In addition, the State of Texas is providing special item funding to SHSU specifically for the establishment of a SHSU Homeland Security Institute. The Institute will focus on two missions: education and research. This proposed certificate program has been expressly approved by the State in its special item funding being provided to SHSU and thus the university is required to establish this program to fulfil its commitment to the state.

Students will complete a total of 15 semester credit hours, taking the following five courses:

- SCST 2368 Transportation Security
- SCST 2365 Introduction to Emergency Management
- SCST 4367 Critical Infrastructure Security
- SCST 2366 Introduction to Cybersecurity
- SCST 4303 Transportation Sector Resilience

Upon completion of the Undergraduate Certificate in Security and Resilience Security and Resilience in the Transportation Sectors students will be able to:

- Summarize key concepts in risk evaluation.
- Describe interdependences within the transportation sector.
- Interpret the role of planning and liaison in crisis management.
- Recognize a range of cyber vulnerabilities impacting critical infrastructures.
- Integrate vulnerabilities, features, and stakeholders pertaining to the maintenance of resilience in the transportation sector.

# SHSU: Certificate Program, Addition—Undergraduate Certificate in Security and Resilience in the Healthcare Sector

Upon motion of Regent \_\_\_\_\_\_, seconded by Regent \_\_\_\_\_, it was ordered that:

Sam Houston State University be authorized to offer an online certificate program, leading to the Undergraduate Certificate in Security and Resilience in the Healthcare Sector, housed in the Department of Security Studies (2552) within the College of Criminal Justice (03 0740) to be implemented, as of Fall 2022, upon final approval by the TSUS Board of Regents and the Texas Higher Education Coordinating Board.

# Explanation

The online Undergraduate Certificate in Security and Resilience in the Healthcare Sector is designed to educate students working in, or seeking careers in, areas relating to security and resilience of infrastructures in the healthcare and public health sectors.

The Houston area is a major hub for healthcare with over 376,000 persons employed in the local healthcare sector. Over 1,760 life science companies are based in the area and the greater metropolitan region. The Texas Medical Center in Houston is the largest medical complex in the world with 10 million patient visits per year and over 180,000 annual surgeries.

In Texas as a whole, during the period from 2015 to 2025, healthcare employment is projected to increase by 19.2 percent. Postings for jobs in this sector have an intensity of 6 to 1 (meaning that for every 6 postings there is 1 unique job posting). This is a higher-than-average posting intensity compared to others in the region, which suggests greater demand for employees in this sector.

While many jobs in the healthcare sector do not directly involve homeland security functions, those employees tasked with ensuring the security and resilience of healthcare facilities and companies operating in these sectors, fulfill key homeland security functions. This category of employees includes not only those involved in the security of hospitals, clinics, biotechnology and pharmacology plants, and other facilities, as well of those involved in the security of computer networks used in communications and operations; but also employees with an emergency/crisis management role, employees responsible for continuity of operations, employees responsible for ensuring the resiliency of systems, employees responsible for patient safety and well-being, and employees responsible for communicating with patients, staff, management, and external stakeholders during disasters and other crises.

Since the establishment of the Bachelor of Arts and the Bachelor of Science programs in Homeland Security Studies at Sam Houston State University in 2018, student enrollments have increased dramatically and, overall, the Department of Security Studies has seen an enrollment increase of 556 percent, virtually all coming from the undergraduate programs. Consequently, there is very strong student demand for the undergraduate programs in Homeland Security Studies, and it is expected that the proposed certificate program will prove popular, both for degree-seeking students as well as for purely certificate-seeking students. In addition, the State of Texas is providing special item funding to SHSU specifically for the establishment of a SHSU Homeland Security Institute. The Institute will focus on two missions: education and research. This proposed certificate program has been expressly approved by the State in its special item funding being provided to SHSU and thus the university is required to establish this program to fulfill its commitment to the state.

Students will complete a total of 15 semester credit hours, taking the following five courses:

- SCST 3393 Public Health in Homeland Security
- SCST 2365 Introduction to Emergency Management
- SCST 4367 Critical Infrastructure Security
- SCST 2366 Introduction to Cybersecurity
- SCST 4302 Healthcare Sector Resilience

Upon completion of the Undergraduate Certificate in Security and Resilience Security and Resilience in the Healthcare Sector students will be able to:

- Summarize key concepts in public health.
- Describe institutions and interdependencies within the healthcare sector.
- Interpret the role of planning and liaison in crisis management.
- Recognize a range of cyber vulnerabilities impacting critical infrastructures.
- Integrate vulnerabilities, features, and stakeholders pertaining to the maintenance of resilience in the healthcare sector.

# SHSU: Creation of New Departments—Newton Gresham Library

Upon motion of Regent \_\_\_\_\_\_, seconded by Regent \_\_\_\_\_, it was ordered that:

Sam Houston State University be authorized to implement the following changes in the Newton Gresham Library to be effective January 1, 2022:

1. To create the following two academic departments within the Newton Gresham Library: Library Public Services and Library Technical Services.

# Explanation

To effectively administer the varied operations and services within the Newton Gresham Library (NGL), two academic departments—Library Public Services and Library Technical Services—need to be created within the library structure. Due to the nature of credit-bearing course instruction in the library, which has and will continue to be taught by faculty from both proposed departments, all academic courses will remain housed at the NGL level. The creation of two academic departments is necessary to provide the most efficient and effective management of the disparate duties and functions within the library as well as the recruitment, development, evaluation, retention, and supervision of all personnel in these units, which includes faculty assessment, assignment, oversight, and reporting. The proposed department structure has been identified to align with these needs and is consistent with current practice in several Texas institutions where librarians hold faculty status.

The disparate focus of daily duties of the library faculty, coupled with significant differences in the primary operations of the many component units of the library, underscores the value of creating two departments. The Library Public Services department contains the library units whose primary functions and personnel (such as research, instruction, and access services) have the most direct interactions with library users as well as library external operations like circulation, instruction, and reference. The Library Technical Services department combines the traditional roles and responsibilities of acquisitions, cataloging, development of collections, access to physical and electronic resources as well as management of the university archives and special collections, digitization services and the institutional repository, and library computer systems.

In addition to providing a better distinction between the contrasting duties of the public and technical services areas of the library, the establishment of these departments provides a critical delegation of direct reports from the Executive Director of Library Services position. Currently, the Executive Director position has all library faculty (tenured, tenure-track, and non-tenure track) as well as several professional support staff, combined for twenty-four direct reports.

Under the proposed structure, the two departmental Directors (Library Public Services and Library Technical Services) will add chair responsibilities to their current duties, while the Executive Director will provide the Dean-level review in the tenure and promotion process. The departmental distributions and delegated reporting structure will normalize the number of direct reports across the library and allows the library faculty to receive two levels of administrative evaluation and review prior to the Provost's Office, bringing the Library's tenure and promotion process in line with all other faculty in tenure units at Sam Houston State University.

# SHSU: Relocation—Graduate Certificate in Educational Technology

Upon motion of Regent \_\_\_\_\_\_, seconded by Regent \_\_\_\_\_, it was ordered that:

Sam Houston State University be authorized to implement the following change in the Department of Library Sciences (1751) within the College of Education (13.0101) to be implemented January 1, 2022:

 To relocate the Graduate Certificate in Educational Technology (13.0501.00) from the Department of Computer Science (0720) within the College of Science and Engineering Technology (11 2503) to the Department of Library Science and Technology (1751) within the College of Education (13.0101).

### Explanation

The non-degree Graduate Certificate in Educational Technology was designed to provide students with the necessary tools to critically analyze technology for instructional use and to apply technology to the curriculum. When the graduate certificate was created, the Master of Education in Instructional Systems Design and Technology and the courses associated with the certificate were housed in two departments within two colleges: Department of Agricultural Science and Engineering Technology within the College of Science and Engineering Technology and Department of Curriculum and Instruction within the College of Education.

In the fall of 2018, the Master of Education in Instructional Systems Design and Technology, and the courses associated with the graduate certificate, were relocated to the Department of Library Science and Technology within the College of Education. In addition, the faculty who support the certificate were relocated with the degree program and courses. Since both the courses and the faculty who teach the courses are now located in the Department of Library Science and Technology within the College of Education, relocating the Graduate Certificate in Educational Technology will better serve students interested in pursuing the graduate certificate. The catalog information will be appropriately located and students will be able to identify faculty members who teach the graduate-level courses that are part of this graduate certificate.

# LIT: Addition of a Level I Certificate in Swift Programming

Upon motion of Regent\_\_\_\_\_, seconded by Regent\_\_\_\_\_, it was ordered that:

Lamar Institute of Technology (LIT) be authorized to submit the creation of a new Level I Certificate in Swift Programming, to be implemented upon final approval by the TSUS Board of Regents and the Texas Higher Education Coordinating Board. The award will be effective Fall 2022.

# **Explanation**

Upon the recommendation of the Computer Information Systems advisory committee, the Level I Certificate in Swift Programming is being created to meet the current demand for programmers familiar with the Apple SWIFT programming language.

| Fall Semester   |                             |          |
|-----------------|-----------------------------|----------|
| ITSC 1301       | Introduction to Computers   | 3:2:2    |
| ITSE 1302       | Computer Programming        | 3:2:4    |
| IMED 1341       | Interface Design            | 3:2:4    |
| Spring Semester |                             |          |
| ITSE 2321       | Object-Oriented             | 3:2:4    |
|                 | Programming                 |          |
| ITSE 2310       | iOS Application Programming | 3:2:4    |
| INEW 2330       | Comprehensive Software      | 3:2:4    |
|                 | Project: Planning and       |          |
|                 | Design*                     |          |
|                 | Total Hours:                | 18:12:22 |

# LIT: Revision of Associate in Applied Science in Computer Information Systems

Upon motion of Regent\_\_\_\_\_, seconded by Regent\_\_\_\_\_, it was ordered that:

Lamar Institute of Technology (LIT) be authorized to submit revisions to the Associate in Applied Science in Computer Information Systems, to be implemented upon final approval by the TSUS Board of Regents and the Texas Higher Education Coordinating Board. The award will be effective Fall 2022.

# **Explanation**

Upon the recommendation of the Computer Information Systems advisory committee, the Associate in Applied Science in Computer Information Systems is being updated to meet the current demand for programmers familiar with the Apple SWIFT programming language. Courses are being added to the current degree plan to expand course options of programming languages.

# ADD:

- IMED 1341 Interface Design
- INEW 2330 Comprehensive Software Project
- ITSE 2310 iOS Application Programming

# LIT: Revision of Associate in Applied Science in Cyber Security Technology

Upon motion of Regent\_\_\_\_\_, seconded by Regent\_\_\_\_\_, it was ordered that:

Lamar Institute of Technology (LIT) be authorized to submit revisions to the Associate in Applied Science in Cyber Security and Networking Technology, to be implemented upon final approval by the TSUS Board of Regents and the Texas Higher Education Coordinating Board. The award will be effective Fall 2022.

# **Explanation**

Upon the recommendation of the Computer Networking and Troubleshooting Technology and Cyber Security Technology advisory committees, Computer Networking and Troubleshooting Technology will merge with the Cyber Security Technology program to create the Associate in Applied Science in Cyber Security and Networking Technology.

The name of the Cyber Security Technology program will change to incorporate all of the skills taught. The new, combined program will meet the industry demand for individuals trained in Information Technology with an emphasis on Cyber Security and reflect the most current course offerings in the Workforce Education Course Manual (WECM).

## ADD:

ITCC 1344 CCNA 2: Switching, Routing, and Wireless Essentials

- CPMT 2302 Home Technology Integration
- ITCC 2320 CCNA 3: Enterprise Networking, Security, and Automation
- CSIR 1303 Telecommunication Systems Installer

# DELETE:

- ITCC 1340 CCNA 2: Routing and Switching Essentials
- ITCC 2312 CCNA 3: Scaling Networks
- ITCC 2313 CCNA 4: Connecting Networks
- ITCC 2359 Security Assessment and Auditing

# LIT: Revision of Level I Certificate in Cyber Defense Technology

Upon motion of Regent\_\_\_\_\_, seconded by Regent\_\_\_\_\_, it was ordered that:

Lamar Institute of Technology (LIT) be authorized to submit revisions to the Level I Certificate in Cyber Defense and Support Technology, to be implemented upon final approval by the TSUS Board of Regents and the Texas Higher Education Coordinating Board. The award will be effective Fall 2022.

# **Explanation**

Upon the recommendation of the Computer Networking and Troubleshooting Technology and Cyber Security Technology advisory committees, the Level I Certificate in Computer Support Technology will merge with Level I Certificate in Cyber Defense Technology to create a Level I Certificate in Cyber Defense and Support Technology.

The name of the Cyber Defense Technology Certificate will change to Cyber Defense and Support Technology to incorporate all the skills taught in the program. The new, combined program will meet the industry demand for individuals trained in Information Technology with an emphasis on Cyber Security and reflect the most current course offerings in the Workforce Education Course Manual (WECM).

# ADD:

- CPMT 1311 Introduction to Computer Maintenance
- ITNW 1313 Computer Virtualization
- ITCC 1344 CCNA 2: Switching, Routing, and Wireless Essentials
- ITNW 1308 Implementing and Supporting Client OS
- ITMT 1305 Configuring Advanced Windows Server Operating System

# DELETE:

- ITSC 1316 Linux Installation and Configuration
- ITCC 1340 CCNA 2: Routing and Switching Essentials
- ITDF 1300 Introduction to Digital Forensics
- ITSY 2301 Firewall & Network Security
- ITSY 2330 Intrusion Detection

# LIT: Revision of Associate in Applied Science in Real Estate

Upon motion of Regent\_\_\_\_\_, seconded by Regent\_\_\_\_\_, it was ordered that:

Lamar Institute of Technology (LIT) be authorized to submit revisions to the Associate in Applied Science in Real Estate, to be implemented upon final approval by the TSUS Board of Regents and the Texas Higher Education Coordinating Board. The award will be effective Spring 2022.

# **Explanation**

Upon the recommendation of the Real Estate advisory committee, the Associate in Applied Science in Real Estate is being updated to prepare graduates to work with individuals interested in real estate as an investment opportunity.

# ADD:

RELE 1307 Real Estate Investments

# DELETE:

RELE 2331 Real Estate Brokerage

# LIT: Revision of Associate in Applied Science in Management Development

Upon motion of Regent\_\_\_\_\_, seconded by Regent\_\_\_\_\_, it was ordered that:

Lamar Institute of Technology (LIT) be authorized to submit revisions to the Associate in Applied Science in Management and Entrepreneurship, to be implemented upon final approval by the TSUS Board of Regents and the Texas Higher Education Coordinating Board. The award will be effective Fall 2022.

# **Explanation**

Upon the recommendation of the Management Development advisory committee, the Associate in Applied Science in Management Development is being revised to increase the opportunity for students of various programs to add to their credentials by adding a business degree.

Through 12 credit hours of approved electives, students from other technical programs will be able to select a specialty area that will complement their existing credential. To reflect the updated focus, the name of the program will change to Associate in Applied Science in Management and Entrepreneurship.

# ADD:

BCIS 1305 Business Computer Apps MATH 1332 Contemporary Math Approved Elective (3 hours) Approved Elective (3 hours) Approved Elective (3 hours) \* Approved Electives (12 hours): technical program courses.

# DELETE:

- MATH 1324 Mathematics for Business
- BUSI 1307 Personal Finance
- HRPO 2301 Human Resource Management
- ENGL 1302 Composition II
- BUSI 2301 Business Law
- ACNT 1311 Intro to Computerized Accounting

# LIT: Revision of Level I Certificate in Management Development

Upon motion of Regent\_\_\_\_\_, seconded by Regent\_\_\_\_\_, it was ordered that:

Lamar Institute of Technology (LIT) be authorized to submit revisions to the Level I Certificate in Management and Entrepreneurship, to be implemented upon final approval by the TSUS Board of Regents and the Texas Higher Education Coordinating Board. The award will be effective Fall 2022.

# **Explanation**

Upon the recommendation of the Management Development advisory committee, the Level I Certificate in Management Development is being revised to increase the opportunity for students of various programs to add to their credentials by adding a business certificate.

Through 9 credit hours of approved electives, students from other technical programs will be able to select a specialty area that will complement their existing credential. To reflect the updated focus, the name of the program will change to Level I Certificate in Management and Entrepreneurship. Additionally, this level I certificate completion hours have been reduced from 30 credit hours to 18 credit hours.

# ADD:

Approved Elective (3 hours) Approved Elective (3 hours) Approved Elective (3 hours) \* Approved Electives (9 hours): technical program courses

# DELETE:

- ACNT 1303 Intro to Accounting I
- BUSI 2301 Business Law
- BMGT 1341 Business Ethics
- ENGL 1301 Composition I
- ECON 2301 Principles of Macroeconomics
- HRPO 2301 Human Resource Management
- MRKG 1311 Principles of Marketing

# LIT: Revision of Associate of Applied Science in Accounting Technology

Upon motion of Regent\_\_\_\_\_, seconded by Regent\_\_\_\_\_, it was ordered that:

Lamar Institute of Technology (LIT) be authorized to submit revisions to the Associate of Applied Science in Accounting Technology, to be implemented upon final approval by the TSUS Board of Regents and the Texas Higher Education Coordinating Board. The award will be effective Spring 2022.

# **Explanation**

Upon the recommendation of the Accounting Technology advisory committee, the Associate of Applied Science in Accounting Technology is being updated to reflect the current course offerings in the Workforce Education Course Manual (WECM).

# ADD:

ACNT 1304 Introduction to Accounting II

# DELETE:

ACNT 1342 Intermediate Bookkeeping

# LIT: Revision of Associate of Applied Science in Child Care and Development

Upon motion of Regent , seconded by Regent , it was ordered that:

Lamar Institute of Technology (LIT) be authorized to submit revisions to the Associate of Applied Science in Child Care and Development, to be implemented upon final approval by the TSUS Board of Regents and the Texas Higher Education Coordinating Board. The award will be effective Spring 2022.

# Explanation

Upon the recommendation of the Child Care and Development advisory committee, the Associate of Applied Science in Child Care and Development is being updated to shift the classification of courses from ACGM to WECM and also eases faculty credentialing.

# ADD:

- CDEC 1303 Families, School & Community CDEC 1311 Educating Young Children CDEC 1318 Wellness of the Young Child
- CDEC 1354 Child Growth & Development

# DELETE:

- TECA 1303 Families, School & Community TECA 1311 Educating Young Children TECA 1318 Wellness of the Young Child
- TECA 1354 Child Growth & Development

# LIT: Revision of Level II Certificate in Child Care Administrator

Upon motion of Regent\_\_\_\_\_, seconded by Regent\_\_\_\_\_, it was ordered that:

Lamar Institute of Technology (LIT) be authorized to submit revisions to the Level II Certificate in Child Care Administrator, to be implemented upon final approval by the TSUS Board of Regents and the Texas Higher Education Coordinating Board. The award will be effective Spring 2022.

# **Explanation**

Upon the recommendation of the Child Care and Development advisory committee, the Level II Certificate in Child Care Administrator is being updated to align the degree plan as a stackable, subset of the Associate of Applied Science in Child Care and Development.

# ADD:

CDEC 1303 Families, School & Community

# DELETE:

TECA 1303 Families, School & Community

# LIT: Revision of Associate of Applied Science in Health Information Technology

Upon motion of Regent\_\_\_\_\_, seconded by Regent\_\_\_\_\_, it was ordered that:

Lamar Institute of Technology (LIT) be authorized to submit revisions to the Associate of Applied Science in Health Information Technology, to be implemented upon final approval by the TSUS Board of Regents and the Texas Higher Education Coordinating Board. The award will be effective Spring 2022.

# **Explanation**

The Associate of Applied Science in Health Information Technology is being updated to meet the general education Humanities/Fine Arts requirement for a technical degree as set forth by SACSCOC and detailed in the Guidelines for Instructional Programs in Workforce Education (GIPWE).

ADD:

HUMA 1315 Fine Arts Appreciation

# DELETE:

ENGL 1301 Composition I

# LSCO: Program Modification – Dental Assisting Certificate

Upon motion of Regent \_\_\_\_\_\_, seconded by Regent \_\_\_\_\_, it was ordered that:

Lamar State College Orange be authorized to revise the existing Dental Assisting Level One Certificate Degree to be implemented upon final approval by the TSUS Board of Regents, the Texas Higher Education Coordinating Board (THECB) and the Southern Association of Colleges and Schools Commission on Colleges (SACSCOC) effective Fall 2022.

#### Explanation

LSCO currently offers a 34-semester credit hour level one-semester credit hour certificate in Dental Assisting. The proposed adjustments to the Dental Assisting Certificate create an opportunity for students to acquire dedicated preparation for the Texas State Board of Dental Examiners (TSBDE) exam requirements, a Registered Dental Assistant Exam review course will provide opportunities for additional practice in principles and theories related to radiology, infection control, and jurisprudence. The adjustments will stack into the proposed LSCO Dental Assisting Associate of Applied Science Dental Assisting Degree.

The modified programs will meet all of the requirements and guidelines for approval by the Texas Higher Education Coordinating Board (THECB) and the Southern Association of Colleges and Schools Commission on Colleges (SACSCOC).

| COURSE REQUIREMENTS |  | Credit<br>Hours | Lecture/Lab<br>Hours | Contact<br>Hours |
|---------------------|--|-----------------|----------------------|------------------|
| *EDUC 1300          | Learning Framework                             | 3               | 3-3-0                | 48               |
| DNTA 1311           | Dental Science                                 | 3               | 3-2-2                | 64               |
| DNTA 1315           | Chairside Assisting                            | 3               | 3-2-3                | 80               |
| DNTA 1401           | Dental Materials                               | 4               | 3-3-2                | 80               |
| DNTA 1305           | Dental Radiology                               | 3               | 3-2-2                | 64               |
| DNTA 1249           | Dental Radiology in the Clinical               | 2               | 2-1-2                | 48               |
| DNTA 1251           | Dental Office Management                       | 2               | 2-2-1                | 48               |
| DNTA 1353           | Dental Assisting Applications                  | 3               | 3-2-2                | 64               |
| DNTA 1241           | Dental Laboratory Procedures                   | 2               | 2-1-2                | 48               |
| DNTA 1245           | Preventative Dentistry                         | 2               | 2-2-0                | 32               |
| DNTA 1660           | Clinical                                       | 6               | 6-0-0-18             | 288              |
| DNTA 2461           | Clinical                                       | 4               | 4-0-0-12             | 192              |
| *DNTA 1103          | A 1103 Registered Dental Assistant Exam Review |                 | 1-1-1                | 32               |
|                     | TOTAL  | 38              |                      | 1088             |

# Modified Dental Assisting Level One Certificate:

# LSCO: Program Modifications – Information Technology Support Assistant Certificates and Information Technology Support Specialist Degree

Upon motion of Regent \_\_\_\_\_\_, seconded by Regent \_\_\_\_\_, it was ordered that:

Lamar State College Orange be authorized to revise the

- (1) 15-semester credit hour Level One Cisco Networking/Cybersecurity Technician Certificate (CERT)
- (2) 27-semester credit hour Level One Information Technology Support Assistant (ITSA) Cybersecurity Specialist Certificate (CERT)
- (3) 30-semester credit hour Level One Information Technology Support Assistant (ITSA) Networking Specialist Certificate (CERT)
- (4) 60-semester credit hour Information Technology Support Specialist (ITSS) Associate of Applied Science Degree (AAS)

upon final approval by the TSUS Board of Regents, the Texas Higher Education Coordinating Board (THECB), and Southern Association of Colleges and Schools Commission on Colleges (SACSCOC), effective Spring 2022.

# Explanation

In order to ensure that LSCO Information Technology students are provided a solid foundation in information technology core concepts, equipped with problem-solving and decision-making skills, and prepared for the workplace, the IT advisory committee supports the preparation for our students to complete the CCNA Information Technology Certification from Cisco Systems as well as other CompTIA certifications.

Curriculum modifications are being requested to better prepare students to complete the certifications that are essential for their entry into information technology careers.

The modified programs will meet all of the requirements and guidelines for approval by the Texas Higher Education Coordinating Board (THECB).

# Modified 15-SCH CISCO Networking/Cybersecurity Technician Level One Certificate

| COURSE REQUIREMENTS  |   | Credit<br>Hours | Lecture/Lab<br>Hours | Contact<br>Hours  |
|--|---|-----------------|----------------------|-------------------|
| ITCC 1314  | Introduction to Networks                    | 3               | 3-2-4                | 96                |
| ITSY 1342  | IT Security                                 | 3               | 3-2-2                | 64                |
| ITCC 1344  | Switching, Routing, and Wireless Essentials | 3               | 3-2-4                | 96                |
| ITDF 1300  | Introduction to Digital Forensics           | 3               | 3-2-3                | 80                |
| Information Tec  | Information Technology Elective             |                 | <del>X-X-X</del>     | 4 <del>8-96</del> |
| *ITCC 2320 Enterprise Networking, Security, and Automation |   | 3               | 3-2-4                | 96                |
|  | TOTAL                                       | 15              |                      | 432               |

| COURSE REQUIREMENTS                           |   | Credit<br>Hours    | Lecture/Lab<br>Hours | Contact<br>Hours     |
|---|---|--------------------|----------------------|----------------------|
| COSC 1301                                     | Introduction to Computing                       | 3                  | 3-3-0                | 48                   |
| ITCC 1314                                     | Introduction to Networks                        | 3                  | 3-2-4                | 96                   |
| ITSY 1342                                     | IT Security                                     | 3                  | 3-2-2                | 64                   |
| ITSC 1325                                     | Personal Computer Hardware                      | 3                  | 3-2-3                | 80                   |
| ITNW 1313                                     | Computer Virtualization                         | 3                  | 3-2-3                | 80                   |
| *ITCC 1344                                    | Switching, Routing, and Wireless Essentials     | 3                  | 3-2-4                | 96                   |
| *ITCC 2320                                    | Enterprise Networking, Security, and Automation | 3                  | 3-2-4                | 96                   |
| ITNW 1354                                     | Implementing and Supporting Servers             | 3                  | 3-2-2                | 64                   |
| *ITSY 2343                                    | Computer System Forensics                       | 3                  | 3-2-4                | 96                   |
| ITDF 1300                                     | Introduction to Digital Forensics               | 3                  | 3-2-3                | 80                   |
| ITSY 2301                                     | Firewalls and Network Security                  | 3                  | 3-2-3                | <del>80</del>        |
| ITSE 1359 Introduction to Scripting Languages |   | 3                  | 3-2-3                | <del>80</del>        |
|   | TOTAL   | <mark>27</mark> 30 |                      | <mark>672</mark> 800 |

# Modified 27-SCH ITSA Cybersecurity Specialist Level One Certificate

# Modified 30-SCH ITSA Networking Specialist Level One Certificate

| COURSE REQUIREMENTS        |  | Credit<br>Hours | Lecture/Lab<br>Hours | Contact<br>Hours   |
|----------------------------|--|-----------------|----------------------|--------------------|
| COSC 1301                  | Introduction to Computing                                  | 3               | 3-3-0                | 48                 |
| ITCC 1314                  | Introduction to Networks                                   | 3               | 3-2-4                | 96                 |
| ITSY 1342                  | IT Security  | 3               | 3-2-2                | 64                 |
| ITSC 1325                  | Personal Computer Hardware                                 | 3               | 3-2-3                | 80                 |
| ITNW 1313                  | Computer Virtualization                                    | 3               | 3-2-3                | 80                 |
| ITCC 1344                  | Switching, Routing, and Wireless Essentials                | 3               | 3-2-4                | 96                 |
| *ITCC 2320                 | *ITCC 2320 Enterprise Networking, Security, and Automation |                 | 3-2-4                | 96                 |
| ITNW 1354                  | Implementing and Supporting Servers                        | 3               | 3-2-2                | 64                 |
| *ITSE 1359                 | *ITSE 1359 Introduction to Scripting Languages             |                 | 3-2-3                | 80                 |
| ITSW 1304                  | Introduction to Spreadsheets                               | 3               | 3-2-3                | <del>80</del>      |
| ITDF 1300                  | Introduction to Digital Forensics                          | 3               | 3-2-3                | 80                 |
| BUSI 2304 Business Writing |  | 3               | <del>3-0-0</del>     | 48                 |
|                            | TOTAL  | 30              |                      | <del>672</del> 784 |

| COURSE REQUIREMENTS |  | Credit<br>Hours | Lecture/Lab<br>Hours | Contact<br>Hours       |
|---------------------|--|-----------------|----------------------|------------------------|
| COSC 1301           | Introduction to Computing                        | 3               | 3-3-0                | 48                     |
| ITCC 1314           | Introduction to Networks                         | 3               | 3-2-4                | 96                     |
| ITSY 1342           | Information Technology Security                  | 3               | 3-2-2                | 64                     |
| ITSC 1325           | Personal Computer Hardware                       | 3               | 3-2-3                | 80                     |
| LPC                 | Language, Philosophy, Culture CORE               | 3               | 3-3-0                | 48                     |
| SBC                 | Social, Behavioral, Science CORE                 | 3               | 3-3-0                | 48                     |
| ITDF 1300           | Introduction to Digital Forensics                | 3               | 3-2-3                | 80                     |
| ITCC 1344           | Switching, Routing, and Wireless Essentials      | 3               | 3-2-4                | 96                     |
| ITNW 1354           | Implementing and Supporting Servers              | 3               | 3-2-2                | 64                     |
| ITSW 1304           | Introduction to Spreadsheets                     | 3               | 3-2-3                | 80                     |
| ITSE 1331           | Introduction to Visual Basic Programming         | 3               | 3-2-3                | 80                     |
| ITNW 1313           | Computer Virtualization                          | 3               | 3-2-3                | 80                     |
| ITSY 2301           | Firewalls and Network Security                   | 3               | <del>3-2-3</del>     | <del>80</del>          |
| *ITCC 2320          | Enterprise, Networking, Security, and Automation | 3               | 3-2-4                | 96                     |
| MATH                | MATH 1314/MATH 1324/MATH 1332                    | 3               | 3-3-0                | 48                     |
| ENGL 1301           | Composition I                                    | 3               | 3-3-0                | 48                     |
| BUSI 2304           | Business Report Writing and Correspondence       | 3               | 3-3-0                | 4 <del>8</del>         |
| ITNW 1336           | Cloud Deployment & Infrastructure Management     | 3               | 3-2-4                | 96                     |
| ITSC 2387           | Internship                                       | 3               | 3-0-9                | 144                    |
| ITSE 1345           | Introduction to Oracle SQL                       | 3               | 3-2-3                | 80                     |
| ITSE 1359           | Introduction to Scripting Languages              | 3               | 3-2-3                | 80                     |
| *ITSY 2343          | Computer System Forensics                        | 3               | 3-2-4                | 96                     |
|                     | TOTAL  | 60              |                      | <mark>1488</mark> 1552 |

# Modified 60-SCH ITSS Associate of Applied Science Degree (AAS)

# **TSUS: Curriculum Changes**

| Upon motion of Regent | , seconded by Regent, |
|-----------------------|-----------------------|
| it was ordered that:  |                       |

the proposed Course Additions, Deletions and Changes be approved.

# Explanation

In accordance with the System *Rules and Regulations, Chapter III, Section 1.(10) Curriculum Matters, Subsection 1.(10)2 Course additions, deletions, and changes* shall be submitted to the Board of Regents for approval.

# CURRICULUM INVENTORY REPORT Lamar University November 2021

| <b>COLLEGE/</b><br>Academic Unit                                    |                   | COURSE<br>ADDITIONS | COURSE<br>DELETIONS | COURSE<br>TITLE<br>CHANGES | NET<br>ADDITIONS/<br>DELETIONS |
|---|-------------------|---------------------|---------------------|----------------------------|--------------------------------|
| COLLEGE OF ARTS & S   | CIENCES           |                     |                     |                            |                                |
| Computer Science  |                   | 1                   |                     |                            | 1                              |
| History   |                   | 1                   |                     |                            | 1                              |
| Library   |                   | 1                   |                     |                            | 1                              |
| Sociology, Social Work an Justice                                   | d Criminal        | 1                   |                     |                            | 1                              |
| COLLEGE OF ENGINEER   | RING              |                     |                     |                            |                                |
| Civil and Environmental En  | ngineering        |                     |                     | 1                          |                                |
| COLLEGE OF FINE ARTS  | S AND             |                     |                     |                            |                                |
| Art & Design  |                   | 2                   |                     |                            | 2                              |
| Communication and Media   | 3                 | 4                   |                     |                            | 4                              |
| TOTAL   |                   | 10                  |                     | 1                          | 10                             |
| COLLEGE OF ARTS & Second Computer ScienceADDITIONCOSC 2325Cosc 2325 | omputer Organiza  | ation               |                     |                            |                                |
| History   |                   |                     |                     |                            |                                |
| ADDITION<br>HIST 5315 G   | raduate Seminar   | in the Slave Tra    | ade                 |                            |                                |
| Library   |                   |                     |                     |                            |                                |
| ADDITION<br>LIBR 1301 Fu  | undamentals of Ir | formation Litera    | асу                 |                            |                                |
| Sociology, Social Work a  | and Criminal Jus  | stice               |                     |                            |                                |
| ADDITION<br>CRIJ 5344 C   | ybercrime         |                     |                     |                            |                                |
| COLLEGE OF ENGINEEF   |                   |                     |                     |                            |                                |

CHANGE CVEN 5331 Biologic Wastewater Treatment TO CVEN 5331 **Biological Wastewater Treatment** 

# COLLEGE OF FINE ARTS AND COMMUNICATION Art and Design

# ADDITION

| ARTS | 4320 | Residential Design |
|------|------|--------------------|
| ARTS | 4321 | Commercial Design  |

#### **Communication and Media**

#### ADDITION

| niversity Press Practicum     |
|-------------------------------|
| edia Production Capstone      |
| gital Marketing Communication |
| edia Entrepreneurship         |
|                               |

#### **ONLINE ACADEMIC PARTNERSHIP PROGRAMS**

| SEMESTER/<br>Academic Unit | PROGRAM<br>ADDITIONS | PROGRAM<br>DELETIONS | CERTIFICATES | NET<br>ADDITIONS/<br>DELETIONS |
|----------------------------|----------------------|----------------------|--------------|--------------------------------|
| FALL 2021                  | 11                   |                      | 2            | 11                             |
| TOTAL                      | 11                   |                      | 2            | 11                             |

# FALL 2021 ADDITIONS

| ADDITIONS   |
|---|
| MS Hospitality Leadership                         |
| BBA Marketing                                     |
| BBA Finance                                       |
| BBA Human Resources Management                    |
| BS University Studies Multidisciplinary           |
| BS University Studies – Race and Gender           |
| BS University Studies – Global Health             |
| BS University Studies – Human Development         |
| BS University Studies – Organizational Leadership |
| BS University Studies – Social Behavioral Science |
| BS University Studies – Supply Management         |
|   |

#### CERTIFICATES

Certificate Nursing Administration Certificate Nursing Education

# Lamar Institute of Technology November 2021

| COLLEGE/<br>ACADEMIC UNIT                       | COURSE<br>ADDITIONS | COURSE<br>DELETIONS | COURSE<br>CHANGES:<br>PREFIX, HRS,<br>NUMBER<br>AND/OR<br>TITLE | NET<br>ADDITIONS/<br>DELETIONS |
|---|---------------------|---------------------|---|--------------------------------|
| ALLIED HEALTH AND SCIENCES                      |                     |                     |   |                                |
| Child Care and Development A.A.S.               | 4                   | 4                   |   | 0                              |
| Health Information Technology A.A.S.            | 1                   | 1                   |   | 0                              |
| Child Care Administator Certificate<br>Level II | 1                   | 1                   |   | 0                              |
| BUSINESS TECHNOLOGY                             |                     |                     |   |                                |
| Accounting Technology A.A.S.                    | 1                   | 1                   |   | 0                              |
| Computer Information Systems A.A.S.             | 3                   | 0                   |   | 3                              |
| Cyber Security Technology A.A.S.                | 4                   | 4                   |   | 0                              |
| Management Development A.A.S.                   | 6                   | 6                   |   | 0                              |
| Real Estate A.A.S.                              | 1                   | 1                   |   | 0                              |
| Cyber Defense Technology Certificate            |                     |                     |   |                                |
| Level I   | 5                   | 5                   |   | 0                              |
| Management Development Certificate              |                     |                     |   |                                |
| Level I   | 3                   | 7                   |   | -4                             |
| Swift Programming Certificate Level I           | 6                   | 0                   |   | 6                              |
| TOTAL   | 35                  | 30                  |   | 5                              |

#### ALLIED HEALTH AND SCIENCES

# Revision: Associate of Applied Science in Child Care and Development (Effective Spring 2022)

| CDEC<br>CDEC | 1303<br>1311<br>1318<br>1354 | Families, School & Community<br>Educating Young Children<br>Wellness of the Young Child<br>Child Growth & Development | 3:3:0<br>3:3:0<br>3:3:0<br>3:3:0 |
|--------------|------------------------------|---|----------------------------------|
| TECA<br>TECA | 1303<br>1311<br>1318<br>1354 | Families, School & Community<br>Educating Young Children<br>Wellness of the Young Child<br>Child Growth & Development | 3:3:0<br>3:3:0<br>3:3:0<br>3:3:0 |

# Revision: Associate of Applied Science in Health Information Technology (Effective Spring 2022)

# Add:

| HUMA 1315                   | Fine Arts Appreciation | 3:3:0 |
|-----------------------------|------------------------|-------|
| <b>Delete:</b><br>ENGL 1301 | Composition I          | 3:3:0 |

| Revision: Level II Certificate in Child Care Administrator (Effective Fall 2022) |                     |  |                                  |
|--|---------------------|--|----------------------------------|
| Add:<br>CDEC   | 1303                | Families, School & Community                           | 3:3:0                            |
| <b>Delete</b><br>TECA  |                     | Families, School & Community                           | 3:3:0                            |
| BUSIN  | ESS TE              | CHNOLOGY   |                                  |
| Revisi   | on: Ass             | sociate of Applied Science in Accounting Techno        | logy (Effective Spring 2022)     |
| A D D .  |                     |  |                                  |
| ADD:<br>ACNT   | 1304                | Introduction to Accounting II                          | 3:3:0                            |
| DELET  | ſE:                 |  |                                  |
| ACNT   | 1342                | Intermediate Bookkeeping                               | 3:3:0                            |
| Revisi   | on: Ass             | ociate of Applied Science in Computer information      | on Systems (Effective Fall 2022) |
| ADD:   |                     |  |                                  |
|  | 1341                | Interface Design                                       | 3:2:4                            |
|  | 2330                | Comprehensive Software Project                         | 3:2:4                            |
| ITSE   | 2310                | iOS Application Programming                            | 3:2:4                            |
| Revisi   | on: Ass             | sociate of Applied Science in Cyber Security Tech      | nnology (Effective Fall 2022)    |
| ADD:   |                     |  |                                  |
| ITCC   | 1344                | CCNA 2: Switching, Routing, and Wireless<br>Essentials | 3:2:4                            |
| CPMT   | 2302                | Home Technology Integration                            | 3:2:4                            |
| ITCC   | 2320                | CCNA 3: Enterprise Networking, Security, and           | 3:2:4                            |
| CSIR   | 1303                | Automation<br>Telecommunication Systems Installer      | 3:2:4                            |
|  |                     | ,  |                                  |
| DELE<br>ITCC   | 1 <b>E:</b><br>1340 | CCNA 2: Routing and Switching Essentials               | 3:2:4                            |
| ITCC   | 2312                | CCNA 2: Scaling Networks                               | 3:2:4                            |
| ITCC   | 2313                | CCNA 4: Connecting Networks                            | 3:2:4                            |
| ITCC   | 2359                | Security Assessment and Auditing                       | 3:2:4                            |
| Revisi   | on: Ass             | sociate of Applied Science in Management Develo        | opment (Effective Fall 2022)     |
| ADD:   |                     |  |                                  |
| BCIS   | 1305                | Business Computer Apps.                                | 3:3:0                            |
|  | 1332                | Contemporary Math                                      | 3:3:0                            |
|  |                     | Approved Elective                                      | 3:3:0                            |
|  |                     | Approved Elective                                      | 3:3:0                            |
|  |                     | Approved Elective                                      | 3:3:0<br>3:3:0                   |
| ~~~~   | ~~~~                | Approved Elective                                      | 3:3:0                            |
| DELET  | ſE:                 |  |                                  |
| MATH   | 1324                | Mathematics for Business                               | 3:3:0                            |

BUSI1307Personal Finance3:3:0HRPO2301Human Resource Management3:3:0ENGL1302Composition II3:3:0

| BUSI | 2301 | Business Law                     | 3:3:0 |
|------|------|----------------------------------|-------|
| ACNT | 1311 | Intro to Computerized Accounting | 3:3:2 |

#### Revision: Associate of Applied Science in Real Estate (Effective Spring 2022)

| ADD:<br>RELE         | 1307 | Real Estate Investments | 3:3:0 |
|----------------------|------|-------------------------|-------|
| <b>DELET</b><br>RELE |      | Real Estate Brokerage   | 3:3:0 |

# Revision: Level I Certificate in Cyber Defense Technology (Effective Fall 2022)

# ADD:

| CPMT | 1311 | Introduction to Computer Maintenance                | 3:2:4 |
|------|------|---|-------|
| ITNW | 1313 | Computer Virtualization                             | 3:2:4 |
| ITCC | 1344 | CCNA 2: Switching, Routing, and Wireless Essentials | 3:2:4 |
| ITNW | 1308 | Implementing and Supporting Client OS               | 3:2:4 |
| ITMT | 1305 | Configuring Advanced Windows Server Operating       | 3:2:4 |
|      |      | System  |       |

#### DELETE:

| ITSC | 1316 | Linux Installation and Configuration     | 3:2:4 |
|------|------|--|-------|
| ITCC | 1340 | CCNA 2: Routing and Switching Essentials | 3:2:4 |
| ITDF | 1300 | Introduction to Digital Forensics        | 3:2:4 |
| ITSY | 2301 | Firewall & Network Security              | 3:2:4 |
| ITSY | 2330 | Intrusion Detection                      | 3:2:4 |

# Revision: Level I Certificate in Management Development (Effective Fall 2022)

#### ADD:

| XXXX  | XXXX | Approved Elective<br>Approved Elective<br>Approved Elective | 3:3:0<br>3:3:0<br>3:3:0 |
|-------|------|---|-------------------------|
| DELET | E:   |   |                         |
| ACNT  | 1303 | Intro to Accounting I                                       | 3:3:0                   |
| BUSI  | 2301 | Business Law  | 3:3:0                   |
| BMGT  | 1341 | Business Ethics   | 3:3:0                   |
| ENGL  | 1301 | Composition I   | 3:3:0                   |
| ECON  | 2301 | Principles of Macroeconomics                                | 3:3:0                   |
| HRPO  | 2301 | Human Resource Management                                   | 3:3:0                   |
| MRKG  | 1311 | Principles of Marketing                                     | 3:3:0                   |

# New: Level I Certificate in Swift Programming (Effective Fall 2022)

| ADD: |      |  |       |
|------|------|--|-------|
| ITSC | 1301 | Introduction to Computers                              | 3:2:2 |
| ITSE | 1302 | Computer Programming                                   | 3:2:4 |
| IMED | 1341 | Interface Design                                       | 3:2:4 |
| ITSE | 2321 | Object-Oriented Programming                            | 3:2:4 |
| ITSE | 2310 | iOS Application Program                                | 3:2:4 |
| INEW | 2330 | Comprehensive Software Project: Planning<br>and Design | 3:2:4 |

# LAMAR STATE COLLEGE ORANGE

November 2021

|  |                     |                     | COURSE<br>CHANGES:<br>PREFIX, HRS, | NET                     |
|--|---------------------|---------------------|------------------------------------|-------------------------|
| COLLEGE/<br>Academic Unit                  | COURSE<br>ADDITIONS | COURSE<br>DELETIONS | NUMBER<br>AND/OR TITLE             | ADDITIONS/<br>DELETIONS |
| ACADEMIC STUDIES                           |                     |                     |                                    |                         |
| College Preparatory                        | 3                   | 1                   | 0                                  | 2                       |
| HEALTH, TECHNICAL AND<br>WORKFORCE STUDIES |                     |                     |                                    |                         |
| Cosmetology Operator                       | 7                   | 0                   | 0                                  | 7                       |
| Court Reporting                            | 14                  | 0                   | 0                                  | 14                      |
| Dental Assisting                           | 4                   | 0                   | 0                                  | 4                       |
| Information Technology                     | 2                   | 1                   | 0                                  | 1                       |
| Mechanical, Manufacturing, and Maintenance | 7                   | 0                   | 0                                  | 7                       |
| Massage Therapy                            | 9                   | 0                   | 0                                  | 9                       |
| Welding Technology                         | 6                   | 0                   | 0                                  | 6                       |
| TOTAL                                      | 52                  | 2                   | 0                                  | 50                      |

#### ACADEMIC STUDIES

#### **College Preparatory**

| ADDITIONS |  |  |  |  |
|-----------|--|--|--|--|
| DMTH 0324 | Mathematics for Business and Social Sciences Corequisite |  |  |  |
| DMTH 0332 | Contemporary Mathematics Corequisite                     |  |  |  |
| DMTH 0342 | Elementary Statistical Methods Corequisite               |  |  |  |

#### DELETIONS

DMTH 0312 Developmental Mathematics co-requisite with MATH 1332 or MATH 1342

#### CHANGES

None

#### HEALTH, TECHNICAL AND WORKFORCE STUDIES

#### **Cosmetology Operator**

| ADDITIONS |      |  |
|-----------|------|--|
| CSME      | 1401 | Orientation to Cosmetology                     |
| CSME      | 1405 | Fundamentals of Cosmetology                    |
| CSME      | 1410 | Introduction to Haircutting and Related Theory |

- CSME 1453 Chemical Reformation and Related Theory
- CSME 1443 Manicuring and Related Theory
- CSME 2401 Orientation to Cosmetology
- CSME 2541 Preparation for the State Licensing Examination

# DELETIONS

None

# CHANGES

None

# **Court Reporting**

| ADDII | IONS |  |
|-------|------|--|
| CDTD  | 1202 |  |

| ADDITIONS |  |
|-----------|--|
| CRTR 1202 | Law and Legal Terminology                              |
| CRTR 1312 | Court Reporting Communications I                       |
| CRTR 1314 | Court Reporting Technology I                           |
| CRTR 1404 | Machine Shorthand I                                    |
| CRTR 1406 | Machine Shorthand II                                   |
| CRTR 2311 | Court Reporting Communications II                      |
| CRTR 2206 | Essentials of Medical Terminology                      |
| CRTR 2401 | Intermediate Machine Shorthand                         |
| CRTR 1308 | Realtime Court Reporting I                             |
| CRTR 2312 | Court Reporting Procedures                             |
| CRTR 2303 | Advanced Machines Shorthand                            |
| CRTR 2280 | Cooperative Education – Court Reporting/Court Reporter |
| CRTR 2335 | Accelerated Machine Shorthand                          |
| CRTR 2331 | Court Reporter Certification Preparation               |

CRTR 2331 Court Reporter Certification Preparation

#### DELETIONS

None

#### CHANGES

None

# **Dental Assisting**

#### ADDITIONS

| DNTA | 1103 | Registered Dental Assistant Exam Review         |
|------|------|---|
| DNTA | 1202 | Communication and Behavior in the Dental Office |
| DNTA | 1213 | Emergency Management                            |
| DNTA | 1447 | Advanced Dental Science                         |

#### DELETIONS

None

#### CHANGES

None

#### Information Technology

| ADDIT | IONS |   |
|-------|------|---|
| ITCC  | 2320 | Enterprise Networking, Security, and Automation |
| ITSY  | 2343 | Computer System Forensics                       |

#### DELETIONS

Firewalls and Network Security ITSY 2301

#### CHANGES

None

#### Massage Therapy

#### ADDITIONS

MSSG 1411 Massage Therapy Fundamentals I MSSG 1105 Hydrotherapy/Therapeutic Modalities Anatomy and Physiology for Massage MSSG 1413 MSSG 1109 Health and Hygiene MSSG 1207 Business Practices and Professional Ethics Massage Therapy Fundamentals II MSSG 2311 MSSG 2314 Pathology for Massage MSSG 2413 Kinesiology for Massage Internship - Massage Therapy/Therapeutic Massage MSSG 2186

#### DELETIONS

None

#### CHANGES

None

# Mechanical, Manufacturing and Maintenance

ADDITIONS

| ELPT | 1311 | Basic Electrical Theory          |
|------|------|----------------------------------|
| ELPT | 1341 | Motor Control                    |
| HYDR | 1305 | Basic Hydraulics                 |
| INMT | 2345 | Industrial Troubleshooting       |
| MCHN | 1320 | Precision Tools and Measurements |
| MCHN | 1338 | Basic Machine Shop               |
| RBTC | 1309 | Pneumatics                       |

#### DELETIONS

None

#### CHANGES

None

#### Welding Technology

| ADDITI | ONS  |  |
|--------|------|--|
| CVOP   | 1202 | Commercial Driver's License Driving Skills |
| CVOP   | 1145 | Commercial Driver's License Overview       |
| WLDG   | 1457 | Intermediate SMAW                          |
| WLDG   | 1421 | Welding Fundamentals                       |
| WLDG   | 2488 | Welding Internship                         |
| WLDG   | 2489 | Welding Internship                         |
|        |      |  |

# DELETIONS

None

#### CHANGES

None

# TSUS: Out-of-State/Out-of-Country Course Offerings

# Recommendation

The proposed Out-of-State/Out-of-Country Course Offerings for the following Texas State University System components be approved.

# Background

In accordance with the System *Rules and Regulations, Chapter III, Section 1.(10) Curriculum Matters, Subsection 1.(10)6 Out-of-state course offerings* shall be submitted to the Board of Regents for approval.

#### Sam Houston State University

Faculty-Led Study Abroad 2022

Africa: Ghana and Kenya

Location: Course Number and Title:

Dates of Travel: Instructor: Credit for Course:

Location: Course Number and Title: Dates of Travel: Instructor: Credit for Course:

Location: Course Number and Title: Dates of Travel: Instructor: Credit for Course:

Location: Course Number and Title: Dates of Travel: Instructor: Credit for Course:

Location: Course Number and Title: Dates of Travel: Instructor: Credit for Course:

Location: Course Number and Title: Dates of Travel: Instructor: Credit for Course:

Location: Course Number and Title: Dates of Travel: Instructor: Credit for Course:

Location: Course Number and Title: Dates of Travel: Instructor: HONR 3332: Honors Sem in the Humanities: African Environments and Cultures June 1 – June 26, 2022 Dr. Samuel Adu-Prah & Dr. Willis Okech Oyugi 3 China: Beijing ECON 4360: International Field Studies in Economics June 18 – July 13, 2022 Dr. Fidel Gonzalez

#### 3

China: Beijing ECON 4085: Special Topic: Readings in China Economics June 18 – July 13, 2022 Dr. Fidel Gonzalez

Costa Rica: San Jose NURS 4030: Community Nursing December 9 – December 21, 2022 Ms. Linda James 6

Costa Rica: San Jose NURS 4030: Community Nursing December 9 – December 21, 2022 Pam Slagle 6

Costa Rica: San Jose NURS 4030: Community Nursing December 9 – December 21, 2022 Judy Upshaw 6

Costa Rica: San Jose NURS 4030: Community Nursing May 16 – May 27, 2022 Ms. Linda James 6

Costa Rica: San Jose NURS 4030: Community Nursing May 16 – May 27, 2022 Pam Slagle Credit for Course:

Location: Course Number and Title: Dates of Travel: Instructor: Credit for Course:

Location: Course Number and Title: Dates of Travel: Instructor: Credit for Course:

Location: Course Number and Title: Dates of Travel: Instructor: Credit for Course:

Location:

Course Number and Title: Dates of Travel: Instructor: Credit for Course:

Location:

Course Number and Title: Dates of Travel: Instructor: Credit for Course:

Location: Number and Title: Dates of Travel: Instructor: Credit for Course:

Location: Course Number and Title: Dates of Travel: Instructor: Credit for Course:

Location: Course Number and Title: Dates of Travel: Instructor: Credit for Course: 6

Costa Rica: San Jose NURS 4030: Community Nursing May 16 - May 27, 2022 Judy Upshaw 6 Costa Rica: Santa Ana, Guapiles, Sarapiquí, San José SPAN 2311: Intermediate Spanish I June 1 – June 29, 2022 Dr. Maria Barker 3 Costa Rica: Santa Ana, Guapiles, Sarapiquí, San José SPAN 2312: Intermediate Spanish II June 1 – June 29, 2022 Dr. Maria Barker 3 England: London & Oxford; Scotland: Aberdeen & Glasgow MGMT 3370: Operations Management July 12 – July 29, 2022 Dr. William Ellegood 3 England: London & Oxford; Scotland: Aberdeen & Glasgow MGMT 3372: Supply Chain Management July 12 – July 29, 2022 Dr. Jason Riley 3 France: Various Cities; Spain: Various Cities AGRI 4369: Special Topics in Agriculture June 6 – June 20, 2022 Dr. Marcy Beverly 3 France: Various Cities; Spain: Various Cities AGRI 5369: Special Topics in Adv. Agriculture June 6 – June 20, 2022 Dr. Stanley Kelley 3 Germany: Various Cities; Belgium; France; Netherlands ECON 4085: Special Topic: Economics in Germany May 31 – June 24, 2022 Dr. Christian Raschke 3

Location: Germany: Various Cities; Belgium; France; Netherlands ECON 4360: International Field Studies in Economics Course Number and Title: May 31 – June 24, 2022 Dates of Travel: Dr. Christian Raschke Instructor: Credit for Course: 3 Ireland: Aran Islands, Dublin, Galway, and Sligo Location: ENGL 3338: Studies in Multicultural Literature Course Number and Title: Dates of Travel: June 8 – June 23, 2022 Dr. Paul Child Instructor: Credit for Course: 3 Ireland: Aran Islands, Dublin, Galway, and Sligo Location: Course Number and Title: ENGL 3370: Modern Drama Dates of Travel: June 8 – June 23, 2022 Instructor: Dr. Robert Donahoo Credit for Course: 3 Location: Italy: Venice, Florence, and Rome Course Number and Title: FACS 4395: Special Topics Fam & Con Science June 6 – June 13, 2022 Dates of Travel: Dr. Keila Tyner Instructor: Credit for Course: 3 Location: Italy: Rome, Florence, Pisa, Bologna, Milan, and Siena Course Number and Title: HEDL 7110: Doctoral Studies in Higher Education June 19 – July 1, 2022 Dates of Travel: Dr. Matthew Fuller Instructor: Credit for Course: 1 Italy: Rome, Florence, Pisa, Bologna, Milan, and Siena Location: EDLD 7111: Doctoral Studies in Educational Leadership Course Number and Title: Dates of Travel: June 19 – July 1, 2022 Dr. Julie Combs Instructor: Credit for Course: 1 Location: Japan: Tokyo Course Number and Title: FINC 4085: Special Topic: Japanese Economy and **Financial Market** Dates of Travel: June 11 – June 26, 2022 Instructor: Dr. Steve Nenninger Credit for Course: 3 Location: Japan: Tokyo Course Number and Title: ECON 4360: International Field Studies in Economics June 11 – June 26, 2022 Dates of Travel: Dr. Mark W. Frank Instructor: Credit for Course: 3 Poland: Various Cities Location: CRIJ 4377: Special Topics in Criminal Justice Course Number and Title: Dates of Travel: May 27 – June 13, 2022

Instructor: Dr. Magdalena Denham Credit for Course: 3 Location: Poland: Various Cities Course Number and Title: SCST 4377: Special Topics in Security Studies Dates of Travel: May 27 – June 13, 2022 Dr. Magdalena Denham Instructor: Credit for Course: 3 Slovenia: Various Cities; Austria: Vienna; Italy: Trieste Location: HIST 3357: World War I (1914-1918) Course Number and Title: Dates of Travel: June 4 – June 23, 2022 Dr. Zacharv Doleshal Instructor: Credit for Course: 3 Location: Slovenia: Various Cities; Austria: Vienna; Italy: Trieste Course Number and Title: HIST 3356: Austria-Hungary and Its Legacy June 4 – June 23, 2022 Dates of Travel: Instructor: Dr. Zachary Doleshal Credit for Course: 3 Location: South Korea: Seoul, Kyunggi, & JeJu KINE 3388: Sports in Contemporary Society Course Number and Title: Dates of Travel: June 6 – June 17, 2022 Instructor: Dr. Minhyun Kim Credit for Course: 3 South Korea: Seoul and Ansan Location: Course Number and Title: ETEC 4369: Spec. Topics in Industrial Tech: Green Const. and Sustainability Dates of Travel: July 9 – July 23, 2022 Dr. Min Jae Suh Instructor: Credit for Course: 3 Location: Taiwan: R.O.C. Course Number and Title: COSC 4340: Special Topics in Computer Science Dates of Travel: May 14 – May 27, 2022 Instructor: Dr. Li-Jen Lester Credit for Course: 3 Location: Taiwan: Taipei, Hualien, Taichung, Taoyuan Course Number and Title: POLS 4081: Problem in Political Science Dates of Travel: May 14 – May 27, 2022 Dr. Lu Chung Weng (Dennis Weng) Instructor: Credit for Course: 3 Location: United Arab Emirates Course Number and Title: MKTG 4085: Special Topic: Business in the Middle East Dates of Travel: December 9 – December 20, 2022 Dr. Irfan Ahmed Instructor: Credit for Course: 3

# Texas State University Out-of-State Programs for Summer 2022

Location: Course Number and Title:

Dates of Travel: Instructor: Alabama, USA COMM 2338 Public Speaking COMM 3316F Rhetoric, Race, and Memory COMM 5329N Rhetoric of Diversity June 12, 2022 – June 18, 2022 Dr. Joshua Miller

# Texas State University System Finance and Audit

Duke Austin, Chair Don Flores Bill Scott Alan Tinsley

# 4. Finance and Audit

- 4.A. TSUS: Tuition and Fee Rates
- 4.B. TSUS: Investment Policy
- 4.C. TSUS: INFORMATIONAL: Operating Budget Adjustments FY21
- 4.D. TSUS: INFORMATIONAL: Annual Foundation Reports (AFR)
- 4.E. TSUS: INFORMATIONAL: Status of Implementation of Audit and Compliance Recommendations

# 4.F. Finance and Audit CONSENT Agenda

4.G. SRSU: CONSENT: Easement Agreement with AEP

# **TSUS:** Tuition and Fee Rates

Upon motion of Regent \_\_\_\_\_\_, seconded by Regent \_\_\_\_\_, it was ordered that:

The accompanying schedules relating to Tuition and Fee rates be adopted.

# Explanation

The accompanying attachment summarizes each institution's proposed mandatory and non-mandatory tuition and fee rates. Following the schedule are descriptions and worksheets supporting each proposed rate change, including the effective date.



# **Tuition & Fee Proposals** Fall 2022 & Fall 2023



601 Colorado Street \star Austin, TX \star 512-463-1801 ★ tsus.edu

#### The Texas State University System Mandatory Tuition and Fees - 15 Semester Credit Hours SUMMARY

|                            |                          |                    |                       |    |                  |                       |                       |                       |                       |                       | Sul Ross              | State Univer          | sity - Rio            |                       |          |                    |             |
|----------------------------|--------------------------|--------------------|-----------------------|----|------------------|-----------------------|-----------------------|-----------------------|-----------------------|-----------------------|-----------------------|-----------------------|-----------------------|-----------------------|----------|--------------------|-------------|
|                            | Lam                      | ar Universi        | ty                    |    | Sam Housto       | on State Un           | iversity              | Sul Ro                | ss State Uni          | versity               | G                     | rande Colleg          | ge                    | Tex                   | as St    | ate Univers        | ity         |
|                            | Fall 2021                | Fall 2022          | Fall 2023             |    | Fall 2021        | Fall 2022             | Fall 2023             | Fall 2021             | Fall 2022             | Fall 2023             | Fall 2021             | Fall 2022             | Fall 2023             | Fall 2021             | Fa       | all 2022           | Fall 2023   |
| Statutory Tuition          | \$ 750.00 S              | \$ 750.00          | \$ 750.00             | Ś  | 750.00           | \$ 750.00             | \$ 750.00             | Ś 750.00              | Ś 750.00              | \$ 750.00             | \$ 750.00             | \$ 750.00             | \$ 750.00             | Ś 750.00              | ć        | 750.00 \$          | 750.00      |
| Designated Tuition         | \$ 750.00 \$<br>3,142.35 | 3,189.00           | 3,237.00              | Ş  | 2,910.00         | \$ 750.00<br>2,910.00 | \$ 750.00<br>2,910.00 | \$ 750.00<br>2,637.00 | \$ 750.00<br>2,637.00 | \$ 750.00<br>2,637.00 | \$ 750.00<br>1,669.00 | \$ 750.00<br>1,669.00 | \$ 750.00<br>1,669.00 | \$ 750.00<br>3,860.40 | Ş        | 4,035.15           | 4,215.15    |
| Institutional Services Fee | 5,142.55                 | 3,189.00<br>855.00 | 930.00                |    | 1,032.00         | 2,910.00              | 1,327.50              | 2,637.00              | 2,637.00              | 2,637.00<br>800.00    | 1,669.00              | 570.00                | 710.00                | 5,860.40              |          | 4,035.15<br>553.10 | 4,215.15    |
| Advising Fee               | -<br>55.00               |                    | -                     |    | 1,052.00         | 1,177.50              | 1,327.50              | -                     | - 000.00              | - 800.00              | -                     | 570.00                | - 10.00               | -<br>105.00           |          | -                  | -           |
| Transportation (Bus) Fee   | -                        |                    |                       |    |                  |                       |                       |                       |                       |                       |                       |                       | -                     | 95.00                 |          | 95.00              | -<br>95.00  |
| Computer/Technology        | 450.00                   |                    | -                     |    | -                |                       | -                     | 390.00                | -                     | -                     | 390.00                | -                     | -                     | 240.00                |          | -                  | -           |
| Environmental Service      | 430.00                   |                    |                       |    |                  |                       | -                     | -                     |                       | -                     | -                     |                       | -                     | 1.00                  |          |                    | -           |
| ID / One-Card              | - 15.00                  | -                  | -                     |    |                  | -                     | -                     | -                     | -                     | -                     | -                     |                       | -                     | 5.00                  |          |                    | -           |
| Intercollegiate Athletics  | 158.70                   | -<br>158.70        | -<br>158.70           |    | -<br>300.00      | -<br>300.00           | - 300.00              | -<br>172.80           | -<br>172.80           | -<br>172.80           |                       |                       |                       | 330.00                |          | -<br>330.00        | -<br>330.00 |
| International Education    | 2.00                     | 2.00               | 2.00                  |    |                  | - 500.00              |                       | 1/2.80                | - 172.80              |                       | - 1.00                |                       |                       | 3.00                  |          | -                  |             |
| Library                    | 240.00                   | 2.00               | 2.00                  |    |                  | -                     |                       | 120.00                | -                     | -                     | 30.00                 |                       | -                     | 191.10                |          |                    | -           |
| Medical Center             | 38.00                    | -<br>41.00         | -<br>45.00            |    | -<br>75.00       | -<br>75.00            | -<br>75.00            | 34.00                 | -<br>34.00            | -<br>34.00            |                       |                       |                       | 53.00                 |          | -<br>53.00         | -<br>53.00  |
| Records                    | 15.00                    | 41.00              | 45.00                 |    | - 15.00          | - 15.00               | -                     | 12.00                 | - 54.00               | -                     | -<br>12.00            |                       | -                     | - 55.00               |          | -                  | -           |
| Publications               |                          |                    |                       |    |                  |                       |                       |                       |                       |                       |                       |                       |                       |                       |          |                    |             |
|                            | -                        | -                  | -                     |    | -                | -                     | -                     | -                     | -                     | -                     | -                     | -                     | -                     | 8.00                  |          | -                  | -           |
| Recreational Sports        | 77.00                    | 80.00              | 83.00                 |    | 100.00           | 100.00                | 100.00                | 97.00                 | 100.00                | 100.00                | -                     | -                     | -                     | 94.00                 |          | 94.00              | 94.00       |
| Student Center             | 100.00<br>250.00         | 100.00             | 100.00                |    | 100.00<br>250.00 | 100.00                | 100.00                | 50.00<br>238.00       | 50.00<br>238.00       | 50.00                 | -                     | -                     | -                     | 100.00<br>90.00       |          | 100.00<br>90.00    | 100.00      |
| Student Service            |                          | 250.00             | 250.00                | _  |                  | 250.00                | 250.00                |                       |                       | 238.00                | 140.00                | 140.00                | 140.00                |                       | <i>.</i> |                    | 90.00       |
| Totals                     | + =)=====                | + -,               | \$ 5,555.70<br>\$ 130 | \$ | 5,517.00         | \$ 5,662.50           | \$ 5,812.50<br>\$ 150 | \$ 4,501.80           | \$ 4,641.80           | \$ 4,781.80           | \$ 2,992.00           | \$ 3,129.00<br>\$ 137 | \$ 3,269.00<br>\$ 140 | \$ 5,925.50           | \$<br>\$ | 6,100.25 \$        | 6,280.25    |
| Change \$                  | :                        |                    |                       |    |                  | \$ 146                |                       |                       | \$ 140                | \$ 140                |                       |                       |                       |                       | Ş        | 175 \$             | 180         |
| Change %                   |                          | 2.51%              | 2.40%                 |    |                  | 2.64%                 | 2.65%                 |                       | 3.11%                 | 3.02%                 |                       | 4.58%                 | 4.47%                 |                       |          | 2.95%              | 2.95%       |
|                            |                          |                    |                       |    |                  |                       |                       |                       |                       |                       |                       |                       |                       |                       |          |                    |             |
| Guaranteed Price Plan      |                          |                    |                       |    |                  |                       |                       |                       |                       |                       |                       |                       |                       |                       |          |                    |             |
| Fall 2014 Cohort           | \$ 4,970.70              |                    |                       | \$ | 4,736.00         |                       |                       | \$ 3,660.00           |                       |                       | \$ 2,508.00           |                       |                       | \$ 5,093.00           |          |                    |             |
| Fall 2015 Cohort           | \$ 5,174.70              |                    |                       | \$ | 4,964.72         |                       |                       | \$ 3,830.30           |                       |                       | \$ 2,620.20           |                       |                       | \$ 5,334.43           |          |                    |             |
| Fall 2016 Cohort           | \$ 5,275.50              |                    |                       | \$ | 5,053.97         |                       |                       | \$ 4,160.80           |                       |                       | \$ 2,746.20           |                       |                       | \$ 5,484.04           |          |                    |             |
| Fall 2017 Cohort           | \$ 5,393,10              |                    |                       | Ś  | 5.265.65         |                       |                       | \$ 4,299,90           |                       |                       | \$ 2,847.00           |                       |                       | \$ 5,706.04           |          |                    |             |
| Fall 2018 Cohort           | \$ 5,449.38              |                    |                       | \$ | 5,422.70         |                       |                       | \$ 4,432.76           |                       |                       | \$ 2,936.04           |                       |                       | \$ 5,877.48           |          |                    |             |
| Fall 2019 Cohort           | \$ 5,533.38              |                    |                       | \$ | 5,590.70         |                       |                       | \$ 4,570.52           |                       |                       | \$ 3,026.76           |                       |                       | \$ 6,056.28           |          |                    |             |
| Fall 2020 Cohort           | \$ 5,601.08              |                    |                       | Ś  | 5,726.72         |                       |                       | \$ 4,691.12           |                       |                       | \$ 3,107.72           |                       |                       | \$ 6,220.41           |          |                    |             |
| Fall 2021 Cohort           | \$ 5,670.13              |                    |                       | ŝ  | 5,866.20         |                       |                       | \$ 4,818.24           |                       |                       | \$ 3,192.28           |                       |                       | \$ 6,388.75           |          |                    |             |
| Fall 2022 Cohort*          | . ,                      | \$ 5,712.71        |                       | Ŧ  | ,                | \$ 5,924.40           |                       | . ,====               | \$ 4,879.13           |                       |                       | \$ 3,279.21           |                       |                       | \$       | 6,463.41           |             |
| Fall 2023 Cohort*          |                          |                    | \$ 5,847.03           |    |                  | ,.=                   | \$ 6,074.40           |                       | . ,,                  | \$ 5,019.13           |                       |                       | \$ 3,419.21           |                       |          | Ś                  | 6,659.61    |
| Fall 2023 CONORT"          |                          |                    | ə ə,847.03            |    |                  |                       | ş b,074.40            |                       |                       | \$ 2,013.13           |                       |                       | ə 3,419.21            |                       |          | Ş                  | 0,059.01    |

\* Fall 2022 and 2023 Cohorts have a 9% premium on designated tuition.

# LAMAR STATE COLLEGES

#### Mandatory Tuition and Fee Rates

15 Semester Credit Hours - Traditional

|                                    |             |      | La  | mar Ins  | tit | ute of Te | ecł | nnology   |    | Lamar Stat | te ( | College - | · Or | ange     |    | Lamar    |    | te Colleg<br>Arthur | e - | Port     |  |
|------------------------------------|-------------|------|-----|----------|-----|-----------|-----|-----------|----|------------|------|-----------|------|----------|----|----------|----|---------------------|-----|----------|--|
|                                    |             |      | Fa  | all 2021 | F   | all 2022  | F   | Fall 2023 |    | Fall 2021  | F    | all 2022  | Fa   | all 2023 | F  | all 2021 | F  | all 2022            | F   | all 2023 |  |
| Statutory Tuition                  |             |      | \$  | 750.00   | \$  | 750.00    | \$  | 750.00    | Ś  | 750.00     | \$   | 750.00    | \$   | 750.00   | \$ | 750.00   | \$ | 750.00              | \$  | 750.00   |  |
| Designated Tuition                 |             |      |     | 450.00   |     | 450.00    |     | 450.00    |    | 450.00     |      | 450.00    |      | 450.00   |    | 450.00   |    | 450.00              |     | 450.00   |  |
| Student Service                    |             |      |     | 75.00    |     | 75.00     |     | 75.00     |    | 75.00      |      | 75.00     |      | 75.00    |    | 75.00    |    | 75.00               |     | 75.00    |  |
| Institutional Services Fee         |             |      |     | 465.00   |     | 465.00    |     | 465.00    |    | 465.00     |      | 465.00    |      | 465.00   |    | 465.00   |    | 465.00              |     | 465.00   |  |
| Student Center                     |             |      |     | 30.00    |     | 30.00     |     | 30.00     |    | 30.00      |      | 30.00     |      | 30.00    |    | 30.00    |    | 30.00               |     | 30.00    |  |
| Totals                             |             |      | \$1 | 1,770.00 | \$  | 1,770.00  | \$  | 1,770.00  | \$ | 1,770.00   | \$   | 1,770.00  | \$ : | 1,770.00 | \$ | 1,770.00 | \$ | 1,770.00            | \$  | 1,770.00 |  |
| Change \$                          |             |      |     |          | \$  | -         | \$  | -         |    |            | \$   | -         | \$   | -        |    |          |    |                     | \$  | -        |  |
| Change %                           |             |      |     |          |     | 0%        |     | 0%        |    |            |      | 0%        |      | 0%       |    |          |    | 0%                  |     | 0%       |  |
| Instructional Material Scholarship |             |      | \$  | 150.00   | \$  | 150.00    | \$  | 150.00    | \$ | 150.00     | \$   | 150.00    | \$   | 150.00   | \$ | 150.00   | \$ | 150.00              | \$  | 150.00   |  |
|                                    |             |      | Fa  | all 2021 | F   | all 2022  | F   | Fall 2023 |    | Fall 2021  | F    | all 2022  | Fa   | all 2023 | F  | all 2021 | F  | all 2022            | F   | all 2023 |  |
|                                    |             | Unit |     | Rate     |     | Rate      |     | Rate      |    | Rate       |      | Rate      |      | Rate     |    | Rate     |    | Rate                |     | Rate     |  |
| Statutory Tuition                  | Credit Hour |      | \$  | 50.00    | \$  | 50.00     | \$  | 50.00     | \$ | 50.00      | \$   | 50.00     | \$   | 50.00    | \$ | 50.00    | \$ | 50.00               | \$  | 50.00    |  |
| Designated Tuition                 | Credit Hour |      | \$  | 30.00    | \$  | 30.00     | \$  | 30.00     | \$ | 30.00      | \$   | 30.00     | \$   | 30.00    | \$ | 30.00    | \$ | 30.00               | \$  | 30.00    |  |
| Student Service                    | Credit Hour |      | \$  | 5.00     | \$  | 5.00      | \$  | 5.00      | \$ | 5.00       | \$   | 5.00      | \$   | 5.00     | \$ | 5.00     | \$ | 5.00                | \$  | 5.00     |  |
| Institutional Services Fee         | Credit Hour |      | \$  | 31.00    | \$  | 31.00     | \$  |           | \$ | 31.00      | \$   | 31.00     | \$   | 31.00    | \$ | 31.00    | \$ | 31.00               | \$  | 31.00    |  |
| Student Center                     | Credit Hour |      | \$  | 2.00     | \$  | 2.00      | \$  |           | \$ | 2.00       | \$   | 2.00      | \$   | 2.00     | \$ | 2.00     | \$ | 2.00                | \$  | 2.00     |  |
| Instructional Material Scholarship | Credit Hour |      | \$  | 10.00    | \$  | 10.00     | \$  | 10.00     | \$ | 10.00      | \$   | 10.00     | \$   | 10.00    | \$ | 10.00    | \$ | 10.00               | \$  | 10.00    |  |

# LAMAR STATE COLLEGES

Mandatory Tuition and Fee Rates Dual Credit / Early College High School per Contact Hour

|                        | Lamar    | nstit | tute of T | ech | nology   | La | amar Stat | te C | College - | · Or | ange     |    | Lamar   |    | te Colleg<br>Arthur | e - I | Port     |
|------------------------|----------|-------|-----------|-----|----------|----|-----------|------|-----------|------|----------|----|---------|----|---------------------|-------|----------|
|                        | Fall 202 | 1     | Fall 2022 | Fa  | all 2023 | Fa | all 2021  | Fa   | all 2022  | Fa   | all 2023 | Fa | ll 2021 | F  | all 2022            | Fa    | all 2023 |
|                        | Rate     |       | Rate      |     | Rate     |    | Rate      |      | Rate      |      | Rate     |    | Rate    |    | Rate                |       | Rate     |
| Statutory Tuition      | \$ 50.0  | 00 \$ | 50.00     | \$  | 50.00    | \$ | 50.00     | \$   | 50.00     | \$   | 50.00    | \$ | 50.00   | \$ | 50.00               | \$    | 50.00    |
| Designated Tuition     |          |       |           |     |          |    |           |      |           |      |          |    |         |    |                     |       |          |
| High School Instructor | \$ -     |       |           | \$  | -        | \$ | -         |      |           | \$   | -        | \$ | -       |    |                     | \$    | -        |
| College Instructor     | \$ -     |       |           | \$  | -        | \$ | -         |      |           | \$   | -        | \$ | -       |    |                     | \$    | -        |

\* Providing Scholarships from Institutional Funds not gifted specfically for Dual Credit / ECHS scholarships in excess of \$5 per Credit Hour is prohibited.

\* State Colleges may allow an instructional stipend of up to \$250 per course for ISD dual credit instructors.

# Lamar University Summary - Proposed Rates

|                                    | '  | •        |    |          |    |          |          |
|------------------------------------|----|----------|----|----------|----|----------|----------|
|                                    |    |          |    | RATE     |    |          | UNIT     |
|                                    | Fa | all 2021 | Fa | all 2022 | Fa | all 2023 |          |
|                                    |    |          |    |          |    |          |          |
| Statutory Tuition                  | \$ | 50.00    | \$ | 50.00    | \$ | 50.00    | SCH      |
| Designated Tuition - Undergraduate |    | 209.49   |    | 212.60   |    | 215.80   | SCH      |
| Designated Tuition - Graduate      |    | 209.49   |    | 212.60   |    | 215.80   | SCH      |
| Board Authorized Tuition           |    | 100.00   |    | 100.00   |    | 100.00   | SCH      |
| Institutional Fee - Campus         |    | -        |    | 57.00    |    | 62.00    | SCH      |
| Advising Fee - Undergraduate       |    | 55.00    |    | -        |    | -        | Semester |
| Computer/Technology                |    | 30.00    |    | -        |    | -        | SCH      |
| ID / One-Card                      |    | 15.00    |    | -        |    | -        | Semester |
| Intercollegiate Athletics          |    | 10.58    |    | 10.58    |    | 10.58    | SCH      |
| International Education            |    | 2.00     |    | 2.00     |    | 2.00     | Semester |
| Library                            |    | 16.00    |    | -        |    | -        | SCH      |
| Medical Center                     |    | 38.00    |    | 41.00    |    | 45.00    | Semester |
| Records                            |    | 15.00    |    | -        |    | -        | Semester |
| Recreational Sports                |    | 77.00    |    | 80.00    |    | 83.00    | Semester |
| Student Center                     |    | 100.00   |    | 100.00   |    | 100.00   | Semester |
| Student Service                    |    | 23.75    |    | 23.75    |    | 23.75    | SCH      |
|                                    |    |          |    |          |    |          |          |
|                                    |    |          |    |          |    |          |          |
| Distance Learning Fee              | \$ | 50.00    | \$ | -        | \$ | -        | SCH      |
|                                    |    |          |    |          |    |          |          |

# Lamar University Digital Non-AP Summary - Proposed Rates

| Juliii                             | iaiy - r | Toposeu | na | les      |    |          |          |
|------------------------------------|----------|---------|----|----------|----|----------|----------|
|                                    |          |         |    | RATE     |    |          | UNIT     |
|                                    | Fa       | ll 2021 | Fa | all 2022 | Fa | all 2023 |          |
|                                    |          |         |    |          |    |          |          |
| Statutory Tuition                  | \$       | 50.00   | \$ | 50.00    | \$ | 50.00    | SCH      |
| Designated Tuition - Undergraduate |          | 209.49  |    | 212.60   |    | 215.80   | SCH      |
| Designated Tuition - Graduate      |          | 209.49  |    | 212.60   |    | 215.80   | SCH      |
| Board Authorized Tuition           |          | 100.00  |    | 100.00   |    | 100.00   | SCH      |
| Institutional Fee - Digital        |          | -       |    | 85.00    |    | 85.00    | SCH      |
| Computer/Technology                |          | 30.00   |    | -        |    | -        | SCH      |
| ID / One-Card                      |          | 15.00   |    | -        |    | -        | Semester |
| International Education            |          | 2.00    |    | 2.00     |    | 2.00     | Semester |
| Library                            |          | 16.00   |    | -        |    | -        | SCH      |
| Records                            |          | 15.00   |    | -        |    | -        | Semester |
| Student Service                    |          | 23.75   |    | 23.75    |    | 23.75    | SCH      |
|                                    |          |         |    |          |    |          |          |
|                                    |          |         |    |          |    |          |          |
| Distance Learning Fee              | \$       | 50.00   | \$ | -        | \$ | -        | SCH      |
|                                    |          |         |    |          |    |          |          |

#### Texas State University System Request for Tuition or Fee Change

1 Institution Lamar University 2 Type of Revenue **Designated Tuition** (Designated Tuition, Student Service Fee, Athletic Fee, Residence Hall Rent, Meal Plan, Laboratory Fee, etc.) 3 Justification The increase will provide funding to enhance student support, develop academic initiatives, and offset increased operational expenses that reflect inflation. 4 Details (A) (B) (C) (D) (E) (F) Type of Revenue Number of Revenue Revenue from Current Proposed Unit (SCH, Student, % Units (SCH, Students, Proposed Change Rate Rate\* Change etc.) etc.) Cols ((B)-(A)) x Col E Fiscal Year 2023 Fall \$ 209.49 \$ 212.60 1.48% SCH 33,000 102,630 \$ SCH \$ \$ 209.49 \$ 1.48% 31,000 Spring 212.60 96,410 \$ 209.49 \$ SCH \$ Summer I 212.60 1.48% 5,500 17,105 Summer II Total for Fiscal Year \$ 216,145 Fiscal Year 2024 Fall \$ 212.60 \$ 215.80 1.51% SCH 33,000 105,600 \$ SCH Spring 215.80 1.51% 31,000 \$ 212.60 \$ 99,200 \$ SCH 5,500 \$ 212.60 \$ 215.80 1.51% Summer I \$ 17,600 Summer II Total for Fiscal Year 222,400 \$

#### 5 Expenditure Plan

(Indicate how your institution plans to apply the revenue change to your annual budget)

|  | Fisca | Year 2023 | Fisca | l Year 2024 |
|--|-------|-----------|-------|-------------|
| Cost of Goods Sold                     |       |           |       |             |
| Salaries and Wages                     |       |           |       |             |
| Payroll Related Costs (e.g., Benefits) | \$    | 110,000   | \$    | 110,000     |
| Professional Fees and Services         | \$    | 35,000    | \$    | 35,000      |
| Travel                                 |       |           |       |             |
| Materials and Supplies                 | \$    | 17,390    | \$    | 21,800      |
| Communications and Utilities           |       |           |       |             |
| Repairs and Maintenance                | \$    | 23,755    | \$    | 25,600      |
| Rentals and Leases                     |       |           |       |             |
| Printing and Reproduction              |       |           |       |             |
| Debt Service or Interest Expense       |       |           |       |             |
| Scholarships                           | \$    | 30,000    | \$    | 30,000      |
| Other                                  |       |           |       |             |
| Other                                  |       |           |       |             |
|  |       |           |       |             |
| Total for Fiscal Year                  | \$    | 216,145   | \$    | 222,400     |
|  |       |           |       |             |

#### 6 Student Election & Hearing

Fees: Date of Last Election (if required)

(For / Against)

Outcome

#### Texas State University System Request for Tuition or Fee Change

| 1 | Institution         | Lamar University   |  |  |  |  |  |  |
|---|---------------------|--|--|--|--|--|--|--|
| 2 | Type of Revenue     | Institutional Fee - Campus   |  |  |  |  |  |  |
|   | (Designated Tuition | on, Student Service Fee, Athletic Fee, Residence Hall Rent, Meal Plan, Laboratory Fee, etc.) |  |  |  |  |  |  |

Removal of Advising Fee, Library Fee, Technology Fee, ID Card Fee, Records Fee, and creating a singular fee structure through an "Institutional Fee - Campus" applicable to all campus courses. The streamlined fee account will create efficiencies within fund management and allow for a readily understandable fee structure.

| 4 | Details               | ails (A)        |       | (B)               |       | (C)         | (D)   | (E)   | (F)             |         |
|---|-----------------------|-----------------|-------|-------------------|-------|-------------|---|---|-----------------|---------|
|   |                       | Current<br>Rate |       | Proposed<br>Rate* |       | %<br>Change | Type of Revenue<br>Unit (SCH, Student,<br>etc.) | Number of Revenue<br>Units (SCH,<br>Students, etc.) | Proposed Change |         |
|   | Fiscal Year 2023      |                 |       |                   |       |             |   |   |                 |         |
|   | Fall                  | \$              | 51.67 | \$                | 57.00 | 10.32%      | SCH   | 33,000  | \$              | 175,890 |
|   | Spring                | \$              | 51.67 | \$                | 57.00 | 10.32%      | SCH   | 31,000  | \$              | 165,230 |
|   | Summer I              | \$              | 51.67 | \$                | 57.00 | 10.32%      | SCH   | 5,500   | \$              | 29,315  |
|   | Summer II             |                 |       |                   |       |             |   |   |                 |         |
|   | Total for Fiscal Year |                 |       |                   |       |             |   |   | \$              | 370,435 |
|   | Fiscal Year 2024      |                 |       |                   |       |             |   |   |                 |         |
|   | Fall                  | \$              | 57.00 | \$                | 62.00 | 8.77%       | SCH   | 33,000  | \$              | 165,000 |
|   | Spring                | \$              | 57.00 | \$                | 62.00 | 8.77%       | SCH   | 31,000  | \$              | 155,000 |
|   | Summer I              | \$              | 57.00 | \$                | 62.00 | 8.77%       | SCH   | 5,500   | \$              | 27,500  |
|   | Summer II             |                 |       |                   |       |             |   |   |                 |         |
|   | Total for Fiscal Year |                 |       |                   |       |             |   |   | \$              | 347,500 |

#### 5 Expenditure Plan

3 Justification

(Indicate how your institution plans to apply the revenue change to your annual budget)

|  | Fiscal | Year 2023 | Fiscal Year 2024 |         |  |
|--|--------|-----------|------------------|---------|--|
| Cost of Goods Sold                     |        |           |                  |         |  |
| Salaries and Wages                     | \$     | 150,000   | \$               | 150,000 |  |
| Payroll Related Costs (e.g., Benefits) | \$     | 48,000    | \$               | 48,000  |  |
| Professional Fees and Services         |        |           |                  |         |  |
| Travel                                 |        |           |                  |         |  |
| Materials and Supplies                 | \$     | 80,000    | \$               | 80,000  |  |
| Communications and Utilities           | \$     | 25,000    | \$               | 19,500  |  |
| Repairs and Maintenance                | \$     | 17,435    |                  |         |  |
| Rentals and Leases                     |        |           |                  |         |  |
| Printing and Reproduction              |        |           |                  |         |  |
| Debt Service or Interest Expense       |        |           |                  |         |  |
| Scholarships                           | \$     | 50,000    | \$               | 50,000  |  |
| Other                                  |        |           |                  |         |  |
| Other                                  |        |           |                  |         |  |
| Total for Fiscal Year                  | \$     | 370,435   | \$               | 347,500 |  |

#### 6 Student Election & Hearing

Fees: Date of Last Election (if required)

(For / Against)

Outcome

| 1 | Institution           |                             |                            |                               |  | Lamar Un                              | iversity   |   | ]    |   |
|---|-----------------------|-----------------------------|----------------------------|-------------------------------|--|---------------------------------------|--|---|------|---|
| 2 | Type of Revenue       |                             |                            |                               |  | Institutional                         |  |   |      |   |
|   | (Designated Tuition   | n, Studen                   | t Service Fee              | , Athle                       | tic Fee, Resid                           | ence Hall Rent, Mea                   | al Plan, Laboratory Fee, etc.)   |   |      |   |
| 3 | L<br>"                | earnin<br>Institu<br>accoun | ig Fee, Ins<br>itional Fee | situtio<br>e - Dig<br>ate eff | onal Servic<br>gital" appl<br>ficiencies | ces Fee, and cre<br>icable to all dig | ogy Fee, ID Card Fee,<br>eating a singular-fee s<br>jital learning courses.<br>anagement and allow | The streamlined fee                                 | ]    |   |
| 4 | Details               |                             | (A)                        |                               | (B)                                      | (C)                                   | (D)  | (E)   |      | (F)   |
|   |                       | -                           | urrent<br>Rate             |                               | oposed<br>Rate*                          | %<br>Change                           | Type of Revenue<br>Unit (SCH, Student,<br>etc.)  | Number of Revenue<br>Units (SCH,<br>Students, etc.) | Prop | venue from<br>osed Change<br>'B)-(A)) x Col E |
|   | Fiscal Year 2023      |                             |                            |                               |  |                                       |  |   |      |   |
|   | Fall                  | \$                          | 80.00                      | \$                            | 85.00                                    | 6.25%                                 | SCH  | 30,000  | \$   | 150,000                                       |
|   | Spring                | \$                          | 80.00                      | \$                            | 85.00                                    | 6.25%                                 | SCH  | 29,000  | \$   | 145,000                                       |
|   | Summer I              | \$                          | 80.00                      | \$                            | 85.00                                    | 6.25%                                 | SCH  | 4,500   | \$   | 22,500  |
|   | Summer II             |                             |                            |                               |  |                                       |  |   |      |   |
|   | Total for Fiscal Year | r                           |                            |                               |  |                                       |  |   | \$   | 317,500                                       |
|   | Fiscal Year 2024      |                             |                            |                               |  |                                       |  |   |      |   |
|   | Fall                  | \$                          | 85.00                      | \$                            | 85.00                                    | 0.00%                                 | SCH  | 30,000  | \$   | -   |
|   | Spring                | \$                          | 85.00                      | \$                            | 85.00                                    | 0.00%                                 | SCH  | 29,000  | \$   | -   |
|   | Summer I              | \$                          | 85.00                      | \$                            | 85.00                                    | 0.00%                                 | SCH  | 4,500   | \$   | -   |
|   | Summer II             |                             |                            |                               |  |                                       |  |   |      |   |
|   | Total for Fiscal Year | r                           |                            |                               |  |                                       |  |   | \$   | -   |

#### 5 Expenditure Plan

(Indicate how your institution plans to apply the revenue change to your annual budget)

|  | Fiscal Yea | r 2023  | Fiscal Year 2024 |  |
|--|------------|---------|------------------|--|
| Cost of Goods Sold                     |            |         |                  |  |
| Salaries and Wages                     |            |         |                  |  |
| Payroll Related Costs (e.g., Benefits) | \$ 1       | .30,000 |                  |  |
| Professional Fees and Services         | \$         | 40,000  |                  |  |
| Travel                                 |            |         |                  |  |
| Materials and Supplies                 | \$         | 75,000  |                  |  |
| Communications and Utilities           | \$         | 20,000  |                  |  |
| Repairs and Maintenance                | \$         | 30,000  |                  |  |
| Rentals and Leases                     |            |         |                  |  |
| Printing and Reproduction              |            |         |                  |  |
| Debt Service or Interest Expense       |            |         |                  |  |
| Scholarships                           | \$         | 22,500  |                  |  |
| Other                                  |            |         |                  |  |
| Other                                  |            |         |                  |  |
| Total for Fiscal Year                  | \$ 3       | 17,500  | <u>\$</u> -      |  |
| 6 Student Election & Hearing           |            |         |                  |  |

Fees: Date of Last Election (if required)

Outcome

#### 1 Institution Lamar University 2 Type of Revenue **Medical Center Fee** (Designated Tuition, Student Service Fee, Athletic Fee, Residence Hall Rent, Meal Plan, Laboratory Fee, etc.) 3 Justification To recover costs for services provided to LU students.

| Details               | (A)             | (B)               | (C)         | (D)   | (E)   | (F)   |
|-----------------------|-----------------|-------------------|-------------|---|---|---|
|                       | Current<br>Rate | Proposed<br>Rate* | %<br>Change | Type of Revenue<br>Unit (SCH, Student,<br>etc.) | Number of Revenue<br>Units (SCH, Students,<br>etc.) | Revenue from<br>Proposed Change<br>Cols ((B)-(A)) x Col E |
| Fiscal Year 2023      |                 |                   |             |   |   |   |
| Fall                  | \$ 38.00        | \$ 41.00          | 7.89%       | Student   | 8,100   | \$ 24,300   |
| Spring                | \$ 38.00        | \$ 41.00          | 7.89%       | Student   | 7,900   | \$ 23,700   |
| Summer I              | \$ 38.00        | \$ 41.00          | 7.89%       | Student   | 1,500   | \$ 4,500  |
| Summer II             |                 |                   |             |   |   |   |
| Total for Fiscal Year |                 |                   |             |   |   | \$ 52,500   |
| Fiscal Year 2024      |                 |                   |             |   |   |   |
| Fall                  | \$ 41.00        | \$ 45.00          | 9.76%       | Student   | 8,100   | \$ 32,400   |
| Spring                | \$ 41.00        | \$ 45.00          | 9.76%       | Student   | 7,900   | \$ 31,600   |
| Summer I              | \$ 41.00        | \$ 45.00          | 9.76%       | Student   | 1,500   | \$ 6,000  |
| Summer II             |                 |                   |             |   |   |   |
| Total for Fiscal Year |                 |                   |             |   |   | \$ 70,000   |

#### 5 Expenditure Plan

4

(Indicate how your institution plans to apply the revenue change to your annual budget)

|                              |                        | Fiscal ' | Year 2023 | Fiscal Y | ear 2024 |   |
|------------------------------|------------------------|----------|-----------|----------|----------|---|
| Cost of Goods Sold           |                        |          |           |          |          |   |
| Salaries and Wages           | 5                      |          |           |          |          |   |
| Payroll Related Cos          | sts (e.g., Benefits)   |          |           |          |          |   |
| Professional Fees a          | ind Services           | \$       | 25,000    | \$       | 30,000   |   |
| Travel                       |                        |          |           |          |          |   |
| Materials and Supp           | olies                  | \$       | 27,500    | \$       | 40,000   |   |
| Communications a             | nd Utilities           |          |           |          |          |   |
| Repairs and Mainte           | enance                 |          |           |          |          |   |
| Rentals and Leases           | j.                     |          |           |          |          |   |
| Printing and Repro           | duction                |          |           |          |          |   |
| Debt Service or Int          | erest Expense          |          |           |          |          |   |
| Scholarships                 |                        |          |           |          |          |   |
| Other                        |                        |          |           |          |          |   |
| Other                        |                        |          |           |          |          |   |
| Total for                    | Fiscal Year            | \$       | 52,500    | \$       | 70,000   |   |
| 6 Student Election & Hearing |                        |          |           |          |          |   |
| 0                            | Election (if required) |          |           | Outcom   |          | Г |
| rees. Date of Last           | lection (in required)  |          |           | outcon   |          |   |
|                              |                        |          |           |          |          |   |

#### 1 Institution Lamar University 2 Type of Revenue **Recreational Sports Fee** (Designated Tuition, Student Service Fee, Athletic Fee, Residence Hall Rent, Meal Plan, Laboratory Fee, etc.) 3 Justification To recover costs for services provided to LU students.

| 4 | Details          | (A)            | (B)             | (C)         | (D)   | (E)   |       | (F)   |
|---|------------------|----------------|-----------------|-------------|---|---|-------|---|
|   |                  | urrent<br>Rate | oposed<br>Rate* | %<br>Change | Type of Revenue<br>Unit (SCH, Student,<br>etc.) | Number of Revenue<br>Units (SCH, Students,<br>etc.) | Propo | enue from<br>osed Change<br>3)-(A)) x Col E |
|   | Fiscal Year 2023 |                |                 |             |   |   |       |   |
|   | Fall             | \$<br>77.00    | \$<br>80.00     | 3.90%       | Student   | 8,100   | \$    | 24,300                                      |
|   | Spring           | \$<br>77.00    | \$<br>80.00     | 3.90%       | Student   | 7,900   | \$    | 23,700                                      |
|   |                  |                |                 |             |   |   |       |   |

3.90%

Total for Fiscal Ve

Summer I

Summer II

| Total for Fiscal Year | r  |       |             |       |         |       | \$<br>52,500 |
|-----------------------|----|-------|-------------|-------|---------|-------|--------------|
| Fiscal Year 2024      |    |       |             |       |         |       |              |
| Fall                  | \$ | 80.00 | \$<br>83.00 | 3.75% | Student | 8,100 | \$<br>24,300 |
| Spring                | \$ | 80.00 | \$<br>83.00 | 3.75% | Student | 7,900 | \$<br>23,700 |
| Summer I              | \$ | 80.00 | \$<br>83.00 | 3.75% | Student | 1,500 | \$<br>4,500  |
| Summer II             |    |       |             |       |         |       |              |
|                       |    |       | <br>        |       |         |       |              |

Student

Total for Fiscal Year

#### 5 Expenditure Plan

(Indicate how your institution plans to apply the revenue change to your annual budget)

77.00

Ś

80.00

\$

|   | Fiscal | Year 2023 | Fiscal | Year 2024 |
|---|--------|-----------|--------|-----------|
| Cost of Goods Sold                        |        |           |        |           |
| Salaries and Wages                        | \$     | 15,000    | \$     | 15,000    |
| Payroll Related Costs (e.g., Benefits)    | \$     | 2,500     | \$     | 2,500     |
| Professional Fees and Services            |        |           |        |           |
| Travel                                    |        |           |        |           |
| Materials and Supplies                    | \$     | 20,000    | \$     | 20,000    |
| Communications and Utilities              | \$     | 10,000    | \$     | 10,000    |
| Repairs and Maintenance                   | \$     | 5,000     | \$     | 5,000     |
| Rentals and Leases                        |        |           |        |           |
| Printing and Reproduction                 |        |           |        |           |
| Debt Service or Interest Expense          |        |           |        |           |
| Scholarships                              |        |           |        |           |
| Other                                     |        |           |        |           |
| Other                                     |        |           |        |           |
|   |        |           |        |           |
| Total for Fiscal Year                     | \$     | 52,500    | \$     | 52,500    |
|   |        |           |        |           |
| earing                                    |        |           |        |           |
| Fees: Date of Last Election (if required) |        |           | Outco  | ome       |
|   |        |           |        |           |

# 6 Student Election & He

(For / Against)

4,500

52,500

1,500

\$

\$

# Institution Lamar University Type of Revenue (Designated Tuition, Student Service Fee, Athletic Fee, Residence Hall Rent, Meal Plan, Laboratory Fee, etc.) Justification For costs related to equipment refresh and supply restock.

| 4 | Details               | (A)             | (B)               | (C)         | (D)   | (E)   |      | (F)  |
|---|-----------------------|-----------------|-------------------|-------------|---|---|------|--|
|   |                       | Current<br>Rate | Proposed<br>Rate* | %<br>Change | Type of Revenue<br>Unit (SCH, Student,<br>etc.) | Number of Revenue<br>Units (SCH, Students,<br>etc.) | Prop | renue from<br>osed Change<br>B)-(A)) x Col E |
|   | Fiscal Year 2023      |                 |                   |             |   |   |      |  |
|   | Fall                  | \$ 200.00       | \$ 210.00         | 5.00%       | Student   | 550   | \$   | 5,500  |
|   | Spring                | \$ 200.00       | \$ 210.00         | 5.00%       | Student   | 540   | \$   | 5,400  |
|   | Summer I              | \$ 200.00       | \$ 210.00         | 5.00%       | Student   | 120   | \$   | 1,200  |
|   | Summer II             |                 |                   |             |   |   |      |  |
|   | Total for Fiscal Year |                 |                   |             |   |   | \$   | 12,100                                       |
|   | Fiscal Year 2024      |                 |                   |             |   |   |      |  |
|   | Fall                  | \$ 210.00       | \$ 220.00         | 4.76%       | Student   | 550   | \$   | 5,500  |
|   | Spring                | \$ 210.00       | \$ 220.00         | 4.76%       | Student   | 540   | \$   | 5,400  |
|   | Summer I              | \$ 210.00       | \$ 220.00         | 4.76%       | Student   | 120   | \$   | 1,200  |
|   | Summer II             |                 |                   |             |   |   |      |  |
|   | Total for Fiscal Year |                 |                   |             |   |   | \$   | 12,100                                       |

#### 5 Expenditure Plan

(Indicate how your institution plans to apply the revenue change to your annual budget)

|                        |   | Fiscal | Year 2023 | Fiscal <b>Y</b> | Year 2024 |
|------------------------|---|--------|-----------|-----------------|-----------|
|                        | Cost of Goods Sold                        |        |           |                 |           |
|                        | Salaries and Wages                        |        |           |                 |           |
|                        | Payroll Related Costs (e.g., Benefits)    |        |           |                 |           |
|                        | Professional Fees and Services            |        |           |                 |           |
|                        | Travel                                    |        |           |                 |           |
|                        | Materials and Supplies                    | \$     | 12,100    | \$              | 12,100    |
|                        | Communications and Utilities              |        |           |                 |           |
|                        | Repairs and Maintenance                   |        |           |                 |           |
|                        | Rentals and Leases                        |        |           |                 |           |
|                        | Printing and Reproduction                 |        |           |                 |           |
|                        | Debt Service or Interest Expense          |        |           |                 |           |
|                        | Scholarships                              |        |           |                 |           |
|                        | Other                                     |        |           |                 |           |
|                        | Other                                     |        |           |                 |           |
|                        | Total for Fiscal Year                     | \$     | 12,100    | \$              | 12,100    |
| 6 Student Election & H | earing                                    |        |           |                 |           |
|                        | Fees: Date of Last Election (if required) |        |           | Outcor          | ne        |

#### Lamar University - Academic Partnership

|                             | Ur          | ndergradua  | ate         | Under       | graduate N  | lursing     | MS/M.       | Ed Certifi | cation    | Ma          | ster - Nurs | sing        | MBA P       | ort Manag   | ement       |
|-----------------------------|-------------|-------------|-------------|-------------|-------------|-------------|-------------|------------|-----------|-------------|-------------|-------------|-------------|-------------|-------------|
|                             | Fall 2021   | Fall 2022   | Fall 2023   | Fall 2021   | Fall 2022   | Fall 2023   | Fall 2021   | Fall 2022  | Fall 2023 | Fall 2021   | Fall 2022   | Fall 2023   | Fall 2021   | Fall 2022   | Fall 2023   |
| Statutory Tuition           | \$ 750.00   | \$ 750.00   | \$ 750.00   | \$ 750.00   | \$ 750.00   | \$ 750.00   | \$ 450.00   | \$ 450.00  | \$ 450.00 | \$ 450.00   | \$ 450.00   | \$ 450.00   | \$ 450.00   | \$ 450.00   | \$ 450.00   |
| Designated Tuition          | 2,496.00    | 2,550.00    | 2,595.00    | 2,964.30    | 3,015.00    | 3,075.00    | 1,750.41    | 1,782.00   | 1,818.00  | 2,246.76    | 2,286.00    | 2,331.00    | 2,527.65    | 2,574.00    | 2,619.00    |
| Institutional Fee - Digital | -           | 1,275.00    | 1,275.00    | -           | 1,275.00    | 1,275.00    | -           | 765.00     | 765.00    | -           | 765.00      | 765.00      | -           | 765.00      | 765.00      |
| Institutional Services Fee  | 450.00      | -           | -           | 450.00      | -           | -           | 270.00      | -          | -         | 270.00      | -           | -           | 270.00      | -           | -           |
| Distance Learning Fee       | 750.00      | -           | -           | 750.00      | -           | -           | 450.00      | -          | -         | 450.00      | -           | -           | 450.00      | -           | -           |
| Totals                      | \$ 4,446.00 | \$ 4,575.00 | \$ 4,620.00 | \$ 4,914.30 | \$ 5,040.00 | \$ 5,100.00 | \$ 2,920.41 | 2,997.00   | 3,033.00  | \$ 3,416.76 | \$ 3,501.00 | \$ 3,546.00 | \$ 3,697.65 | \$ 3,789.00 | \$ 3,834.00 |
| Change                      |             | 2.90%       | 0.98%       |             | 2.56%       | 1.19%       |             | 2.62%      | 1.20%     |             | 2.47%       | 1.29%       |             | 2.47%       | 1.19%       |

Undergraduate Based on 15 Semester Credit Hours Graduate Based on 9 Semester Credit Hours

| 1 | Institution                           |                   |                   | Lamar Un        | iversity   |   |      |  |
|---|---------------------------------------|-------------------|-------------------|-----------------|--|---|------|--|
| 2 | Type of Revenue<br>(Designated Tuitic |                   |                   | •               | graduate Designated<br>al Plan, Laboratory Fee, etc.)                  | I Tuition   | _    |  |
| 3 |                                       | in online tutorin | g services , onli | ne testing serv | Online Programs to su<br>rice, Academic Partne<br>ructional Connection | rship contract                                      | ]    |  |
| 4 | Details                               | (A)               | (B)               | (C)             | (D)  | (E)   |      | (F)  |
|   |                                       | Current<br>Rate   | Proposed<br>Rate* | %<br>Change     | Type of Revenue<br>Unit (SCH, Student,<br>etc.)                        | Number of Revenue<br>Units (SCH, Students,<br>etc.) | Prop | venue from<br>oosed Change<br>(B)-(A)) x Col E |
|   | Fiscal Year 2023                      |                   |                   |                 |  |   |      |  |
|   | Fall                                  | \$ 166.40         | \$ 170.00         | 2.16%           | SCH  | 28,000  | \$   | 100,800  |
|   | Spring                                | \$ 166.40         | \$ 170.00         | 2.16%           | SCH  | 26,000  | \$   | 93,600   |
|   | Summer I                              | \$ 166.40         | \$ 170.00         | 2.16%           | SCH  | 4,200   | \$   | 15,120   |
|   | Summer II                             |                   |                   |                 |  |   |      |  |
|   | Total for Fiscal Yea                  | ar                |                   |                 |  |   | \$   | 209,520  |
|   | Fiscal Year 2024                      |                   |                   |                 |  |   |      |  |
|   | Fall                                  | \$ 170.00         | \$ 173.00         | 1.76%           | SCH  | 28,000  | \$   | 84,000   |
|   | Spring                                | \$ 170.00         | \$ 173.00         | 1.76%           | SCH  | 26,000  | \$   | 78,000   |
|   | Summer I                              | \$ 170.00         | \$ 173.00         | 1.76%           | SCH  | 4,200   | \$   | 12,600   |
|   | Summer II                             |                   |                   |                 |  |   |      |  |
|   | Total for Fiscal Yea                  | ar                |                   |                 |  |   | \$   | 174,600  |

#### 5 Expenditure Plan

(Indicate how your institution plans to apply the revenue change to your annual budget)

|   | Fisca    | Year 2023 | Fisca    | Year 2024 |
|---|----------|-----------|----------|-----------|
| Cost of Goods Sold                        |          |           |          |           |
| Salaries and Wages                        | \$       | 80,000    | \$       | 50,000    |
| Payroll Related Costs (e.g., Benefits)    | \$       | 28,000    | \$       | 20,000    |
| Professional Fees and Services            |          |           |          |           |
| Travel                                    |          |           |          |           |
| Materials and Supplies                    | \$       | 31,520    | \$       | 29,600    |
| Communications and Utilities              |          |           |          |           |
| Repairs and Maintenance                   | \$       | 30,000    | \$       | 45,000    |
| Rentals and Leases                        |          |           |          |           |
| Printing and Reproduction                 |          |           |          |           |
| Debt Service or Interest Expense          |          |           |          |           |
| Scholarships                              | \$       | 40,000    | \$       | 30,000    |
| Other                                     |          |           |          |           |
| Other                                     |          |           |          |           |
| Total for Fiscal Year                     | Ś        | 209,520   | \$       | 174,600   |
|   | <u> </u> | 203,320   | <u> </u> | 17 1,000  |
| earing                                    |          |           |          |           |
| Fees: Date of Last Election (if required) |          |           | Outco    | ome       |

6 Student Election & He

| 1 | Institution                            |                  |                   | Lamar Un         | iversity   |   | ]    |   |
|---|--|------------------|-------------------|------------------|--|---|------|---|
| 2 | Type of Revenue<br>(Designated Tuition |                  |                   |                  | tr/Certificate Design<br>al Plan, Laboratory Fee, etc.)                | ated Tuition  |      |   |
| 3 | i                                      | n online tutorin | g services , onli | ine testing serv | Dnline Programs to su<br>vice, Academic Partne<br>ructional Connection | rship contract                                      | ]    |   |
| 4 | Details                                | (A)              | (B)               | (C)              | (D)  | (E)   |      | (F)   |
|   |  | Current<br>Rate  | Proposed<br>Rate* | %<br>Change      | Type of Revenue<br>Unit (SCH, Student,<br>etc.)                        | Number of Revenue<br>Units (SCH, Students,<br>etc.) | Prop | venue from<br>osed Change<br>(B)-(A)) x Col E |
|   | Fiscal Year 2023                       |                  |                   |                  |  |   |      |   |
|   | Fall                                   | \$ 194.49        | \$ 198.00         | 1.80%            | SCH  | 12,000  | \$   | 42,120  |
|   | Spring                                 | \$ 194.49        | \$ 198.00         | 1.80%            | SCH  | 11,000  | \$   | 38,610  |
|   | Summer I                               | \$ 194.49        | \$ 198.00         | 1.80%            | SCH  | 8,000   | \$   | 28,080  |
|   | Summer II                              |                  |                   |                  |  |   |      |   |
|   | Total for Fiscal Yea                   | r                |                   |                  |  |   | \$   | 108,810                                       |
|   | Fiscal Year 2024                       |                  |                   |                  |  |   |      |   |
|   | Fall                                   | \$ 198.00        | \$ 202.00         | 2.02%            | SCH  | 12,000  | \$   | 48,000  |
|   | Spring                                 | \$ 198.00        | \$ 202.00         | 2.02%            | SCH  | 11,000  | \$   | 44,000  |
|   | Summer I                               | \$ 198.00        | \$ 202.00         | 2.02%            | SCH  | 8,000   | \$   | 32,000  |
|   | Summer II                              |                  |                   |                  |  |   |      |   |
|   | Total for Fiscal Yea                   | r                |                   |                  |  |   | \$   | 124,000                                       |

#### 5 Expenditure Plan

(Indicate how your institution plans to apply the revenue change to your annual budget)

|   | Fiscal | Year 2023 | Fiscal | Year 2024 |
|---|--------|-----------|--------|-----------|
| Cost of Goods Sold                        |        |           |        |           |
| Salaries and Wages                        | \$     | 60,000    | \$     | 60,000    |
| Payroll Related Costs (e.g., Benefits)    | \$     | 20,000    | \$     | 20,000    |
| Professional Fees and Services            |        |           |        |           |
| Travel                                    |        |           |        |           |
| Materials and Supplies                    | \$     | 12,000    | \$     | 15,000    |
| Communications and Utilities              |        |           |        |           |
| Repairs and Maintenance                   | \$     | 16,810    | \$     | 29,000    |
| Rentals and Leases                        |        |           |        |           |
| Printing and Reproduction                 |        |           |        |           |
| Debt Service or Interest Expense          |        |           |        |           |
| Scholarships                              |        |           |        |           |
| Other                                     |        |           |        |           |
| Other                                     |        |           |        |           |
| Total for Fiscal Year                     | ć      | 100 010   | ć      | 124 000   |
| Total for Fiscal feat                     | Ş      | 108,810   | \$     | 124,000   |
| learing                                   |        |           |        |           |
| Fees: Date of Last Election (if required) |        |           | Outco  | ome       |

# 6 Student Election & Hearing

| 1 | Institution              |                         |                        | Lamar Un            | iversity   |   |          |   |
|---|--------------------------|-------------------------|------------------------|---------------------|--|---|----------|---|
| 2 | Type of Revenue          |                         | Academic Pa            | rtnership Nurs      | ing UG Designated T  | uition  |          |   |
|   | (Designated Tuition      | on, Student Service Fee | , Athletic Fee, Resid  | lence Hall Rent, Me | al Plan, Laboratory Fee, etc.)   |   |          |   |
| 3 | Justification            | in online tutorin       | g services , onl       | ine testing serv    | Dnline Programs to su<br>vice, Academic Partne<br>ructional Connection | rship contract                                      |          |   |
| 4 | Details                  | (A)                     | (B)                    | (C)                 | (D)  | (E)   |          | (F)   |
|   |                          | Current<br>Rate         | Proposed<br>Rate*      | %<br>Change         | Type of Revenue<br>Unit (SCH, Student,<br>etc.)                        | Number of Revenue<br>Units (SCH, Students,<br>etc.) | Propo    | enue from<br>osed Change<br>B)-(A)) x Col E |
|   | Fiscal Year 2023         |                         |                        |                     |  |   |          |   |
|   | Fall                     | \$ 197.62               | \$ 201.00              | 1.71%               | SCH  | 2,000   | \$       | 6,760                                       |
|   | Spring                   | \$ 197.62               | \$ 201.00              | 1.71%               | SCH  | 1,900   | \$       | 6,422                                       |
|   | Summer I<br>Summer II    | \$ 197.62               | \$ 201.00              | 1.71%               | SCH  | 600   | \$       | 2,028                                       |
|   | Total for Fiscal Ye      | ar                      |                        |                     |  |   | \$       | 15,210                                      |
|   | <b>5</b>                 |                         |                        |                     |  |   |          |   |
|   | Fiscal Year 2024<br>Fall | ¢ 201.00                | \$ 205.00              | 1.99%               | SCH  | 2 000   | ć        | 8 000                                       |
|   | Spring                   | \$ 201.00<br>\$ 201.00  | \$ 205.00<br>\$ 205.00 | 1.99%               | SCH  | 2,000   | \$<br>\$ | 8,000                                       |
|   | Summer I                 | \$ 201.00               | \$ 205.00              | 1.99%               | SCH  | 600   | \$       | 2,400                                       |
|   | Summer II                | <u> </u>                | ÷ 203.00               | 1.5570              |  |   | ~<br>    | 2,400                                       |
|   | Total for Fiscal Ye      | ar                      |                        |                     |  |   | \$       | 18,000                                      |

#### 5 Expenditure Plan

(Indicate how your institution plans to apply the revenue change to your annual budget)

|   | Fiscal | Year 2023 | Fiscal ' | Year 2024 |
|---|--------|-----------|----------|-----------|
| Cost of Goods Sold                        |        |           |          |           |
| Salaries and Wages                        |        |           |          |           |
| Payroll Related Costs (e.g., Benefits)    |        |           |          |           |
| Professional Fees and Services            |        |           |          |           |
| Travel                                    |        |           |          |           |
| Materials and Supplies                    | \$     | 15,210    | \$       | 18,000    |
| Communications and Utilities              |        |           |          |           |
| Repairs and Maintenance                   |        |           |          |           |
| Rentals and Leases                        |        |           |          |           |
| Printing and Reproduction                 |        |           |          |           |
| Debt Service or Interest Expense          |        |           |          |           |
| Scholarships                              |        |           |          |           |
| Other                                     |        |           |          |           |
| Other                                     |        |           |          |           |
|   |        |           |          |           |
| Total for Fiscal Year                     | \$     | 15,210    | \$       | 18,000    |
| earing                                    |        |           |          |           |
| Fees: Date of Last Election (if required) |        |           | Outco    | me        |

# 6 Student Election & He

| 1 | Institution          |                         |                       | Lamar Un           | iversity   |   |        |  |
|---|----------------------|-------------------------|-----------------------|--------------------|--|---|--------|--|
| 2 | Type of Revenue      |                         | Academic              | Partnerships I     | <b>MSN Designated Tuit</b>   | ion   |        |  |
|   | (Designated Tuitio   | on, Student Service Fee | , Athletic Fee, Resid | ence Hall Rent, Me | al Plan, Laboratory Fee, etc.)   |   |        |  |
| 3 |                      | in online tutorin       | g services , onli     | ine testing serv   | Dnline Programs to su<br>vice, Academic Partne<br>ructional Connection | ership contract                                     | ]      |  |
| 4 | Details              | (A)                     | (B)                   | (C)                | (D)  | (E)   |        | (F)  |
|   |                      | Current<br>Rate         | Proposed<br>Rate*     | %<br>Change        | Type of Revenue<br>Unit (SCH, Student,<br>etc.)                        | Number of Revenue<br>Units (SCH, Students,<br>etc.) | Propos | enue from<br>sed Change<br>?)-(A)) x Col E |
|   | Fiscal Year 2023     |                         |                       |                    |  |   |        |  |
|   | Fall                 | \$ 249.64               | \$ 254.00             | 1.75%              | SCH  | 500   | \$     | 2,180                                      |
|   | Spring               | \$ 249.64               | \$ 254.00             | 1.75%              | SCH  | 520   | \$     | 2,267                                      |
|   | Summer I             | \$ 249.64               | \$ 254.00             | 1.75%              | SCH  | 300   | \$     | 1,308                                      |
|   | Summer II            |                         |                       |                    |  |   |        |  |
|   | Total for Fiscal Yea | ar                      |                       |                    |  |   | \$     | 5,755                                      |
|   | Fiscal Year 2024     |                         |                       |                    |  |   |        |  |
|   | Fall                 | \$ 254.00               | \$ 259.00             | 1.97%              | SCH  | 500   | \$     | 2,500                                      |
|   | Spring               | \$ 254.00               | \$ 259.00             | 1.97%              | SCH  | 520   | \$     | 2,600                                      |
|   | Summer I             | \$ 254.00               | \$ 259.00             | 1.97%              | SCH  | 300   | \$     | 1,500                                      |
|   | Summer II            |                         |                       |                    |  |   |        |  |
|   | Total for Fiscal Yea |                         |                       |                    |  |   | ć      | 6.600                                      |

#### 5 Expenditure Plan

(Indicate how your institution plans to apply the revenue change to your annual budget)

|   |   | Fiscal ' | Year 2023 | Fiscal Y | 'ear 2024 |
|---|---|----------|-----------|----------|-----------|
|   | Cost of Goods Sold                        |          |           |          |           |
|   | Salaries and Wages                        |          |           |          |           |
|   | Payroll Related Costs (e.g., Benefits)    |          |           |          |           |
|   | Professional Fees and Services            |          |           |          |           |
|   | Travel                                    |          |           |          |           |
|   | Materials and Supplies                    | \$       | 5,755     | \$       | 6,600     |
|   | Communications and Utilities              |          |           |          |           |
|   | Repairs and Maintenance                   |          |           |          |           |
|   | Rentals and Leases                        |          |           |          |           |
|   | Printing and Reproduction                 |          |           |          |           |
|   | Debt Service or Interest Expense          |          |           |          |           |
|   | Scholarships                              |          |           |          |           |
|   | Other                                     |          |           |          |           |
|   | Other                                     |          |           |          |           |
|   | Total for Fiscal Year                     | ¢        | 5,755     | \$       | 6,600     |
|   |   | ڊ<br>    | 5,755     | ب        | 0,000     |
| 6 | Student Election & Hearing                |          |           |          |           |
|   | Fees: Date of Last Election (if required) |          |           | Outcon   | ne        |
|   |   |          |           |          |           |

| 1 | Institution           |                              |                       | Lamar Un            | ivorcity                       |                       | 7            |        |
|---|-----------------------|------------------------------|-----------------------|---------------------|--------------------------------|-----------------------|--------------|--------|
| 1 |                       |                              |                       |                     | IVEISILY                       |                       | 1            |        |
| 2 | Type of Revenue       | Acade                        | mic Partnersh         | ips MBA /Port       | Management Desigr              | nated Tuition         |              |        |
|   | (Designated Tuition   | n, Student Service Fee       | , Athletic Fee, Resid | ence Hall Rent, Mea | al Plan, Laboratory Fee, etc.) |                       |              |        |
|   | -                     |                              |                       |                     |                                |                       | -            |        |
| 3 |                       | 0                            |                       |                     | Online Programs to su          | ••                    |              |        |
|   |                       |                              |                       | 0                   | vice, Academic Partne          | •                     |              |        |
|   | l,                    | recruitment and<br>support). | retention serv        | vices), and Inst    | ructional Connection           | contract (grading     |              |        |
|   | 3                     | apport).                     |                       |                     |                                |                       |              |        |
|   |                       |                              |                       |                     |                                |                       |              |        |
| 4 | Details               | (A)                          | (B)                   | (C)                 | (D)                            | (E)                   | (            | F)     |
|   |                       |                              |                       |                     | Type of Revenue                | Number of Revenue     | Revenu       | a fram |
|   |                       | Current                      | Proposed              | %                   | Unit (SCH, Student,            | Units (SCH, Students, | Proposed     | •      |
|   |                       | Rate                         | Rate*                 | Change              | etc.)                          | etc.)                 | Cols ((B)-(. | -      |
|   | Fiscal Year 2023      |                              |                       |                     |                                |                       |              |        |
|   | Fall                  | \$ 280.85                    | \$ 286.00             | 1.83%               | SCH                            | 50                    | \$           | 257    |
|   | Spring                | \$ 280.85                    | \$ 286.00             | 1.83%               | SCH                            | 50                    | \$           | 257    |
|   | Summer I              | \$ 280.85                    | \$ 286.00             | 1.83%               | SCH                            | 40                    | \$           | 206    |
|   | Summer II             |                              |                       |                     |                                |                       |              |        |
|   |                       |                              |                       |                     |                                |                       |              |        |
|   | Total for Fiscal Year | r                            |                       |                     |                                |                       | \$           | 721    |
|   | Fiscal Year 2024      |                              |                       |                     |                                |                       |              |        |
|   | Fiscal feat 2024      | \$ 286.00                    | \$ 291.00             | 1.75%               | SCH                            | 50                    | \$           | 250    |
|   | Spring                | \$ 286.00                    | \$ 291.00             | 1.75%               | SCH                            | 50                    | \$           | 250    |
|   | Summer I              | \$ 286.00                    | \$ 291.00             | 1.75%               | SCH                            | 40                    | \$           | 200    |
|   | Summer II             |                              |                       |                     |                                |                       | <u> </u>     |        |
|   |                       |                              |                       |                     |                                |                       |              |        |
|   | Total for Fiscal Year | r                            |                       |                     |                                |                       | \$           | 700    |

#### 5 Expenditure Plan

(Indicate how your institution plans to apply the revenue change to your annual budget)

|   | Fiscal Y | 'ear 2023 | Fiscal Year | 2024 |
|---|----------|-----------|-------------|------|
| Cost of Goods Sold                        |          |           |             |      |
| Salaries and Wages                        |          |           |             |      |
| Payroll Related Costs (e.g., Benefits)    |          |           |             |      |
| Professional Fees and Services            |          |           |             |      |
| Travel                                    |          |           |             |      |
| Materials and Supplies                    | \$       | 721       | \$          | 700  |
| Communications and Utilities              |          |           |             |      |
| Repairs and Maintenance                   |          |           |             |      |
| Rentals and Leases                        |          |           |             |      |
| Printing and Reproduction                 |          |           |             |      |
| Debt Service or Interest Expense          |          |           |             |      |
| Scholarships                              |          |           |             |      |
| Other                                     |          |           |             |      |
| Other                                     |          |           |             |      |
|   |          |           |             |      |
| Total for Fiscal Year                     | \$       | 721       | \$          | 700  |
|   |          |           |             |      |
| earing                                    |          |           |             |      |
| Fees: Date of Last Election (if required) |          |           | Outcome     |      |
|   |          |           |             |      |

# 6 Student Election & He

# Sam Houston State University

Summary - Proposed Rates

|   |    |          |    | RATE     |    |          | UNIT     |
|---|----|----------|----|----------|----|----------|----------|
|   | Fa | all 2021 | Fa | all 2022 | Fa | all 2023 |          |
| Statutory Tuition                           | \$ | 50.00    | \$ | 50.00    | \$ | 50.00    | SCH      |
| Designated Tuition - Undergraduate          |    | 194.00   |    | 194.00   |    | 194.00   | SCH      |
| Designated Tuition - Graduate               |    | 220.25   |    | 220.25   |    | 220.25   | SCH      |
| Board Authorized Tuition                    |    | 50.00    |    | 50.00    |    | 50.00    | SCH      |
| Institutional Services Fee - Undergraduate  |    | 68.80    |    | 78.50    |    | 88.50    | SCH      |
| Institutional Services Fee - Graduate       |    | 93.00    |    | 108.00   |    | 123.00   | SCH      |
| Intercollegiate Athletics                   |    | 20.00    |    | 20.00    |    | 20.00    | SCH      |
| Medical Center                              |    | 75.00    |    | 75.00    |    | 75.00    | Term     |
| Recreational Sports                         |    | 100.00   |    | 100.00   |    | 100.00   | Term     |
| Student Center                              |    | 100.00   |    | 100.00   |    | 100.00   | Term     |
| Student Service                             |    | 17.60    |    | 17.60    |    | 17.60    | SCH      |
| College of Medicine                         | \$ | 55,000   | \$ | 57,200   | \$ | 57,200   | Year     |
| Executive MBA - Domestic                    | \$ | 22,000   | \$ | 22,000   | \$ | 22,000   | Year     |
| Executive MBA - International               | \$ | 30,000   | \$ | 30,000   | \$ | 30,000   | Year     |
| Nursing Program                             | \$ | 855      | \$ | 855      | \$ | 855      | Semester |
| College of Business Admin (per SCH)         | \$ | 8        | \$ | 8        | \$ | 8        | SCH      |
| Engineering Technology Fee (per SCH)        | \$ | 8        | \$ | 8        | \$ | 8        | SCH      |
| College of Science & Engineering Technology |    |          |    |          |    |          |          |
| Lab Fee                                     | \$ | 16       | \$ | 16       | \$ | 16       | Lab      |

| 1 | 1 Institution Sam Houston State University   |                                     |                             |                |  |  |  |  |  |  |  |
|---|--|-------------------------------------|-----------------------------|----------------|--|--|--|--|--|--|--|
| 2 | Type of Revenue         Institutional Services Fee - Undergraduate           (Designated Tuition, Student Service Fee, Athletic Fee, Residence Hall Rent, Meal Plan, Laboratory Fee, etc.) |                                     |                             |                |  |  |  |  |  |  |  |
| 3 | Justification  | student success.<br>and operations, | This increase expand progra | will allow SHS | vices and infrastructur<br>U to continue support<br>ces and cover fixed cos<br>reases and enrollment | ing existing services<br>at increases all of |  |  |  |  |  |
|   |  |                                     |                             |                |  |  |  |  |  |  |  |

|                       |                | urrent<br>Rate |                | oposed<br>late* | %<br>Change | Type of Revenue<br>Unit (SCH, Student,<br>etc.) | Number of Revenue<br>Units (SCH, Students,<br>etc.) | Pro | evenue from<br>posed Change<br>((B)-(A)) x Col E |
|-----------------------|----------------|----------------|----------------|-----------------|-------------|---|---|-----|--|
| Fiscal Year 2023      |                |                |                |                 |             |   |   |     |  |
| Fall                  | \$             | 68.80          | \$             | 78.50           | 14.10%      | SCH   | 242,000   | \$  | 2,347,400  |
| Spring                | \$             | 68.80          | \$             | 78.50           | 14.10%      | SCH   | 222,000   | \$  | 2,153,400  |
| Summer I              | \$             | 68.80          | \$             | 78.50           | 14.10%      | SCH   | 47,000  | \$  | 455,900  |
| Summer II             |                |                |                |                 |             |   |   |     |  |
| Total for Fiscal Year |                |                |                |                 |             |   |   | \$  | 4,956,700  |
| Fiscal Year 2024      | \$             | 78.50          | Ś              | 88.50           | 12.74%      | SCH   | 249,260   | \$  | 2,492,600  |
| Spring                | <u>ې</u><br>\$ | 78.50          | <u>ې</u><br>\$ | 88.50           | 12.74%      | SCH   | 228,660   | \$  | 2,286,600  |
| Summer I              | <u>,</u><br>\$ | 78.50          | \$             | 88.50           | 12.74%      | SCH   | 48,410  | \$  | 484,100  |
| Summer II             | ې              | 78.30          | \$<br>         | 88.50           |             | <u> </u>  | 48,410  | ې   | 484,100  |
| Total for Fiscal Year |                |                |                |                 |             |   |   | \$  | 5,263,300  |

#### 5 Expenditure Plan

(Indicate how your institution plans to apply the revenue change to your annual budget)

|  | Fisca | al Year 2023 | Fiscal Year 2024 |           |  |
|--|-------|--------------|------------------|-----------|--|
| Cost of Goods Sold                     |       |              |                  |           |  |
| Salaries and Wages                     | \$    | 3,750,000    | \$               | 4,000,000 |  |
| Payroll Related Costs (e.g., Benefits) | \$    | 625,000      | \$               | 750,000   |  |
| Professional Fees and Services         |       |              |                  |           |  |
| Travel                                 |       |              |                  |           |  |
| Materials and Supplies                 | \$    | 581,700      | \$               | 513,300   |  |
| Communications and Utilities           |       |              |                  |           |  |
| Repairs and Maintenance                |       |              |                  |           |  |
| Rentals and Leases                     |       |              |                  |           |  |
| Printing and Reproduction              | -     |              |                  |           |  |
| Debt Service or Interest Expense       |       |              |                  |           |  |
| Scholarships                           |       |              |                  |           |  |
| Other                                  |       |              |                  |           |  |
| Other                                  |       | _            |                  |           |  |
|  |       |              |                  |           |  |
| Total for Fiscal Year                  | \$    | 4,956,700    | \$               | 5,263,300 |  |

#### 6 Student Election & Hearing

Fees: Date of Last Election (if required)

N/A Outcome

(For / Against)

(F)

|   |                      |                                     |  |                     |   |   | -    |  |
|---|----------------------|-------------------------------------|--|---------------------|---|---|------|--|
| 1 | Institution          |                                     | Sa   | am Houston St       | ate University  |   |      |  |
| 2 | Type of Revenue      |                                     | Insti  | tutional Servio     | ces Fee - Graduate  |   |      |  |
|   | (Designated Tuition  | on, Student Service Fee             | e, Athletic Fee, Resid   | dence Hall Rent, Me | eal Plan, Laboratory Fee, etc.  | )   |      |  |
| 3 |                      | student success.<br>and operations, | This increase we we have a second sec | will allow SHSU     | ices and infrastructure<br>I to continue support<br>is and cover fixed cos<br>ases and enrollment | ing existing services<br>t increases all of         |      |  |
| 4 | Details              | (A)                                 | (B)  | (C)                 | (D)   | (E)   |      | (F)  |
|   |                      | Current<br>Rate                     | Proposed<br>Rate*  | %<br>Change         | Type of Revenue<br>Unit (SCH, Student,<br>etc.)   | Number of Revenue<br>Units (SCH, Students,<br>etc.) | Prop | venue from<br>osed Change<br>B)-(A)) x Col E |
|   | Fiscal Year 2023     |                                     |  |                     |   |   |      |  |
|   | Fall                 | \$ 93.00                            | \$ 108.00  | 16.13%              | SCH   | 17,000  | \$   | 255,000                                      |
|   | Spring               | \$ 93.00                            | \$ 108.00  | 16.13%              | SCH   | 16,000  | \$   | 240,000                                      |
|   | Summer I             | \$ 93.00                            | \$ 108.00  | 16.13%              | SCH   | 11,000  | \$   | 165,000                                      |
|   | Summer II            |                                     |  |                     |   |   |      |  |
|   | Total for Fiscal Yes | ar                                  |  |                     |   |   | \$   | 660,000                                      |
|   | Fiscal Year 2024     |                                     |  |                     |   |   |      |  |
|   | Fall                 | \$ 108.00                           | \$ 123.00  | 13.89%              | SCH   | 17,510  | \$   | 262,650                                      |
|   | Spring               | \$ 108.00                           | \$ 123.00  | 13.89%              | SCH   | 16,480  | \$   | 247,200                                      |
|   | Summer I             | \$ 108.00                           | \$ 123.00  | 13.89%              | SCH   | 11,330  | \$   | 169,950                                      |
|   | Summer II            |                                     |  |                     |   |   |      |  |
|   | Total for Fiscal Yea | ar                                  |  |                     |   |   | \$   | 679,800                                      |

#### 5 Expenditure Plan

(Indicate how your institution plans to apply the revenue change to your annual budget)

|  | Fisca | l Year 2023 | Fiscal | Year 2024 |
|--|-------|-------------|--------|-----------|
| Cost of Goods Sold                     |       |             |        |           |
| Salaries and Wages                     | \$    | 600,000     | \$     | 600,000   |
| Payroll Related Costs (e.g., Benefits) | \$    | 60,000      | \$     | 79,800    |
| Professional Fees and Services         |       |             |        |           |
| Travel                                 |       |             |        |           |
| Materials and Supplies                 |       |             |        |           |
| Communications and Utilities           |       |             |        |           |
| Repairs and Maintenance                |       |             |        |           |
| Rentals and Leases                     |       |             |        |           |
| Printing and Reproduction              |       |             |        |           |
| Debt Service or Interest Expense       |       |             |        |           |
| Scholarships                           |       |             |        |           |
| Other Facilities                       | \$    | 1,110,000   |        |           |
| Other                                  |       |             |        |           |
| Total for Fiscal Year                  | \$    | 1,770,000   | \$     | 679,800   |
|  |       |             |        |           |

#### 6 Student Election & Hearing

Fees: Date of Last Election (if required)

(For / Against)

N/A

Outcome

| 1 | Institution  |              | Sam               | Houston Stat   | e University                                    |   | 1              |   |  |
|---|--|--------------|-------------------|----------------|---|---|----------------|---|--|
| 2 | College of Osteopathic Medicine - Tuition and Fees           (Designated Tuition, Student Service Fee, Athletic Fee, Residence Hall Rent, Meal Plan, Laboratory Fee, etc.) |              |                   |                |   |   |                |   |  |
| 3 | an   |              | enance. The prop  | posed increase | a fully self funded pro                         | gram for operations<br>erating cost increases       |                |   |  |
| 4 | Details  | (A)          | (B)               | (C)            | (D)   | (E)   |                | (F)   |  |
|   |  | Current Rate | Proposed<br>Rate* | %<br>Change    | Type of Revenue<br>Unit (SCH, Student,<br>etc.) | Number of Revenue<br>Units (SCH, Students,<br>etc.) | Prop           | venue from<br>osed Change<br>'B)-(A)) x Col E |  |
|   | Fiscal Year 2023<br>Fall<br>Spring<br>Summer I<br>Summer II  | \$ 55,000.00 | \$ 57,200.00      | 4.00%          | Annual  | 350   | \$<br>\$<br>\$ | 770,000<br>-<br>-                             |  |
|   | Total for Fiscal Year  |              |                   |                |   |   | \$             | 770,000                                       |  |
|   | <b>Fiscal Year 2024</b><br>Fall<br>Spring<br>Summer I<br>Summer II   | \$ 57,200.00 | \$ 57,200.00      | 0.00%          | Annual  | 500   | \$<br>\$<br>\$ |   |  |
|   | Total for Fiscal Year  |              |                   |                |   |   | \$             | -   |  |

#### 5 Expenditure Plan

(Indicate how your institution plans to apply the revenue change to your annual budget)

|  | Fiscal | Year 2023 | Fiscal Year 2024 |
|--|--------|-----------|------------------|
| Cost of Goods Sold                     |        |           |                  |
| Salaries and Wages                     | \$     | 650,000   |                  |
| Payroll Related Costs (e.g., Benefits) | \$     | 120,000   |                  |
| Professional Fees and Services         |        |           |                  |
| Travel                                 |        |           |                  |
| Materials and Supplies                 |        |           |                  |
| Communications and Utilities           |        |           |                  |
| Repairs and Maintenance                |        |           |                  |
| Rentals and Leases                     |        |           |                  |
| Printing and Reproduction              |        |           |                  |
| Debt Service or Interest Expense       |        |           |                  |
| Scholarships                           |        |           |                  |
| Other Facilities                       |        |           |                  |
| Other                                  |        |           |                  |
| Total for Fiscal Year                  | \$     | 770,000   | \$-              |

#### 6 Student Election & Hearing

Fees: Date of Last Election (if required)

N/A Outcome

# Sul Ross State University

Summary - Proposed Rates

|  |    |         |    | RATE     |    |         | UNIT      | CAP    |
|--|----|---------|----|----------|----|---------|-----------|--------|
|  | Fa | ll 2021 | Fa | all 2022 | Fa | ll 2023 |           |        |
| Statutory Tuition                          | \$ | 50.00   | \$ | 50.00    | \$ | 50.00   | SCH       |        |
| Designated Tuition - Undergraduate         | \$ | 175.80  | \$ | 175.80   | \$ | 175.80  | SCH       |        |
| Designated Tuition - Graduate              | \$ | 175.80  | \$ | 202.17   | \$ | 202.17  | SCH       |        |
| Board Authorized Tuition                   | \$ | 14.00   | \$ | 14.00    | \$ | 14.00   | SCH       |        |
| Institutional Services Fee - Undergraduate | \$ | 34.87   | \$ | 44.00    | \$ | 53.33   | SCH       |        |
| Institutional Services Fee - Graduate      | \$ | 34.87   | \$ | 50.60    | \$ | 61.33   | SCH       |        |
| Computer/Technology                        | \$ | 26.00   | \$ | -        | \$ | -       | SCH       |        |
| Intercollegiate Athletics                  | \$ | 11.52   | \$ | 11.52    | \$ | 11.52   | SCH       |        |
| International Education                    | \$ | 1.00    | \$ | -        | \$ | -       | Headcount |        |
| Library                                    | \$ | 8.00    | \$ | -        | \$ | -       | SCH       |        |
| Medical Center                             | \$ | 34.00   | \$ | 34.00    | \$ | 34.00   | Headcount |        |
| Records                                    | \$ | 12.00   | \$ | -        | \$ | -       | Headcount |        |
| Recreational Sports                        | \$ | 97.00   | \$ | 100.00   | \$ | 100.00  | Headcount |        |
| Student Center                             | \$ | 5.00    | \$ | 5.00     | \$ | 5.00    | SCH       |        |
| Student Service                            | \$ | 22.00   | \$ | 22.00    | \$ | 22.00   | SCH       | 11 SCH |
| Nursing Fee                                | \$ | -       | \$ | 500.00   | \$ | 500.00  | Headcount |        |
| Distance Learning Fee                      | \$ | 52.00   | \$ | 52.00    | \$ | 52.00   | SCH       |        |
| Labortory Fee                              | \$ | 8.00    | \$ | 10.00    | \$ | 10.00   | Lab       |        |

| 1 | Institution  |           |                |         | Sul             | Ross State Un      | iversity - Alpine                               |   | ]     |  |
|---|--|-----------|----------------|---------|-----------------|--------------------|---|---|-------|--|
| 2 | Type of Revenue  | _         |                |         |                 | Institutional      | Services Fee                                    |   |       |  |
| - | ••   | n Studen  | t Service Fee  | a Athle | tic Fee Resi    |                    | eal Plan, Laboratory Fee, etc.                  | )   |       |  |
|   | (Designated futto  | n, studen | it service rec | e, Aune | tit ree, kesi   | dence nan kent, wi | 201 Fiall, Laboratory Fee, etc.                 | 1   |       |  |
| 3 | Justification       The Institutional Service Fee is created by combining the library, international education, records, computer, and technology fees and increases the total cost of attendance by 3.11%. The increase will support our library staff by making sure they are paid competitive wages and have an adequate staff to support our students in their studies. Other funds would go to resources for the library and the buildings. Having a world-class library facilities will be attractive to future students and make sure current students can succeed in the class room and graduate. Further, we want the library to be a hub on campus and for the communities we serve. The increase will also support IT infrastructure improvements for the university and provide an adequate support staff to |           |                |         |                 |                    |   |   |       |  |
| 4 |  |           | (A)            | •       |                 |                    | (D)   | (E)   |       | (F)  |
|   |  |           | urrent<br>Rate |         | oposed<br>Rate* | %<br>Change        | Type of Revenue<br>Unit (SCH, Student,<br>etc.) | Number of Revenue<br>Units (SCH,<br>Students, etc.) | Propo | enue from<br>sed Change<br>3)-(A)) x Col E |
|   | Fiscal Year 2023   |           |                |         |                 |                    |   |   |       |  |
|   | Fall   | \$        | 34.87          | \$      | 44.00           | 26.18%             | SCH   | 11824   | \$    | 107,953                                    |
|   | Spring   | \$        | 34.87          | \$      | 44.00           | 26.18%             | SCH   | 11602   | \$    | 105,926                                    |
|   | Summer I<br>Summer II  | \$        | 34.87          | \$      | 44.00           | 26.18%             | SCH   | 2490  | \$    | 22,734                                     |
|   | Total for Fiscal Yea   | r         |                |         |                 |                    |   |   | \$    | 236,613                                    |
|   | Fiscal Year 2024   |           |                |         |                 |                    |   |   |       |  |
|   | Fall   | \$        | 44.00          | \$      | 53.33           | 21.20%             | SCH   | 11824   | \$    | 110,318                                    |
|   | Spring   | \$        | 44.00          | \$      | 53.33           | 21.20%             | SCH   | 11602   | \$    | 108,247                                    |
|   | Summer I<br>Summer II  | \$        | 44.00          | \$      | 53.33           | 21.20%             | SCH   | 2490  | \$    | 23,232                                     |
|   | Total for Fiscal Yea   | r         |                |         |                 |                    |   |   | \$    | 241,796                                    |

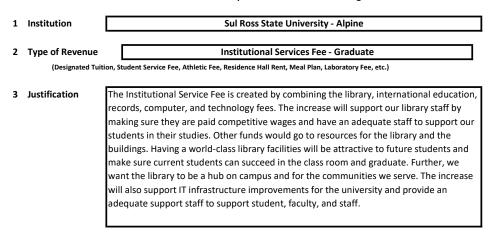
#### 5 Expenditure Plan

(Indicate how your institution plans to apply the revenue change to your annual budget)

|  | Fiscal | Year 2023 | Fiscal | Year 2024 |
|--|--------|-----------|--------|-----------|
| Cost of Goods Sold                     |        |           |        |           |
| Salaries and Wages                     | \$     | 150,000   | \$     | 150,000   |
| Payroll Related Costs (e.g., Benefits) | \$     | 52,500    | \$     | 52,500    |
| Professional Fees and Services         |        |           |        |           |
| Travel                                 |        |           |        |           |
| Materials and Supplies                 | \$     | 34,113    | \$     | 39,296    |
| Communications and Utilities           |        |           |        |           |
| Repairs and Maintenance                |        |           |        |           |
| Rentals and Leases                     |        |           |        |           |
| Printing and Reproduction              |        |           |        |           |
| Debt Service or Interest Expense       |        |           |        |           |
| Scholarships                           |        |           |        |           |
| Other                                  |        |           |        |           |
| Other                                  |        |           |        |           |
| Total for Fiscal Year                  | \$     | 236,613   | \$     | 241,796   |

#### 6 Student Election & Hearing

Fees: Date of Last Election (if required)



| 4 | Details               | (A)            | (B)             | (C)         | (D)   | (E)   |       | (F)  |
|---|-----------------------|----------------|-----------------|-------------|---|---|-------|--|
|   |                       | urrent<br>Rate | oposed<br>Rate* | %<br>Change | Type of Revenue<br>Unit (SCH, Student,<br>etc.) | Number of Revenue<br>Units (SCH,<br>Students, etc.) | Propo | enue from<br>sed Change<br>8)-(A)) x Col E |
|   | Fiscal Year 2023      |                |                 |             |   |   |       |  |
|   | Fall                  | \$<br>34.87    | \$<br>50.60     | 45.11%      | SCH   | 2152  | \$    | 33,851                                     |
|   | Spring                | \$<br>34.87    | \$<br>50.60     | 45.11%      | SCH   | 2335  | \$    | 36,730                                     |
|   | Summer I              | \$<br>34.87    | \$<br>50.60     | 45.11%      | SCH   | 1847  | \$    | 29,053                                     |
|   | Summer II             | <br>           | <br>            |             |   |   |       |  |
|   | Total for Fiscal Year |                |                 |             |   |   | \$    | 99,634                                     |
|   | Fiscal Year 2024      |                |                 |             |   |   |       |  |
|   | Fall                  | \$<br>50.60    | \$<br>61.33     | 21.20%      | SCH   | 2152  | \$    | 23,090                                     |
|   | Spring                | \$<br>50.60    | \$<br>61.33     | 21.20%      | SCH   | 2335  | \$    | 25,053                                     |
|   | Summer I              | \$<br>50.60    | \$<br>61.33     | 21.20%      | SCH   | 1847  | \$    | 19,817                                     |
|   | Summer II             |                |                 |             |   |   |       |  |
|   | Total for Fiscal Year |                |                 |             |   |   | \$    | 67,961                                     |

Total for Fiscal Year

#### 5 Expenditure Plan

(Indicate how your institution plans to apply the revenue change to your annual budget)

| Ş  | 50,000 | \$           | 50,000 |
|----|--------|--------------|--------|
| \$ | 50,000 | \$           | 50,000 |
|    |        |              |        |
|    |        |              |        |
|    |        |              |        |
|    |        |              |        |
|    |        |              |        |
|    |        |              |        |
| \$ | 7,829  | \$           | 9,096  |
|    |        |              |        |
|    |        |              |        |
|    |        |              |        |
|    |        |              |        |
|    |        |              |        |
|    |        |              |        |
| ¢  | 57 829 | ¢            | 59,096 |
|    | \$     | \$ 7,829<br> |        |

#### 6 Student Election & Hearing

Fees: Date of Last Election (if required)

| 1 | Institution          |                        | Sul                   | Ross State Un       | iversity - Alpine                               |   |      |  |
|---|----------------------|------------------------|-----------------------|---------------------|---|---|------|--|
| 2 | Type of Revenue      |                        | D                     | esignated Tuit      | ion - Graduate                                  |   |      |  |
|   | (Designated Tuition  | n, Student Service Fee | , Athletic Fee, Resid | ence Hall Rent, Mea | al Plan, Laboratory Fee, etc.)                  |   |      |  |
| 3 | i                    | •                      |                       | 0                   | ion will provide funds<br>st more than undergra | •   |      |  |
| 4 | Details              | (A)                    | (B)                   | (C)                 | (D)   | (E)   |      | (F)  |
|   |                      | Current<br>Rate        | Proposed<br>Rate*     | %<br>Change         | Type of Revenue<br>Unit (SCH, Student,<br>etc.) | Number of Revenue<br>Units (SCH,<br>Students, etc.) | Prop | venue from<br>osed Change<br>B)-(A)) x Col E |
|   | Fiscal Year 2023     |                        |                       |                     |   |   |      |  |
|   | Fall                 | \$ 175.80              | \$ 202.17             | 15.00%              | SCH   | 2152  | \$   | 56,748                                       |
|   | Spring               | \$ 175.80              | \$ 202.17             | 15.00%              | SCH   | 2335  | \$   | 61,574                                       |
|   | Summer I             | \$ 175.80              | \$ 202.17             | 15.00%              | SCH   | 1847  | \$   | 48,705                                       |
|   | Summer II            |                        |                       |                     |   |   |      |  |
|   | Total for Fiscal Yea | r                      |                       |                     |   |   | \$   | 167,028                                      |
|   | Fiscal Year 2024     |                        |                       |                     |   |   |      |  |
|   | Fall                 | \$ 202.17              | \$ 202.17             | 0.00%               | SCH   | 2152  | \$   | -  |
|   | Spring               | \$ 202.17              | \$ 202.17             | 0.00%               | SCH   | 2335  | \$   | -  |
|   | Summer I             | \$ 202.17              | \$ 202.17             | 0.00%               | SCH   | 1847  | \$   | -  |
|   | Summer II            |                        |                       |                     |   |   |      |  |
|   | Total for Fiscal Yea | r                      |                       |                     |   |   | \$   | _  |

#### 5 Expenditure Plan

(Indicate how your institution plans to apply the revenue change to your annual budget)

|  | Fiscal | Year 2023 | Fiscal Year 2024 |
|--|--------|-----------|------------------|
| Cost of Goods Sold                     |        |           |                  |
| Salaries and Wages                     | \$     | 119,000   |                  |
| Payroll Related Costs (e.g., Benefits) | \$     | 41,650    |                  |
| Professional Fees and Services         |        |           |                  |
| Travel                                 | \$     | 5,000     |                  |
| Materials and Supplies                 | \$     | 1,378     |                  |
| Communications and Utilities           |        |           |                  |
| Repairs and Maintenance                |        |           |                  |
| Rentals and Leases                     |        |           |                  |
| Printing and Reproduction              |        |           |                  |
| Debt Service or Interest Expense       |        |           |                  |
| Scholarships                           |        |           |                  |
| Other                                  |        |           |                  |
| Other                                  |        |           |                  |
| Total for Fiscal Year                  | \$     | 167,028   | \$               |

#### 6 Student Election & Hearing

Fees: Date of Last Election (if required)

|  | Outcome |
|--|---------|
|--|---------|



| 1 | Institution            |                                     | Sul                   | Ross State Un      | iversity - Alpine                               |   | ]      |   |
|---|------------------------|-------------------------------------|-----------------------|--------------------|---|---|--------|---|
| 2 | Type of Revenue        |                                     |                       | Recreationa        | l Sports Fee                                    |   |        |   |
|   | (Designated Tuition, S | tudent Service Fee,                 | , Athletic Fee, Resid | ence Hall Rent, Me | al Plan, Laboratory Fee, etc.)                  |   |        |   |
| 3 |                        | is fee will supp<br>d repairs and i |                       | al sports opera    | ations including upgra                          | des to equipment,                                   | ]      |   |
| 4 | Details                | (A)                                 | (B)                   | (C)                | (D)   | (E)   |        | (F)                                     |
|   |                        | Current<br>Rate                     | Proposed<br>Rate*     | %<br>Change        | Type of Revenue<br>Unit (SCH, Student,<br>etc.) | Number of Revenue<br>Units (SCH, Students,<br>etc.) | Propos | nue from<br>ed Change<br>I-(A)) x Col E |
|   | Fiscal Year 2023       |                                     |                       |                    |   |   |        |   |
|   | Fall                   | \$ 97.00                            | \$ 100.00             | 3.09%              | Student   | 1451  | \$     | 4,353                                   |
|   | Spring                 | \$ 97.00                            | \$ 100.00             | 3.09%              | Student   | 1444  | \$     | 4,332                                   |
|   | Summer I               | \$ 48.50                            | \$ 50.00              | 3.09%              | Student   | 719   | \$     | 1,079                                   |
|   | Summer II              |                                     |                       |                    |   |   |        |   |
|   | Total for Fiscal Year  |                                     |                       |                    |   |   | \$     | 9,764                                   |
|   | Fiscal Year 2024       |                                     |                       |                    |   |   |        |   |
|   | Fall                   | \$ 100.00                           | \$ 100.00             | 0.00%              | Student   | 1451  | \$     | -                                       |
|   | Spring                 | \$ 100.00                           | \$ 100.00             | 0.00%              | Student   | 1444  | \$     | -                                       |
|   | Summer I               | \$ 50.00                            | \$ 50.00              | 0.00%              | Student   | 719   | \$     | -                                       |
|   | Summer II              |                                     |                       |                    |   |   |        |   |
|   | Total for Fiscal Year  |                                     |                       |                    |   |   | \$     | -                                       |

#### 5 Expenditure Plan

(Indicate how your institution plans to apply the revenue change to your annual budget)

|  | Fiscal ` | Year 2023 | Fiscal Year 2024 |
|--|----------|-----------|------------------|
| Cost of Goods Sold                     |          |           |                  |
| Salaries and Wages                     |          |           |                  |
| Payroll Related Costs (e.g., Benefits) |          |           |                  |
| Professional Fees and Services         |          |           |                  |
| Travel                                 |          |           |                  |
| Materials and Supplies                 | \$       | 6,045     |                  |
| Communications and Utilities           |          |           |                  |
| Repairs and Maintenance                | \$       | 3,718     |                  |
| Rentals and Leases                     |          |           |                  |
| Printing and Reproduction              |          |           |                  |
| Debt Service or Interest Expense       |          |           |                  |
| Scholarships                           |          |           |                  |
| Other                                  |          |           |                  |
| Other                                  |          |           |                  |
| Total for Fiscal Year                  | \$       | 9,764     | \$ -             |

#### 6 Student Election & Hearing

Fees: Date of Last Election (if required)

Outcome

| 1 | Institution            |                                   | Sul                   | Ross State Uni      | versity - Alpine                                |   | ]     |  |
|---|------------------------|-----------------------------------|-----------------------|---------------------|---|---|-------|--|
| 2 | Type of Revenue        |                                   |                       | Nursir              | g Fee   |   |       |  |
|   | (Designated Tuition, S | tudent Service Fee                | , Athletic Fee, Resid | ence Hall Rent, Mea | al Plan, Laboratory Fee, etc.)                  |   |       |  |
| 3 |                        |                                   |                       |                     | s fee will support exp<br>nd equipment.         | enses related to the                                | ]     |  |
|   | Detteile               | (4)                               |                       |                     |   | (5)   | J     |  |
| 4 | Details                | (A)                               | (B)                   | (C)                 | (D)   | (E)   |       | (F)  |
|   |                        | Current<br>Rate                   | Proposed<br>Rate*     | %<br>Change         | Type of Revenue<br>Unit (SCH, Student,<br>etc.) | Number of Revenue<br>Units (SCH, Students,<br>etc.) | Propo | enue from<br>sed Change<br>8)-(A)) x Col E |
|   | Fiscal Year 2023       |                                   |                       |                     |   |   |       |  |
|   | Fall                   | \$-                               | \$ 500.00             | 100.00%             | Student   | 9   | \$    | 4,500                                      |
|   | Spring                 | <u>\$</u> -<br><u>\$</u> -<br>\$- | \$ 500.00             | 100.00%             | Student   | 9   | \$    | 4,500                                      |
|   | Summer I<br>Summer II  | \$ -                              | \$ 500.00             | 100.00%             | Student   | 9   | \$    | 4,500                                      |
|   | Total for Fiscal Year  |                                   |                       |                     |   |   | \$    | 13,500                                     |
|   | Fiscal Year 2024       |                                   |                       |                     |   |   |       |  |
|   | Fall                   | \$ 500.00                         | \$ 500.00             | 0.00%               | Student   | 9   | \$    | -  |
|   | Spring                 | \$ 500.00                         | \$ 500.00             | 0.00%               | Student   | 9   | \$    | -  |
|   | Summer I               | \$ 500.00                         | \$ 500.00             | 0.00%               | Student   | 9   | \$    | -  |
|   | Summer II              |                                   |                       |                     |   |   |       |  |
|   | Total for Fiscal Year  |                                   |                       |                     |   |   | \$    | -  |

# 5 Expenditure Plan

(Indicate how your institution plans to apply the revenue change to your annual budget)

| Fiscal Year 2023 | Fiscal Year 2024 |
|------------------|------------------|
|                  |                  |
|                  |                  |
|                  |                  |
|                  |                  |
|                  |                  |
| \$ 13,500        |                  |
|                  |                  |
|                  |                  |
|                  |                  |
|                  |                  |
|                  |                  |
|                  |                  |
|                  |                  |
|                  |                  |
| \$ 13,500        | <u>\$</u>        |
|                  | \$ 13,500<br>    |

# 6 Student Election & Hearing

Fees: Date of Last Election (if required)

Outcome

| 1 Institution   |                       |               |        | Sul            | Ross State Un       | iversity - Alpine                               |   |       |   |
|-----------------|-----------------------|---------------|--------|----------------|---------------------|---|---|-------|---|
| 2 Type of Rev   | enue                  |               |        |                | Laborate            | ory Fees  |   |       |   |
| (Design         | ated Tuition, Student | Service Fee,  | Athlet | ic Fee, Resid  | ence Hall Rent, Mea | al Plan, Laboratory Fee, etc.)                  |   |       |   |
| 3 Justification | The Lab               | oratory fe    | ee ha  | s not beer     | n increased in      | 18 years and does not                           | cover the cost of                                   |       |   |
|                 |                       |               |        |                | cover consuma       | ble materials necessa                           | ry to maintain and                                  |       |   |
|                 | teach th              | ie laborat    | ory c  | ourses.        |                     |   |   |       |   |
|                 |                       | ( • )         |        | (5)            |                     |   | (5)   | -     |   |
| 4 Details       |                       | (A)           |        | (B)            | (C)                 | (D)   | (E)   |       | (F)   |
|                 |                       | rrent<br>Rate |        | oposed<br>ate* | %<br>Change         | Type of Revenue<br>Unit (SCH, Student,<br>etc.) | Number of Revenue<br>Units (SCH,<br>Students, etc.) | Propo | enue from<br>osed Change<br>3)-(A)) x Col E |
| Fiscal Year 2   | 2023                  |               |        |                |                     |   |   |       |   |
| Fall            | \$                    | 8.00          | \$     | 10.00          | 25.00%              | SCH   | 11824   | \$    | 23,648                                      |
| Spring          | \$                    | 8.00          | \$     | 10.00          | 25.00%              | SCH   | 11602   | \$    | 23,204                                      |
| Summer I        | \$                    | 8.00          | \$     | 10.00          | 25.00%              | SCH   | 2490  | \$    | 4,980                                       |
| Summer II       |                       |               |        |                |                     |   |   |       |   |
| Total for Fi    | scal Year             |               |        |                |                     |   |   | \$    | 51,832                                      |
| Fiscal Year 2   | 2024                  |               |        |                |                     |   |   |       |   |
| Fall            | \$                    | 10.00         | \$     | 10.00          | 0.00%               | SCH   | 11824   | \$    | -   |
| Spring          | \$                    | 10.00         | \$     | 10.00          | 0.00%               | SCH   | 11602   | \$    | -   |
| Summer I        | \$                    | 10.00         | \$     | 10.00          | 0.00%               | SCH   | 2490  | \$    | -   |
| Summer II       |                       |               |        |                |                     |   |   |       |   |
|                 | scal Year             |               |        |                |                     |   |   | \$    |   |

#### 5 Expenditure Plan

(Indicate how your institution plans to apply the revenue change to your annual budget)

|  | Fiscal Year 2023 | Fiscal Year 2024 |
|--|------------------|------------------|
| Cost of Goods Sold                     |                  |                  |
| Salaries and Wages                     |                  |                  |
| Payroll Related Costs (e.g., Benefits) |                  |                  |
| Professional Fees and Services         |                  |                  |
| Travel                                 |                  |                  |
| Materials and Supplies                 | \$ 51,832        |                  |
| Communications and Utilities           |                  |                  |
| Repairs and Maintenance                |                  |                  |
| Rentals and Leases                     |                  |                  |
| Printing and Reproduction              |                  |                  |
| Debt Service or Interest Expense       |                  |                  |
| Scholarships                           |                  |                  |
| Other                                  |                  |                  |
| Other                                  |                  |                  |
| Total for Fiscal Year                  | \$ 51,832        | \$ -             |

#### 6 Student Election & Hearing

Fees: Date of Last Election (if required)

Outcome



# Sul Ross State University - Rio Grande College

Summary - Proposed Rates

|  |    |          |    | RATE    |    |         | UNIT      | CAP    |
|--|----|----------|----|---------|----|---------|-----------|--------|
|  | Fa | all 2021 | Fa | ll 2022 | Fa | ll 2023 |           |        |
|  |    |          |    |         |    |         |           |        |
| Statutory Tuition                          | \$ | 50.00    | \$ | 50.00   | \$ | 50.00   | SCH       |        |
| Designated Tuition - Undergraduate         | \$ | 111.27   | \$ | 111.27  | \$ | 111.27  | SCH       |        |
| Designated Tuition - Graduate              | \$ | 111.27   | \$ | 127.96  | \$ | 127.96  | SCH       |        |
| Board Authorized Tuition                   | \$ | 14.00    | \$ | 14.00   | \$ | 14.00   | SCH       |        |
| Institutional Services Fee - Undergraduate | \$ | 28.87    | \$ | 38.00   | \$ | 47.33   | SCH       |        |
| Institutional Services Fee - Graduate      | \$ | 28.87    | \$ | 43.70   | \$ | 54.43   | SCH       |        |
| Computer/Technology                        | \$ | 26.00    | \$ | -       | \$ | -       | SCH       |        |
| International Education                    | \$ | 1.00     | \$ | -       | \$ | -       | Headcount |        |
| Library                                    | \$ | 2.00     | \$ | -       | \$ | -       | SCH       |        |
| Student Service                            | \$ | 15.00    | \$ | 15.00   | \$ | 15.00   | SCH       | 10 SCH |
| Distance Learning Fee                      | \$ | 52.00    | \$ | 52.00   | \$ | 52.00   | SCH       |        |
| Board Authorized Tuition                   | \$ | 14.00    | \$ | 14.00   | \$ | 14.00   | SCH       |        |
|  |    |          |    |         |    |         |           |        |
| Labortory Fee                              | \$ | 8.00     | \$ | 10.00   | \$ | 10.00   | Lab       |        |

| 1 | Institution           |                        | Su                    | l Ross State U     | niversity - RGC                                 |   |       |   |
|---|-----------------------|------------------------|-----------------------|--------------------|---|---|-------|---|
| 2 | Type of Revenue       |                        | D                     | esignated Tuit     | ion - Graduate                                  |   |       |   |
|   | (Designated Tuition   | n, Student Service Fee | , Athletic Fee, Resid | ence Hall Rent, Me | al Plan, Laboratory Fee, etc.)                  |   |       |   |
| 3 | i                     | •                      | 0                     | 0                  | tion will provide fund<br>st more than undergr  | •   |       |   |
| 4 | Details               | (A)                    | (B)                   | (C)                | (D)   | (E)   |       | (F)   |
|   |                       | Current<br>Rate        | Proposed<br>Rate*     | %<br>Change        | Type of Revenue<br>Unit (SCH, Student,<br>etc.) | Number of Revenue<br>Units (SCH, Students,<br>etc.) | Propo | enue from<br>osed Change<br>B)-(A)) x Col E |
|   | Fiscal Year 2023      |                        |                       |                    |   |   |       |   |
|   | Fall                  | \$ 111.27              | \$ 127.96             | 15.00%             | SCH   | 564   | \$    | 9,413                                       |
|   | Spring                | \$ 111.27              | \$ 127.96             | 15.00%             | SCH   | 636   | \$    | 10,615                                      |
|   | Summer I<br>Summer II | \$ 111.27              | \$ 127.96             | 15.00%             | SCH   | 480   | \$    | 8,011                                       |
|   | Total for Fiscal Yea  | ır                     |                       |                    |   |   | \$    | 28,039                                      |
|   | Fiscal Year 2024      |                        |                       |                    |   |   |       |   |
|   | Fall                  | \$ 127.96              | \$ 127.96             | 0.00%              | SCH   | 564   | \$    | -   |
|   | Spring                | \$ 127.96              | \$ 127.96             | 0.00%              | SCH   | 636   | \$    | -   |
|   | Summer I              | \$ 127.96              | \$ 127.96             | 0.00%              | SCH   | 480   | \$    | -   |
|   | Summer II             |                        |                       |                    |   |   |       |   |
|   | Total for Fiscal Yea  | ır                     |                       |                    |   |   | \$    | -   |

#### 5 Expenditure Plan

(Indicate how your institution plans to apply the revenue change to your annual budget)

|   | Fiscal | Year 2023 | Fiscal Year 2024 |
|---|--------|-----------|------------------|
| Cost of Goods Sold                        |        |           |                  |
| Salaries and Wages                        | \$     | 20,013    |                  |
| Payroll Related Costs (e.g., Benefits)    | \$     | 7,005     |                  |
| Professional Fees and Services            | \$     | -         |                  |
| Travel                                    | \$     | 734       |                  |
| Materials and Supplies                    | \$     | 287       |                  |
| Communications and Utilities              |        |           |                  |
| Repairs and Maintenance                   |        |           |                  |
| Rentals and Leases                        |        |           |                  |
| Printing and Reproduction                 |        |           |                  |
| Debt Service or Interest Expense          |        |           |                  |
| Scholarships                              |        |           |                  |
| Other                                     |        |           |                  |
| Other                                     |        |           |                  |
| Total for Fiscal Year                     | \$     | 28,039    | <u>\$</u> -      |
| 6 Student Election & Hearing              |        |           |                  |
| Fees: Date of Last Election (if required) |        |           | Outcome          |

| 1 | Institution           |                        |                       | ul Ross State Un      | iversity BCC                                    |   | 1        |  |
|---|-----------------------|------------------------|-----------------------|-----------------------|---|---|----------|--|
| 1 |                       |                        | 3                     | ui Koss State Of      | iversity - KGC                                  |   | 1        |  |
| 2 | Type of Revenue       |                        |                       | Institutional S       | Services Fee                                    |   |          |  |
|   | (Designated Tuitio    | n, Student Service Fee | , Athletic Fee, Resid | lence Hall Rent, Meal | Plan, Laboratory Fee, etc.)                     |   |          |  |
| 3 | Justification         | The Institutional      | Sonvico Ego is        | created by comb       | ining the library, inter                        | rational adjugation                                 | 1        |  |
| 3 |                       |                        |                       |                       | GC campus shares libr                           |   |          |  |
|   |                       | <i>,</i> 1             | ,                     | 0,                    | plaint from the region:                         | ,   |          |  |
|   |                       |                        | 0                     | 0 1                   | 0   | es to make sure there                               |          |  |
|   |                       |                        | , ,                   |                       | eamlessly utilize resou                         |   |          |  |
|   |                       |                        |                       |                       | ,   | versity and provide an                              |          |  |
|   |                       | adequate suppor        | rt staff to supp      | ort student, facu     | lty, and staff.                                 | , ,   |          |  |
|   |                       |                        |                       |                       |   |   |          |  |
|   | L                     |                        |                       |                       |   |   | 1        |  |
|   |                       |                        |                       |                       |   |   |          |  |
| 4 | Details               | (A)                    | (B)                   | (C)                   | (D)   | (E)   |          | (F)  |
|   |                       | Current<br>Rate        | Proposed<br>Rate*     | % Change              | Type of Revenue<br>Unit (SCH, Student,<br>etc.) | Number of Revenue<br>Units (SCH, Students,<br>etc.) | Propo    | enue from<br>sed Change<br>B)-(A)) x Col E |
|   |                       |                        |                       | , e en ange           | ,   | ,   | ((       | / (. //                                    |
|   | Fiscal Year 2023      | ć 20.07                | ¢ 20.00               | 24 6294               | 6611  | 5.005   | <u>~</u> | 54.256                                     |
|   | Fall                  | \$ 28.87               | \$ 38.00              | 31.62%                | <u>SCH</u>                                      | 5625  | \$       | 51,356                                     |
|   | Spring<br>Summer I    | \$ 28.87               | \$ 38.00<br>\$ 38.00  | 31.62%                | SCH   | 5726  | \$<br>\$ | 52,278                                     |
|   | Summer I<br>Summer II | \$ 28.87               | \$ 38.00              | 31.62%                | SCH   | 2871  | Ş        | 26,212                                     |
|   | Summern               |                        |                       |                       |   |   |          |  |
|   | Total for Fiscal Yea  | r                      |                       |                       |   |   | \$       | 129,847                                    |
|   | Fiscal Year 2024      |                        |                       |                       |   |   |          |  |
|   | Fall                  | \$ 38.00               | \$ 47.33              | 24.56%                | SCH   | 5625  | \$       | 52,500                                     |
|   | Spring                | \$ 38.00               | \$ 47.33              | 24.56%                | SCH   | 5726  | \$       | 53,443                                     |
|   | Summer I              | \$ 38.00               | \$ 47.33              | 24.56%                | SCH   | 2871  | \$       | 26,796                                     |
|   | Summer II             |                        |                       |                       |   |   |          |  |
|   | Total for Fiscal Yea  | r                      |                       |                       |   |   | \$       | 132,739                                    |

#### 5 Expenditure Plan

(Indicate how your institution plans to apply the revenue change to your annual budget)

|   | Fiscal | Year 2023 | Fiscal | Year 2024 |
|---|--------|-----------|--------|-----------|
| Cost of Goods Sold                        |        |           |        |           |
| Salaries and Wages                        | \$     | 54,309    | \$     | 90,032    |
| Payroll Related Costs (e.g., Benefits)    | \$     | 19,008    | \$     | 31,511    |
| Professional Fees and Services            | \$     | -         | \$     | -         |
| Travel                                    | \$     | -         | \$     | -         |
| Materials and Supplies                    | \$     | 12,478    | \$     | 11,195    |
| Communications and Utilities              | \$     | -         |        |           |
| Repairs and Maintenance                   | \$     | 44,051    |        |           |
| Rentals and Leases                        |        |           |        |           |
| Printing and Reproduction                 |        |           |        |           |
| Debt Service or Interest Expense          |        |           |        |           |
| Scholarships                              |        |           |        |           |
| Other                                     |        |           |        |           |
| Other                                     |        |           |        |           |
| Total for Fiscal Year                     | \$     | 129,847   | \$     | 132,739   |
| C. Chudant Flation 9 Harving              |        |           |        |           |
| 6 Student Election & Hearing              |        |           | 0.1.   |           |
| Fees: Date of Last Election (if required) |        |           | Outco  | ome       |

| 1 Institution    | Sul Ross State University - RGC   |
|------------------|---|
| 2 Type of Revenu | e Institutional Services Fee - Graduate   |
| (Designated 1    | uition, Student Service Fee, Athletic Fee, Residence Hall Rent, Meal Plan, Laboratory Fee, etc.)  |
| 3 Justification  | The Institutional Service Fee is created by combining the library, international education, records, computer, and technology fees. The increase will support our library staff by making sure they are paid competitive wages and have an adequate staff to support our students in their studies. Other funds would go to resources for the library and the buildings. Having a world-class library facilities will be attractive to future students and make sure current students can succeed in the class room and graduate. Further, we want the library to be a hub on campus and for the communities we serve. The increase will also support IT infrastructure improvements for the university and provide an adequate support staff to support student, faculty, and staff. |

| 4 Details             | (A) |                 | (B) |                 | (C)         | (D)   | (E)   | (F)   |        |
|-----------------------|-----|-----------------|-----|-----------------|-------------|---|---|---|--------|
|                       |     | Current<br>Rate |     | oposed<br>Rate* | %<br>Change | Type of Revenue<br>Unit (SCH, Student,<br>etc.) | Number of Revenue<br>Units (SCH,<br>Students, etc.) | Revenue from<br>Proposed Change<br>Cols ((B)-(A)) x Col E |        |
| Fiscal Year 2023      |     |                 |     |                 |             |   |   |   |        |
| Fall                  | \$  | 28.87           | \$  | 43.70           | 51.37%      | SCH   | 564   | \$  | 8,364  |
| Spring                | \$  | 28.87           | \$  | 43.70           | 51.37%      | SCH   | 636   | \$  | 9,432  |
| Summer I              | \$  | 28.87           | \$  | 43.70           | 51.37%      | SCH   | 480   | \$  | 7,118  |
| Summer II             |     |                 |     |                 |             |   |   |   |        |
| Total for Fiscal Year |     |                 |     |                 |             |   |   | \$  | 24,914 |
| Fiscal Year 2024      |     |                 |     |                 |             |   |   |   |        |
| Fall                  | \$  | 43.70           | \$  | 54.43           | 24.56%      | SCH   | 564   | \$  | 6,054  |
| Spring                | \$  | 43.70           | \$  | 54.43           | 24.56%      | SCH   | 636   | \$  | 6,826  |
| Summer I              | \$  | 43.70           | \$  | 54.43           | 24.56%      | SCH   | 480   | \$  | 5,152  |
| Summer II             |     |                 |     |                 |             |   |   |   |        |
| Total for Fiscal Year |     |                 |     |                 |             |   |   | \$  | 18,032 |

#### 5 Expenditure Plan

4

(Indicate how your institution plans to apply the revenue change to your annual budget)

|  | Fiscal | Year 2023 | Fiscal Year 2024 |        |  |
|--|--------|-----------|------------------|--------|--|
| Cost of Goods Sold                     |        |           |                  |        |  |
| Salaries and Wages                     | \$     | 14,703    | \$               | 17,257 |  |
| Payroll Related Costs (e.g., Benefits) | \$     | -         | \$               | -      |  |
| Professional Fees and Services         | \$     | -         | \$               | -      |  |
| Travel                                 | \$     | -         | \$               | -      |  |
| Materials and Supplies                 | \$     | 4,901     | \$               | 775    |  |
| Communications and Utilities           | \$     | -         | \$               | -      |  |
| Repairs and Maintenance                | \$     | 5,311     | \$               | -      |  |
| Rentals and Leases                     |        |           |                  |        |  |
| Printing and Reproduction              |        |           |                  |        |  |
| Debt Service or Interest Expense       |        |           |                  |        |  |
| Scholarships                           |        |           |                  |        |  |
| Other                                  |        |           |                  |        |  |
| Other                                  |        |           |                  |        |  |
| Total for Fiscal Year                  | \$     | 24,914    | \$               | 18,032 |  |

#### 6 Student Election & Hearing

Fees: Date of Last Election (if required)

| 1 | Institution           |            |                 |            | Sı              | I Ross State U      | niversity - RGC                                 |   |   |        |
|---|-----------------------|------------|-----------------|------------|-----------------|---------------------|---|---|---|--------|
| 2 | Type of Revenue       |            |                 |            |                 | Laborate            | ory Fees  |   |   |        |
|   | (Designated Tuitio    | on, Studen | t Service Fee   | , Athle    | tic Fee, Resid  | ence Hall Rent, Mea | al Plan, Laboratory Fee, etc.)                  |   |   |        |
| 3 | Justification         | consum     |                 | ne nev     | w fee will      |                     | 18 years and does not<br>able materials necessa |   |   |        |
| 4 | Details               | tails (A)  |                 | ls (A) (B) |                 | (C)                 | (D)   | (E)   | (F)   |        |
|   |                       |            | Current<br>Rate |            | oposed<br>Rate* | %<br>Change         | Type of Revenue<br>Unit (SCH, Student,<br>etc.) | Number of Revenue<br>Units (SCH,<br>Students, etc.) | Revenue from<br>Proposed Change<br>Cols ((B)-(A)) x Col E |        |
|   | Fiscal Year 2023      |            |                 |            |                 |                     |   |   |   |        |
|   | Fall                  | \$         | 8.00            | \$         | 10.00           | 25.00%              | SCH   | 5625  | \$  | 11,250 |
|   | Spring                | \$         | 8.00            | \$         | 10.00           | 25.00%              | SCH   | 5726  | \$  | 11,452 |
|   | Summer I<br>Summer II | \$         | 8.00            | \$         | 10.00           | 25.00%              | SCH   | 2871  | \$  | 5,742  |
|   | Total for Fiscal Yea  | ar         |                 |            |                 |                     |   |   | \$  | 28,444 |
|   | Fiscal Year 2024      |            |                 |            |                 |                     |   |   |   |        |
|   | Fall                  | \$         | 10.00           | \$         | 10.00           | 0.00%               | SCH   | 5625  | \$  | -      |
|   | Spring                | \$         | 10.00           | \$         | 10.00           | 0.00%               | SCH   | 5726  | \$  | -      |
|   | Summer I<br>Summer II | \$         | 10.00           | \$         | 10.00           | 0.00%               | SCH   | 2871  | \$  | -      |
|   | Total for Fiscal Yea  | ar —       |                 |            |                 |                     |   |   | \$  | -      |

#### 5 Expenditure Plan

(Indicate how your institution plans to apply the revenue change to your annual budget)

|  | Fiscal Year 2023 | Fiscal Year 2024 |
|--|------------------|------------------|
| Cost of Goods Sold                     |                  |                  |
| Salaries and Wages                     |                  |                  |
| Payroll Related Costs (e.g., Benefits) |                  |                  |
| Professional Fees and Services         |                  |                  |
| Travel                                 |                  |                  |
| Materials and Supplies                 | \$ 28,444        |                  |
| Communications and Utilities           |                  |                  |
| Repairs and Maintenance                |                  |                  |
| Rentals and Leases                     |                  |                  |
| Printing and Reproduction              |                  |                  |
| Debt Service or Interest Expense       |                  |                  |
| Scholarships                           |                  |                  |
| Other                                  |                  |                  |
| Other                                  |                  |                  |
| Total for Fiscal Year                  | \$ 28,444        | \$               |

#### 6 Student Election & Hearing

Fees: Date of Last Election (if required)



# **Texas State University**

Summary - Proposed Rates

|   | ·         | RATE       |           | UNIT         | CAP     |
|---|-----------|------------|-----------|--------------|---------|
|   | Fall 2021 | Fall 2022  | Fall 2023 |              |         |
| Statutory Tuition                                       | \$ 50.00  | \$ 50.00   | \$ 50.00  | SCH          |         |
| Designated Tuition - Undergraduate                      | 257.36    | 6 269.01   | 281.01    | SCH          |         |
| Designated Tuition - Graduate                           | 257.36    | 6 269.01   | 281.01    | SCH          |         |
| Board Authorized Tuition Increment - Graduate           | 50.00     | 50.00      | 50.00     | SCH          |         |
| Institutional Services Fee                              | -         | 553.10     | 553.10    | SCH/Headcour | nt      |
| Student Success Fee                                     | 105.00    | ) -        | -         | Headcount    |         |
| Transportation (Bus) Fee                                | 95.00     | 95.00      | 95.00     | Headcount    |         |
| Computer/Technology                                     | 16.00     | ) -        | -         | SCH          |         |
| Environmental Service                                   | 1.00      | ) -        | -         | Headcount    |         |
| ID / One-Card   | 5.00      | ) -        | -         | Headcount    |         |
| Intercollegiate Athletics                               | 22.00     | 22.00      | 22.00     | SCH          |         |
| International Education                                 | 3.00      | ) -        | -         | Headcount    |         |
| Library   | 12.74     | - ۱        | -         | SCH          |         |
| Medical Center  | 53.00     | 53.00      | 53.00     | Headcount    |         |
| Publications  | 8.00      | ) -        | -         | Headcount    |         |
| Recreational Sports                                     | 94.00     | 94.00      | 94.00     | Headcount    |         |
| Student Center  | 100.00    | 100.00     | 100.00    | Headcount    |         |
| Student Service   | 10.00     | 10.00      | 10.00     | SCH          | 9 hours |
| Differential Undergraduate Designated Tuition (per SCH) |           |            |           |              |         |
| College of Engineering & Science                        | \$ 20.00  | \$ 20.60   | \$ 21.20  | SCH          |         |
| McCoy College of Business Administration                | \$ 20.00  | \$ 20.60   | \$ 21.20  | SCH          |         |
| College of Health Professions                           | \$-       | \$ 10.00   | \$ 20.00  | SCH          |         |
| Electronic Course Fee                                   | \$ 50.00  | ) \$ 50.00 | \$ 50.00  | SCH          |         |
| Off-Campus Course Fee                                   | \$ 30.00  | \$ 30.00   | \$ 30.00  | SCH          |         |
|   |           |            |           |              |         |

|   |  |                       | Req                    | uest for Tuitio     | n or Fee Change                                 |   |     |  |  |  |  |
|---|--|-----------------------|------------------------|---------------------|---|---|-----|--|--|--|--|
| 1 | Institution  |                       |                        | Texas State         | University                                      |   | ]   |  |  |  |  |
| 2 | Type of Revenue  |                       |                        | Designate           | d Tuition                                       |   |     |  |  |  |  |
|   | (Designated Tuition  | , Student Service Fee | , Athletic Fee, Reside | ence Hall Rent, Mea | l Plan, Laboratory Fee, etc.)                   |   |     |  |  |  |  |
| 3 | <b>3</b> Justification Texas State University continues to prioritize affordability and accessibility in proposing a nominal 2.95% increase to tuition and fees set against the backdrop of a 5.3% increase in the Consumer Price Index over the previous 12 months and a predicted 2.7% increase to the Higher Education Price Index as of August 31, 2021. |                       |                        |                     |   |   |     |  |  |  |  |
| 4 | Details  | (A)                   | (B)                    | (C)                 | (D)   | (E)   |     | (F)  |  |  |  |
|   |  | Current<br>Rate       | Proposed<br>Rate*      | %<br>Change         | Type of Revenue<br>Unit (SCH, Student,<br>etc.) | Number of Revenue<br>Units (SCH, Students,<br>etc.) | Pro | evenue from<br>posed Change<br>((B)-(A)) x Col E |  |  |  |
|   | Fiscal Year 2023   |                       |                        |                     |   |   |     |  |  |  |  |
|   | Fall   | \$ 257.36             | \$ 269.01              | 4.53%               | SCH   | 423,515   | \$  | 4,933,950  |  |  |  |
|   | Spring   | \$ 257.36             | \$ 269.01              | 4.53%               | SCH   | 388,356   | \$  | 4,524,347  |  |  |  |
|   | Summer I   | \$ 257.36             | \$ 269.01              | 4.53%               | SCH   | 71,221  | \$  | 829,725  |  |  |  |
|   | Summer II  |                       |                        |                     |   |   |     |  |  |  |  |
|   | Total for Fiscal Yea   | r                     |                        |                     |   |   | \$  | 10,288,022                                       |  |  |  |
|   | Fiscal Year 2024   |                       |                        |                     |   |   |     |  |  |  |  |
|   | Fall   | \$ 269.01             | \$ 281.01              | 4.46%               | SCH   | 423,515   | \$  | 5,082,180  |  |  |  |
|   | Spring   | \$ 269.01             | \$ 281.01              | 4.46%               | SCH   | 388,356   | \$  | 4,660,272  |  |  |  |
|   | Summer I   | \$ 269.01             | \$ 281.01              | 4.46%               | SCH   | 71,221  | \$  | 854,652  |  |  |  |
|   | Summer II  |                       |                        |                     |   |   |     |  |  |  |  |
|   | Total for Fiscal Yea   | r                     |                        |                     |   |   | \$  | 10,597,104                                       |  |  |  |

# Total for Fiscal Year

#### 5 Expenditure Plan

(Indicate how your institution plans to apply the revenue change to your annual budget)

|  | Fisc | al Year 2023 | Fiscal Year 2024 |            |  |
|--|------|--------------|------------------|------------|--|
| Cost of Goods Sold                     |      |              |                  |            |  |
| Salaries and Wages                     | \$   | 2,658,122    | \$               | 2,681,172  |  |
| Payroll Related Costs (e.g., Benefits) | \$   | 1,608,566    | \$               | 1,655,599  |  |
| Professional Fees and Services         |      |              |                  |            |  |
| Travel                                 |      |              |                  |            |  |
| Materials and Supplies                 | \$   | 255,000      | \$               | 344,965    |  |
| Communications and Utilities           |      |              |                  |            |  |
| Repairs and Maintenance                |      |              |                  |            |  |
| Rentals and Leases                     |      |              |                  |            |  |
| Printing and Reproduction              |      |              |                  |            |  |
| Debt Service or Interest Expense       |      |              |                  |            |  |
| Scholarships                           | \$   | 10,850,379   | \$               | 8,768,437  |  |
| Other <u>New Academic Programs</u>     | \$   | 1,323,922    | \$               | 1,138,054  |  |
| Other                                  |      |              |                  |            |  |
|  |      |              |                  |            |  |
| Total for Fiscal Year                  | \$   | 16,695,989   | \$               | 14,588,227 |  |
|  |      |              |                  |            |  |

#### 6 Student Election & Hearing

Fees: Date of Last Election (if required)

|   |                     |                            |             |          |               |                     |                               |   | -                      |         |  |  |
|---|---------------------|----------------------------|-------------|----------|---------------|---------------------|-------------------------------|---|------------------------|---------|--|--|
| 1 | Institution         |                            |             |          |               | Texas State         | University                    |   |                        |         |  |  |
| 2 | Type of Revenue     |                            | De          | signa    | ted Tuitio    | on - College of     | Health Professions D          | Differential                                  |                        |         |  |  |
|   | (Designated Tuitio  | n, Studen                  | Service Fee | , Athlet | ic Fee, Resid | ence Hall Rent, Mea | l Plan, Laboratory Fee, etc.) |   |                        |         |  |  |
|   |                     |                            |             |          |               |                     |                               |   | _                      |         |  |  |
| 3 | Justification       | Consist                    | ent with    | wides    | spread pra    | actices across ł    | nigher education, Tex         | as State University                           | 1                      |         |  |  |
|   |                     |                            |             |          |               |                     |                               | strably more expensive                        |                        |         |  |  |
|   |                     |                            |             |          |               | •                   |                               | used to maintain and                          |                        |         |  |  |
|   |                     | •                          |             |          |               |                     | •                             | ices and will ensure a                        |                        |         |  |  |
|   |                     |                            | 0           |          |               | ••                  | incements that allow          | Texas State to meet<br>he Health Professions. |                        |         |  |  |
|   |                     |                            |             |          |               |                     |                               |   |                        |         |  |  |
|   |                     |                            |             |          |               |                     |                               |   |                        |         |  |  |
|   |                     |                            |             |          |               |                     |                               |   |                        |         |  |  |
| 4 | Details             | etails (A) (B) (C) (D) (E) |             |          |               |                     |                               |   |                        | (F)     |  |  |
|   |                     |                            |             |          |               |                     | Type of Revenue               | Number of Revenue                             | Revenue from           |         |  |  |
|   |                     | С                          | urrent      |          | oposed        | %                   | Unit (SCH, Student,           | Units (SCH, Students,                         | Proposed Change        |         |  |  |
|   |                     |                            | Rate        | F        | Rate*         | Change              | etc.)                         | etc.)   | Cols ((B)-(A)) x Col E |         |  |  |
|   | Fiscal Year 2023    |                            |             |          |               |                     |                               |   |                        |         |  |  |
|   | Fall                | \$                         | -           | \$       | 10.00         | #DIV/0!             | SCH                           | 12,101  | \$                     | 121,010 |  |  |
|   | Spring              | \$                         | -           | \$       | 10.00         | #DIV/0!             | SCH                           | 15,498  | \$                     | 154,980 |  |  |
|   | Summer I            | \$                         | -           | \$       | 10.00         | #DIV/0!             | SCH                           | 5,014   | \$                     | 50,140  |  |  |
|   | Summer II           |                            |             |          |               |                     |                               |   |                        |         |  |  |
|   | Total for Fiscal Ye | ar                         |             |          |               |                     |                               |   | \$                     | 326,130 |  |  |
|   |                     |                            |             |          |               |                     |                               |   |                        |         |  |  |
|   | Fiscal Year 2024    |                            |             |          |               |                     |                               |   |                        |         |  |  |
|   | Fall                | \$                         | 10.00       | \$       | 20.00         | 100.00%             | SCH                           | 12,101  | \$                     | 121,010 |  |  |
|   | Spring              | \$                         | 10.00       | \$       | 20.00         | 100.00%             | SCH                           | 15,498  | \$                     | 154,980 |  |  |
|   | Summer I            | \$                         | 10.00       | \$       | 20.00         | 100.00%             | SCH                           | 5,014   | \$                     | 50,140  |  |  |
|   | Summer II           |                            |             |          |               |                     |                               |   |                        |         |  |  |
|   | Total for Fiscal Ye | ar                         |             |          |               |                     |                               |   | ¢                      | 326,130 |  |  |
|   |                     | u                          |             |          |               |                     |                               |   | ې<br>                  | 520,130 |  |  |

#### 5 Expenditure Plan

(Indicate how your institution plans to apply the revenue change to your annual budget)

|   | Fiscal   | Year 2023 | Fiscal   | Year 2024 |
|---|----------|-----------|----------|-----------|
| Cost of Goods Sold                        |          |           |          |           |
| Salaries and Wages                        | \$       | 326,130   | \$       | 326,130   |
| Payroll Related Costs (e.g., Benefits)    |          |           |          |           |
| Professional Fees and Services            |          |           |          |           |
| Travel                                    |          |           |          |           |
| Materials and Supplies                    |          |           |          |           |
| Communications and Utilities              |          |           |          |           |
| Repairs and Maintenance                   |          |           |          |           |
| Rentals and Leases                        |          |           |          |           |
| Printing and Reproduction                 |          |           |          |           |
| Debt Service or Interest Expense          |          |           |          |           |
| Scholarships                              |          |           |          |           |
| Other                                     |          |           |          |           |
| Other                                     |          |           |          |           |
| Total for Fiscal Year                     | ¢        | 326,130   | ¢        | 326,130   |
|   | <u> </u> | 520,150   | <u> </u> | 520,150   |
| learing                                   |          |           |          |           |
| Fees: Date of Last Election (if required) |          |           | Outco    | ome       |

# 6 Student Election & He

| 1  | Institution          |                 |                   | Texas State    | University                                      |   | ]   |  |  |  |  |
|--|----------------------|-----------------|-------------------|----------------|---|---|---|--|--|--|--|
| 2  | Type of Revenue      | Desi            | gnated Tuition    | - College of S | cience & Engineering                            | Differential  |   |  |  |  |  |
| -  |                      |                 | •                 |                | al Plan, Laboratory Fee, etc.)                  |   |   |  |  |  |  |
|  |                      | ,               | , ,               |                |   |   |   |  |  |  |  |
| 3 Justification Consistent with widespread practices across higher education, Texas State University charges a nominal differential tuition in programs that are demonstrably more expensive to provide than others. Texas State also continues to prioritze affordability and accessibility in proposing a nominal average 2.95% increase to this differential tuition set against the backdrop of a 5.3% increase in the Consumer Price Index over the previous 12 months and a predicted 2.7% increase to the Higher Education Price Index as of August 31, 2021. |                      |                 |                   |                |   |   |   |  |  |  |  |
| 4  | Details              | (A)             | (B)               | (C)            | (D)   | (E)   | (F)   |  |  |  |  |
|  |                      | Current<br>Rate | Proposed<br>Rate* | %<br>Change    | Type of Revenue<br>Unit (SCH, Student,<br>etc.) | Number of Revenue<br>Units (SCH, Students,<br>etc.) | Revenue from<br>Proposed Change<br>Cols ((B)-(A)) x Col E |  |  |  |  |
|  | Fiscal Year 2023     |                 |                   |                |   |   |   |  |  |  |  |
|  | Fall                 | \$ 20.00        | \$ 20.60          | 3.00%          | SCH   | 99,476  | \$ 59,686   |  |  |  |  |
|  | Spring               | \$ 20.00        | \$ 20.60          | 3.00%          | SCH   | 86,201  | \$ 51,721   |  |  |  |  |
|  | Summer I             | \$ 20.00        | \$ 20.60          | 3.00%          | SCH   | 14,566  | \$ 8,740  |  |  |  |  |
|  | Summer II            |                 |                   |                |   |   |   |  |  |  |  |
|  | Total for Fiscal Yea | r               |                   |                |   |   | \$ 120,146  |  |  |  |  |
|  | Fiscal Year 2024     |                 |                   |                |   |   |   |  |  |  |  |
|  | Fall                 | \$ 20.60        | \$ 21.20          | 2.91%          | SCH   | 99,476  | \$ 59,686   |  |  |  |  |
|  | Spring               | \$ 20.60        | \$ 21.20          | 2.91%          | SCH   | 86,201  | \$ 51,721   |  |  |  |  |
|  | Summer I             | \$ 20.60        | \$ 21.20          | 2.91%          | SCH   | 14,566  | \$ 8,740  |  |  |  |  |
|  | Summer II            |                 |                   |                |   |   |   |  |  |  |  |
|  | Total for Fiscal Yea | r               |                   |                |   |   | \$ 120,146  |  |  |  |  |

#### 5 Expenditure Plan

(Indicate how your institution plans to apply the revenue change to your annual budget)

|   | Fisca | l Year 2023 | Fiscal | Year 2024 |
|---|-------|-------------|--------|-----------|
| Cost of Goods Sold                        |       |             |        |           |
| Salaries and Wages                        | \$    | 120,146     | \$     | 120,146   |
| Payroll Related Costs (e.g., Benefits)    |       |             |        |           |
| Professional Fees and Services            |       |             |        |           |
| Travel                                    |       |             |        |           |
| Materials and Supplies                    |       |             |        |           |
| Communications and Utilities              |       |             |        |           |
| Repairs and Maintenance                   |       |             |        |           |
| Rentals and Leases                        |       |             |        |           |
| Printing and Reproduction                 |       |             |        |           |
| Debt Service or Interest Expense          |       |             |        |           |
| Scholarships                              |       |             |        |           |
| Other                                     |       |             |        |           |
| Other                                     |       |             |        |           |
| Total for Fiscal Year                     | ć     | 120,146     | ć      | 120,146   |
| Total for fiscal real                     |       | 120,140     | Ş      | 120,140   |
| earing                                    |       |             |        |           |
| Fees: Date of Last Election (if required) |       |             | Outco  | ome       |

# 6 Student Election & He

| 1 | Institution          |           |                |          |                 | Texas State         |                                |                          | ٦        |                |
|---|----------------------|-----------|----------------|----------|-----------------|---------------------|--------------------------------|--------------------------|----------|----------------|
| T |                      |           |                |          |                 | Texas Sidle         | University                     |                          | 1        |                |
| 2 | Type of Revenue      |           | Designat       | ed Tu    | ition - M       | Coy College of      | Business Administra            | tion Differential        |          |                |
|   | (Designated Tuitior  | n, Studen | t Service Fee  | e, Athle | tic Fee, Resic  | lence Hall Rent, Me | al Plan, Laboratory Fee, etc.) |                          |          |                |
|   | F                    |           |                |          |                 |                     |                                |                          | -        |                |
| 3 |                      |           |                |          | • •             |                     | igher education, Texa          |                          |          |                |
|   |                      | 0         |                |          |                 | 1 0                 |                                | rably more expensive     |          |                |
|   |                      | •         |                |          |                 |                     | nues to prioritize affo        | differential tuition set |          |                |
|   |                      |           |                |          | U               | 0                   |                                | x over the previous 12   | ,        |                |
|   |                      | •         |                | •        |                 |                     | Higher Education Price         |                          |          |                |
|   |                      | 31, 202   | •              | euici    | eu 2.770 II     |                     |                                | e muex as of August      |          |                |
|   |                      | 51, 202   |                |          |                 |                     |                                |                          |          |                |
|   | L                    |           |                |          |                 |                     |                                |                          | 1        |                |
|   |                      |           |                |          |                 |                     |                                |                          |          |                |
| 4 | Details              |           | (A)            |          | (B)             | (C)                 | (D)                            | (E)                      |          | (F)            |
|   |                      |           |                | 0        |                 | 0/                  | Type of Revenue                | Number of Revenue        |          | enue from      |
|   |                      | -         | urrent<br>Rate |          | oposed<br>Rate* | %<br>Chanao         |                                |                          |          | sed Change     |
|   |                      |           | Rale           | r        | ale.            | change              | etc.)                          | etc.)                    | COIS ((B | )-(A)) x Col E |
|   | Fiscal Year 2023     |           |                |          |                 |                     |                                |                          |          |                |
|   | Fall                 | \$        | 20.00          | \$       | 20.60           | 3.00%               | SCH                            | 48,323                   | \$       | 28,994         |
|   | Spring               | \$        | 20.00          | \$       | 20.60           | 3.00%               | SCH                            | 50,463                   | \$       | 30,278         |
|   | Summer I             | \$        | 20.00          | \$       | 20.60           | 3.00%               | SCH                            | 11,270                   | \$       | 6,762          |
|   | Summer II            |           |                |          |                 |                     |                                |                          |          |                |
|   | Total for Fiscal Yea | r         |                |          |                 |                     |                                |                          | \$       | 66,034         |
|   |                      |           |                |          |                 |                     |                                |                          | _        |                |
|   | Fiscal Year 2024     |           |                |          |                 |                     |                                |                          |          |                |
|   | Fall                 | \$        | 20.60          | \$       | 21.20           | 2.91%               | SCH                            | 48,323                   | \$       | 28,994         |
|   | Spring               | \$        | 20.60          | \$       | 21.20           | 2.91%               | SCH                            | 50,463                   | \$       | 30,278         |
|   | Summer I             | \$        | 20.60          | \$       | 21.20           | 2.91%               | SCH                            | 11,270                   | \$       | 6,762          |
|   | Summer II            |           |                |          |                 |                     |                                |                          |          |                |
|   | Total for Fiscal Yea | r         |                |          |                 |                     |                                |                          | \$       | 66,034         |
|   |                      |           |                |          |                 |                     |                                |                          | Ŧ        |                |

#### 5 Expenditure Plan

(Indicate how your institution plans to apply the revenue change to your annual budget)

|   | Fiscal | Year 2023 | Fiscal | Year 2024 |
|---|--------|-----------|--------|-----------|
| Cost of Goods Sold                        |        |           |        |           |
| Salaries and Wages                        | \$     | 66,034    | \$     | 66,034    |
| Payroll Related Costs (e.g., Benefits)    |        |           |        |           |
| Professional Fees and Services            |        |           |        |           |
| Travel                                    |        |           |        |           |
| Materials and Supplies                    |        |           |        |           |
| Communications and Utilities              |        |           |        |           |
| Repairs and Maintenance                   |        |           |        |           |
| Rentals and Leases                        |        |           |        |           |
| Printing and Reproduction                 |        |           |        |           |
| Debt Service or Interest Expense          |        |           |        |           |
| Scholarships                              |        |           |        |           |
| Other                                     |        |           |        |           |
| Other                                     |        |           |        |           |
|   |        |           |        |           |
| Total for Fiscal Year                     | Ş      | 66,034    | Ş      | 66,034    |
| earing                                    |        |           |        |           |
| Fees: Date of Last Election (if required) |        |           | Outco  | me        |
|   | -      |           |        |           |

# 6 Student Election & He

| Institution      |                            |                        | Texas State         | University                     |                      |                     |
|------------------|----------------------------|------------------------|---------------------|--------------------------------|----------------------|---------------------|
|                  |                            |                        | 1                   | 6                              |                      |                     |
| Type of Revenue  |                            |                        |                     | Services Fee                   |                      |                     |
| (Designated Ti   | lition, Student Service Fe | e, Athletic Fee, Resid | lence Hall Rent, Me | al Plan, Laboratory Fee, etc.) |                      |                     |
| Justification    | Texas State Linix          | versity continue       | s to evaluate i     | nitiatives and program         | s to support student | 1                   |
| Justification    |                            |                        |                     | posed to incorporate s         |                      |                     |
|                  |                            |                        |                     | ervice, library, environ       | •                    |                     |
|                  |                            | •                      |                     | on fees). This fee repr        |                      |                     |
|                  |                            |                        | •                   | as the existing fees th        |                      |                     |
|                  |                            |                        | same amount         |                                |                      |                     |
|                  |                            |                        |                     |                                |                      |                     |
|                  |                            |                        |                     |                                |                      | 1                   |
|                  |                            |                        |                     |                                |                      |                     |
| Details          | (A)                        | (B)                    | (C)                 | (D)                            | (E)                  | (F)                 |
|                  |                            |                        |                     | Type of Revenue                | Number of Revenue    | Revenue from        |
|                  | Current                    | Proposed               | %                   | Unit (SCH, Student,            | Units (SCH,          | Proposed Chang      |
|                  | Rate                       | Rate*                  | Change              | etc.)                          | Students, etc.)      | Cols ((B)-(A)) x Co |
| Fiscal Year 2023 |                            |                        |                     |                                |                      |                     |
| Fall             | \$-                        | \$ 122.00              | #DIV/0!             | Semester                       |                      | \$ .                |
| Spring           | \$ -                       | \$ 122.00              | #DIV/0!             | Semester                       |                      | \$ .                |
| Summer I         | \$ -                       | \$ 122.00              | #DIV/0!             | Semester                       |                      | \$ .                |
| Summer II        |                            |                        |                     |                                |                      | -                   |
| Fall             | \$ -                       | \$ 28.74               | #DIV/0!             | SCH                            |                      | \$ .                |
| Spring           | \$-                        | \$ 28.74               | #DIV/0!             | SCH                            |                      | \$                  |
| Summer I         | \$ -                       | \$ 28.74               | #DIV/0!             | SCH                            |                      | \$.                 |
| Summer II        |                            |                        |                     |                                |                      |                     |
| Total for Fiscal | Voor                       |                        |                     |                                |                      | \$                  |
|                  | ieai                       |                        |                     |                                |                      | · ب                 |
| Fiscal Year 2024 |                            |                        |                     |                                |                      |                     |
| Fall             | \$ 122.00                  | \$ 122.00              | 0.00%               | Semester                       |                      | \$.                 |
| Spring           | \$ 122.00                  | \$ 122.00              | 0.00%               | Semester                       |                      | \$ .                |
| Summer I         | \$ 122.00                  | \$ 122.00              | 0.00%               | Semester                       |                      | \$ .                |
| Summer II        |                            |                        |                     |                                |                      |                     |
| Fall             | \$ 28.74                   | \$ 28.74               | 0.00%               | SCH                            |                      | \$ .                |
| Spring           | \$ 28.74                   | \$ 28.74               | 0.00%               | SCH                            |                      | \$                  |
| Summer I         | \$ 28.74                   | \$ 28.74               | 0.00%               | SCH                            |                      | \$ .                |
| Summer II        |                            |                        |                     |                                |                      |                     |
|                  |                            |                        |                     |                                |                      |                     |
|                  |                            |                        |                     |                                |                      |                     |

#### 5 Expenditure Plan

(Indicate how your institution plans to apply the revenue change to your annual budget)

|   |   | Fiscal Year 2023 | Fiscal Year 2024 |
|---|---|------------------|------------------|
|   | Cost of Goods Sold                        |                  |                  |
|   | Salaries and Wages                        |                  |                  |
|   | Payroll Related Costs (e.g., Benefits)    |                  |                  |
|   | Professional Fees and Services            |                  |                  |
|   | Travel                                    |                  |                  |
|   | Materials and Supplies                    |                  |                  |
|   | Communications and Utilities              |                  |                  |
|   | Repairs and Maintenance                   |                  |                  |
|   | Rentals and Leases                        |                  |                  |
|   | Printing and Reproduction                 |                  |                  |
|   | Debt Service or Interest Expense          |                  |                  |
|   | Scholarships                              |                  |                  |
|   | Other                                     |                  |                  |
|   | Other                                     |                  |                  |
|   |   |                  |                  |
|   | Total for Fiscal Year                     | <u>\$</u> -      | <u>\$</u> -      |
| c | Chudent Flortion 9 Manua                  |                  |                  |
| b | Student Election & Hearing                |                  | 0.1              |
|   | Fees: Date of Last Election (if required) |                  | Outcome          |
|   |   | 140              |                  |
|   |   | 140              |                  |

# Lamar State Colleges Summary - Proposed Non-Mandatory Rates

| Lamar Institute of Technology    |          |               |    |               |    |         |               |  |  |  |
|----------------------------------|----------|---------------|----|---------------|----|---------|---------------|--|--|--|
|                                  | RATE     |               |    |               |    |         |               |  |  |  |
|                                  | Fa       | ll 2021       | Fa | ll 2022       | Fa | ll 2023 |               |  |  |  |
| Distance Learning Fee<br>Lab Fee | \$<br>\$ | 20.00<br>3.00 | •  | 20.00<br>3.00 | •  |         | SCH<br>Course |  |  |  |

| Lamar State College Orange |    |         |           |       |    |         |          |  |  |  |  |  |  |
|----------------------------|----|---------|-----------|-------|----|---------|----------|--|--|--|--|--|--|
|                            |    |         | UNIT      |       |    |         |          |  |  |  |  |  |  |
|                            | Fa | ll 2021 | Fall 2022 |       | Fa | ll 2023 |          |  |  |  |  |  |  |
|                            |    |         |           |       |    |         |          |  |  |  |  |  |  |
| Distance Learning Fee      | \$ | 50.00   | \$        | 50.00 | \$ | 50.00   | Course   |  |  |  |  |  |  |
| Lab Fee 1-3 semester hours | \$ | 4.00    | \$        | 15.00 | \$ | 15.00   | Course   |  |  |  |  |  |  |
| Lab Fee 4 or more semester | \$ | 8.00    | \$        | 15.00 | \$ | 15.00   | Course   |  |  |  |  |  |  |
| Science Lab Fee            | \$ | 10.00   | \$        | 15.00 | \$ | 15.00   | Course   |  |  |  |  |  |  |
| Nursing Lab Fee            | \$ | 30.00   | \$        | -     | \$ | -       | Course   |  |  |  |  |  |  |
| Nursing and Allied Health  |    |         |           |       |    |         |          |  |  |  |  |  |  |
| Program Fee                | \$ | -       | \$        | 60.00 | \$ | 60.00   | Semester |  |  |  |  |  |  |

Spring 2021, Lab Fees charges were \$4 for 1-3 semester hours; \$8 for 4 or more semester

| Lama                       |    |         |      |         |    |         |          |
|----------------------------|----|---------|------|---------|----|---------|----------|
|                            |    |         | UNIT |         |    |         |          |
|                            | Fa | ll 2021 | Fa   | ll 2022 | Fa | ll 2023 |          |
|                            |    |         |      |         |    |         |          |
| Distance Learning Fee      | \$ | 50.00   | \$   | 50.00   | \$ | 50.00   | Course   |
| Lab Fee 1-3 semester hours | \$ | 2.00    | \$   | 10.00   | \$ | 10.00   | Course   |
| Lab Fee 4 or more semester | \$ | 4.00    | \$   | 10.00   | \$ | -       | Course   |
| Nursing and Allied Health  |    |         |      |         |    |         |          |
| Program Fee                | \$ | -       | \$   | 60.00   | \$ | 60.00   | Semester |

| 1 | Institution     |  |   | Lamar State Co  | ollege Orange   |  |   |  |  |  |  |  |
|---|-----------------|--|---|---|---|--|---|--|--|--|--|--|
| 2 | Type of Revenue | e Laboratory Fees uition, Student Service Fee, Athletic Fee, Residence Hall Rent, Meal Plan, Laboratory Fee, etc.) |   |   |   |  |   |  |  |  |  |  |
| 3 | Justification   | charges for the p<br>fee revenue was<br>\$10 for Science<br>and Liberal Arts                                       | period beginni<br>\$ \$4 for 1-3 set<br>Labs. The Colle<br>Labs have not<br>hnical labs, ar | ing Summer 20<br>mester hours a<br>ege added a \$1<br>changed since | ratification for the ch<br>21. Before Summer 20<br>nd \$8 for 4 or more se<br>0 Science Lab Fee in Fa<br>before 1997. Consum<br>is far exceed the reven | 21, the College's lab<br>mester hours and<br>all 2006. Business<br>able supplies for all |   |  |  |  |  |  |
| 4 | Details         | (A)  | (B)   | (C)   | (D)   | (E)  | ( |  |  |  |  |  |

|                  |   | Current<br>Rate |       |    |       | %<br>Chan | ge |   | Type of Revenue<br>Unit (SCH, Student,<br>etc.) |  | Number of Revenue<br>Units (SCH,<br>Students, etc.) |   | Revenue from<br>Proposed Change<br>Cols ((B)-(A)) x Col E |    | e   |    |
|------------------|---|-----------------|-------|----|-------|-----------|----|---|---|--|---|---|---|----|-----|----|
| Fiscal Year 2022 |   |                 |       |    |       |           |    |   |   |  |   |   |   |    |     |    |
| Fall             | * | \$              | 4.00  | \$ | 15.00 | 275.0     | 0% |   | Student   |  |   | 6 | 62  | \$ | 7,2 | 82 |
| Spring           | * | \$              | 4.00  | \$ | 15.00 | 275.0     | 0% |   | Student   |  |   | 6 | 30  | \$ | 6,9 | 30 |
| Summer           | * | \$              | 4.00  | \$ | 15.00 | 275.0     | 0% |   | Student   |  |   | 5 | 14  | \$ | 5,6 | 54 |
| Fiscal Year 2022 |   |                 |       |    |       |           |    |   |   |  |   |   |   |    |     |    |
| Fall             | * | \$              | 8.00  | \$ | 15.00 | 87.5      | 0% |   | Student   |  |   | 3 | 10  | \$ | 2,1 | 70 |
| Spring           | * | \$              | 8.00  | \$ | 15.00 | 87.5      | 0% |   | Student   |  |   | 2 | 84  | \$ | 1,9 | 88 |
| Summer           | * | \$              | 8.00  | \$ | 15.00 | 87.5      | 0% |   | Student   |  |   | 1 | 51  | \$ | 1,0 | 57 |
| Fiscal Year 2022 |   |                 |       |    |       |           |    |   |   |  |   |   |   |    |     |    |
| Fall             | * | \$              | 10.00 | \$ | 15.00 | 50.0      | 0% |   | Student   |  |   | 4 | 37  | \$ | 2,1 | 85 |
| Spring           | * | \$              | 10.00 | \$ | 15.00 | 50.0      | 0% | _ | Student   |  |   | 4 | 05  | \$ | 2,0 | 25 |
| Summer           | * | \$              | 10.00 | \$ | 15.00 | 50.0      | 0% | _ | Student   |  |   | 2 | 47  | \$ | 1,2 | 35 |
|                  |   |                 |       |    |       |           |    |   |   |  |   |   |   |    |     |    |

| Total for Fiscal Yea | r  |                 |    |       |       |         |       | \$              | 30,526      |   |   |       |  |
|----------------------|----|-----------------|----|-------|-------|---------|-------|-----------------|-------------|---|---|-------|--|
|                      |    | Current<br>Rate |    |       |       |         |       | oposed<br>Rate* | %<br>Change | Type of Revenue<br>Unit (SCH, Student,<br>etc.) | Number of Revenue<br>Units (SCH,<br>Students, etc.) | Propo | eenue from<br>osed Change<br>B)-(A)) x Col E |
| Fiscal Year 2023     |    |                 |    |       |       |         |       |                 |             |   |   |       |  |
| Fall                 | \$ | 15.00           | \$ | 15.00 | 0.00% | Student | 1,409 | \$              | -           |   |   |       |  |
| Spring               | \$ | 15.00           | \$ | 15.00 | 0.00% | Student | 1,319 | \$              | -           |   |   |       |  |
| Summer I             | \$ | 15.00           | \$ | 15.00 | 0.00% | Student | 912   | \$              | -           |   |   |       |  |

| Total for Fiscal Year |             |             |       |         |       | \$<br>- |
|-----------------------|-------------|-------------|-------|---------|-------|---------|
| Fiscal Year 2024      |             |             |       |         |       |         |
| Fall                  | \$<br>15.00 | \$<br>15.00 | 0.00% | Student | 1,409 | \$<br>- |
| Spring                | \$<br>15.00 | \$<br>15.00 | 0.00% | Student | 1,319 | \$<br>- |
| Summer I              | \$<br>15.00 | \$<br>15.00 | 0.00% | Student | 912   | \$<br>- |

| Total for Fiscal Year |
|-----------------------|
|-----------------------|

#### 5 Expenditure Plan

(Indicate how your institution plans to apply the revenue change to your annual budget)

|   | Fiscal Year 2022 | Fiscal Year 2023 | Fiscal Year 2024 |
|---|------------------|------------------|------------------|
| Cost of Goods Sold  |                  |                  |                  |
| Salaries and Wages  |                  |                  |                  |
| Payroll Related Costs (e.g., Benefits)                                    |                  |                  |                  |
| Professional Fees and Services  |                  |                  |                  |
| Travel  |                  |                  |                  |
| Materials and Supplies  | \$ 30,526        |                  |                  |
| Communications and Utilities  |                  |                  |                  |
| Repairs and Maintenance   |                  |                  |                  |
| Rentals and Leases  |                  |                  |                  |
| Printing and Reproduction   |                  |                  |                  |
| Debt Service or Interest Expense  |                  |                  |                  |
| Scholarships  |                  |                  |                  |
| Other   |                  |                  |                  |
| Other   |                  |                  |                  |
| Total for Fiscal Year   | \$ 30,526        | \$ -             | <u>\$</u>        |
| 6 Student Election & Hearing<br>Fees: Date of Last Election (if required) |                  | Outcome          | (For / Against)  |

\$ -

| 1 | Institution                           |   |   | Lamar State Co   | ollege Orange  |  |
|---|---------------------------------------|---|---|--|--|--|
| 2 | Type of Revenue<br>(Designated Tuitio | on, Student Service Fee,  | Athletic Fee, Resid   |  | <b>Ory Fees</b><br>I Plan, Laboratory Fee, etc.)   |  |
| 3 | Justification                         | structure for the<br>fee revenue was<br>\$10 for Science I<br>Liberal Arts Labs | period beginn<br>\$4 for 1-3 ser<br>.abs. The Colle<br>have not chai<br>hnical labs, an | ning Summer 20<br>mester hours ar<br>ege added a \$10<br>nged since befo | ratification for the chi<br>J21. Before Summer 2<br>Id \$8 for 4 or more sei<br>D Science Lab Fee in Fa<br>re 1997. Consumable<br>s far exceed the reven | 021, the College's lab<br>mester hours and<br>ill 2006. Business and<br>supplies for all |
| 4 | Details                               | (A)   | (B)   | (C)  | (D)  | (E)  |

| 4 | Details          |   | (A)            | (B)             | (C)         | (D)   | (E                               | )         |       | (F)  |
|---|------------------|---|----------------|-----------------|-------------|---|----------------------------------|-----------|-------|--|
|   |                  |   | urrent<br>Rate | oposed<br>late* | %<br>Change | Type of Revenue<br>Unit (SCH, Student,<br>etc.) | Number of<br>Units (SCH,<br>etc. | Students, | Propo | enue from<br>sed Change<br>()-(A)) x Col E |
|   | Fiscal Year 2022 |   |                |                 |             |   |                                  |           |       |  |
|   | Fall             | * | \$<br>4.00     | \$<br>15.00     | 275.00%     | Student   |                                  | 33        | \$    | 363  |
|   | Spring           | * | \$<br>4.00     | \$<br>15.00     | 275.00%     | Student   |                                  | 13        | \$    | 143  |
|   | Summer           | * | \$<br>4.00     | \$<br>15.00     | 275.00%     | Student   |                                  | -         | \$    | -  |
|   | Fiscal Year 2022 |   |                |                 |             |   |                                  |           |       |  |
|   | Fall             | * | \$<br>10.00    | \$<br>15.00     | 50.00%      | Student   |                                  | 437       | \$    | 2,185                                      |
|   | Spring           | * | \$<br>10.00    | \$<br>15.00     | 50.00%      | Student   |                                  | 405       | \$    | 2,025                                      |
|   | Summer           | * | \$<br>10.00    | \$<br>15.00     | 50.00%      | Student   |                                  | 247       | \$    | 1,235                                      |

The calculation above excludes all Nursing and Allied Health labs. The \$8 lab fee was charged only to Nursing and Allied Health Labs. The information for those labs will be presented with the request to eliminate Nursing and Allied Health Labs fees and replace with a Nursing and Allied Health Program Fee.

| Total for Fiscal Year | urrent<br>Rate | oposed<br>Rate* | %<br>Change | Type of Revenue<br>Unit (SCH, Student,<br>etc.) | Number of Revenue<br>Units (SCH, Students,<br>etc.) | Propo | 5,951<br>enue from<br>sed Change<br>R)-(A)) x Col E |
|-----------------------|----------------|-----------------|-------------|---|---|-------|---|
| Fiscal Year 2023      |                |                 |             |   |   |       |   |
| Fall                  | \$<br>15.00    | \$<br>15.00     | 0.00%       | Student   | 1,621   | \$    | -   |
| Spring                | \$<br>15.00    | \$<br>15.00     | 0.00%       | Student   | 1,281   | \$    | -   |
| Summer I              | \$<br>15.00    | \$<br>15.00     | 0.00%       | Student   | 92  | \$    | -   |

| Total for Fiscal Year |             |             |       |     |       | \$<br>- |
|-----------------------|-------------|-------------|-------|-----|-------|---------|
| Fiscal Year 2024      |             |             |       |     |       |         |
| Fall                  | \$<br>15.00 | \$<br>15.00 | 0.00% | SCH | 1,621 | \$<br>- |
| Spring                | \$<br>15.00 | \$<br>15.00 | 0.00% | SCH | 1,281 | \$<br>- |
| Summer I              | \$<br>15.00 | \$<br>15.00 | 0.00% | SCH | 92    | \$      |
|                       |             |             |       |     |       |         |

Total for Fiscal Year

Total for Fiscal Year

#### 5 Expenditure Plan

(Indicate how your institution plans to apply the revenue change to your annual budget)

|   | Fiscal Y | ear 2022 | Fiscal Year 2023 | Fiscal Year 2024 |
|---|----------|----------|------------------|------------------|
| Cost of Goods Sold                        |          |          |                  |                  |
| Salaries and Wages                        |          |          |                  |                  |
| Payroll Related Costs (e.g., Benefits)    |          |          |                  |                  |
| Professional Fees and Services            |          |          |                  |                  |
| Travel                                    |          |          |                  |                  |
| Materials and Supplies                    | \$       | 5,951    |                  |                  |
| Communications and Utilities              |          |          |                  |                  |
| Repairs and Maintenance                   |          |          |                  |                  |
| Rentals and Leases                        |          |          |                  |                  |
| Printing and Reproduction                 |          |          |                  |                  |
| Debt Service or Interest Expense          |          |          |                  |                  |
| Scholarships                              |          |          |                  |                  |
| Other                                     |          |          |                  |                  |
| Other                                     |          |          |                  |                  |
| Total for Fiscal Year                     | \$       | 5,951    | \$ -             | \$ -             |
| 6 Student Election & Hearing              |          |          |                  |                  |
| Fees: Date of Last Election (if required) |          |          | Outcome          |                  |
|   |          |          |                  | (For / Against)  |

\$

| 1 | Institution                     |         |          |              |           | La              | amar State Col      | lege Port Arthur   |   | ]        |   |
|---|---------------------------------|---------|----------|--------------|-----------|-----------------|---------------------|--|---|----------|---|
| 2 | Type of Revenue                 |         |          |              |           | Nurs            | sing and Allied     | Health Program Fee   |   |          |   |
|   | (Designated Tuit                | ion, St | udent S  | ervice Fee   | e, Athlet | ic Fee, Reside  | ence Hall Rent, Mea | l Plan, Laboratory Fee, etc.)  |   |          |   |
| 3 | Justification                   | de      | velopi   | ment a       | nd to     | cover the       | cost of consun      | rce of revenue to suppo<br>nable supplies, material<br>I with a per semester p | ls and equipment. All                               | ]        |   |
|   |                                 |         |          |              |           |                 |                     |  |   |          |   |
| 4 | Details                         |         | (        | (A)          |           | (B)             | (C)                 | (D)  | (E)   |          | (F)   |
|   |                                 |         |          | rrent<br>ate |           | oposed<br>Rate* | %<br>Change         | Type of Revenue Unit<br>(SCH, Student, etc.)                                   | Number of Revenue<br>Units (SCH, Students,<br>etc.) | Propo    | enue from<br>osed Change<br>B)-(A)) x Col E |
|   |                                 |         |          |              |           |                 | -                   |  | -   |          |   |
|   | Fiscal Year 2023                |         |          |              |           |                 | -                   |  |   |          |   |
|   | <b>Fiscal Year 2023</b><br>Fall | *       | \$       | -            | \$        | 60.00           | 100.00%             | Student  | 273   | \$       | 16,380                                      |
|   |                                 | *       | \$<br>\$ | -            | \$<br>\$  | 60.00<br>60.00  | 100.00%             | Student Student  | 273   | \$<br>\$ | 16,380<br>16,200                            |

\*For FY21, Nursing and Allied Health Lab Fees generated \$23,143 in revenue to help cover the cost associated with the consumable supplies for Nursing, Dental Assisting, Emergency Medical Services, and Pharmacy Technology. The labs associated with the course majors will be replaced with a per semester program fee.

| Total for Fiscal Year |             |             |       |         |     | \$<br>46,020 |
|-----------------------|-------------|-------------|-------|---------|-----|--------------|
| Fiscal Year 2024      |             |             |       |         |     |              |
| Fall                  | \$<br>60.00 | \$<br>60.00 | 0.00% | Student | 273 | \$<br>-      |
| Spring                | \$<br>60.00 | \$<br>60.00 | 0.00% | Student | 270 | \$<br>-      |
| Summer I              | \$<br>60.00 | \$<br>60.00 | 0.00% | Student | 224 | \$<br>-      |
|                       | <br>        |             |       |         |     |              |
| Total for Fiscal Year |             |             |       |         |     | \$<br>-      |

#### 5 Expenditure Plan

(Indicate how your institution plans to apply the revenue change to your annual budget)

|                              |                           | Fiscal Ye | ear 2023 | Fiscal Year 2024 |
|------------------------------|---------------------------|-----------|----------|------------------|
| Cost of Goods S              | old                       |           |          |                  |
| Salaries and Wa              | iges                      |           |          |                  |
| Payroll Related              | Costs (e.g., Benefits)    |           |          |                  |
| Professional Fe              | es and Services           |           |          |                  |
| Travel                       |                           |           |          |                  |
| Materials and S              | upplies                   | \$        | 40,000   |                  |
| Communication                | s and Utilities           |           |          |                  |
| Repairs and Ma               | intenance                 |           |          |                  |
| Rentals and Lea              | ses                       |           |          |                  |
| Printing and Re              | production                |           |          |                  |
| Debt Service or              | Interest Expense          |           |          |                  |
| Scholarships                 |                           |           |          |                  |
| Other L                      | ab Equipment              | \$        | 6,020    |                  |
| Other                        |                           |           |          |                  |
| Total                        | for Fiscal Year           | \$        | 46,020   | <u>\$</u> -      |
| 6 Student Election & Hearing |                           |           |          |                  |
| Fees: Date of La             | st Election (if required) |           |          | Outcome          |

#### Texas State University System **Request for Tuition or Fee Change**

| 1 | Institution                            |  |                         |                   | ]                      |                   |  |  |          |  |  |  |
|---|--|--|-------------------------|-------------------|------------------------|-------------------|--|--|----------|--|--|--|
| 2 | Type of Revenue<br>(Designated Tuition | e of Revenue Laboratory Fees (Designated Tuition, Student Service Fee, Athletic Fee, Residence Hall Rent, Meal Plan, Laboratory Fee, etc.) |                         |                   |                        |                   |  |  |          |  |  |  |
| 3 |  | 199<br>exce  | 7. Consum<br>ed the rev | able su<br>enue g | pplies for<br>enerated | all science labs  | n increase to Laborat<br>, technical labs, and<br>fee structure. Curren<br>semester hours. |  | •        |  |  |  |
| 4 | Details                                |  | (A)                     |                   | (B)                    | (C)               | (D)  | (E)  |          | (F)  |  |  |
|   |  |  | Current<br>Rate         |                   | oposed<br>Rate*        | %<br>Change       | Type of Revenue<br>Unit (SCH, Student,<br>etc.)  | Number of Revenue<br>Units (SCH, Students,<br>etc.)                        | Propo    | enue from<br>sed Change<br>8)-(A)) x Col E |  |  |
|   | Fiscal Year 2023                       |  |                         |                   |                        |                   |  |  |          |  |  |  |
|   | Fall                                   | *  | \$ 4.00                 | \$                | 10.00                  | 150.00%           | Student  | 1,621  | \$       | 9,726                                      |  |  |
|   | Spring                                 | *  | \$ 4.00                 | \$                | 10.00                  | 150.00%           | Student  | 1,281  | \$       | 7,686                                      |  |  |
|   | Summer                                 | * _  | \$ 4.00                 | \$                | 10.00                  | 150.00%           | Student  | 92   | \$       | 552  |  |  |
|   | calculation column                     | . The<br>req   | calculatio              | n abov            | e exclude              | es all Nursing an | d Allied Health labs.  | e included in the \$4 cu<br>The information for t<br>ce with a Nursing and | hose lab | s will be                                  |  |  |
|   | Fiscal Year 2024                       |  |                         |                   |                        |                   |  |  |          |  |  |  |
|   | Fall                                   |  | \$ 10.00                | \$                | 10.00                  | 0.00%             | Student  | 1,621  | \$       | -  |  |  |
|   | Spring                                 | -  | \$ 10.00                | \$                | 10.00                  | 0.00%             | Student  | 1,281  | \$       | -  |  |  |
|   | Summer I                               | _  | \$ 10.00                | \$                | 10.00                  | 0.00%             | Student  | 92   | \$       | -  |  |  |
|   | Total for Fiscal Yea                   | ar   |                         |                   |                        |                   |  |  | \$       | -  |  |  |

#### 5 Expenditure Plan

(Indicate how your institution plans to apply the revenue change to your annual budget)

|  | Fiscal Year 2023 | Fiscal Year 2024 |
|--|------------------|------------------|
| Cost of Goods Sold                     |                  |                  |
| Salaries and Wages                     |                  |                  |
| Payroll Related Costs (e.g., Benefits) |                  |                  |
| Professional Fees and Services         |                  |                  |
| Travel                                 |                  |                  |
| Materials and Supplies                 | \$ 17,964        |                  |
| Communications and Utilities           |                  |                  |
| Repairs and Maintenance                |                  |                  |
| Rentals and Leases                     |                  |                  |
| Printing and Reproduction              |                  |                  |
| Debt Service or Interest Expense       |                  |                  |
| Scholarships                           |                  |                  |
| Other                                  |                  |                  |
| Other                                  |                  |                  |
| Total for Fiscal Year                  | \$ 17,964        | \$ -             |

#### 6 Student Election & Hearing

Fees: Date of Last Election (if required)

Outcome

(For / Against)

#### Texas State University System **Request for Tuition or Fee Change**

| 1 | Institution       |       |        |                |           | La              | mar State Colle     | ege Port Arthur  |   | ]     |  |
|---|-------------------|-------|--------|----------------|-----------|-----------------|---------------------|--|---|-------|--|
| 2 | Type of Revenue   |       |        |                |           |                 |                     | lealth Program Fee   |   |       |  |
|   | (Designated Tuiti | on, S | tudent | Service Fee    | e, Athlet | ic Fee, Reside  | ence Hall Rent, Mea | Plan, Laboratory Fee, etc.)  |   |       |  |
| 3 | Justification     | de    | velop  | oment ai       | nd to d   | cover the       | cost of consum      | rce of revenue to sup<br>nable supplies, mater<br>ced with a per semes | ials and equipment.                                 |       |  |
| 4 | Details           |       |        | (A)            |           | (B)             | (C)                 | (D)  | (E)   |       | (F)  |
|   |                   |       |        | ırrent<br>Rate |           | oposed<br>Rate* | %<br>Change         | Type of Revenue<br>Unit (SCH, Student,<br>etc.)                        | Number of Revenue<br>Units (SCH, Students,<br>etc.) | Propo | enue from<br>sed Change<br>3)-(A)) x Col E |
|   | Fiscal Year 2023  |       |        |                |           |                 |                     |  |   |       |  |
|   | Fall              | *     | \$     | -              | \$        | 60.00           | 100.00%             | Student  | 274   | \$    | 16,440                                     |
|   | Spring            | *     | \$     | -              | \$        | 60.00           | 100.00%             | Student  | 263   | \$    | 15,780                                     |
|   | Summer            | *     | \$     | -              | \$        | 60.00           | 100.00%             | Student  | 198   | \$    | 11,880                                     |
|   | -                 | •     |        | -              |           |                 | •                   |  | vith the consumable s<br>s will be replaced with    | ••    | 0.   |

Total for Fiscal Year 44,100 \$ Fiscal Year 2024 Fall 60.00 60.00 0.00% Student 274 \$ \$ 60.00 60.00 0.00% 263 \$ Spring \$ \$ Student Summer I \$ 60.00 \$ 60.00 0.00% Student 198 \$ Total for Fiscal Year \$

#### 5 Expenditure Plan

program fee.

(Indicate how your institution plans to apply the revenue change to your annual budget)

|   | Fiscal | Year 2023 | Fiscal Year 2024 |
|---|--------|-----------|------------------|
| Cost of Goods Sold                        |        |           |                  |
| Salaries and Wages                        |        |           |                  |
| Payroll Related Costs (e.g., Benefits)    |        |           |                  |
| Professional Fees and Services            |        |           |                  |
| Travel                                    |        |           |                  |
| Materials and Supplies                    | \$     | 40,000    |                  |
| Communications and Utilities              |        |           |                  |
| Repairs and Maintenance                   |        |           |                  |
| Rentals and Leases                        |        |           |                  |
| Printing and Reproduction                 |        |           |                  |
| Debt Service or Interest Expense          |        |           |                  |
| Scholarships                              |        |           |                  |
| Other Lab Equipment                       | \$     | 4,100     |                  |
| Other                                     |        |           |                  |
| Total for Fiscal Year                     | \$     | 44,100    | \$-              |
| learing                                   |        |           |                  |
| Fees: Date of Last Election (if required) |        |           | Outcome          |

#### 6 Student Election & He

(For / Against)

#### **TSUS:** Investment Policy

Upon motion of Regent \_\_\_\_\_\_ seconded by Regent \_\_\_\_\_

it was ordered that:

The Investment Policy for Operating Funds and Endowment Funds, effective December 1, 2021, be adopted.

#### **BACKGROUND**


The proposed Investment Policy for Operating Funds and Endowment Funds updates the Board approved guidelines regarding the management of operating and endowment funds held by TSUS Components.

The proposed edits:

- Reorganize the order and layout of the policy to provide greater clarity.
- Clarify Endowment Funds may be held within and, to a lesser extent, outside of the unitized pool.
- Clarify the process for appointing additional investment officers.
- Eliminate the requirement to collect certain prospectus documentations from Investment Managers of commingled funds, registered Exchange Traded Fund and Mutual Funds.
- Add additional language concerning benchmarks utilized in each pool.

This policy was last updated, effective September 2020.

# THE TEXAS STATE UNIVERSITY SYSTEM



# Investment Policy for Operating Funds and Endowment Funds

Effective December 1, 2021

148

# **Table of Contents**

| I.    | PREFACE                                    | 3    |
|-------|--|------|
| ١١.   | POLICY AND OBJECTIVES                      | 3    |
| А     | OPERATING FUNDS                            | 3    |
| В     | ENDOWMENT FUNDS                            | 4    |
| III.  | DELEGATION OF AUTHORITY AND RESPONSIBILITY | 5    |
| IV.   | STANDARD OF CARE                           | 8    |
| V.    | INSTITUTIONAL INVESTMENT PROCEDURES        | 8    |
| VI.   | INVESTMENT STRATEGIES AND OBJECTIVES       | 9    |
| Α     | OPERATING FUNDS                            | 9    |
| В     | ENDOWMENT FUNDS                            | . 10 |
| VII.  | INVESTMENT GUIDELINES                      | . 10 |
| VIII. | REBALANCING                                | . 11 |
| IX.   | SAFEKEEPING                                | . 11 |
| Х.    | SECURITIES LENDING                         | . 11 |
| XI.   | FINANCIAL DEALERS AND INSTITUTIONS         | . 11 |
| XII.  | INVESTMENT REPORTING AND MONITORING        | . 13 |
| XIII. | BENCHMARKS                                 | . 14 |
| APP   | ENDIX 1                                    | . 15 |
| APP   | ENDIX 2                                    | . 17 |
| APP   | ENDIX 3                                    | . 19 |
| EXH   | BIT 1                                      | . 22 |
| EXH   | BIT 2                                      | . 23 |

## Texas State University System Investment Policy for Operating Funds and Endowment Funds

#### I. PREFACE

This Policy is the approved Investment Policy for Operating Funds and Endowment Funds of The Texas State University System. The Texas State University System (TSUS) is comprised of Lamar University, Sam Houston State University, Sul Ross State University, including Rio Grande College, Texas State University, Lamar Institute of Technology, Lamar State College-Orange, Lamar State College-Port Arthur, and System Administration.

Unless otherwise authorized in this policy, Operating Funds assets and Endowment Funds assets are pooled and managed by the Investment Advisory Committee. The Investment Advisory Committee (IAC) is not required to liquidate investments that were authorized investments at the time of purchase unless so directed by the TSUS Board of Regents (the Board). Funds held in banking institutions are covered by the TSUS *Depository Funds Policy*.

This Policy shall be reviewed annually and if necessary, updated and presented to the Board for adoption.

II. POLICY AND OBJECTIVES

#### A. OPERATING FUNDS

This Investment Policy for Operating Funds and Endowment Funds (Policy) of TSUS is designed to fulfill the following objectives with respect to Operating Funds:

- Provide security of invested principal;
- Provide liquidity for operating requirements which may be reasonably anticipated;
- Manage interest-rate and market risk;
- Maximize total return within established risk constraints; and
- Provide for diversification of investment assets.

To meet these objectives, TSUS will base investment decisions on short-intermediateterm, and long-term needs dictated by cash flow analyses of present and anticipated financial sources and requirements. Operating Funds are classified as Short-Intermediate-Term Funds, Long-Term Funds, or Bond Proceeds Funds.

Short-Intermediate Term Funds are funds needed to meet operating requirements (within the budget year) as well as funds not designated as Long-Term Funds. These funds may be used within the operating year and are typically invested in investments with high quality and liquidity and short duration. These funds are not pooled and are held at the component level in investments authorized by this Policy or authorized depositories, as required for day-to-day operations.

Long-Term Funds comprise core holdings and are not intended to be spent during any budget period. These funds are typically invested in a manner similar to Endowment Funds, with similar risk and reward metrics. These funds may be invested in the unitized Long-Term pools and in the unitized Endowment pool to the extent allowed by this policy.

Bond Proceeds Funds are obtained through the issuance of debt and commercial paper. Bond proceeds are to be invested following the same guidelines as Short-Intermediate Term Funds, subject to any applicable bond covenants.

#### **B. ENDOWMENT FUNDS**

This Policy is designed to fulfill the following objectives with respect to Endowment Funds:

- provide security of invested principal;
- provide for appreciation of principal;
- provide a continuing and dependable cash payout within market constraints;
- provide for planned liquidity for anticipated cash flow purposes;
- manage market risks;
- maximize overall total return within the established risk constraints; and
- provide for diversification of investment assets.

The long-term objective of Endowment Funds is preservation of intergenerational equity of the endowment while providing for appropriate current spending.

Endowment Funds may include, but are not limited to, gifts of cash or other financial assets to provide funding for scholarships, fellowships, professorships, academic chairs, research, or other uses specified by the donor(s). Endowment Funds differ from restricted current funds in that the donor's gift is generally held in perpetuity with the intent of growing the principal, or corpus, so that the endowment's earnings fund expenses related to its purpose.

Funds functioning as endowments (commonly referred to as quasi-endowments) are resources that the governing board, rather than the donor, has determined are to be retained and managed like an endowment. Principal and income of these funds may be utilized at the discretion of the governing board. Resources that the governing board sets aside to function as an endowment may be unrestricted or restricted by an agent outside the institution.

Funds which by their nature are long-term and have or potentially may have endowment qualities, such as charitable gift annuities, may be invested with the endowment to the extent permitted by law and the individual charitable documents.

Endowment Funds may be invested in the unitized Endowment pool as authorized by this Policy and, for short periods, may be placed in authorized non-pooled TSUS depositories for the processing of endowment related receipts and disbursements.

#### III. DELEGATION OF AUTHORITY AND RESPONSIBILITY

#### Board of Regents

The Board retains ultimate responsibility for investments as fiduciaries of TSUS assets regardless of who is investing those assets. The Board is required by the General Appropriations Act (Article III, Special Provisions, Section 6.5) to:

- A. Adopt and maintain a written Investment Policy for endowment funds, shortintermediate term operating funds, and long-term operating funds.
- B. Direct that a copy of the Investment Policy be filed with the State Auditor's Office and the Legislative Budget Board no later than December 31st of each year.
- C. Direct that a report of all investment transactions for Endowment Funds, Short-Intermediate Term Operating Funds, and Long-Term Operating Funds, and all other securities transactions be prepared annually in a method prescribed by the State Auditor's Office, and that such report, or copies thereof be filed with:
  - 1. The State Auditor,
  - 2. The Comptroller of Public Accounts,
  - 3. The Legislative Budget Board, and
  - 4. The Office of Governor, and
  - 5. Shall be available for public inspection.
- D. Direct that the Vice Chancellor and Chief Financial Officer, or designee, publish and maintain at least two years of quarterly, consolidated investment reports on the System's website. Each component shall provide a link to this consolidated report on their website.

#### TSUS Investment Advisory Committee

The IAC shall be comprised of the System's Vice Chancellor and Chief Financial Officer, who shall act as or appoint a Chair, and the chief financial officer from each component institution, or their designees. The members of the IAC are designated as investment officers by the Board. Additional members of the IAC may be designated by the Vice Chancellor and Chief Financial Officer.

The IAC shall have oversight of the unitized pooled investments in the Operating Funds and Endowment Funds portfolios and is responsible for investment management decisions, activities, and transactions undertaken, including the hiring/firing of investment manager(s). The IAC shall not engage in an investment transaction except as provided under terms of this Policy. No member of the IAC or employee of TSUS may accept anything of material value from counterparties or others in connection with investment transactions.

The IAC and any designated investment officer are responsible for managing the allocations of asset classes, investment products utilized, and providing individual investment guidelines to separately managed account investment managers so that the overall policy objectives as detailed for the Operating Short-Intermediate Term Funds, the Operating Long-Term Funds, and the Endowment Funds are met at the total portfolio level for each fund.

Any member of the IAC shall attend at least four hours of continuing education per year, which may include education in investment theory and practice, investment controls, security risks, strategy risks, market risks, and compliance with certain state statutes and

this policy statement. Each investment officer must maintain the records of their training hours to show satisfaction of this requirement.

For certain operating funds not pooled, component-level investment officer(s) may be authorized in accordance with TSUS Rules and Regulations Section 6.(18)(1).

#### Investment Officer Disclosures

The following reporting requirements apply:

- 1. An investment officer related within the second degree by affinity or consanguinity to an individual seeking to sell an investment to TSUS shall file a statement disclosing that relationship;
- 2. An investment officer having a business relationship of any nature with an individual seeking to sell an investment to TSUS shall file a statement disclosing that relationship;
- 3. The disclosure shall be filed with the Board and the Chancellor, through the System's Vice Chancellor and Chief Financial Officer.

#### Investment Consultant

The IAC may contract with one or more investment consultants registered under the Investment Advisers Act of 1940 (15 U.S.C. Section 80b-1 et seq.) to provide for investment oversight of the Operating Funds and/or Endowment Funds. System Administration is responsible for the management of any investment consultant contract, including the solicitation and selection of the investment consultant. The initial contract may not be for a term exceeding six years and renewals or extensions of the contract must be made by order or resolution of the Board. The investment consultant(s) must acknowledge in writing that they are a fiduciary to the Fund(s).

Each investment consultant must certify to the receipt and review of this Policy, that it will act in accordance with the Policy, and that it will provide the most recent copy of its Form ADV and ADV brochure as filed with the Securities and Exchange Commission to System Administration on behalf of the IAC.

Additionally, each investment consultant will:

- Assist in the development and implementation of investment policies, objectives, and guidelines to submit to the Board for approval at least annually.
- Review investment strategies and vehicles, including search, selection, and recommendation of investments to the IAC.
- Prepare and present performance evaluation reports in accordance to established investment standards.
- Review contracts and fees for both current and proposed investment managers.
- Communicate investment policies and objectives to investment managers, monitor those strategies, and notify the IAC of any significant changes in portfolio managers, litigation, or violation of securities regulations.

#### Investment Manager(s)

Each investment manager must certify to the receipt and review of this Policy, that it will act in accordance with the Policy, and that it will provide System Administration on behalf of the IAC a copy of its most current Form ADV and ADV brochure as filed with the Securities and Exchange Commission (see Exhibit 1).

All investment managers have a fiduciary responsibility to make a good faith determination that commissions paid to a broker are reasonable and competitive. All investment managers shall treat the accounts they manage as discretionary accounts and have authority to act on behalf of TSUS. The investment managers have the authority to make investment decisions for the purpose of placing orders to affect any purchase, sale, exchange, liquidation or other investment of the assets in the accounts, within their asset class, and according to this Policy, without obtaining prior approval.

All orders for transactions of account assets shall be placed in such markets and through such brokers as shall offer the most favorable price, execution and commission cost of each order (best execution). All such orders must also be in compliance with this investment policy.

TSUS acknowledges that investment managers may, in accordance with applicable law, pay commissions to brokers that are higher than those that might be obtainable elsewhere in order to obtain research and other services provided by such brokers in the expectation to enhance the long-term value of the account. System Administration on behalf of the IAC shall try to negotiate the contract without the use of these soft dollar arrangements. In the event that soft dollar arrangements remain as part of the contract, the investment manager(s) will report to the investment consultant and System Administration on behalf of the IAC at least annually, the investment managers' soft dollar practices and any soft dollar purchases. In addition, investment managers must demonstrate how the soft dollars were used solely for the benefit of the account which generated the soft dollars.

#### **Investment Custodians**

The investment custodians are responsible for the safekeeping of the investment assets of the Operating Funds and Endowment Funds. Their responsibilities are to:

- Provide timely (defined as within 6 business days of month-end) and accurate reports detailing investment holdings, including, on a Trade Date accrual basis:
  - Statement of all securities and other assets held;
  - o Statement of all receipts, sales, redemptions, and principal payments;
  - o Statement of all distributions, expenses paid, purchases;
  - Statement of all income; and
  - Establishing and maintaining separate accounts for each investment manager.
- Provide all normal custodian functions, including but not limited to:
  - Security safekeeping;
  - Collection of income;
  - Settlement of trades;
  - Collection of proceeds of maturing securities; and
  - Daily investment of available cash.

System Administration is responsible for the management of any investment custodian contract, including the solicitation and selection of the investment custodian(s).

#### Financial Advisors and Service Providers Disclosure

Financial Advisors and Service Providers as defined by Texas Government Code Section 2263.002 shall comply with disclosure requirements contained in Texas Government Code Section 2263.004.

#### IV. STANDARD OF CARE

Pursuant to Texas Education Code §51.0031(d), the prudent person standard shall be used in all investment functions and shall be applied in the context of individual transactions as well as management of the overall portfolio. Accordingly, all investments shall be made with judgment and care, under circumstances then prevailing, which persons of prudence, discretion, and intelligence exercise in the management of their own affairs, not for speculation, but for investment, emphasizing the probable safety of their capital as well as the expected income to be derived.

Furthermore, it is the policy of TSUS to invest Endowment Funds in compliance with the Uniform Prudent Management of Institutional Funds Act (UPMIFA), Texas Property Code Chapter 163.

All investments shall be consistent with this Policy. As long as investments made were in accordance with this Policy at the time of purchase, no individual will be held personally liable.

#### V. INSTITUTIONAL INVESTMENT PROCEDURES

The IAC shall establish written procedures supporting this Policy when necessary. The procedures shall be directed towards preventing loss of funds due to fraud, employee error, misrepresentation, or imprudent actions.

The IAC shall establish and maintain (a) written administrative procedures and guidelines in support of this Policy, (b) distribution formulae(s)/procedures for the funds, and (c) internal controls in support of this Policy.

System Administration on behalf of the IAC shall ensure the following specific controls, as further defined by this Policy, are incorporated into their operating procedures or the operating procedures of the investment managers.

- All securities will be settled delivery versus payment (DVP) into the applicable depository or custodian bank,
- Excluding accounts used for gift acceptance, no securities will be safe kept with a broker/dealer,
- Operating Funds cash flow will be reviewed at least annually to determine investment strategy impact and projections,
- Every transaction will be documented for accounting information and security description,
- All transaction documentation will be completed within five business days of receipt,
- An investment ledger will be maintained for reconciliation with the general ledger, bank reports, and trade confirmations on a monthly basis, at a minimum,
- Market values for private capital strategies with drawdown structures will be recorded for performance measures using estimates and will begin with the investment managers' reported fair market value from the past quarter and make adjustments for interim cash flows (calls and distributions).
- A monthly reconciliation of transactions and income will be made,
- A review of the portfolio will be made by all investment officers at least quarterly,
- Designated levels of signatory approval will be set,

- Investment reporting will be completed quarterly, and
- Internal control, oversight and/or separation of responsibilities will be maintained over all transactions.

The IAC may pursue an active portfolio management strategy for Endowment Funds with investments diversified by asset class and style. All investment securities must be held under a custodial agreement and all investment managers must provide statements to System Administration on behalf of the IAC on a monthly basis for all investment activities during the preceding month (or quarterly basis for diversifying assets and private capital). The IAC, with the assistance of the investment consultant, will regularly monitor the contents of the portfolio, the available markets, and the relative value of competing instruments to adjust the portfolio in response to market conditions. Quarterly reviews of performance shall be made by the IAC.

#### VI. INVESTMENT STRATEGIES AND OBJECTIVES

#### A. OPERATING FUNDS

Institutional Operating Funds may be commingled for investment purposes. The investment strategy for Operating Funds has as its primary objective assurance that anticipated liabilities are matched and adequate investment liquidity provided. The secondary objective is to create a portfolio structure which will experience minimal volatility while generating income and/or capital growth.

The intention is to match investments with projected cash flow and liquidity needs. The IAC may pursue an active and/or a passive portfolio management strategy. That is, securities may be sold before they mature if market conditions present an opportunity for a net positive horizon fiscal benefit from the trade, or to manage a market downturn.

The IAC and/or investment consultant will continuously monitor the contents of the unitized pools, the available markets, and the relative value of all authorized, competing instruments to adjust the portfolio in response to market conditions.

Operating Short-Intermediate Term Fund's investment strategy is to provide component with capital preservation and current income. These funds are not pooled and may be held in investments authorized by this Policy or authorized depositories, as required for day-to-day operations. These funds are invested at the component level.

Three unitized operating pools are available for investment of Operating Long-Term Funds: Operating Long-Term Global Equity Pool, Operating Long-Term Global Fixed Income Pool, and Operating Long-Term Real Asset Pool.

The Operating Long-Term Global Equity Pool's investment strategy is to provide 100% global equity exposure using a diverse portfolio of active and passive managers across various geographic regions. The objective is to grow invested assets of the pool, net of inflation and expenses, over a full market cycle (generally defined as a three-year to five-year period) while accepting global equity market risk.

Operating Long-Term Global Fixed Income Pool's investment strategy is to provide component investors with global exposure to credit and duration using a diverse set of active and passive managers across various geographic regions. The objective is to provide interest income from debt securities and to reduce the overall risk of an investment strategy heavily weighted to equity.

Operating Long-Term Real Asset Pool's investment strategy is to provide component investors with global exposure to inflation hedging assets using a diverse set of active and passive managers across various geographic regions. The objective is to provide an inflation hedge to maintain purchasing power of the invested assets.

#### B. ENDOWMENT FUNDS

The unitized Endowment Pool shall be used by component institutions to invest Endowment Funds. The Endowment Funds performance objective is to grow the market value of assets net of inflation, spending, and expenses, over a full market cycle (generally defined as a three-year to five-year period) without undue exposure to risk. The Endowment Pool is particularly risk-averse to the probability of not meeting the total return goal. The total return goal can be achieved while assuming acceptable risk levels commensurate with market volatility. To achieve the total return goal, the Endowment pool will be invested to generate appreciation and/or dividend and interest income.

As endowments are generally expected to endure into perpetuity, inflation is a key component in the performance objective. The long-term risk of not investing in equity securities outweighs the short-term volatility risk. As a result, the majority of assets should be invested in equity or equity-like securities. Fixed income securities, fixed income-like securities, and diversifying strategies may act to lower the short-term volatility of the portfolio and/or provide stability, especially during periods of weak or negative equity markets. Other asset classes are included to provide diversification and incremental total return. The portfolio shall be diversified to diminish risks associated with particular securities, market sectors, or industries with an excessive impact on the funds. Liquidity must be considered and sufficient to meet the spending needs and expenses.

#### VII. INVESTMENT GUIDELINES

Investment guidelines for the pools including diversification parameters, approved asset allocation ranges, and investment limitations, prohibitions and exceptions may be found in Appendix 1, Appendix 2, and Appendix 3 for the Operating Short-Intermediate-Funds, Long-Term Pools, and the Endowment Pool, respectively.

General prohibitions include:

- No direct purchases of investments are allowed.
- Outside of externally managed strategies, purchases or sells of financial futures, options, interest rate swaps, forward rate agreements, or engagement in adjusted trading or short sales are not allowed.
- 144-A or other private placement securities not registered with the SEC are not allowed unless such securities have CUSIPs, are daily priced, and are publicly traded over the counter or on a US exchange.

General limitations include:

• A maximum of 40% of operating short-intermediate funds or any unitized pool may be invested in a single strategy mutual fund, ETF, or managed account.

#### VIII. REBALANCING

As asset allocation is a critical component of investment portfolio returns, the appropriateness of asset allocation ranges will be reviewed no less than annually. In the event any individual asset class falls outside the allocation range specified in the applicable investment guidelines detailed in the appendices to this Policy, rebalancing should be performed in a prudent manner.

#### IX. SAFEKEEPING

All securities, including collateral bought under a repurchase agreement, but excluding investment pool funds, certificates of deposit, commingled vehicles, registered ETFs, and mutual funds, shall be settled on a delivery versus payment (DVP) basis, where DVP is an available settlement option. All securities shall be held by TSUS's depository bank or an independent third-party custodian. All securities will be held in the name of TSUS. Excluding accounts used for gift acceptance, no securities will be safe kept with a broker/dealer.

The primary third-party custodian of TSUS-owned assets shall be required to issue an original safekeeping trust statement to System Administration for pooled accounts on a timely basis describing the specific instrument, coupon, maturity, par, CUSIP, and other pertinent information. The safekeeping receipt shall clearly identify ownership by TSUS.

#### X. SECURITIES LENDING

Participation in any securities lending program is prohibited under this Policy.

#### XI. FINANCIAL DEALERS AND INSTITUTIONS

- A. If a business organization (including investment pools and investment management firms under contract) is not utilized, then the transaction requires the use of one or more broker/dealers.
- B. If investing directly, System Administration on behalf of the IAC will maintain a list of the broker/dealers utilized and maintain on file all certifications collected under sections XI. C and XI. D below.
- C. System Administration on behalf of the IAC is responsible for confirming that all the broker/dealers utilized conform with compliance requirements and procedures established by the Investment Policy to include the following:
  - Brokers/dealers must complete a questionnaire (see Exhibit 2) supplying basic firm and broker contact and delivery information,
  - Brokers/dealers may be affiliated with a Texas bank, designated by the New York Federal Reserve Bank as "primary dealers" or qualify as regional dealers under the Securities and Exchange Commission's "Uniform Net Capital Rule",
  - Brokers/dealers must be FINRA (Financial Institutions Regulatory Authority),
  - Brokers/dealers must be registered with the Texas Securities Commission, and;
  - Brokers/dealers must provide the written certification detailed below.

D. Certification: Upon request, System Administration, on behalf of the IAC, shall present to any firm or person seeking to engage in an investment transaction with TSUS a written copy of this Policy. Mutual funds (40-act funds), commingled vehicles, and registered ETFs are excluded.

For separate account fund holdings, System Administration, on behalf of the IAC, must collect from the qualified representative of the business organization or the broker offering to engage in an investment transaction a signed certification (see Exhibit 1) to the effect that the business organization, registered principal, or broker has:

- 1. Received and reviewed this Policy.
- Acknowledged that the business organization has implemented reasonable procedures and controls to preclude investment transactions conducted between TSUS and the organization that are not authorized by this Policy, except to the extent that this authorization is dependent on an analysis of the makeup of the entire portfolio or requires an interpretation of subjective portfolio standards.
- 3. Agreed to provide to the IAC, and the investment consultant, if any, all monthly data and schedules necessary to accurately prepare the required reporting to the IAC within 6 business days of month end.

Investment officers may not acquire or otherwise obtain any separate account investment from a person, bank or firm that has not provided this certification.

Nothing in this section relieves the investing entity of the responsibility for monitoring the investments made by the investing entity to determine that they are in compliance with this Policy.

#### XII. INVESTMENT REPORTING AND MONITORING

Quarterly, System Administration on behalf of the IAC shall prepare a signed, written investment performance report detailing the investment balances and performance of the Operating Funds and Endowment Funds.

Market prices used in the report are to be obtained from an independent, published source such as the Wall Street Journal, a custodian bank, a recognized financial website (such as Bloomberg), and/or through a contractual arrangement with a pricing service. Asset prices are not to be obtained from the broker/dealer having sold TSUS the asset being priced.

The report is to be submitted to the Board in compliance with the requirements of Texas Education Code §51.0032 and the General Appropriations Act and describe in detail the investment position of TSUS, separated between operating investments and endowment investments, on the date of the report and:

- A. Be signed by the chair of the IAC or designee;
- B. Provide at the total portfolio level and the managed account level (separate account/mutual fund/ETF/commingled vehicle) using trade date accounting with interest income accruals:
  - 1. Beginning market value (defined as trade date with interest income accruals) for the reporting period for all assets;
  - 2. Ending market value (defined as trade date with interest income accruals) for the reporting period for all assets;
  - 3. Beginning book value for the reporting period for each separately invested (non-pooled) asset;
  - 4. Ending book value for the reporting period for each separately invested (non-pooled) asset;
  - 5. Total return calculated net of investment management fees where applicable of the reporting quarter and the fiscal year to date. Investment returns are to be calculated net of fees, using the performance reporting methodology found in the Global Investment Performance Standards Handbook published under the guidance of the CFA Institute.<sup>1</sup>
  - 6. Provide a rate of return comparison to the established benchmarks as established by this Policy of each asset class, and a weighted benchmark based on the asset allocation for the entire portfolio. The benchmark for the total portfolio benchmark should have a footnote detailing the weights used to calculate that benchmark.
  - 7. For Operating Long-Term Funds and Endowment Funds, provide a comparison of the actual component's allocation with the allocation allowances under this Policy and state the compliance of the investment portfolio of the component as it relates to the investment strategy expressed in this Policy.

<sup>&</sup>lt;sup>1</sup> <u>http://www.cfainstitute.org/ethics/codes/gipsstandards/Pages/index.aspx</u>

The Global Investment Performance Standards (GIPS Standards) is a set of standardized, industry-wide ethical principles that provides guidance on how to calculate and report investment results.

- 8. Be posted on the TSUS website in accordance with SAO's Annual Tracking Report for Investment Reporting by Higher Education Institutions.
- 9. Provide for each investment not held in a managed account (security purchased by the investment officer or designee, or not held in a separately managed account/mutual fund/ETF/commingled vehicle), all the items enumerated in Section XII A 2. a-e above, categorized by asset class, the maturity date and current credit rating (by one of the top three rating agencies), if applicable.

Credit ratings recognized under this policy are those issues by Standard and Poor's (S&P), Fitch, or Moody's. Non-rated securities will be considered as below investment grade.

Additionally, use of soft dollars must be disclosed to the State Auditor's Office as part of the annual Higher Education Institution Investment Reporting.

#### XIII. BENCHMARKS

The performance of each portfolio(s) will be measured against a customized blended index, developed and reviewed at least annually by the IAC, in consultation with the investment consultant(s), if applicable. All performance returns shall be stated net of investment management fees. Other applicable indexes matching the specific allocation of the funds (for example international mutual funds or equities) shall be detailed in the IAC's procedures and included on all monthly and quarterly reporting as a benchmark for these investments.

Benchmarks for the Operating Short-Intermediate Term Funds are:

• Merrill Lynch 6 month T-Bill rate.

Benchmarks for the unitized pools are:

- Long-Term Operating Global Equity Pool MSCI All World Index,
- Long-Term Operating Global Fixed Income Pool Blend of US Aggregate Index and ICE Bank of America High Yield Bond Index,
- Long-Term Operating Real Assets Pool Blend of MSCI World Core Infrastructure NR Index, Bloomberg Barclays US TIPS Index, Alerian MLP Index, and FTSE EPRA/NAREIT Developed Index, and
- Endowment Pool Blend of Thomson One All Private Equity Index, Thomson One Distressed Index, S&P 500 Index, Russell 2000 Index, MSCI EAFE Index, MSCI Emerging Markets Index, Bloomberg Barclays US Aggregate Index, ICE BofA High Yield Bond Index, HFRI Equity Hedge Index, Alerian MLP Index, FTSE EPRA/NAREIT Developed Index, and HFRI FOF: Conservative Index.

#### **APPENDIX 1**

#### INVESTMENT GUIDELINES FOR OPERATING SHORT-INTERMEDIATE TERM FUNDS

#### A. DIVERSIFICATION PARAMETERS

Diversification of the operating short-intermediate funds will mainly be achieved by manager and security selection. See items number 4 and 5 under Limitations in Section C. for credit quality and maturity limitations.

#### B. APPROVED ASSET ALLOCATION RANGES

Operating short-intermediate funds should be invested in 0-100% US Global fixed income asset class only.

#### C. LIMITATIONS, PROHIBITIONS, AND EXCEPTIONS

Limitations:

- 1. A maximum of 10% of the total assets of a single mutual fund, commingled vehicle or ETF may be held by the operating short intermediate fund.
- 2. A maximum of 35% of the operating short intermediate fund may be invested in a single mutual fund, ETF, commingled vehicle, separately managed account, etc. except for cash management pools (TexPool or similar) and fixed income funds sponsored by organizations exempt from federal income taxation under Section 501(f) Internal Revenue Code of 1986 (25 U.S.C Section 501(f)).
- 3. A minimum of 5% of the Operating Short-Intermediate Term Fund's portfolio must have daily liquidity; additionally, a minimum of 20% of the Operating Short-Intermediate Term Fund's portfolio must be accessible within trade date plus 3 days.
- 4. The average credit quality of the entire Operating Short-Intermediate Term Funds portfolio is to be greater than or equal to A- by S&P, Aby Fitch, or A3 by Moody's. The minimum credit quality of any diversified fund vehicle must be investment grade at the time of purchase.
- 5. The weighted average maturity of the entire Operating Short-Intermediate Term Funds portfolio is to be less than or equal to 36 Months. There is no maximum maturity of any single security.

Prohibitions:

- 1. Funds may not invest in equities.
- 2. Funds may not purchase funds or strategies primarily dedicated to residual interests in CMOs/REMICs or mortgages servicing rights. Specific strategies that may not be purchased are:
  - Inverse CMO floaters,
  - Principal only CMOs, and
  - Interest only CMOs.
- 3. Funds may not invest in non-US dollar denominated securities.
- 4. Funds may not use margin or leverage.

5. Alternative investments, defined as investments that are not publicly traded on the open markets, are illiquid, use leverage, or invest in private placements, futures, options, or short sales are prohibited.

#### Exceptions:

1. Foreign securities issued and priced in US dollars are allowed.

Any change to these limitations, prohibitions, and exceptions shall require amendment of this Policy and adoption by the Board. Investments and activities that are not expressly prohibited in this appendix are considered allowable by this Policy.

#### **APPENDIX 2**

#### INVESTMENT GUIDELINES FOR OPERATING LONG-TERM POOLS

Operating Long-Term Funds are invested within one or more of the three unitized Operating Long-Term pools: Global Equity, Global Fixed Income, and Real Assets.

Operating Long-Term Funds invested in pools may not exceed a fixed amount equal to 60% of all Operating Funds, exclusive of Bond Proceeds Funds, as of the preceding fiscal year-end. Compliance with this provision will be checked quarterly in conjunction with reporting required under this Policy.

Operating Long-Term Funds may be invested in a similar manner to Endowment Funds, with additional restrictions in place. Accordingly, an amount not exceeding a fixed amount equal to 30% of all Operating Funds, exclusive of Bond Proceeds Funds, as of the preceding fiscal yearend, may be invested in the unitized Endowment Pool. This limit represents 50% of the 60% limit discussed in the preceding paragraph. Compliance with this provision will be checked quarterly in conjunction with reporting required under this Policy.

Components may elect not to invest any portion their Operating Short-Term Funds as Operating Long-Term Funds. Components may elect not to invest a portion of their Operating Long-Term Funds in the Endowment Pool.

#### A. DIVERSIFICATION PARAMATERS

Operating Long-Term Pools may be invested in one or more asset classes, subject to approved allocation ranges. Asset classes include Global Equity, Global Fixed Income and Credit, Real Assets, and Diversifying Strategies.

| GLOBAL<br>EQUITY              | Intended to be the primary source of long-term capital appreciation for the portfolio. While having higher expected returns than fixed income, they also have higher expected volatilities. Sub-categories include both public and private equities, as well as hedged equity mandates.  |
|-------------------------------|--|
| GLOBAL FIXED<br>INCOME/CREDIT | Intended to offset the volatility of equities, particularly during market<br>downturns, as well as provide deflation protection. These investments are<br>comprised primarily of fixed income (debt) securities and can be<br>categorized as interest rate sensitive and credit sensitive. Sub-categories<br>include both public and private debt.                           |
| REAL ASSETS                   | Intended to insulate the portfolio from inflation shocks and to provide a source of non-correlating returns with other asset categories. Includes both public and private investments in real estate, natural resources (e.g., energy, agriculture, timber, commodities), and infrastructure (e.g., power generation, mid-stream energy Master Limited Partnerships "MLPs"). |
| DIVERSIFYING<br>STRATEGIES    | Intended to provide diversification from systematic market risk, with the<br>primary determinant of returns typically derived from manager skill (alpha)<br>rather than the market (beta). Sub-categories include both liquid and<br>semi-liquid non-directional strategies that seek low correlations to the<br>public equity and fixed income markets.                     |

B. APPROVED ASSET ALLOCATION RANGES

| POOL NAME               | ASSET CLASS  | RANGE   |
|-------------------------|--|---|
| OPL GLOBAL EQUITY       | GLOBAL EQUITY  |   |
|                         | <i>Public Equities</i><br>U.S.<br>International Developed  | 0-75%<br>0-50%                                    |
|                         | Emerging Markets<br><i>Hedged Equity</i><br><i>Private Equity</i>                                    | 0-20%<br><b>0%</b><br><b>0%</b>                   |
| OPL GLOBAL FIXED INCOME | <b>GLOBAL FIXED INCOME/CREDIT</b>  |   |
|                         | Interest Rate Sensitive<br>Core (Investment Grade)<br>Inflation Protected (TIPS)<br>Credit Sensitive | <b>0-100%</b><br>0-100%<br>0-50%<br><b>0-100%</b> |
| OPL REAL ASSETS         | REAL ASSETS  |   |
|                         | Public Real Estate<br>Public Natural Resources<br>Public Infrastructure                              | 0-70%<br>0-50%<br>0-50%                           |
|                         | DIVERSIFYING STRATEGIES  | 0%  |

#### C. LIMITATIONS, PROHIBITIONS, AND EXCEPTIONS

Limitations:

- 1. No more than 20% of the Global Fixed Income and Credit **pool** may be rated below investment grade.
- 2. A maximum of 20% of a pool may be held in emerging market securities (regardless of asset type).
- 3. A maximum of 40% of an account may be invested in a single sector by an investment manager unless:
  - Waived by the IAC in writing, and
  - The investment manager is a sector specialist.
- 4. A maximum of 40% of an account may be invested in single non-US country by an investment manager unless:
  - Waived by the IAC in writing, and
  - The investment manager is country specialist.
- 5. A maximum of 10% ownership of shares outstanding of a single stock.

Prohibitions:

1. Alternative investments, defined as investments that are not publicly traded on the open markets, are illiquid, use leverage, or invest in private placements, futures, options, or short sales are prohibited.

Exceptions:

1. None.

Investments and activities that are not expressly prohibited in this appendix are considered allowable by this Policy.

#### APPENDIX 3 INVESTMENT GUIDELINES FOR THE ENDOWMENT POOL

Asset allocation is the single most important decision for the Endowment Pool. A significant proportion of a portfolio investment return can be attributed to the asset classes chosen and the weighting of each asset class. The IAC strives to diversify the endowment pool by exposing the pool to asset classes which exhibit different risk and return characteristics in order to achieve appropriate risk adjusted returns.

#### A. DIVERSIFICATION PARAMETERS

This Policy recognizes four main asset classes in which the endowment pool may be invested: Global Equity, Global Fixed Income and Credit, Real Assets and Diversifying Strategies.

| GLOBAL<br>EQUITY              | Intended to be the primary source of long-term capital appreciation<br>for the portfolio. While having higher expected returns than fixed<br>income, they also have higher expected volatilities. Sub-categories<br>include both public and private equities, as well as hedged equity<br>mandates.   |
|-------------------------------|---|
| GLOBAL FIXED<br>INCOME/CREDIT | Intended to offset the volatility of equities, particularly during market<br>downturns, as well as provide deflation protection. These<br>investments are comprised primarily of fixed income (debt)<br>securities and can be categorized as interest rate sensitive and<br>credit sensitive. Sub-categories include both public and private debt.  |
| REAL ASSETS                   | Intended to insulate the portfolio from inflation shocks and to provide<br>a source of non-correlating returns with other asset categories.<br>Includes both public and private investments in real estate, natural<br>resources (e.g., energy, agriculture, timber, commodities), and<br>infrastructure (e.g., power generation, mid-stream energy Master<br>Limited Partnerships "MLPs"). |
| DIVERSIFYING<br>STRATEGIES    | Intended to provide diversification from systematic market risk, with<br>the primary determinant of returns typically derived from manager<br>skill (alpha) rather than the market (beta). Sub-categories include<br>both liquid and semi-liquid non-directional strategies that seek low<br>correlations to the public equity and fixed income markets.                                    |

Alternative investments may be utilized to enhance the pool's overall diversification. Alternative investments are defined as investments that are not publicly traded on the open markets, are illiquid, use leverage, or invest in private placements, futures, options, short sales. If the endowment pool is a qualified investor for the investment, the investment (as structured) does not expose the endowment pool to risk of loss outside the actual invested amount, and the investment is supervised by an investment manager (no direct purchases), the investment may be allowed. Private placements investments may be used if the endowment pool meets regulatory qualifications. Alternative investment managers must be vetted by the IAC retained investment consultant. Where possible, pooled vehicles are utilized as they can provide for more diversification and additional layers of oversight.

| ASSET CLASS                | RANGE  |
|----------------------------|--------|
| GLOBAL EQUITY              | 40-75% |
| Public Equities            | 35-75% |
| U.S.                       | 10-50% |
| International Developed    | 10-50% |
| Emerging Markets           | 0-15%  |
| Hedged Equity              | 0-10%  |
| Private Equity             | 0-15%  |
| GLOBAL FIXED INCOME/CREDIT | 10-40% |
| Interest Rate Sensitive    | 5-40%  |
| Core (Investment Grade)    | 5-40%  |
| Inflation Protected (TIPS) | 0-20%  |
| Credit Sensitive           | 0-20%  |
| Liquid                     | 0-20%  |
| Private Debt               | 0-10%  |
| REAL ASSETS                | 5-30%  |
| Real Estate                | 0-15%  |
| REITs                      | 0-10%  |
| Private Real Estate        | 0-5%   |
| Natural Resources          | 0-10%  |
| Commodities                | 0-10%  |
| Private Energy             | 0-5%   |
| Infrastructure             | 0-10%  |
| MLPs                       | 0-10%  |
| Private Infrastructure     | 0-5%   |
| DIVERSIFYING STRATEGIES    | 0-20%  |

#### B. APPROVED ASSET ALLOCATION RANGES

#### C. LIMITATIONS, PROHIBITIONS, AND EXCEPTIONS

#### Limitations:

- 1. Total Pool level
  - A maximum of 40% of the Global Fixed Income and Credit asset class may be invested below investment grade. For definition purposes, non-rated securities will be considered as below investment grade.
  - A maximum of 35% of the pool may be invested in alternative investments.
  - A maximum of 20% of the pool may be held in emerging market securities (regardless of asset type).
  - A maximum of 10% of the pool may be invested with and a single private placement sponsor.

- A maximum of 5% of the pool may be invested in a single private placement investment.
- 2. Investment Manager or account level
  - A maximum of 40% of an account may be invested in a single sector by an investment manager unless:
    - a. Waived by the IAC in writing, and
    - b. The investment manager is a sector specialist.
  - A maximum of 40% of an account may be invested in single non-US country by an investment manager unless:
    - a. Waived by the IAC in writing, and
    - b. The investment manager is country specialist.
  - A maximum of 10% ownership of shares outstanding of a single stock.

Prohibitions:

1. None

Exceptions: 1. None

Investments and activities that are not expressly prohibited in this appendix are considered allowable by this Policy.

#### EXHIBIT 1

#### The Texas State University System Investment Manager and Broker/Dealer Certification

This certification is executed on behalf of \_\_\_\_\_\_(the Investor) and \_\_\_\_\_\_(the Investment Manager or Broker/Dealer) as required by The Texas State University System Investment Policy for Operating Funds and Endowment Funds (Investment Policy) in connection with investment transactions conducted between the Investor and the Investment Manager or Broker/Dealer.

The undersigned Qualified Representative of the Investment Manager or Broker/Dealer hereby certifies that:

- 1. The Investment Manager or Broker/Dealer Qualified Representative is duly authorized to execute this Certification on behalf of the Investment Manager or Broker/Dealer, and
- 2. The Investment Manager or Broker/Dealer Qualified Representative has received and reviewed the Investment Policy furnished by the Investor, and
- 3. The Investment Manager or Broker/Dealer will act in accordance with the Investment Policy, and has implemented reasonable procedures and controls in an effort to preclude investment transactions conducted between the Investment Manager or Broker/Dealer and the Investor that are not authorized by the entity's investment policy, except to the extent that this authorization is dependent on an analysis of the makeup of the entity's entire portfolio or requires an interpretation of subjective investment standards.
- 4. For Investment Managers only—a copy of the most recent ADV and ADV brochure has been provided to the Investor.

Investment Manager or Broker/Dealer Qualified Representative

Signature

Name (Printed)

Title

Date

#### EXHIBIT 2

#### Texas State University System

Broker/Dealer Questionnaire

Name of Texas State University System Component

| Firm:   |  |
|---|--|
| Date Established:                                 |  |
| Main Office:                                      |  |
| Representative:                                   |  |
| Primary Dealer:                                   |  |
| Qualified Historically Underutilized<br>Business? |  |
| Seat on the NYSE?                                 |  |
| Publicly Traded? Which Exchange?                  |  |
| Member NASD?                                      |  |
| SIPC Insured?                                     |  |
| Equity Position:                                  |  |
| Annual Revenues:                                  |  |
| Agency Selling Group<br>Memberships:              |  |
| Pertinent Rankings:                               |  |
| Representative Public Sector Clients:             |  |
| Date of Investment Policy:                        |  |
| Date Certification Received by Component:         |  |

#### **TSUS: INFORMATIONAL: Operating Budget Adjustments**

The Texas State University System Rules and Regulations (Chapter III, Pargraph1.31) requires adjustments to the annual operating budgets be presented to the Board of Regents on a semi-annual basis.

# The Texas State University System

## Table A 2 Educational and General Funds Budgeted Expenditures

|   |     | FY 2021      |    | FY 2021        | <br>Variance      |         |
|---|-----|--------------|----|----------------|-------------------|---------|
|   | APF | ROVED BUDGET | Α  | DJUSTED BUDGET | DOLLAR            | PERCENT |
| Instruction Support                         | \$  | 325,907,045  | \$ | 324,342,692    | \$<br>(1,564,352) | (0.48)% |
| Research / Organized Research               | \$  | 29,713,713   |    | 29,588,667     | (125,047)         | (0.42)% |
| Public Service                              | \$  | 7,176,350    |    | 7,221,627      | 45,277            | 0.63 %  |
| Academic Support                            | \$  | 46,274,363   |    | 46,179,392     | (94,972)          | (0.21)% |
| Student Service Support                     | \$  | 25,757,424   |    | 25,391,769     | (365,655)         | (1.42)% |
| Institutional Support                       | \$  | 60,324,653   |    | 63,660,956     | 3,336,302         | 5.53 %  |
| Plant Support                               | \$  | 34,789,599   |    | 36,443,757     | 1,654,158         | 4.75 %  |
| Scholarships & Fellowships                  | \$  | 6,221,508    | \$ | 6,334,548      | \$<br>113,040     | 1.82 %  |
| Total Expenditures                          | \$  | 536,164,655  | \$ | 539,163,406    | \$<br>2,998,752   | 0.56 %  |
| Transfers Out                               |     |              |    |                |                   |         |
| TPEG  | \$  | 15,106,984   | \$ | 15,106,984     | \$<br>-           | - %     |
| TRB Debt Service                            | \$  | 33,680,201   |    | 33,680,201     | -                 | - %     |
| HEF - Debt Service                          | \$  | 10,479,131   | \$ | 10,479,131     | \$<br>-           | - %     |
| HEF - Plant                                 | \$  | 43,229,209   | \$ | 43,097,028     | (132,181)         | (0.31)% |
| Other                                       | \$  | 765,442      | \$ | 765,442        | \$<br>-           | - %     |
| Total Transfers Out                         | \$  | 103,260,967  | \$ | 103,128,786    | (132,181)         | (0.13)% |
| Total Budgeted Expenditures & Transfers Out | \$  | 639,425,622  | \$ | 642,292,192    | \$<br>2,866,571   | 0.45 %  |

# The Texas State University System

## Table B 2 Designated Funds Budgeted Expenditures

|   |         | FY 2021      |    | FY 2021        |    | Variance    |           |
|---|---------|--------------|----|----------------|----|-------------|-----------|
|   | APP     | ROVED BUDGET | Α  | DJUSTED BUDGET |    | DOLLAR      | PERCENT   |
| Instruction Support                         | \$      | 114,757,306  | ¢  | 120,424,785    | ¢  | 5,667,479   | 4.94 %    |
| Research / Organized Research               | Ψ<br>\$ | 20,489,655   |    | 22,061,912     |    | 1,572,257   | 7.67 %    |
| Public Service                              | Ψ<br>\$ | 3,273,639    |    | 3,634,039      |    | 360,400     | 11.01 %   |
|   |         | 97,608,070   |    | 98,504,294     |    |             | 0.92 %    |
| Academic Support                            | \$      |              |    |                |    | 896,225     |           |
| Student Support                             | \$      | 31,892,165   |    | 34,744,795     |    | 2,852,630   | 8.94 %    |
| Institutional Support                       | \$      | 102,372,571  | \$ | 96,898,016     | \$ | (5,474,555) | (5.35)%   |
| Plant Support                               | \$      | 59,104,273   | \$ | 61,853,832     | \$ | 2,749,560   | 4.65 %    |
| Scholarships & Fellowships                  | \$      | 84,339,555   | \$ | 84,574,031     | \$ | 234,476     | 0.28 %    |
| Total Expenditures                          | \$      | 513,837,233  | \$ | 522,695,705    | \$ | 8,858,472   | 1.72 %    |
| Transfers Out                               |         |              |    |                |    |             |           |
| System Assessment                           | \$      | 10,623,310   | \$ | 10,623,310     | \$ | -           | - %       |
| Debt Service                                | \$      | 14,003,547   | \$ | 14,003,547     | \$ | -           | - %       |
| E&G   | \$      | 67,888,044   | \$ | 67,888,044     | \$ | -           | - %       |
| Auxiliary                                   | \$      | 15,713,108   | \$ | 15,713,108     | \$ | -           | - %       |
| Other                                       | \$      | 774,852      | \$ | 25,774,852     | \$ | 25,000,000  | 3226.42 % |
| Total Transfers Out                         | \$      | 109,002,861  | \$ | 134,002,861    | \$ | 25,000,000  | 22.94 %   |
| Total Budgeted Expenditures & Transfers Out | \$      | 622,840,094  | \$ | 656,698,565    | \$ | 33,858,472  | 5.44 %    |

## The Texas State University System

#### Table C 2 Auxiliary Funds Budgeted Expenditures

|   | FY 2021            |                          | FY 2021 |                          |         | Variance  |                   |  |
|---|--------------------|--------------------------|---------|--------------------------|---------|-----------|-------------------|--|
|   | APP                | ROVED BUDGET             | ADJ     | USTED BUDGET             |         | DOLLAR    | PERCENT           |  |
| Athletic Fee                                | \$                 | 28,992,952               | ¢       | 29,039,788               | \$      | 46,836    | 0.16 %            |  |
| Medical Service Fee                         | \$                 | 8,606,939                | Ψ<br>\$ | 8,606,939                | Ψ<br>\$ |           | - %               |  |
| Student Service Fee                         | \$<br>\$           | 17,831,378               |         | 17,877,957               |         | 46,579    | 0.26 %            |  |
| Recreational Sport Fee                      | φ<br>\$            | 6,006,916                |         | 6,005,916                | φ<br>\$ | (1,000)   | (0.02)%           |  |
| Student Center Fee                          | \$<br>\$           | 8,332,708                | Ψ<br>\$ | 8,352,141                |         | 19,433    | 0.23 %            |  |
| Student Bus Fee                             | \$                 | 6,372,730                | Ψ<br>\$ | 6,647,730                | Ψ<br>\$ | 275,000   | 4.32 %            |  |
| ID Card Fee                                 | \$<br>\$           | 385,500                  | Ψ<br>\$ | 428,987                  | Ψ<br>\$ | 43,487    | 11.28 %           |  |
| Total Fee Based Expenditures                | \$                 | 76,529,123               |         | 76,959,458               |         | 430,335   | 0.56 %            |  |
| Housing                                     | ¢                  | E0 E19 442               | ¢       | E0 E19 442               | ¢       |           | - %               |  |
| Housing<br>Dining                           | \$<br>\$           | 50,518,443<br>34,597,834 |         | 50,518,443<br>34,854,753 |         | - 256,919 | - %<br>0.74 %     |  |
| Parking                                     | ъ<br>\$            | 5,680,732                |         | 6,316,445                | ծ<br>\$ | 635,713   | 0.74 %            |  |
| Athletics                                   | ъ<br>\$            | 25,442,147               |         | 27,729,224               | ծ<br>\$ | 2,287,077 | 8.99 %            |  |
| Bookstore                                   | э<br>\$            | 4,258,116                |         | 4,401,539                | գ<br>\$ | 143,424   | 3.37 %            |  |
| Other                                       | ъ<br>\$            | 4,238,118                | ъ<br>\$ | 4,401,539                | э<br>\$ | 1,638,662 | 3.37 %<br>10.49 % |  |
| Total Sales & Services Based Expenditures   | <del>3</del><br>\$ | 136,116,555              |         | 141,078,350              |         | 4,961,795 | 3.65 %            |  |
| Total Sales & Services Dased Experiditules  | Ψ                  | 130,110,333              | Ψ       | 141,070,000              | Ψ       | 4,901,793 | 5.05 /0           |  |
| Transfers Out                               |                    |                          |         |                          |         |           |                   |  |
| Debt Service                                |                    |                          |         |                          |         |           |                   |  |
| Medical Service                             | \$                 | 931,064                  | \$      | 931,064                  | \$      | -         | - %               |  |
| Athletics                                   | \$                 | 7,553,615                | \$      | 7,553,615                | \$      | -         | - %               |  |
| Student Center                              | \$                 | 5,359,447                | \$      | 5,359,447                | \$      | -         | - %               |  |
| Student Service                             | \$                 | 1,463,350                | \$      | 1,463,350                | \$      | -         | - %               |  |
| Housing                                     | \$                 | 30,349,865               | \$      | 30,349,865               | \$      | -         | - %               |  |
| Dining                                      | \$                 | 2,037,781                | \$      | 2,037,781                | \$      | -         | - %               |  |
| Parking and Public Safety                   | \$                 | 5,259,859                | \$      | 5,259,859                | \$      | -         | - %               |  |
| Recreational Sports                         | \$                 | 3,881,822                | \$      | 3,881,822                | \$      | -         | - %               |  |
| Other                                       | \$                 | 231,314                  | \$      | 231,314                  | \$      | -         | - %               |  |
| Real Estate Rental                          | \$                 | 251,665                  | \$      | 251,665                  | \$      | -         | - %               |  |
| Vending                                     | \$                 | 300,000                  | \$      | 300,000                  | \$      | -         | - %               |  |
| Designated Funds                            | \$                 | 889,372                  | \$      | 889,372                  | \$      | -         | - %               |  |
| Other                                       | \$                 | 768,250                  | \$      | 768,250                  | \$      | -         | - %               |  |
| Total Transfers Out                         | \$                 | 59,277,405               | \$      | 59,277,405               | \$      | -         | - %               |  |
| Total Budgeted Expenditures & Transfers Out | \$                 | 271,923,083              | \$      | 277,315,213              | \$      | 5,392,130 | 1.98 %            |  |

# Lamar University

# Table A 2Educational and General FundsBudget Adjustments (as of August 31)

|   | FY 2021 |                 |    | FY 2021         | Variance |                |   |         |      |
|---|---------|-----------------|----|-----------------|----------|----------------|---|---------|------|
|   | APPI    | APPROVED BUDGET |    | ADJUSTED BUDGET |          | DOLLAR PERCENT |   | PERCENT | Note |
| Instruction Support                         | \$      | 54,362,566      | \$ | 54,362,566      | \$       |                | _ | - %     |      |
| Research / Organized Research               | \$      | 2,791,561       |    | 2,791,561       |          |                | - | - %     |      |
| Public Service                              | \$      | 303,444         | \$ | 303,444         | \$       |                | - | - %     |      |
| Academic Support                            | \$      | 4,680,586       | \$ | 4,680,586       | \$       |                | - | - %     |      |
| Student Service Support                     | \$      | 6,905,391       | \$ | 6,905,391       | \$       |                | - | - %     |      |
| Institutional Support                       | \$      | 19,065,283      | \$ | 19,065,283      | \$       |                | - | - %     |      |
| Plant Support                               | \$      | 5,388,115       | \$ | 5,388,115       | \$       |                | - | - %     |      |
| Scholarships & Fellowships                  | \$      | -               | \$ | -               | \$       |                | - | - %     |      |
| Total Expenditures                          | \$      | 93,496,946      | \$ | 93,496,946      | \$       |                | - | - %     |      |
| Transfers Out                               |         |                 |    |                 |          |                |   |         |      |
| TPEG  | \$      | 3,025,410       | \$ | 3,025,410       | \$       |                | - | - %     |      |
| TRB Debt Service                            | \$      | 6,405,349       | \$ | 6,405,349       | \$       |                | - | - %     |      |
| HEF - Debt Service                          | \$      | -               | \$ | -               | \$       |                | - | - %     |      |
| HEF - Plant                                 | \$      | 7,741,181       | \$ | 7,741,181       | \$       |                | - | - %     |      |
| Other                                       | \$      | 183,442         | \$ | 183,442         | \$       |                | - | - %     |      |
| Total Transfers Out                         | \$      | 17,355,382      | \$ | 17,355,382      | \$       |                | - | - %     |      |
| Total Budgeted Expenditures & Transfers Out | \$      | 110,852,328     | \$ | 110,852,328     | \$       |                | - | - %     |      |

# Lamar University

## Table B 2

**Designated Funds** 

## Budget Adjustments (as of August 31)

|  | FY 2021 |              |    | FY 2021       | Variance      |         |     |  |
|--|---------|--------------|----|---------------|---------------|---------|-----|--|
|  | APPF    | ROVED BUDGET | A  | JUSTED BUDGET | DOLLAR        | PERCENT | Not |  |
| Instruction Support                        | \$      | 31,625,491   | \$ | 31,625,491    | \$<br>-       | - %     |     |  |
| Research / Organized Research              | \$      | 162,191      |    | 162,191       | -             | - %     |     |  |
| Public Service                             | \$      | 496,612      |    | 496,612       | -             | - %     |     |  |
| Academic Support                           | \$      | 14,535,376   | \$ | 14,764,376    | 229,000       | 1.58 %  |     |  |
| Student Support                            | \$      | 5,026,568    | \$ | 5,026,568     | \$<br>-       | - %     |     |  |
| Institutional Support                      | \$      | 7,578,116    | \$ | 7,697,336     | \$<br>119,220 | 1.57 %  |     |  |
| Plant Support                              | \$      | 8,593,612    | \$ | 8,660,052     | \$<br>66,440  | 0.77 %  |     |  |
| Scholarships & Fellowships                 | \$      | 14,631,410   | \$ | 14,631,410    | \$<br>-       | - %     |     |  |
| otal Expenditures                          | \$      | 82,649,376   | \$ | 83,064,036    | \$<br>414,660 | 0.50 %  |     |  |
| ransfers Out                               |         |              |    |               |               |         |     |  |
| System Assessment                          | \$      | 1,744,440    | \$ | 1,744,440     | \$<br>-       | - %     |     |  |
| Debt Service                               | \$      | 204,841      | \$ | 204,841       | \$<br>-       | - %     |     |  |
| E&G  | \$      | 14,250,000   | \$ | 14,250,000    | \$<br>-       | - %     |     |  |
| Auxiliary                                  | \$      | 9,051,789    | \$ | 9,051,789     | \$<br>-       | - %     |     |  |
| Other                                      | \$      | -            | \$ | -             | \$<br>-       | - %     |     |  |
| otal Transfers Out                         | \$      | 25,251,070   | \$ | 25,251,070    | \$<br>-       | - %     |     |  |
| otal Budgeted Expenditures & Transfers Out | \$      | 107,900,446  | \$ | 108,315,106   | \$<br>414,660 | 0.38 %  |     |  |

## Lamar University

#### Table C 2

## Auxiliary Funds

## Budget Adjustments (as of August 31)

|  | FY 2021   |                | FY 2021  |                     | Variance |       |            |      |
|--|-----------|----------------|----------|---------------------|----------|-------|------------|------|
|  | APPR      | OVED BUDGET    | ADJUSTE  | D BUDGET            | DOLLAR   |       | PERCENT    | Note |
| Athletic Fee                               | \$        | -              | ¢        | - \$                |          |       | - %        |      |
| Medical Service Fee                        | ծ<br>\$   | -<br>1,378,902 |          | - ٦<br>\$ 1,378,902 |          | -     | - %<br>- % |      |
| Student Service Fee                        | ф<br>Ф    |                |          |                     |          | -     | - %<br>- % |      |
|  | Ф<br>Ф    | 1,507,429      |          | 1,507,429 \$        |          | -     |            |      |
| Recreational Sport Fee                     | <b>Þ</b>  | 1,062,742      |          | 1,062,742 \$        |          | -     | - %        |      |
| Student Center Fee                         | \$        | 784,816        |          | 784,816 \$          |          | -     | - %        |      |
| Student Bus Fee                            | \$        | -              | \$       | - \$                |          | -     | - %        |      |
| ID Card Fee                                | \$        |                | \$       | - \$                |          | -     | - %        |      |
| otal Fee Based Expenditures                | \$        | 4,733,889      | \$       | 4,733,889 \$        | 5        | -     | - %        |      |
| Housing                                    | \$        | 5,184,524      | ¢        | 5,184,524 \$        |          |       | - %        |      |
| Dining                                     | φ<br>Φ    | 5,150,905      |          | 5,164,524 \$        |          | -     | - %<br>- % |      |
|  | ው<br>ው    |                |          |                     |          | -     | - %<br>- % |      |
| Parking                                    | <b>ቅ</b>  | 177,209        |          | 177,209 \$          |          | -     |            |      |
| Athletics                                  | \$        | 13,608,131     |          | 13,608,131 \$       |          | -     | - %        |      |
| Bookstore                                  | \$        |                | \$       | - \$                |          | -     | - %        |      |
| Other                                      | \$        | 1,392,500      |          | 1,402,600 \$        |          | 0,100 | 0.73 %     |      |
| otal Sales & Services Based Expenditures   | \$        | 25,513,269     | \$       | 25,523,369 \$       | i 1      | 0,100 | 0.04 %     |      |
| ransfers Out                               |           |                |          |                     |          |       |            |      |
| Debt Service                               |           |                |          |                     |          |       |            |      |
| Medical Service                            | \$        |                | \$       | - \$                |          | -     | - %        |      |
| Athletics                                  | \$        | 1,576,250      | \$       | 1,576,250 \$        | 5        | -     | - %        |      |
| Student Center                             | \$        | 1,525,087      | \$       | 1,525,087 \$        | 5        | -     | - %        |      |
| Student Service                            | \$        | -              | \$       | - \$                | 5        | -     | - %        |      |
| Housing                                    | \$        | 5,098,899      | \$       | 5,098,899 \$        | ;        | -     | - %        |      |
| Dining                                     | \$        | 311,695        | \$       | 311,695 \$          | ;        | -     | - %        |      |
| Parking and Public Safety                  | \$        | -              | \$       | - \$                | 5        | -     | - %        |      |
| Recreational Sports                        | \$        | 1,413,032      | \$       | 1,413,032 \$        |          | -     | - %        |      |
| Other                                      | \$        | -              | \$       | - \$                |          | -     | - %        |      |
| Real Estate Rental                         | \$        | -              | \$       | - \$                |          | -     | - %        |      |
| Vending                                    | \$        | -              | \$       | - \$                |          | -     | - %        |      |
| Designated Funds                           | Š         |                | \$       | 889,372 \$          |          | -     | - %        |      |
| Other                                      | \$        |                | \$       | - \$                |          | -     | - %        |      |
| Total Transfers Out                        | <u>\$</u> | 10,814,335     | 1        | 10,814,335 \$       |          |       | - %        |      |
|  | Ψ         | 10,014,000     |          | 10,014,000 4        | ,        |       | - 70       |      |
| otal Budgeted Expenditures & Transfers Out | \$        | 41,061,493     | <b>^</b> | 41,071,593 \$       |          | 0,100 | 0.02 %     |      |

## Sam Houston State University

## Table A 2 Educational and General Funds Budget Adjustments (as of August 31)

|   | FY 2021 |              |    | FY 2021       |    | Variance |         |    |
|---|---------|--------------|----|---------------|----|----------|---------|----|
|   | APPF    | ROVED BUDGET | AD | JUSTED BUDGET |    | DOLLAR   | PERCENT | No |
| Instruction Support                         | \$      | 64,925,500   | ¢  | 64,925,500    | ¢  | _        | - %     |    |
| Research / Organized Research               | Ψ<br>¢  | 891,859      |    | 891,859       |    | _        | - %     |    |
| Public Service                              | Ψ<br>¢  | 5,942,552    |    | 5,998,552     |    | 56,000   | 0.94 %  |    |
| Academic Support                            | \$      | 23,166,144   |    | 23,166,144    | -  |          | - %     |    |
| Student Service Support                     | \$      | 5,787,347    |    | 5,787,347     |    | -        | - %     |    |
| Institutional Support                       | \$      | 8,038,804    |    | 8,038,804     |    | -        | - %     |    |
| Plant Support                               | \$      | 8,302,325    |    | 8,302,325     |    | -        | - %     |    |
| Scholarships & Fellowships                  | \$      | 3,000        |    | 3,000         |    | -        | - %     |    |
| Total Expenditures                          | \$      | 117,057,530  |    | 117,113,531   |    | 56,000   | 0.05 %  |    |
| Transfers Out                               |         |              |    |               |    |          |         |    |
| TPEG  | \$      | 4,245,669    | \$ | 4,245,669     | \$ | -        | - %     |    |
| TRB Debt Service                            | \$      | 5,519,969    |    | 5,519,969     |    | -        | - %     |    |
| HEF - Debt Service                          | \$      | 4,392,360    |    | 4,392,360     |    | -        | - %     |    |
| HEF - Plant                                 | \$      | -            | \$ | -             | \$ | -        | - %     |    |
| Other                                       | \$      | -            | \$ | -             | \$ | -        | - %     |    |
| Total Transfers Out                         | \$      | 14,157,998   | \$ | 14,157,998    | \$ | -        | - %     |    |
| Fotal Budgeted Expenditures & Transfers Out | \$      | 131,215,528  | \$ | 131,271,529   | \$ | 56,000   | 0.04 %  |    |

# Sam Houston State University

## Table B 2 Designated Funds Budget Adjustments (as of August 31)

|   | FY 2021 |                 |    | FY 2021         |    | Variance  |         |      |
|---|---------|-----------------|----|-----------------|----|-----------|---------|------|
|   | APP     | APPROVED BUDGET |    | ADJUSTED BUDGET |    | DOLLAR    | PERCENT | Note |
|   | •       |                 | •  | 44,000,007      | •  | 4 000 047 |         |      |
| Instruction Support                         | \$      | 40,819,850      |    | 41,900,667      |    | 1,080,817 | 2.65 %  |      |
| Research / Organized Research               | \$      | 4,284,694       | \$ | 4,284,694       | \$ | 0         | 0.00 %  |      |
| Public Service                              | \$      | 1,185,986       | \$ | 1,306,943       | \$ | 120,957   | 10.20 % |      |
| Academic Support                            | \$      | 42,346,366      | \$ | 42,850,505      | \$ | 1,095,211 | 2.59 %  |      |
| Student Support                             | \$      | 15,287,833      | \$ | 15,998,835      | \$ | 119,930   | 0.78 %  |      |
| Institutional Support                       | \$      | 19,268,063      | \$ | 20,147,518      | \$ | 879,455   | 4.56 %  |      |
| Plant Support                               | \$      | 12,568,841      | \$ | 13,473,214      | \$ | 904,373   | 7.20 %  | 1    |
| Scholarships & Fellowships                  | \$      | 22,972,242      | \$ | 23,065,337      | \$ | 93,095    | 0.41 %  |      |
| Total Expenditures                          | \$      | 158,733,874     | \$ | 163,027,713     | \$ | 4,293,838 | 2.71 %  |      |
| Transfers Out                               |         |                 |    |                 |    |           |         |      |
| System Assessment                           | \$      | 2,820,259       | \$ | 2,820,259       | \$ | -         | - %     |      |
| Debt Service                                | \$      | 10,644,396      | \$ | 10,644,396      | \$ | -         | - %     |      |
| E&G   | \$      | -               | \$ | -               | \$ | -         | - %     |      |
| Auxiliary                                   | \$      | -               | \$ | -               | \$ | -         | - %     |      |
| Other                                       | \$      | -               | \$ | -               | \$ | -         | - %     |      |
| Total Transfers Out                         | \$      | 13,464,655      | \$ | 13,464,655      | \$ | -         | - %     |      |
| Total Budgeted Expenditures & Transfers Out | \$      | 172,198,529     | \$ | 176,492,368     | \$ | 4,293,838 | 2.49 %  |      |

# Sam Houston State University

# Table B 2Designated FundsBudget Adjustments (as of August 31)

|                    |                  |    | AMOUNT             |   |
|--------------------|------------------|----|--------------------|---|
| NOTE               | ITEM DESCRIPTION | C  | CHANGED            | EXPLANATION   |
| 1 Plant Support \$ |                  | \$ | 904,373.00 Using a | dditional income and reserves to cover various projects |

#### Sam Houston State University

|  |      | FY 2021          |                  | FY 2021       | Variance  |         |   |
|--|------|------------------|------------------|---------------|-----------|---------|---|
|  | APPF | ROVED BUDGET     | ADJU             | STED BUDGET   | DOLLAR    | PERCENT | N |
|  |      |                  |                  |               |           |         |   |
| Athletic Fee                               | \$   | 9,849,932        |                  | 9,849,932 \$  | -         | - %     |   |
| Medical Service Fee                        | \$   | 3,253,311        |                  | 3,253,311 \$  | -         | - %     |   |
| Student Service Fee                        | \$   | 7,253,199        |                  | 7,296,698 \$  | 43,499    | 0.60 %  |   |
| Recreational Sport Fee                     | \$   | -                |                  | - \$          | -         | - %     |   |
| Student Center Fee                         | \$   | 2,511,839        | \$               | 2,511,839 \$  | -         | - %     |   |
| Student Bus Fee                            | \$   | -                | \$               | - \$          | -         | - %     |   |
| ID Card Fee                                | \$   | -                | \$               | - \$          | -         | - %     |   |
| otal Fee Based Expenditures                | \$   | 22,868,281       | \$               | 22,911,780 \$ | 43,499    | 0.19 %  |   |
| Housing                                    | \$   | 11,459,212       | \$               | 11,459,212 \$ | -         | - %     |   |
| Dining                                     | \$   | 13,262,390       |                  | 13,262,390 \$ | -         | - %     |   |
| Parking                                    | \$   | 2,610,703        | \$               | 2,746,416 \$  | 135,713   | 5.20 %  |   |
| Athletics                                  | \$   | 3,069,000        | \$               | 3,069,000 \$  | -         | - %     |   |
| Bookstore                                  | \$   | 1,406,732        | \$               | 1,532,656 \$  | 125,924   | 8.95 %  |   |
| Other                                      | \$   | 7,830,925        | \$               | 8,641,653 \$  | 810,727   | 10.35 % |   |
| otal Sales & Services Based Expenditures   | \$   | 39,638,962       | \$               | 40,711,326 \$ | 1,072,364 | 2.71 %  |   |
| ransfers Out                               |      |                  |                  |               |           |         |   |
| Debt Service                               |      |                  |                  |               |           |         |   |
| Medical Service                            | \$   | 554,100          | \$               | 554,100 \$    | -         | - %     |   |
| Athletics                                  | \$   | 125,000          | \$               | 125,000 \$    | -         | - %     |   |
| Student Center                             | \$   | 1,594,000        | \$               | 1,594,000 \$  | -         | - %     |   |
| Student Service                            | \$   | 1,463,350        | \$               | 1,463,350 \$  | -         | - %     |   |
| Housing                                    | \$   | 8,026,673        | \$               | 8,026,673 \$  | -         | - %     |   |
| Dining                                     | \$   | 583,228          | \$               | 583,228 \$    | -         | - %     |   |
| Parking and Public Safety                  | \$   | 1,029,297        | \$               | 1,029,297 \$  | -         | - %     |   |
| Recreational Sports                        | \$   | -                | \$               | - \$          | -         | - %     |   |
| Other                                      | \$   | -                | \$               | - \$          | -         | - %     |   |
| Real Estate Rental                         | \$   | 251,665          | \$               | 251,665 \$    | -         | - %     |   |
| Vending                                    | \$   | 300,000          |                  | 300,000 \$    | -         | - %     |   |
| Designated Funds                           | \$   | -                | \$               | - \$          | -         | - %     |   |
| Other                                      | \$   | -                |                  | - \$          | -         | - %     |   |
| otal Transfers Out                         | \$   | 13,927,313       |                  | 13,927,313 \$ | -         | - %     |   |
| otal Budgeted Expenditures & Transfers Out | \$   | 18<br>76,434,556 | 3 <u>1</u><br>\$ | 77,550,419 \$ | 1,115,863 | 1.46 %  |   |

## Sam Houston State University

#### Table C 2

|         |                  |    | AMOUNT     |  |
|---------|------------------|----|------------|--|
| NOTE    | ITEM DESCRIPTION | C  | HANGED     | EXPLANATION  |
| 1 Other |                  | \$ | 810,727.00 | Using additional income and reserves to cover operational expenses and |
|         |                  |    |            | projects   |

|   |      | FY 2021      |    | FY 2021         |    | Variance    |         |      |
|---|------|--------------|----|-----------------|----|-------------|---------|------|
|   | APPI | ROVED BUDGET | 4  | ADJUSTED BUDGET |    | DOLLAR      | PERCENT | Note |
| Instruction Support                         | \$   | 170,735,387  | ¢  | 169,086,190     | ¢  | (1,649,197) | (0.97)% |      |
|   |      |              |    |                 |    | · · · · ·   |         |      |
| Research / Organized Research               | \$   | 25,686,045   |    | 25,560,998      |    | (125,047)   | (0.49)% |      |
| Public Service                              | \$   | 187,471      |    | 187,471         |    | -           | - %     |      |
| Academic Support                            | \$   | 11,826,223   | \$ | 11,716,074      | \$ | (110,150)   | (0.93)% |      |
| Student Service Support                     | \$   | 7,286,262    | \$ | 6,920,607       | \$ | (365,655)   | (5.02)% | (1)  |
| Institutional Support                       | \$   | 4,492,244    | \$ | 7,478,921       | \$ | 2,986,677   | 66.49 % | (2)  |
| Plant Support                               | \$   | 12,807,557   | \$ | 12,965,715      | \$ | 158,158     | 1.23 %  |      |
| Scholarships & Fellowships                  | \$   | 6,211,340    | \$ | 6,324,380       | \$ | 113,040     | 1.82 %  |      |
| Total Expenditures                          | \$   | 239,232,528  | \$ | 240,240,354     | \$ | 1,007,827   | 0.42 %  |      |
| Transfers Out                               |      |              |    |                 |    |             |         |      |
| TPEG  | \$   | 6,307,400    | \$ | 6,307,400       | \$ | -           | - %     |      |
| TRB Debt Service                            | \$   | 16,777,480   | \$ | 16,777,480      | \$ | -           | - %     |      |
| HEF - Debt Service                          | \$   | 5,657,621    | \$ | 5,657,621       | \$ | -           | - %     |      |
| HEF - Plant                                 | \$   | 31,425,428   | \$ | 31,425,428      | \$ | -           | - %     |      |
| Other                                       | \$   | -            | \$ | -               | \$ | -           | - %     |      |
| Total Transfers Out                         | \$   | 60,167,929   | \$ | 60,167,929      | \$ | -           | - %     |      |
| Total Budgeted Expenditures & Transfers Out | \$   | 299,400,457  | \$ | 300,408,283     | \$ | 1,007,827   | 0.34 %  |      |

|               |                  | AMOUNT      |  |
|---------------|------------------|-------------|--|
| NOTE          | ITEM DESCRIPTION | CHANGED     | EXPLANATION  |
| (1) Transfers |                  | -\$365,655  | \$300K staff salary reconciliation   |
| (2) Transfers |                  | \$2,986,677 | \$1.9M staff salary reconciliation; \$900K summer graduate funding; \$100K VSIP repayment reconciliation |

|   |         | FY 2021      |    | FY 2021         |    | Variance    |           |      |
|---|---------|--------------|----|-----------------|----|-------------|-----------|------|
|   | APPI    | ROVED BUDGET |    | ADJUSTED BUDGET |    | DOLLAR      | PERCENT   | Note |
| Instruction Support                         | \$      | 38,960,275   | ¢  | 43,456,621      | ¢  | 4,496,346   | 11.54 %   | (1)  |
| Research / Organized Research               | Ψ<br>\$ | 15,842,080   |    | 17,414,337      |    | 1,572,257   | 9.92 %    | (1)  |
| -   |         |              |    |                 |    |             |           |      |
| Public Service                              | \$      | 1,101,117    |    | 1,317,960       |    | 216,843     | 19.69 %   | (3)  |
| Academic Support                            | \$      | 37,632,201   | \$ | 38,076,026      | \$ | 443,825     | 1.18 %    |      |
| Student Support                             | \$      | 10,359,923   | \$ | 12,493,857      | \$ | 2,133,935   | 20.60 %   | (4)  |
| Institutional Support                       | \$      | 64,373,073   | \$ | 57,719,097      | \$ | (6,653,976) | (10.34)%  | (5)  |
| Plant Support                               | \$      | 35,263,164   | \$ | 37,012,435      | \$ | 1,749,270   | 4.96 %    |      |
| Scholarships & Fellowships                  | \$      | 44,851,899   | \$ | 44,993,279      | \$ | 141,381     | 0.32 %    |      |
| Total Expenditures                          | \$      | 248,383,732  | \$ | 252,483,613     | \$ | 4,099,881   | 1.65 %    |      |
| Transfers Out                               |         |              |    |                 |    |             |           |      |
| System Assessment                           | \$      | 5,086,755    | \$ | 5,086,755       | \$ | -           | - %       |      |
| Debt Service                                | \$      | 3,069,807    | \$ | 3,069,807       | \$ | -           | - %       |      |
| E&G   | \$      | 53,638,044   | \$ | 53,638,044      | \$ | -           | - %       |      |
| Auxiliary                                   | \$      | 6,244,424    | \$ | 6,244,424       | \$ | -           | - %       |      |
| Other                                       | \$      | 567,738      | \$ | 25,567,738      | \$ | 25,000,000  | 4403.44 % | (6)  |
| Total Transfers Out                         | \$      | 68,606,768   | \$ | 93,606,768      | \$ | 25,000,000  | 36.44 %   |      |
| Total Budgeted Expenditures & Transfers Out | \$      | 316,990,500  | \$ | 346,090,381     | \$ | 29,099,881  | 9.18 %    |      |

## Table B 2Designated FundsBudget Adjustments (as of August 31)

| NOTE | ITEM DESCRIPTION                              | AMOUNT<br>CHANGED | EXPLANATION  |
|------|---|-------------------|--|
| (1)  | Use of reserves/Revenue recognition           | \$4,496,346       | \$2.4M use of ECF reserves to fund faculty salaries; \$1.1M recognition of additional income to fund operations for multiple departments   |
| (2)  | Use of reserves/Revenue recognition/Transfers | \$1,572,257       | \$788k recognition of additional income to fund operations for multiple departments;<br>\$230k use of reserves for digital storage, EARDC; \$550k transfers to other functional<br>areas             |
| (3)  | Revenue recognition                           | \$216,843         | \$200K recognition of additional income to fund operations for multiple departments  |
| (4)  | Revenue recognition/Transfers                 | \$2,133,935       | \$900K recognition of additional income to fund operations for multiple departments;<br>\$800K branding launch; \$400K for Interpreter Services and summer costs for<br>accommodations               |
| (5)  | Transfers                                     | -\$6,653,976      | \$2.8M VSIP recovery reconciliation; \$3.8M transfers to other functional areas (\$1M freeze recovery, \$800K branding launch, \$750K staff salary reconciliation, \$300K insurance premium funding) |
| (6)  | Use of reserves                               | \$25,000,000      | \$25M for Operating Cash Quasi Endowment   |

|   |      | FY 2021      |                | FY 2021       | Variance        |         |      |
|---|------|--------------|----------------|---------------|-----------------|---------|------|
|   | APPI | ROVED BUDGET | AD             | JUSTED BUDGET | DOLLAR          | PERCENT | Note |
|   |      |              |                |               |                 |         |      |
| Athletic Fee                                | \$   | 18,348,236   |                | 18,348,236    | -               | - %     |      |
| Medical Service Fee                         | \$   | 3,698,235    |                | 3,698,235     | -               | - %     |      |
| Student Service Fee                         | \$   | 6,920,821    | \$             | 6,920,821     | \$<br>-         | - %     |      |
| Recreational Sport Fee                      | \$   | 4,229,786    | \$             | 4,229,786     | \$<br>-         | - %     |      |
| Student Center Fee                          | \$   | 4,317,100    | \$             | 4,317,100     | \$<br>-         | - %     |      |
| Student Bus Fee                             | \$   | 6,372,730    | \$             | 6,647,730     | \$<br>275,000   | 4.32 %  |      |
| ID Card Fee                                 | \$   | 375,550      | \$             | 419,037       | \$<br>43,487    | 11.58 % |      |
| Total Fee Based Expenditures                | \$   | 44,262,457   | \$             | 44,580,944    | \$<br>318,487   | 0.72 %  |      |
| Housing                                     | \$   | 33,246,386   | \$             | 33,246,386    | \$<br>-         | - %     |      |
| Dining                                      | \$   | 14,474,427   |                | 14,474,427    | -               | - %     |      |
| Parking                                     | \$   | 2,712,038    | \$             | 3,212,038     | 500,000         | 18.44 % | (1   |
| Athletics                                   | \$   | 8,749,891    | \$             | 11,036,968    | 2,287,077       | 26.14 % | (2   |
| Bookstore                                   | \$   | 2,768,686    |                | 2,786,186     | 17,500          | 0.63 %  |      |
| Other                                       | \$   | 6,303,907    | \$             | 7,076,741     | \$<br>772,835   | 12.26 % | (3   |
| Total Sales & Services Based Expenditures   | \$   | 68,255,334   | \$             | 71,832,746    | \$<br>3,577,412 | 5.24 %  |      |
| Transfers Out                               |      |              |                |               |                 |         |      |
| Debt Service                                |      |              |                |               |                 |         |      |
| Medical Service                             | \$   | 376,964      | \$             | 376,964       | \$<br>-         | - %     |      |
| Athletics                                   | \$   | 5,631,605    | \$             | 5,631,605     | \$<br>-         | - %     |      |
| Student Center                              | \$   | 2,240,360    | \$             | 2,240,360     | \$<br>-         | - %     |      |
| Student Service                             | \$   | -            |                |               | \$<br>-         | - %     |      |
| Housing                                     | \$   | 15,852,614   | \$             | 15,852,614    | \$<br>-         | - %     |      |
| Dining                                      | \$   | 1,142,858    | \$             | 1,142,858     | \$<br>-         | - %     |      |
| Parking and Public Safety                   | \$   | 4,230,562    | \$             | 4,230,562     | \$<br>-         | - %     |      |
| Recreational Sports                         | \$   | 2,405,550    | \$             | 2,405,550     | \$<br>-         | - %     |      |
| Other                                       | \$   | 231,314      | \$             | 231,314       | \$<br>-         | - %     |      |
| Real Estate Rental                          | \$   | -            | \$             | -             | \$<br>-         | - %     |      |
| Vending                                     | \$   | -            | \$             | -             | \$<br>-         | - %     |      |
| Designated Funds                            | \$   | -            | \$             | -             | \$<br>-         | - %     |      |
| Other                                       | \$   | 725,000      | \$             | 725,000       | \$<br>-         | - %     |      |
| Total Transfers Out                         | \$   | 32,836,828   | \$             | 32,836,828    | \$<br>-         | - %     |      |
| Total Budgeted Expenditures & Transfers Out | \$   | 145,354,619  | <del>3</del> 7 | 149,250,518   | \$<br>3,895,899 | 2.68 %  |      |

|            |                  | AMOUNT      |   |
|------------|------------------|-------------|---|
| NOTE       | ITEM DESCRIPTION | CHANGED     | EXPLANATION   |
| (1) Use of | reserves         | \$500,000   | \$500K use of Parking reserves for operations                           |
| (2) Use of | reserves         | \$2,287,077 | \$2M use of Athletics reserves for construction projects                |
| (3) Recog  | nize revenue     | \$772,835   | \$725K recognition of interest income revenue to cover vending expenses |

### Sul Ross State University

|   |         | FY 2021      | F     | FY 2021    | Varian | се |         |      |
|---|---------|--------------|-------|------------|--------|----|---------|------|
|   | APPF    | ROVED BUDGET | ADJUS | TED BUDGET | DOLLAR |    | PERCENT | Note |
| Instruction Support                         | \$      | 7,297,524    | \$    | 7,297,524  | \$     | _  | - %     |      |
| Research / Organized Research               | Ψ<br>\$ | 344,249      |       | 344,249    |        | _  | - %     |      |
| Public Service                              | \$      | 222,592      |       | 222,592    |        | -  | - %     |      |
| Academic Support                            | \$      | 1,598,308    |       | 1,598,308  |        | -  | - %     |      |
| Student Service Support                     | \$      | 1,482,132    |       | 1,482,132  |        | -  | - %     |      |
| Institutional Support                       | \$      | 4,311,612    |       | 4,311,612  |        | -  | - %     |      |
| Plant Support                               | \$      | 1,633,591    |       | 1,633,591  |        | -  | - %     |      |
| Scholarships & Fellowships                  | \$      |              | \$    | -          | \$     | -  | - %     |      |
| Fotal Expenditures                          | \$      | 16,890,008   | \$    | 16,890,008 | \$     | -  | - %     |      |
| ransfers Out                                |         |              |       |            |        |    |         |      |
| TPEG  | \$      | 317,663      | \$    | 317,663    | \$     | -  | - %     |      |
| TRB Debt Service                            | \$      | 1,493,487    | \$    | 1,493,487  |        | -  | - %     |      |
| HEF - Debt Service                          | \$      | -            | \$    | -          | \$     | -  | - %     |      |
| HEF - Plant                                 | \$      | -            | \$    | -          | \$     | -  | - %     |      |
| Other                                       | \$      | -            | \$    | -          | \$     | -  | - %     |      |
| Total Transfers Out                         | \$      | 1,811,150    | \$    | 1,811,150  | \$     | -  | - %     |      |
| Fotal Budgeted Expenditures & Transfers Out | \$      | 18,701,158   | \$    | 18,701,158 | \$     | -  | - %     |      |

## Sul Ross State University

|  |          | FY 2021     |      | FY 2021      | _  | Varian | се |         |      |
|--|----------|-------------|------|--------------|----|--------|----|---------|------|
|  | APPR     | OVED BUDGET | ADJU | JSTED BUDGET |    | DOLLAR |    | PERCENT | Note |
| Instruction Support                        | \$       | 961,088     | \$   | 961,088      | \$ |        | _  | - %     |      |
| Research / Organized Research              | \$<br>\$ | 200,690     |      | 200,690      |    |        | _  | - %     |      |
| Public Service                             | \$       | 12,911      |      | 12,911       |    |        | -  | - %     |      |
| Academic Support                           | \$       | 443,567     |      | 443,567      |    |        | -  | - %     |      |
| Student Support                            | \$       | 390,219     |      | 390,219      |    |        | -  | - %     |      |
| Institutional Support                      | \$       | 3,355,602   |      | 3,355,602    |    |        | -  | - %     |      |
| Plant Support                              | \$       | 1,411,993   |      | 1,411,993    |    |        | -  | - %     |      |
| Scholarships & Fellowships                 | \$       | 959,800     | \$   | 959,800      |    |        | -  | - %     |      |
| Fotal Expenditures                         | \$       | 7,735,870   | \$   | 7,735,870    | \$ |        | -  | - %     |      |
| Fransfers Out                              |          |             |      |              |    |        |    |         |      |
| System Assessment                          | \$       | 275,000     | \$   | 275,000      | \$ |        | -  | - %     |      |
| Debt Service                               | \$       | -           | \$   | -            | \$ |        | -  | - %     |      |
| E&G  | \$       | -           | \$   | -            | \$ |        | -  | - %     |      |
| Auxiliary                                  | \$       | -           | \$   | -            | \$ |        | -  | - %     |      |
| Other                                      | \$       | _           | \$   | _            | \$ |        | -  | - %     |      |
| Fotal Transfers Out                        | \$       | 275,000     | \$   | 275,000      | \$ |        | -  | - %     |      |
| otal Budgeted Expenditures & Transfers Out | \$       | 8,010,870   | \$   | 8,010,870    | \$ |        | -  | - %     |      |

#### Sul Ross State University

|  |                 | FY 2021     | F۱         | r 2021    |         | Variance |            |
|--|-----------------|-------------|------------|-----------|---------|----------|------------|
|  | APPR            | OVED BUDGET | ADJUST     | ED BUDGET |         | DOLLAR   | PERCENT    |
| Athletic Fee                               | \$              | 140,005     | ¢          | 140,005   | ¢       |          | - %        |
| Medical Service Fee                        | Ψ<br>\$         | 81,232      |            | 81,232    |         |          | - %        |
| Student Service Fee                        | Ψ<br>\$         | 739,000     |            | 739,000   |         | _        | - %        |
| Recreational Sport Fee                     | Ψ<br>\$         | 231,364     |            | 231,364   |         | _        | - %        |
| Student Center Fee                         | Ψ<br>\$         | 126,447     |            | 126,447   |         | -        | - %        |
| Student Bus Fee                            | ъ<br>\$         |             | ծ<br>\$    | 120,447   |         | -        | - %<br>- % |
| ID Card Fee                                |                 |             | ծ<br>\$    |           | ф<br>\$ | -        | - %<br>- % |
| otal Fee Based Expenditures                | <u>\$</u><br>\$ | 1,318,048   |            | 1,318,048 |         | -        | - %        |
| Jairee Baseu Expenditures                  | _Φ              | 1,510,040   | φ          | 1,310,040 | φ       | -        | - 70       |
| Housing                                    | \$              | 628,321     |            | 628,321   | \$      | -        | - %        |
| Dining                                     | \$              | 1,500,000   | \$         | 1,500,000 | \$      | -        | - %        |
| Parking                                    | \$              | 55,000      | \$         | 55,000    | \$      | -        | - %        |
| Athletics                                  | \$              | 15,125      | \$         | 15,125    | \$      | -        | - %        |
| Bookstore                                  | \$              | 20,000      | \$         | 20,000    | \$      | -        | - %        |
| Other                                      | \$              | 66,260      | \$         | 111,260   | \$      | 45,000   | 67.91 %    |
| otal Sales & Services Based Expenditures   | \$              | 2,284,706   | \$         | 2,329,706 | \$      | 45,000   | 1.97 %     |
| ransfers Out                               |                 |             |            |           |         |          |            |
| Debt Service                               |                 |             |            |           |         |          |            |
| Medical Service                            | \$              | -           |            |           | \$      | -        | - %        |
| Athletics                                  | \$              | 220,760     | \$         | 220,760   | \$      | -        | - %        |
| Student Center                             | \$              | -           | \$         | -         | \$      | -        | - %        |
| Student Service                            | \$              | -           | \$         | -         | \$      | -        | - %        |
| Housing                                    | \$              | 1,371,679   | \$         | 1,371,679 | \$      | -        | - %        |
| Dining                                     | \$              | -           | \$         | -         | \$      | -        | - %        |
| Parking and Public Safety                  | \$              | -           | \$         | -         | \$      | -        | - %        |
| Recreational Sports                        | \$              | 63,240      | \$         | 63,240    | \$      | -        | - %        |
| Other                                      | \$              | -           | \$         | -         | \$      | -        | - %        |
| Real Estate Rental                         | \$              | -           | \$         | -         | \$      | -        | - %        |
| Vending                                    | \$              | -           | \$         | -         | \$      | -        | - %        |
| Designated Funds                           | \$              | -           | \$         | -         | \$      | -        | - %        |
| Other                                      | \$              | -           | \$         |           | \$      | -        | - %        |
| otal Transfers Out                         | \$              | 1,655,679   | \$         | 1,655,679 | \$      | -        | - %        |
| otal Budgeted Expenditures & Transfers Out | \$              | 5,258,433   | ) <u>1</u> | 5,303,433 | ¢       | 45,000   | 0.86 %     |

### Sul Ross State University - Rio Grande College

|   |      | FY 2021     |      | FY 2021      | Variano | ce |         |      |
|---|------|-------------|------|--------------|---------|----|---------|------|
|   | APPR | OVED BUDGET | ADJI | JSTED BUDGET | DOLLAR  |    | PERCENT | Note |
| Instruction Support                         | \$   | 2,209,895   | \$   | 2,209,895    | \$      | -  | - %     |      |
| Research / Organized Research               | \$   | -           | \$   | -            | \$      | -  | - %     |      |
| Public Service                              | \$   | 121,434     | \$   | 121,434      | \$      | -  | - %     |      |
| Academic Support                            | \$   | 405,203     | \$   | 405,203      | \$      | -  | - %     |      |
| Student Service Support                     | \$   | 411,173     | \$   | 411,173      | \$      | -  | - %     |      |
| Institutional Support                       | \$   | 2,380,206   | \$   | 2,380,206    | \$      | -  | - %     |      |
| Plant Support                               | \$   | 1,096,245   | \$   | 1,096,245    | \$      | -  | - %     |      |
| Scholarships & Fellowships                  | \$   | -           | \$   | -            | \$      | -  | - %     |      |
| Total Expenditures                          | \$   | 6,624,156   | \$   | 6,624,156    | \$      | -  | - %     |      |
| Transfers Out                               |      |             |      |              |         |    |         |      |
| TPEG  | \$   | 123,820     | \$   | 123,820      | \$      | -  | - %     |      |
| TRB Debt Service                            | \$   | -           | \$   | -            | \$      | -  | - %     |      |
| HEF - Debt Service                          | \$   | -           | \$   | -            | \$      | -  | - %     |      |
| HEF - Plant                                 | \$   | -           | \$   | -            | \$      | -  | - %     |      |
| Other                                       | \$   | -           | \$   | -            | \$      | -  | - %     |      |
| Total Transfers Out                         | \$   | 123,820     | \$   | 123,820      | \$      | -  | - %     |      |
| Total Budgeted Expenditures & Transfers Out | \$   | 6,747,976   | \$   | 6,747,976    | \$<br>  | -  | - %     |      |

## Sul Ross State University - Rio Grande College

|   |      | FY 2021<br>APPROVED BUDGET A |    | FY 2021   |    | Varian | се |         |      |
|---|------|------------------------------|----|-----------|----|--------|----|---------|------|
|   | APPR |                              |    | ED BUDGET |    | DOLLAR |    | PERCENT | Note |
| Instruction Support                         | \$   | 223,900                      | \$ | 223,900   | \$ |        | _  | - %     |      |
| Research / Organized Research               | \$   |                              | \$ | -         | \$ |        | -  | - %     |      |
| Public Service                              | \$   | -                            | \$ | -         | \$ |        | -  | - %     |      |
| Academic Support                            | \$   | 200,200                      | \$ | 200,200   | \$ |        | -  | - %     |      |
| Student Support                             | \$   | 476,078                      | \$ | 476,078   | \$ |        | -  | - %     |      |
| Institutional Support                       | \$   | 1,199,712                    | \$ | 1,199,712 | \$ |        | -  | - %     |      |
| Plant Support                               | \$   | -                            | \$ | -         | \$ |        | -  | - %     |      |
| Scholarships & Fellowships                  | \$   | 123,820                      | \$ | 123,820   | \$ |        | -  | - %     |      |
| Total Expenditures                          | \$   | 2,223,710                    | \$ | 2,223,710 | \$ |        | -  | - %     |      |
| Transfers Out                               |      |                              |    |           |    |        |    |         |      |
| System Assessment                           | \$   | 68,949                       | \$ | 68,949    | \$ |        | -  | - %     |      |
| Debt Service                                | \$   | -                            | \$ | -         | \$ |        | -  | - %     |      |
| E&G   | \$   | -                            | \$ | -         | \$ |        | -  | - %     |      |
| Auxiliary                                   | \$   | -                            | \$ | -         | \$ |        | -  | - %     |      |
| Other                                       | \$   | -                            | \$ | -         | \$ |        | -  | - %     |      |
| Total Transfers Out                         | \$   | 68,949                       | \$ | 68,949    | \$ |        | -  | - %     |      |
| Total Budgeted Expenditures & Transfers Out | \$   | 2,292,659                    | \$ | 2,292,659 | \$ |        | -  | - %     |      |

#### Sul Ross State University - Rio Grande College

|  | FY 2021 |               | FY 2021         | Vari   | ance |         |
|--|---------|---------------|-----------------|--------|------|---------|
|  | APPRO   | OVED BUDGET   | ADJUSTED BUDGET | DOLLAR |      | PERCENT |
|  |         |               |                 |        |      |         |
| Athletic Fee                               | \$      | -             |                 | \$     | -    | - %     |
| Medical Service Fee                        | \$      | -             | •               | \$     | -    | - %     |
| Student Service Fee                        | \$      | 517,914       |                 |        | -    | - %     |
| Recreational Sport Fee                     | \$      |               | \$ -            | \$     | -    | - %     |
| Student Center Fee                         | \$      |               | \$-             | \$     | -    | - %     |
| Student Bus Fee                            | \$      | - :           | \$-             | \$     | -    | - %     |
| ID Card Fee                                | \$      | -             |                 | \$     | -    | - %     |
| otal Fee Based Expenditures                | \$      | 517,914       | \$ 517,914      | \$     | -    | - %     |
| Housing                                    | \$      | - :           | \$-             | \$     | -    | - %     |
| Dining                                     | \$      | - :           | \$-             | \$     | -    | - %     |
| Parking                                    | \$      | - 3           | \$-             | \$     | -    | - %     |
| Athletics                                  | \$      | - :           | \$-             | \$     | -    | - %     |
| Bookstore                                  | \$      | - :           | \$-             | \$     | -    | - %     |
| Other                                      | \$      | -             | \$-             | \$     | -    | - %     |
| tal Sales & Services Based Expenditures    | \$      | - :           | \$              | \$     | -    | - %     |
| ansfers Out                                |         |               |                 |        |      |         |
| Debt Service                               |         |               |                 |        |      |         |
| Medical Service                            | \$      | - 3           | \$-             | \$     | -    | - %     |
| Athletics                                  | \$      | - :           | \$-             | \$     | -    | - %     |
| Student Center                             | \$      | - :           | \$-             | \$     | -    | - %     |
| Student Service                            | \$      | - 3           | \$-             | \$     | -    | - %     |
| Housing                                    | \$      | - 3           | \$-             | \$     | -    | - %     |
| Dining                                     | \$      | - 3           | \$-             | \$     | -    | - %     |
| Parking and Public Safety                  | \$      | - :           | \$-             | \$     | -    | - %     |
| Recreational Sports                        | \$      | - :           | \$-             | \$     | -    | - %     |
| Other                                      | \$      | - :           | \$-             | \$     | -    | - %     |
| Real Estate Rental                         | \$      | - :           | \$-             | \$     | -    | - %     |
| Vending                                    | \$      | - :           | \$-             | \$     | -    | - %     |
| Designated Funds                           | \$      | - :           | \$-             | \$     | -    | - %     |
| Other                                      | \$      | - :           | \$ -            | \$     |      | - %     |
| otal Transfers Out                         | \$      | - :           | \$              | \$     | -    | - %     |
| otal Budgeted Expenditures & Transfers Out | \$      | 19<br>517,914 | <b>4</b><br>\$  | \$     |      | - %     |

|  |                | FY 2021    | FY 202            | FY 2021   |    | Variance  |         |    |
|--|----------------|------------|-------------------|-----------|----|-----------|---------|----|
|  | APPROVED BUDGE |            | T ADJUSTED BUDGET |           |    | DOLLAR    | PERCENT | No |
| Instruction Support                        | \$             | 5,964,093  | \$                | 5,964,093 | \$ | -         | - %     |    |
| Research / Organized Research              | \$             | -          | \$                | -         | \$ | -         | - %     |    |
| Public Service                             | \$             | 162,810    | \$                | 162,810   | \$ | -         | - %     |    |
| Academic Support                           | \$             | 1,798,289  | \$                | 1,798,289 | \$ | -         | - %     |    |
| Student Service Support                    | \$             | 1,304,518  | \$                | 1,304,518 | \$ | -         | - %     |    |
| Institutional Support                      | \$             | 2,668,023  | \$                | 2,668,023 | \$ | -         | - %     |    |
| Plant Support                              | \$             | 1,494,220  | \$                | 2,968,220 | \$ | 1,474,000 | 98.65 % |    |
| Scholarships & Fellowships                 | \$             | 7,168      | \$                | 7,168     | \$ | -         | - %     |    |
| Total Expenditures                         | \$             | 13,399,121 | \$ 1              | 4,873,121 | \$ | 1,474,000 | 11.00 % |    |
| ransfers Out                               |                |            |                   |           |    |           |         |    |
| TPEG                                       | \$             | 372,052    | \$                | 372,052   | \$ | -         | - %     |    |
| TRB Debt Service                           | \$             | 912,337    | \$                | 912,337   | \$ | -         | - %     |    |
| HEF - Debt Service                         | \$             | 339,900    | \$                | 339,900   | \$ | -         | - %     |    |
| HEF - Plant                                | \$             | 1,048,496  | \$                | 1,048,496 | \$ | -         | - %     |    |
| Other                                      | \$             | -          | \$                | -         | \$ | -         | - %     |    |
| Fotal Transfers Out                        | \$             | 2,672,785  | \$                | 2,672,785 | \$ | -         | - %     |    |
| otal Budgeted Expenditures & Transfers Out | \$             | 16,071,906 | \$ 1              | 7,545,906 | \$ | 1,474,000 | 9.17 %  |    |

|         |                  | AMOUNT                       |                                 |
|---------|------------------|------------------------------|---------------------------------|
| NOTE    | ITEM DESCRIPTION | CHANGED                      | EXPLANATION                     |
| 1 E&G P | lant Support     | \$<br>1,474,000.00 Hurricane | Laura House Bill for generators |

|  |      | FY 2021           |    | FY 2021       |    | Variance |         |   |
|--|------|-------------------|----|---------------|----|----------|---------|---|
|  | APPR | APPROVED BUDGET A |    | JUSTED BUDGET |    | DOLLAR   | PERCENT | N |
| Instruction Support                        | \$   | 826,140           | \$ | 892,500       | \$ | 66,360   | 8.03 %  |   |
| Research / Organized Research              | \$   | -                 | \$ | -             | \$ | -        | - %     |   |
| Public Service                             | \$   | 412,444           | \$ | 435,044       | \$ | 22,600   | 5.48 %  |   |
| Academic Support                           | \$   | 719,446           | \$ | 759,446       | \$ | 40,000   | 5.56 %  |   |
| Student Support                            | \$   | 103,196           | \$ | 103,196       | \$ | -        | - %     |   |
| Institutional Support                      | \$   | 1,412,178         | \$ | 1,525,278     | \$ | 113,100  | 8.01 %  |   |
| Plant Support                              | \$   | 220,300           | \$ | 249,777       | \$ | 29,477   | 13.38 % |   |
| Scholarships & Fellowships                 | \$   | 469,847           | \$ | 469,847       | \$ | -        | - %     |   |
| Fotal Expenditures                         | \$   | 4,163,551         | \$ | 4,435,088     | \$ | 271,537  | 6.52 %  |   |
| ransfers Out                               |      |                   |    |               |    |          |         |   |
| System Assessment                          | \$   | 180,000           | \$ | 180,000       | \$ | -        | - %     |   |
| Debt Service                               | \$   | 54,000            | \$ | 54,000        | \$ | -        | - %     |   |
| E&G  | \$   | -                 | \$ | -             | \$ | -        | - %     |   |
| Auxiliary                                  | \$   | 273,239           | \$ | 273,239       | \$ | -        | - %     |   |
| Other                                      | \$   | -                 | \$ | -             | \$ | <u> </u> | - %     |   |
| Total Transfers Out                        | \$   | 507,239           | \$ | 507,239       | \$ |          | - %     |   |
| otal Budgeted Expenditures & Transfers Out | \$   | 4,670,790         | \$ | 4,942,327     | \$ | 271,537  | 5.81 %  |   |

|  |      | FY 2021     | FY 2021      |           | Variance |         |
|--|------|-------------|--------------|-----------|----------|---------|
|  | APPR | OVED BUDGET | ADJUSTED BUD | GET       | DOLLAR   | PERCENT |
|  | •    |             | •            | •         |          | 0/      |
| Athletic Fee                               | \$   |             | \$           | - \$      | -        | - %     |
| Medical Service Fee                        | \$   |             | \$           | - \$      | -        | - %     |
| Student Service Fee                        | \$   | 353,467     |              | 53,467 \$ | -        | - %     |
| Recreational Sport Fee                     | \$   |             | \$           | - \$      | -        | - %     |
| Student Center Fee                         | \$   | 265,388     |              | 84,821 \$ | 19,433   | 7.32 %  |
| Student Bus Fee                            | \$   | -           |              | - \$      | -        | - %     |
| ID Card Fee                                | \$   | 4,850       |              | 4,850 \$  | -        | - %     |
| otal Fee Based Expenditures                | _\$  | 623,705     | \$ 64        | 3,138 \$  | 19,433   | 3.12 %  |
| Housing                                    | \$   | -           | \$           | - \$      | -        | - %     |
| Dining                                     | \$   | 210,112     | \$ 22        | 20,112 \$ | 10,000   | 4.76 %  |
| Parking                                    | \$   | -           | \$           | - \$      | -        | - %     |
| Athletics                                  | \$   | -           | \$           | - \$      | -        | - %     |
| Bookstore                                  | \$   | -           | \$           | - \$      | -        | - %     |
| Other                                      | \$   | 5,000       | \$           | 5,000 \$  | -        | - %     |
| otal Sales & Services Based Expenditures   | \$   | 215,112     | \$ 22        | 25,112 \$ | 10,000   | 4.65 %  |
| ransfers Out                               |      |             |              |           |          |         |
| Debt Service                               |      |             |              |           |          |         |
| Medical Service                            | \$   | -           | \$           | - \$      | -        | - %     |
| Athletics                                  | \$   | -           | \$           | - \$      | -        | - %     |
| Student Center                             | \$   | -           | \$           | - \$      | -        | - %     |
| Student Service                            | \$   | -           | \$           | - \$      | -        | - %     |
| Housing                                    | \$   | -           | \$           | - \$      | -        | - %     |
| Dining                                     | \$   | -           | \$           | - \$      | -        | - %     |
| Parking and Public Safety                  | \$   | -           | \$           | - \$      | -        | - %     |
| Recreational Sports                        | \$   | -           | \$           | - \$      | -        | - %     |
| Other                                      | \$   | -           | \$           | - \$      | -        | - %     |
| Real Estate Rental                         | \$   | -           | \$           | - \$      | -        | - %     |
| Vending                                    | \$   | -           | \$           | - \$      | -        | - %     |
| Designated Funds                           | \$   | -           | \$           | - \$      | -        | - %     |
| Other                                      | \$   | -           | \$           | - \$      | -        | - %     |
| otal Transfers Out                         | \$   | _           | \$           | - \$      | -        | - %     |
| otal Budgeted Expenditures & Transfers Out | \$   | 838,817     | 8            | 8,250 \$  | 29,433   | 3.51 %  |

|   |                   | FY 2021    | FY     | FY 2021         |    | Variance  |          |      |
|---|-------------------|------------|--------|-----------------|----|-----------|----------|------|
|   | APPROVED BUDGET A |            | ADJUST | ADJUSTED BUDGET |    | DOLLAR    | PERCENT  | Note |
| Instruction Support                         | \$                | 7,331,520  | \$     | 7,416,364       | \$ | 84,844    | 1.16 %   |      |
| Research / Organized Research               | \$                | -          | \$     | -               | \$ | -         | - %      |      |
| Public Service                              | \$                | 196,784    | \$     | 186,061         | \$ | (10,723)  | (5.45)%  |      |
| Academic Support                            | \$                | 1,934,371  | \$     | 1,949,549       | \$ | 15,178    | 0.78 %   |      |
| Student Service Support                     | \$                | 1,306,317  | \$     | 1,306,317       | \$ | -         | - %      |      |
| Institutional Support                       | \$                | 3,399,212  | \$     | 3,748,837       | \$ | 349,625   | 10.29 %  | 1    |
| Plant Support                               | \$                | 2,907,336  | \$     | 2,929,336       | \$ | 22,000    | 0.76 %   |      |
| Scholarships & Fellowships                  | \$                | -          | \$     | -               | \$ | -         | - %      |      |
| Total Expenditures                          | \$                | 17,075,540 | \$     | 17,536,464      | \$ | 460,924   | 2.70 %   |      |
| Transfers Out                               |                   |            |        |                 |    |           |          |      |
| TPEG  | \$                | 309,000    | \$     | 309,000         | \$ | -         | - %      |      |
| TRB Debt Service                            | \$                | 1,252,493  | \$     | 1,252,493       | \$ | -         | - %      |      |
| HEF - Debt Service                          | \$                | 89,250     | \$     | 89,250          | \$ | -         | - %      |      |
| HEF - Plant                                 | \$                | 1,104,287  | \$     | 972,106         | \$ | (132,181) | (11.97)% |      |
| Other                                       | \$                | -          | \$     | -               | \$ | -         | - %      |      |
| Total Transfers Out                         | \$                | 2,755,030  | \$     | 2,622,849       | \$ | (132,181) | (4.80)%  |      |
| Total Budgeted Expenditures & Transfers Out | \$                | 19,830,570 | \$     | 20,159,313      | \$ | 328,743   | 1.66 %   |      |

|          |                  | A  | MOUNT   |  |  |  |  |  |
|----------|------------------|----|---------|--|--|--|--|--|
| NOTE     | ITEM DESCRIPTION | СН | ANGED   | EXPLANATION  |  |  |  |  |
| 1 Instit | utional Support  | \$ | 349,625 | The increase in institutional support - E&G Funds of \$349,625 is mainly attributed to an increase in IT-related support services. |  |  |  |  |

|   | FY 2021 |                 |    | FY 2021<br>ADJUSTED BUDGET |    | Variance  |          |      |
|---|---------|-----------------|----|----------------------------|----|-----------|----------|------|
|   | APPF    | APPROVED BUDGET |    |                            |    | DOLLAR    | PERCENT  | Note |
| Instruction Support                         | \$      | 412,348         | \$ | 436,304                    | \$ | 23,956    | 5.81 %   |      |
| Research / Organized Research               | \$      | -               | \$ | -                          | \$ | -         | - %      |      |
| Public Service                              | \$      | -               | \$ | -                          | \$ | -         | - %      |      |
| Academic Support                            | \$      | 1,478,566       | \$ | 1,157,826                  | \$ | (320,740) | (21.69)% | 1    |
| Student Support                             | \$      | 129,528         | \$ | 137,221                    | \$ | 7,693     | 5.94 %   |      |
| Institutional Support                       | \$      | 1,251,631       | \$ | 1,319,277                  | \$ | 67,646    | 5.40 %   |      |
| Plant Support                               | \$      | 174,500         | \$ | 174,500                    | \$ | -         | - %      |      |
| Scholarships & Fellowships                  | \$      | 330,537         | \$ | 330,537                    | \$ | -         | - %      |      |
| Total Expenditures                          | \$      | 3,777,110       | \$ | 3,555,665                  | \$ | (221,445) | (5.86)%  |      |
| Transfers Out                               |         |                 |    |                            |    |           |          |      |
| System Assessment                           | \$      | 213,000         | \$ | 213,000                    | \$ | -         | - %      |      |
| Debt Service                                | \$      | 30,503          | \$ | 30,503                     | \$ | -         | - %      |      |
| E&G   | \$      | -               | \$ | -                          | \$ | -         | - %      |      |
| Auxiliary                                   | \$      | 143,656         | \$ | 143,656                    | \$ | -         | - %      |      |
| Other                                       | \$      | -               | \$ | -                          | \$ | -         | - %      |      |
| Total Transfers Out                         | \$      | 387,159         | \$ | 387,159                    | \$ | -         | - %      |      |
| Total Budgeted Expenditures & Transfers Out | \$      | 4,164,269       | \$ | 3,942,824                  | \$ | (221,445) | (5.32)%  |      |

|          |                  | Α  | MOUNT  |  |
|----------|------------------|----|--------|--|
| NOTE     | ITEM DESCRIPTION | CI | HANGED | EXPLANATION  |
| 1 Acader | nic Support      | \$ |        | e in academic support - designated funds of \$320,740 is mainly attributed ase in IT-related support services. |

|  |                 | FY 2021     | FY 2021                  | FY 2021       |         |          |
|--|-----------------|-------------|--------------------------|---------------|---------|----------|
|  | APPR            | OVED BUDGET | ADJUSTED BUDG            | ET            | DOLLAR  | PERCENT  |
| Athletic Fee                               | \$              | 654,779     | ¢ 701                    | 615 \$        | 46,836  | 7.15 %   |
| Medical Service Fee                        | φ<br>\$         |             | \$ 701,                  | - \$          |         | - %      |
| Student Service Fee                        | φ<br>\$         | 233,437     |                          | 517 \$        | 3,080   | 1.32 %   |
| Recreational Sport Fee                     | φ<br>\$         | 90,601      |                          | 601 \$        | (1,000) | (1.10)%  |
| Student Center Fee                         | φ<br>\$         | 155,353     |                          | 353 \$        | (1,000) | - %      |
| Student Bus Fee                            | φ<br>\$         | -           |                          | - \$          | _       | - %      |
| ID Card Fee                                | \$<br>\$        | -<br>5,100  |                          | - y<br>100 \$ | _       | - %      |
| otal Fee Based Expenditures                | <u>\$</u><br>\$ | 1,139,270   |                          | 186 \$        | 48,916  | 4.29 %   |
|  | <u> </u>        | .,,         | <u>+</u> .,,             |               |         |          |
| Housing                                    | \$              | -           |                          | - \$          | -       | - %      |
| Dining                                     | \$              | -           |                          | 919 \$        | 246,919 | 100.00 % |
| Parking                                    | \$              | 33,800      |                          | 800 \$        | -       | - %      |
| Athletics                                  | \$              | -           |                          | - \$          | -       | - %      |
| Bookstore                                  | \$              | 62,698      | \$ 62,                   | 698 \$        | -       | - %      |
| Other                                      | \$              | -           | \$                       | - \$          | -       | - %      |
| tal Sales & Services Based Expenditures    | \$              | 96,498      | \$ 343,                  | 417 \$        | 246,919 | 255.88 % |
| ransfers Out                               |                 |             |                          |               |         |          |
| Debt Service                               |                 |             |                          |               |         |          |
| Medical Service                            | \$              | -           | \$                       | - \$          | -       | - %      |
| Athletics                                  | \$              | -           | \$                       | - \$          | -       | - %      |
| Student Center                             | \$              | -           | \$                       | - \$          | -       | - %      |
| Student Service                            | \$              | -           | \$                       | - \$          | -       | - %      |
| Housing                                    | \$              | -           | \$                       | - \$          | -       | - %      |
| Dining                                     | \$              | -           | \$                       | - \$          | -       | - %      |
| Parking and Public Safety                  | \$              | -           | \$                       | - \$          | -       | - %      |
| Recreational Sports                        | \$              | -           | \$                       | - \$          | -       | - %      |
| Other                                      | \$              | -           | \$                       | - \$          | -       | - %      |
| Real Estate Rental                         | \$              | -           | \$                       | - \$          | -       | - %      |
| Vending                                    | \$              | -           | \$                       | - \$          | -       | - %      |
| Designated Funds                           | \$              | -           | \$                       | - \$          | -       | - %      |
| Other                                      | \$              | 43,250      | \$ 43,                   | 250 \$        |         | - %      |
| otal Transfers Out                         | \$              | 43,250      | \$ 43,                   | 250 \$        | -       | - %      |
| otal Budgeted Expenditures & Transfers Out | \$              | 1,279,018   | ) <del>3</del><br>\$1574 | 853 \$        | 295,835 | 23.13 %  |

|          |                  | AN | IOUNT   |   |
|----------|------------------|----|---------|---|
| NOTE     | ITEM DESCRIPTION | СН | ANGED   | EXPLANATION   |
| 1 Dining |                  | \$ | 246,919 | The increase in dining - auxiliary funds of \$246,919 is the result of opening our new cafeteria on campus in FY 2021, thereby causing an increase in budgeted expenses - food, supplies, etc |

## Lamar Institute of Technology

|  | FY 2021 |                 |    | FY 2021         |    | Variance |   |         |      |
|--|---------|-----------------|----|-----------------|----|----------|---|---------|------|
|  | APPF    | APPROVED BUDGET |    | ADJUSTED BUDGET |    | DOLLAR   |   | PERCENT | Note |
| Instruction Support                        | \$      | 13,080,560      | \$ | 13,080,560      | \$ |          | - | - %     |      |
| Research / Organized Research              | \$      | -               | \$ | -               | \$ |          | - | - %     |      |
| Public Service                             | \$      | 39,263          | \$ | 39,263          | \$ |          | - | - %     |      |
| Academic Support                           | \$      | 865,239         | \$ | 865,239         | \$ |          | - | - %     |      |
| Student Service Support                    | \$      | 1,274,284       | \$ | 1,274,284       | \$ |          | - | - %     |      |
| Institutional Support                      | \$      | 3,987,656       | \$ | 3,987,656       | \$ |          | - | - %     |      |
| Plant Support                              | \$      | 1,160,210       | \$ | 1,160,210       | \$ |          | - | - %     |      |
| Scholarships & Fellowships                 | \$      | -               | \$ | -               | \$ |          | - | - %     |      |
| Total Expenditures                         | \$      | 20,407,212      | \$ | 20,407,212      | \$ |          | - | - %     |      |
| Fransfers Out                              |         |                 |    |                 |    |          |   |         |      |
| TPEG                                       | \$      | 405,970         | \$ | 405,970         | \$ |          | - | - %     |      |
| TRB Debt Service                           | \$      | 1,319,086       | \$ | 1,319,086       | \$ |          | - | - %     |      |
| HEF - Debt Service                         | \$      | -               | \$ | -               | \$ |          | - | - %     |      |
| HEF - Plant                                | \$      | 1,909,817       | \$ | 1,909,817       | \$ |          | - | - %     |      |
| Other                                      | \$      | -               | \$ | -               | \$ |          | - | - %     |      |
| Total Transfers Out                        | \$      | 3,634,873       | \$ | 3,634,873       | \$ |          | - | - %     |      |
| otal Budgeted Expenditures & Transfers Out | \$      | 24,042,085      | \$ | 24,042,085      | \$ |          | - | - %     |      |

## Lamar Institute of Technology

|   | FY 2021 |             |    | FY 2021       |    | Variance |   |         |      |  |
|---|---------|-------------|----|---------------|----|----------|---|---------|------|--|
|   | APPR    | OVED BUDGET | AD | JUSTED BUDGET |    | DOLLAR   |   | PERCENT | Note |  |
| Instruction Support                         | \$      | 928,214     | \$ | 928,214       | \$ |          | - | - %     |      |  |
| Research / Organized Research               | \$      | -           | \$ | -             | \$ |          | - | - %     |      |  |
| Public Service                              | \$      | 64,569      | \$ | 64,569        | \$ |          | - | - %     |      |  |
| Academic Support                            | \$      | 252,348     | \$ | 252,348       | \$ |          | - | - %     |      |  |
| Student Support                             | \$      | 118,821     | \$ | 118,821       | \$ |          | - | - %     |      |  |
| Institutional Support                       | \$      | 3,934,196   | \$ | 3,934,196     | \$ |          | - | - %     |      |  |
| Plant Support                               | \$      | 871,862     | \$ | 871,862       | \$ |          | - | - %     |      |  |
| Scholarships & Fellowships                  | \$      | -           | \$ | -             | \$ |          | - | - %     |      |  |
| Total Expenditures                          | \$      | 6,170,010   | \$ | 6,170,010     | \$ |          | - | - %     |      |  |
| Fransfers Out                               |         |             |    |               |    |          |   |         |      |  |
| System Assessment                           | \$      | 234,907     | \$ | 234,907       | \$ |          | - | - %     |      |  |
| Debt Service                                | \$      | -           | \$ | -             | \$ |          | - | - %     |      |  |
| E&G   | \$      | -           | \$ | -             | \$ |          | - | - %     |      |  |
| Auxiliary                                   | \$      | -           | \$ | -             | \$ |          | - | - %     |      |  |
| Other                                       | \$      | 207,114     | \$ | 207,114       | \$ |          | - | - %     |      |  |
| Total Transfers Out                         | \$      | 442,021     | \$ | 442,021       | \$ |          | - | - %     |      |  |
| Fotal Budgeted Expenditures & Transfers Out | \$      | 6,612,031   | \$ | 6,612,031     | \$ |          | - | - %     |      |  |

#### Lamar Institute of Technology

|  |      | FY 2021         | FY 2021    |              | Variance |   |            | -  |  |
|--|------|-----------------|------------|--------------|----------|---|------------|----|--|
|  | APPR | OVED BUDGET     | ADJUSTED E | BUDGET       | DOLLAR   |   | PERCENT    | No |  |
|  |      |                 | •          |              |          |   | <b>0</b> ′ |    |  |
| Athletic Fee                               | \$   | -               |            | - \$         |          | - | - %        |    |  |
| Medical Service Fee                        | \$   | 195,259         |            | 195,259 \$   |          | - | - %        |    |  |
| Student Service Fee                        | \$   | 306,112         |            | 306,112 \$   |          | - | - %        |    |  |
| Recreational Sport Fee                     | \$   | 392,423         |            | 392,423 \$   |          | - | - %        |    |  |
| Student Center Fee                         | \$   | 171,765         |            | 171,765 \$   |          | - | - %        |    |  |
| Student Bus Fee                            | \$   | -               |            | - \$         |          | - | - %        |    |  |
| ID Card Fee                                | \$   |                 | \$         | - \$         |          | - | - %        |    |  |
| otal Fee Based Expenditures                | \$   | 1,065,559       | \$         | 1,065,559 \$ |          | - | - %        |    |  |
| Housing                                    | \$   | -               | \$         | - \$         |          | - | - %        |    |  |
| Dining                                     | \$   | -               | \$         | - \$         |          | - | - %        |    |  |
| Parking                                    | \$   | 91,982          | \$         | 91,982 \$    |          | - | - %        |    |  |
| Athletics                                  | \$   | -               | \$         | - \$         |          | - | - %        |    |  |
| Bookstore                                  | \$   | -               | \$         | - \$         |          | - | - %        |    |  |
| Other                                      | \$   | 20,692          | \$         | 20,692 \$    |          | - | - %        |    |  |
| otal Sales & Services Based Expenditures   | \$   | 112,674         | \$         | 112,674 \$   |          | - | - %        |    |  |
| ransfers Out                               |      |                 |            |              |          |   |            |    |  |
| Debt Service                               |      |                 |            |              |          |   |            |    |  |
| Medical Service                            | \$   | -               | \$         | - \$         |          | - | - %        |    |  |
| Athletics                                  | \$   | -               | \$         | - \$         |          | - | - %        |    |  |
| Student Center                             | \$   | -               | \$         | - \$         |          | - | - %        |    |  |
| Student Service                            | \$   | -               | \$         | - \$         |          | - | - %        |    |  |
| Housing                                    | \$   | -               | \$         | - \$         |          | - | - %        |    |  |
| Dining                                     | \$   | -               | \$         | - \$         |          | - | - %        |    |  |
| Parking and Public Safety                  | \$   | -               | \$         | - \$         |          | - | - %        |    |  |
| Recreational Sports                        | \$   | -               | \$         | - \$         |          | - | - %        |    |  |
| Other                                      | \$   | -               | \$         | - \$         |          | - | - %        |    |  |
| Real Estate Rental                         | \$   | -               | \$         | - \$         |          | - | - %        |    |  |
| Vending                                    | \$   |                 | \$         | - \$         |          | - | - %        |    |  |
| Designated Funds                           | \$   |                 | \$         | - \$         |          | - | - %        |    |  |
| Other                                      | \$   |                 | \$         | - \$         |          | - | - %        |    |  |
| Total Transfers Out                        | \$   | -               |            | - \$         |          | - | - %        |    |  |
| otal Budgeted Expenditures & Transfers Out | \$   | 20<br>1,178,233 | \$         | 1,178,233 \$ |          | - | - %        |    |  |

## System Administration

|  | FY 2021 |                 | FY | FY 2021 ADJUSTED BUDGET |    | Variance |   |         |      |  |
|--|---------|-----------------|----|-------------------------|----|----------|---|---------|------|--|
|  | APPF    | APPROVED BUDGET |    |                         |    | DOLLAR   |   | PERCENT | Note |  |
| Instruction Support                        | \$      | -               | \$ | -                       | \$ |          | - | - %     |      |  |
| Research / Organized Research              | \$      | -               | \$ | -                       | \$ |          | - | - %     |      |  |
| Public Service                             | \$      | -               | \$ | -                       | \$ |          | - | - %     |      |  |
| Academic Support                           | \$      | -               | \$ | -                       | \$ |          | - | - %     |      |  |
| Student Service Support                    | \$      | -               | \$ | -                       | \$ |          | - | - %     |      |  |
| Institutional Support                      | \$      | 11,981,614      | \$ | 11,981,614              | \$ |          | - | - %     |      |  |
| Plant Support                              | \$      | -               | \$ | -                       | \$ |          | - | - %     |      |  |
| Scholarships & Fellowships                 | \$      | -               | \$ | -                       | \$ |          | - | - %     |      |  |
| Total Expenditures                         | \$      | 11,981,614      | \$ | 11,981,614              | \$ |          | - | - %     |      |  |
| ransfers Out                               |         |                 |    |                         |    |          |   |         |      |  |
| TPEG                                       | \$      | -               | \$ | -                       | \$ |          | - | - %     |      |  |
| TRB Debt Service                           | \$      | -               | \$ | -                       | \$ |          | - | - %     |      |  |
| HEF - Debt Service                         | \$      | -               | \$ | -                       | \$ |          | - | - %     |      |  |
| HEF - Plant                                | \$      | -               | \$ | -                       | \$ |          | - | - %     |      |  |
| Other                                      | \$      | 582,000         | \$ | 582,000                 | \$ |          | - | - %     |      |  |
| Total Transfers Out                        | \$      | 582,000         | \$ | 582,000                 | \$ |          | - | - %     |      |  |
| otal Budgeted Expenditures & Transfers Out | \$      | 12,563,614      | \$ | 12,563,614              | \$ |          | - | - %     |      |  |

## System Administration

|   | FY 202     | 1 F          | ( 2021    | Variance |         |      |
|---|------------|--------------|-----------|----------|---------|------|
|   | APPROVED B | UDGET ADJUST | ED BUDGET | DOLLAR   | PERCENT | Note |
| Instruction Support                         | \$         | - \$         | - \$      | -        | - %     |      |
| Research / Organized Research               | \$         | - \$         | - \$      | -        | - %     |      |
| Public Service                              | \$         | - \$         | - \$      | -        | - %     |      |
| Academic Support                            | \$         | - \$         | - \$      | -        | - %     |      |
| Student Support                             | \$         | - \$         | - \$      | -        | - %     |      |
| Institutional Support                       | \$         | - \$         | - \$      | -        | - %     |      |
| Plant Support                               | \$         | - \$         | - \$      | -        | - %     |      |
| Scholarships & Fellowships                  | \$         | - \$         | - \$      | -        | - %     |      |
| Total Expenditures                          | \$         | - \$         | - \$      | _        | - %     |      |
| Transfers Out                               |            |              |           |          |         |      |
| System Assessment                           | \$         | - \$         | - \$      | -        | - %     |      |
| Debt Service                                | \$         | - \$         | - \$      | -        | - %     |      |
| E&G   | \$         | - \$         | - \$      | -        | - %     |      |
| Auxiliary                                   | \$         | - \$         | - \$      | -        | - %     |      |
| Other                                       | \$         | - \$         | - \$      |          | - %     |      |
| Total Transfers Out                         | \$         | - \$         | - \$      | -        | - %     |      |
| Total Budgeted Expenditures & Transfers Out | \$         | - \$         | - \$      |          | - %     |      |

### System Administration

|  | FY 2021      | FY           | 2021     | Variance |         |  |
|--|--------------|--------------|----------|----------|---------|--|
|  | APPROVED BUI | DGET ADJUSTE | D BUDGET | DOLLAR   | PERCENT |  |
|  |              |              |          |          |         |  |
| Athletic Fee                               | \$           | - \$         | - \$     | -        | - %     |  |
| Medical Service Fee                        | \$           | - \$         | - \$     | -        | - %     |  |
| Student Service Fee                        | \$           | - \$         | - \$     | -        | - %     |  |
| Recreational Sport Fee                     | \$           | - \$         | - \$     | -        | - %     |  |
| Student Center Fee                         | \$           | - \$         | - \$     | -        | - %     |  |
| Student Bus Fee                            | \$           | - \$         | - \$     | -        | - %     |  |
| ID Card Fee                                | \$           | - \$         | - \$     | -        | - %     |  |
| otal Fee Based Expenditures                | \$           | - \$         | - \$     | -        | - %     |  |
| Housing                                    | \$           | - \$         | - \$     | -        | - %     |  |
| Dining                                     | \$           | - \$         | - \$     | -        | - %     |  |
| Parking                                    | \$           | - \$         | - \$     | -        | - %     |  |
| Athletics                                  | \$           | - \$         | - \$     | -        | - %     |  |
| Bookstore                                  | \$           | - \$         | - \$     | -        | - %     |  |
| Other                                      | \$           | - \$         | - \$     | -        | - %     |  |
| otal Sales & Services Based Expenditures   | \$           | - \$         | - \$     |          | - %     |  |
| ransfers Out                               |              |              |          |          |         |  |
| Debt Service                               |              |              |          |          |         |  |
| Medical Service                            | \$           | - \$         | - \$     | -        | - %     |  |
| Athletics                                  | \$           | - \$         | - \$     | -        | - %     |  |
| Student Center                             | \$           | - \$         | - \$     | -        | - %     |  |
| Student Service                            | \$           | - \$         | - \$     | -        | - %     |  |
| Housing                                    | \$           | - \$         | - \$     | -        | - %     |  |
| Dining                                     | \$           | - \$         | - \$     | -        | - %     |  |
| Parking and Public Safety                  | \$           | - \$         | - \$     | -        | - %     |  |
| Recreational Sports                        | \$           | - \$         | - \$     | -        | - %     |  |
| Other                                      | \$           | - \$         | - \$     | -        | - %     |  |
| Real Estate Rental                         | \$           | - \$         | - \$     | -        | - %     |  |
| Vending                                    | \$           | - \$         | - \$     | -        | - %     |  |
| Designated Funds                           | \$           | - \$         | - \$     | -        | - %     |  |
| Other                                      | \$           | - \$         | - \$     | -        | - %     |  |
| otal Transfers Out                         | \$           | - \$         | - \$     | -        |         |  |
| otal Budgeted Expenditures & Transfers Out | \$           | 210<br>- \$  | - \$     | -        | - %     |  |

#### **TSUS: INFORMATIONAL: Annual Foundation Reports**

The Texas State University System *Rules and Regulations (Chapter IX, Paragraph 4.3)* requires an annual report from "private support organizations." The reports from those organizations follow.

#### Lamar University Foundation, Inc. Annual Report to the Board of Regents

#### Purpose:

The Lamar University Foundation is a non-profit corporation formed for exclusively charitable, educational, and scientific purposes. The Foundation is organized and operated to receive, hold, invest, reinvest and administer assets solely for the benefit of Lamar University. Under the control and direction of the Board of Trustees, the Foundation oversees the management and expenditure of funds for the purposes of assisting the University in obtaining and maintaining the best faculty, staff and students, and for the establishment and maintenance of facilities and laboratories to be used by the University; and for the advancement of research and other literary and scientific undertakings. The Foundation accepts donations, gifts and grants of money and property. The Lamar University Foundation manages the investments and serves as trustee of the endowment funds and other private assets contributed for the benefit of Lamar University. All assets are managed to meet current and future needs of the University and the Foundation.

#### Officers:

Don Shaver, Chairman of the Board Becky Mason, Vice Chairman of the Board Joe Vernon, Treasurer Gisela Houseman, Secretary

#### Trustees:

| Michael L. Burrow | Mike Jenkins         | Mark Smith         |
|-------------------|----------------------|--------------------|
| Nicholas Carter   | Carmen Jordan        | Michele Smith      |
| Rena Clark        | Clayton Lau          | Henry Strait       |
| Sandra Clark      | Catherine Long       | Mike Turner        |
| Jerry Dearing     | Larry Norwood        | Joe Williams       |
| Vernon Durden     | Pat Parsons          | Herman Wilson, Jr. |
| Phillip E. Fuller | Ellen Rienstra       |                    |
| Terry Garth       | Michael Roebuck, Sr. |                    |
| Ann Die Hasselmo  | Lori Ryerkerk        |                    |
| Elaine Henry      | Bill Scott           |                    |
|                   |                      |                    |

#### Honorary Trustees: Bill Mitchell

| Financial Information as of August 31, 2021: |               |  |  |  |  |  |  |
|--|---------------|--|--|--|--|--|--|
| Assets:                                      | \$127,024,836 |  |  |  |  |  |  |
| Income/Contributions:                        | 27,837,295    |  |  |  |  |  |  |
| Expenditures:                                | 5,657,410     |  |  |  |  |  |  |

## ANNUAL FINANCIAL REPORT

### for the period ended August 31, 2021

### SAM HOUSTON UNIVERSITY FOUNDATION



213

#### UNAUDITED ANNUAL FINANCIAL REPORT

#### **TABLE OF CONTENTS**

| P                   | age |
|---------------------|-----|
| Organizational Data | 3   |

Unaudited Financial Statements

| Statement of Financial Position                                       | .4 |
|---|----|
| Statement of Revenues, Expenditures, and Changes in Fund Net Position | 5  |
| Schedule of Endowments  | 6  |

# DRAFT

#### UNAUDITED ANNUAL FINANCIAL REPORT

#### BOARD OF TRUSTEES SAM HOUSTON UNIVERSITY FOUNDATION

August 31, 2021

#### **OFFICERS**

Tommy Metcalf Preston Johnson Robert Hutson Ferne Frosch President Vice President Treasurer Secretary

#### TRUSTEES

Charles E. Amato Erin Steele Richard Hartley Russell Molina Charles "Joel" Michael

215

#### Sam Houston University Foundation Statement of Financial Position As of August 31, 2021

| Cash & Cash Equivalents                  | FY 2021            | FY2020             |
|--|--------------------|--------------------|
| Cash - 1st Rate Account FNB              | \$<br>137,988.70   | \$<br>248,860.04   |
| Money Market - Invesco                   | 1,618.65           | 1,591.69           |
| <u>Investments</u>                       |                    |                    |
| TD Ameritrade                            | 1,734,945.05       | 1,812,100.35       |
| SHSU Investment Pool                     | 2,494,393.50       | 1,819,835.39       |
| Investments - Partnerships               |                    |                    |
| Enterprise Prods Partners L Com          | 53,424.00          | 42,144.00          |
| Kinder Morgan Energy Partner LTD Partner | 32,458.65          | 27,570.90          |
| SHSU Agency Accounts                     | 80,063.08          | 98,252.91          |
| Receivables                              |                    |                    |
| Short-Term - Video Scoreboard            | 300,000.00         | 250,000.00         |
| Long-Term - Video Scoreboard             | 197,003.30         | 297,003.30         |
| Agency Receivables                       | -                  | 34,714.29          |
| Mineral Rights                           |                    |                    |
| Foster Property - Walker County          | 1.00               | 1.00               |
| Adams/Lundy Property - Houston County    | 1.00               | 1.00               |
| Gibbs Ranch - Walker County              | 1.00               | 1.00               |
| Total Assets                             | \$<br>5,031,897.93 | \$<br>4,632,075.87 |
| <u>Liabilities</u>                       |                    |                    |
| Short- Term Payable - Video Scoreboard   | \$<br>300,000.00   | \$<br>250,000.00   |
| Long-Term Payable - Video Scoreboard     | 200,000.00         | 300,000.00         |
| Total Liabilities                        | \$<br>500,000.00   | \$<br>550,000.00   |
| <u>Net Assets</u>                        |                    |                    |
| Restricted (Endowments)                  | \$<br>3,499,303.93 | \$<br>3,292,409.28 |
| Unrestricted                             | <br>1,032,594.00   | <br>789,666.59     |
| Total Net Assets                         | \$<br>4,531,897.93 | \$<br>4,082,075.87 |
| Total Liabilities & Net Assets           | \$<br>5,031,897.93 | \$<br>4,632,075.87 |

# Sam Houston University Foundation Statement of Activities For the Fiscal Year Ended August 31, 2021

| Revenue                                     | FY 2021            | FY 2020            |
|---|--------------------|--------------------|
| Interest Income                             | \$<br>1,401.73     | \$<br>1,337.41     |
| Dividends                                   | 2,124.76           | 2,051.70           |
| Miscellaneous Income                        | 180,939.89         | 109,644.24         |
| Oil & Gas Royalties - Warrior (Adams/Lundy) | 3,894.99           | 2,576.71           |
| Endowment Gifts                             | 37,500.00          | 15,100.00          |
| Other Gifts                                 | 915,941.54         | 206,869.74         |
| Unrealized Gain (Loss) Unrestricted         | 91,477.29          | (19,827.16)        |
| Unrealized Gain (Loss) Restricted           | 398,542.12         | (590,691.75)       |
| Realized Gain (Loss) Unrestricted           | 66,732.10          | -                  |
| Realized Gain (Loss) Restricted             | 215,852.53         | 107,390.86         |
| SHSU Agency Interest Income                 | 307.50             | 348.79             |
| Total Revenue                               | \$<br>1,914,714.45 | \$<br>(165,199.46) |
| Expenditures                                |                    |                    |
| Operations                                  | \$<br>158.68       | \$<br>-            |
| Taxes                                       | 1,095.18           | 1,171.00           |
| FNB Trust Fee                               | -                  | <br>12,548.91      |
| SHSU Scholarship Support                    | 106,555.79         | 119,924.24         |
| SHSU Janet Piper                            | 70,412.74          | -                  |
| SHSU Hutson-Smith Scholarship               | 1,145,000.00       | -                  |
| SHSU Gerald Smith Chair of Banking          | 100,000.00         | 100,000.00         |
| SHSU Program Support                        | 41,670.00          | 57,713.74          |
| SHSU Athletic Support                       | -                  | 5,000.00           |
| President's Circle                          | -                  | 19,067.00          |
| Total Expenditures                          | \$<br>1,464,892.39 | \$<br>315,424.89   |
| Net Income (Deficit)                        | \$<br>449,822.06   | \$<br>(480,624.35) |
| Net Assets at beginning of year             | \$<br>4,082,075.87 | \$<br>4,562,700.22 |
| Net Assets at beginning of year, Restated   | \$<br>4,082,075.87 | \$<br>4,562,700.22 |
| Net Assets at end of year                   | \$<br>4,531,897.93 | \$<br>4,082,075.87 |

#### Sam Houston University Foundation Schedule of Endowments As of August 31, 2021

|  | Septer | mber 1, 2020 |               |                 | Reinvested    | Un  | realized Gain | Aug  | ust 31, 2021 |
|--|--------|--------------|---------------|-----------------|---------------|-----|---------------|------|--------------|
| Endowment Name   | Begin  | ning Balance | FY 2021 Gifts | Withdrawals     | Income        | (Lo | oss)          | Endi | ng Balance   |
| Smith- Hutson Scholarship Quasi Endowment                                    | \$     | 1,812,100.35 |               | \$ (445,000.00) | \$ 111,476.70 | \$  | 256,368.00    | \$   | 1,734,945.05 |
| Nancy Lundgren Hoyt Memorial Scholarship Endowment                           |        | 98,998.50    |               | -               | 6,807.87      |     | 9,273.25      |      | 115,079.62   |
| N. Reed Clark Memorial Scholarship Endowment                                 |        | 143,422.98   |               | -               | 9,862.83      |     | 13,434.52     |      | 166,720.33   |
| John Gayle Winkelmann Scholarship Endowment                                  |        | 30,312.14    |               | -               | 2,084.49      |     | 2,839.36      |      | 35,235.98    |
| B.F. Slayton Scholarship Endowment   |        | 24,370.12    |               | -               | 1,675.87      |     | 2,282.76      |      | 28,328.75    |
| Robert L. and Ruverna F. Dunning Scholarship Endowment                       |        | 24,473.66    |               | -               | 1,682.99      |     | 2,292.46      |      | 28,449.11    |
| Sharon A. Lynch Graduate Fellowship Endowment                                |        | 20,130.15    |               | -               | 1,384.30      |     | 1,885.60      |      | 23,400.05    |
| Dr. Tracy L. Steele History Scholarship Endowment                            |        | 34,118.16    |               | -               | 2,346.22      |     | 3,195.87      |      | 39,660.24    |
| Ethel Nicholson Scholarship in Memory of James D. Bozeman, Jr. Endowment     |        | 162,600.81   |               | -               | 11,181.64     |     | 15,230.92     |      | 189,013.37   |
| Sue Walker Rogers Nursing Scholarship Endowment                              |        | 97,480.44    |               | -               | 6,703.48      |     | 9,131.05      |      | 113,314.98   |
| Jeff Rohde Memorial Scholarship Endowment                                    |        | 124,857.51   |               | -               | 8,586.13      |     | 11,695.48     |      | 145,139.13   |
| Nancy L. and Michael J. Czerwinski Dream With Me Scholarship Endowment       |        | 30,607.46    | 5,000.00      | -               | 2,448.63      |     | 3,335.37      |      | 41,391.46    |
| Emmett Solomon Internship Scholarship Endowment                              |        | 28,894.16    |               | -               | 1,986.98      |     | 2,706.53      |      | 33,587.67    |
| Gordon Brown Scholarship Endowment   |        | 26,606.29    |               | -               | 1,829.65      |     | 2,492.23      |      | 30,928.16    |
| Kenneth Wren Memorial Scholarship Endowment                                  |        | 78,287.96    |               |                 | 5,383.66      |     | 7,333.28      |      | 91,004.91    |
| Dr. Herb and Laura Schumann Ag Education Scholarship Endowment               |        | 89,802.18    | 20,000.00     | -               | 7,550.81      |     | 10,285.24     |      | 127,638.23   |
| David W. Crews Criminal Justice Scholarship Endowment                        |        | 34,732.75    | 2,500.00      |                 | 2,560.40      |     | 3,487.61      |      | 43,280.76    |
| A.J. and Lynn Amato College of Business Administration Scholarship Endowment |        | 52,450.24    |               |                 | 3,606.87      |     | 4,913.05      |      | 60,970.16    |
| Jo R Wilson Williams Scholarship Endowment                                   |        | 26,225.12    |               | -               | 1,803.43      |     | 2,456.52      |      | 30,485.07    |
| Oscar Lee "Corky" Thorne, Jr. Scholarship Endowment                          |        | 26,225.12    |               | -               | 1,803.43      |     | 2,456.52      |      | 30,485.07    |
| Oscar Lee Thorne, Sr. Scholarship Endowment                                  |        | 26,225.12    |               | -               | 1,803.43      |     | 2,456.52      |      | 30,485.07    |
| Alvin Lockhart Bass Trombone Memorial Scholarship Endowment                  |        | 26,225.12    | 5,000.00      | -               | 2,147.27      |     | 2,924.88      |      | 36,297.26    |
| Ram Lal Seekri Scholarship Endowment   |        | 26,225.12    |               | -               | 1,803.43      |     | 2,456.52      |      | 30,485.07    |
| Dana Steigerwald Accounting Scholarship Endowment                            |        | 211,030.54   |               | -               | 14,512.03     |     | 19,767.36     |      | 245,309.93   |
| Tom and Patsy Freeman President's Discretionary Endowment                    |        | 25,588.02    |               | -               | 1,759.62      |     | 2,396.85      |      | 29,744.49    |
| William (Al) and Elizabeth Rampmeier Endowed Scholarship                     |        | 10,419.30    | 5,000.00      | -               | 1,060.35      |     | 1,444.34      |      | 17,923.98    |
|  |        | 3,292,409.28 | 37,500.00     | (445,000.00)    | 215,852.53    |     | 398,542.12    |      | 3,499,303.93 |

#### Sul Ross State University Friends of the Center for Big Bend Studies

#### Annual Foundation Report to the Board of Regents As of August 31, 2021

Purpose of the Organization:

The Sul Ross State University Friends of the Center for Big Bend Studies Foundation is a nonprofit corporation created in September 2003 exclusively for charitable, educational, and scientific purposes in support of Sul Ross State University's Center for Big Bend Studies (CBBS). These purposes include but are not limited to: a) raising funds to support the mission and programs of the Center including research, fieldwork and reporting on archeological studies of the Big Bend Region of Texas; b) promoting the Center for Big Bend Studies as it fosters interdisciplinary scholarship of the diverse prehistoric, historic and modern cultures of the borderlands region of the United States and Mexico; c) providing funds in support of the operations of the Center as well as special projects of the Center; d) assisting the Center in other endeavors as the Board may deem appropriate.

## Board of Directors:

Linda Duncan, Chair David Cockrum Homer Mills Manuel Ramos Medina Ike Roberts Martha Vera Pete Peterson

 Financial Information as of August 31, 2021:

 Assets
 \$ 462,922.85

 Revenue
 \$ 375,150.85

 Expenditures
 \$ 317,150.85

## Summary of Activities:

Center for Big Bend Studies (CBBS) Fundraising:

The CBBS continues to seek funding from various sources for operational expenses and past projects conducted as part of the Trans-Pecos Archaeological Program (TAP) while also focusing on new research and teaching initiatives. We will resubmit to the National Endowment for the Humanities (NEH) in September 2021. We have compiled a list of possible individual substantial donors we will target within the next few months.

#### Education:

The Center is still looking for avenues to expand a Research Associate program envisioned as a two-year post-doctoral position. The goal is to bring new researchers to the Big Bend region in the coming year and increase our teaching opportunities. Additionally, the CBBS seeks to expand its public outreach to establish more organizational stakeholders with varied community programs. This summer, the Center also taught an archaeological field school at San Esteban Rockshelter and is teaching ANTH 1301 – Cultural Anthropology now.

#### Ongoing Research:

The Center remains actively engaged in archaeological research on several private ranches. This summer, we continued our third year of collaboration with the University of Kansas at a large rockshelter on the Marfa Plain. Our work this summer has uncovered over 6300 years of nearly continuous human occupation at this one site and will continue next year. The staff also continues to work on Boot Ranch and will move into an excavation phase focused on human adaptation and plant use of the Chihuhuan desert. We are in the second year of collaborative research at a potential Clovis occupation (13,500 – 12,600 year old human occupation), finished fieldwork in early September 2021, and will continue in early 2022. We also have ongoing rockart and excavation research at Pinto Canyon Ranch and will be giving tours of this work to colleagues in October.

#### Publications:

We have three peer-reviewed publications in press on research by Center staff, with the Advances in Archaeological Practice, Science, and Kiva. Staff also contributed a book chapter to an edited volume that the University of Utah Press will publish in early 2022. The 2020 Journal of Big Bend Studies in the process of being laid out, and we expect to print and distribute it before the end of the year. We are also editing an in-house publication (TAP series) on the rockart of the Black Hills, early archaeological findings along the Rio Conchos in Mexico, and the Mexican Revolution.

#### Outreach:

We staffed a booth at the SRSU Annual Fall on the Mall (for student organizations) in August. In September, we staffed a booth at the Marfa Lights Festival, and Dr. Schroeder presented a community lecture at the TransPecos Music Festival in Marfa. In October, Dr. Schroeder will be a guest speaker at "The Comanche Trail: In the Shadow of Santiago," a three day event celebrating the cultural landscape of the Big Bend at the Gage Hotel in Marathon. The Center is currently in the process of redesigning & expanding our merchandise offerings, which will enable us to have new, eye-catching items to distribute and sell to students, staff, & members of the general public. We continue to produce an e-newsletter, enabling the Center to communicate to constituents more effectively. Our Annual Conference will take place November 5-6 this year, and the keynote speaker is Dr. Rolfe Mandel, Distinguished Professor of Geology/Anthropology at the University of Kansas.

## Sul Ross State University Support Organization

#### Annual Foundation Report to the Board of Regents As of August 31, 2021

#### Purpose of the Organization:

The Sul Ross State University Support Organization is a non-profit corporation created in September 2003 exclusively for charitable, educational and scientific purposes in support of Sul Ross State University's programs and activities. These purposes include but are not limited to: a) raising funds to support the mission and programs of Sul Ross State University; b) promoting Sul Ross State University as it fosters and enhances higher education opportunities in its service region; c) providing funds in support of the operations, projects and programs of Sul Ross State University; d) assisting Sul Ross State University in any other endeavors as the Board may deem appropriate.

#### Board of Directors:

Rick Stephens, Chair Carla McFarland Robert Wagnon Anne Calaway, Secretary Humberto "Beto" Hinojosa Jaime Velasco Dorinna Tanksley

Financial Information as of August 31, 2021:

| Assets:            | \$1,423,575.26 |
|--------------------|----------------|
| Income FY21:       | \$1,230,425.46 |
| Expenditures FY21: | \$5,150,393.24 |

#### Summary of Activities:

The Board's most recent meeting was October 7<sup>th</sup>, 2021. The organization's recent activities have been directed primarily at updating policies and procedures, development of a strategic plan and forming committees. The board has worked hard on recruiting new members and are in the process of adding more. Additionally, the board has enlisted the services of a professional accounting firm to handle the foundation's accounting.

The foundation is also working with the Development Office to establish a moves management system to ensure accurate recording keeping of interactions and relationships with donors. Additionally, they are working together to compile a list of the top prospects for the foundation to reach out to and cultivate relationships with. This includes not only individuals but local businesses and foundations as well.

The funds associated with the Museum of the Big Bend Annex have been transferred to the University to cover the construction costs and the endowments which supported Borderlands Research Institute positions and programs, have been transferred to the Borderlands Research Foundation.



## FY2021 Annual Report to the Board of Regents Texas State University System

The Emmett and Miriam McCoy College of Business Administration Development Foundation (Foundation) is approved by the IRS as an independent 501c.3 nonprofit corporation that serves exclusively for the benefit of the McCoy College of Business Administration (College). By Regental agreement, the Foundation is the primary recipient and fiscal manager of major gifts to the McCoy College.

During the fiscal year ending August 31, 2021, the Foundation remitted to Texas State University \$573,057.03 for the support of the College in the form of scholarships and fellowships as well as student, faculty, program, and research support.

The Foundation currently manages 127 endowments with a fair market value totaling \$63,603,017.52.

The Foundation Board of Directors met quarterly during FY2021 to discuss and oversee the activities of the Foundation. The Foundation pays for its share of operating expenses (including staff salaries, accounting, supplies, and auditing) which totaled less than 0.33 percent of assets of the Foundation. Fees for investment management were approximately 0.8 percent of assets.

Atchley and Associates, LLP audited the Foundation's statement of financial position as of August 31, 2020. It was determined that the results of the Foundation's operations, changes in net assets, and cash flow for the year ended conformed to generally accepted accounting principles.

The Foundation Directors for the fiscal year ending August 31, 2021, were:

Mr. Brian F. McCoy, President, San Marcos, TX
Mr. Pat Oles, Vice President, Austin, TX
Mr. T. Paul Bulmahn, Director, Secretary, Ocala, FL
Dr. Ann L. Watkins, Treasurer, New Braunfels, TX
Mr. Matt Edgar, Director, Cypress, TX
Mr. Scott Emerson, Director, Wayne, PA
Dr. R. Todd Jewell, Director, San Marcos, TX
Mrs. Miriam M. McCoy, Director, San Marcos, TX
Dr. Sanjay Ramchander, McCoy College Dean and Director, Austin, TX
Dr. Denise M. Trauth, University President and Director, San Marcos, TX
Mr. W. Kent Hamilton, Executive Director, New Braunfels, TX

#### **Texas State University Alumni Association**

#### Annual Report to the Board of Regents

#### Purpose:

The Texas State Alumni Association's (Association) vision is to connect Bobcats to serve, strengthen, support, and celebrate Texas State University (University) by creating a community of alumni, students, and friends with a commitment to invest in the future of Texas State. The Association conducts programs and activities to create student engagement, heighten alumni affinity and connections, develop alumni leaders, and increase overall philanthropic support for Texas State.

#### Membership:

Membership in the Association is open to all graduates of the University, former students, friends, parents, and current students. In October 2019, the Association officially ended annual memberships and converted life memberships to Forever Bobcats. Forever Bobcats, as of FY21, has a total of 2,851 living alumni, compared to 2,610 at the conclusion of FY20. The Alumni Association is a 501(C)3 governed by a volunteer Board of Directors and operates as a non-profit corporation organized under the Texas Non-Profit Corporation Act with a memorandum of understanding with Texas State University whereby the University recognizes the Association as the principal organization charged with responsibility for alumni relations.

Board of Directors Executive Committee:

President – Debby McCullough, Austin First Vice President – Tracy Parker, San Marcos Second Vice President – Jonathan Nelson, Dallas Chief Finance Officer – Larry Gaddes, Round Rock Immediate Past President – Cindy Williams, New Braunfels Interim Executive Director – Cesquinn M. Curtis, Austin

#### Financial Report:

. .

The efforts and funds of the Texas State University Alumni Association are dedicated to Texas State University and are used to provide student scholarships, campus support, and alumni engagement activities.

During the University's FY21 (as of August 31, 2021), the Association awarded \$49,000 in student scholarships.

As of August 31, 2021, Texas State University held \$189,027 in deposits on behalf of the Association, including \$130,094 in Agency funds. Agency funds are assets not owned by the University but held in custodianship, to be used or withdrawn by depositors at will. Agency fund resources, including those of the Association, are reflected in the University's financial records as cash and cash equivalents with a corresponding liability to the depositing organizations.

| Current Assets                                 |                          |
|--|--------------------------|
| Cash and Cash Equivalents - Off Campus         | \$ 28,783                |
| Cash and Cash Equivalents - Held by University | \$ 189,027               |
| Total Current Assets                           | \$ 217,810               |
| Total Current Assets                           | φ 217,010                |
| Investments                                    |                          |
| Certificate of Deposit                         | \$ 100,000               |
| Marketable Equities                            | \$ 1,359,950             |
| •  |                          |
| Marketable Debt Securities                     | <u>\$ 1,195,085</u>      |
| Total Investments                              | \$ 2,655,035             |
| Total Net Assets                               | \$ 2,872,845             |
| I otal Net Assets                              | φ 2,072,0 <del>4</del> 5 |

\*\*The investment policy established by the Alumni Association Board of Directors dictates that fifty percent of the endowment is to be invested in fixed income and fifty percent is to be invested in conservative equities. Investment decisions and purchases are handled by Frost Bank Trust Department, San Antonio, Texas.

## **Texas State University Development Foundation**

## Annual Report to the Board of Regents

## Purpose:

The Texas State University Development Foundation (Foundation) is formed exclusively for educational and research purposes to manage endowment funds designated for the sole purpose of Texas State University (University).

## **Board of Trustees:**

The trustees for the fiscal year ending June 30, 2021, were:

| Gloria Campos Brown, Chair Larry Herwig, Vice Chair |                        |                          |  |  |  |
|---|------------------------|--------------------------|--|--|--|
| Jesse Ancira, Jr., Treasurer                        | Vilma Luna, Secretary  | Robert Bardwell, II      |  |  |  |
| Virginia Barlow                                     | Jason Bradshaw         | Nora Castaneda           |  |  |  |
| Ronnye Cowell                                       | Lee Doughtie           | Jodi Edgar               |  |  |  |
| Richard Florez                                      | Leslie Fossler         | Christopher Garcia       |  |  |  |
| Richard Garcia                                      | Sergio Garcia          | Federico Gorbea Quintero |  |  |  |
| Will Gray, II                                       | Hugo Gutierrez         | Steven Harvey            |  |  |  |
| Zach Howard   | Scott Irvine           | Stephen Ison             |  |  |  |
| Dauphen Jackson                                     | Kevin Koch             | Christopher Mitchell     |  |  |  |
| Jerry Morgan  | Kathleen O'Neill-Smith | Paul Phillips            |  |  |  |
| Christian Rundberg                                  | Ernesto Silva          | Karen Soefje             |  |  |  |
| Don Stricklin                                       | Joey Trevino           | Andrae Turner            |  |  |  |
| Gerardo Villegas                                    | Mitchell Ward          | Eric Weaver              |  |  |  |
| Bradley Westmoreland                                |                        |                          |  |  |  |

## Financial Information:

During the fiscal year ending June 30, 2021, the Foundation remitted to the University \$2,107,064 for student scholarships and \$1,721,163 for academic support. Contributions to the Foundation are endowment gifts of \$1,179,484 and non-endowed restricted gifts of \$916,486. The Foundation's ending net assets as of June 30, 2021, are \$119,062,468.

Atchley & Associates, LLP Certified Public Accountants, audited the statement of financial position as of June 30, 2020. It was determined that the results of the Foundation's operations and changes in net assets, and its cash flow for the year ended June 30, 2020, conformed with generally accepted accounting principles.

## Summary of Activities:

The Foundation manages 586 endowments, 23 quasi-endowments, 53 non-endowment accounts, and 13 annuities. Within the Foundation's endowments, 22 have fair market values less than \$10,000; 51 of the endowments have fair market values in excess of \$10,000 but less than \$25,000; 338 of the endowments have fair market values in excess of \$25,000 but less than \$100,000; and there are 175 endowments with fair market values in excess of \$10,000.

#### Texas State University Research Foundation Annual Report to the Board of Regents Fall 2021

## Purpose:

The Texas State University Research Foundation is organized and operated exclusively for charitable, scientific, and educational purposes under Internal Revenue Code §501(c)(3). The Foundation will facilitate acquiring sponsored research funds from public and private sources and manage such funds if requested to do so by the university, solicit donations to support activities of the Foundation, pursue appropriate legal protection for proprietary technologies developed through university research, hold and manage real and intellectual property assets on behalf of the university, and promote commercialization of research products and transfer of university technologies to appropriate partners for further development and commercialization.

## Membership:

Board of Directors Dr. Gene Bourgeois, Chair Dr. Walter Horton, Executive Director Ms. Brandey Orsag, Community Member Mr. Patrick Rose, Community Member

## **Financial Report:**

The Annual Financial Report for the fiscal year ended February 28, 2021, reflected revenues and expenses of \$12,500.00 and \$10,447.17, respectively.

## **Summary of Proposal Activity:**

The following proposals were submitted through the Texas State Research Foundation during the period of September 1, 2020, through August 31, 2021, and categorized by their current funding status as of September 10, 2021.

#### **Funded Proposals:**

- Dr. Catherine Jaffe of World Languages and Literatures was awarded \$7,500 by the BBVA Foundation for a proposal entitled "BBVA Internship: Transdisciplinary Collaboration Spanish Graduate Students".
- Dr. Kathryn Smith of St. David's School of Nursing was awarded \$5,000 by the CVS Health Foundation for a proposal entitled "CVS Health Foundation Scholarship."

#### Pending Proposals:

- Dr. Andrea Dennison of Counseling, Leadership, Adult Education and School Psychology submitted a letter of intent to the Caplan Foundation for Early Childhood for \$58,936 entitled "Social-emotional Well-being Early Childhood Study".
- Dr. Kiyomi Sanchez-Suzuki Colegrove of Curriculum and Instruction submitted a letter of intent to the Caplan Foundation for Early Childhood for \$48,096 entitled "Early Interventions: Preparing ECE-6 Bilingual/ESL Teacher Candidates to Work with Immigrant Families in Early Childhood Classrooms".

# LAMAR INSTITUTE OF TECHNOLOGY FOUNDATION FY21 Annual Foundation Report to the Board of Regents

## Purpose:

The Lamar Institute of Technology Foundation was established as a nonprofit corporation under the laws of the State of Texas and is organized exclusively for charitable educational purposes within the meaning of Section 501(c)(3) of the Internal Revenue Code and its Regulations. The purposes of the Foundation are: (i) to provide support to Lamar Institute of Technology by soliciting, receiving, and accepting gifts of money and other property—tangible or intangible, real, and personal from the general public, including individuals, corporations, and other entities and sources; (ii) administer, manage, invest, and reinvest such money and property; (iii) apply and expend the income and proceeds thereof for such purposes, all to or for the benefit of the Lamar Institute of Technology; (iv) employ or retain any bank, trust company, or financial institution to guide the Foundation in the investment and management of its real and personal property.

## **Board of Directors:**

| Rod Carroll, President       | Daryl Gilbert, Sr.    | Vernon Pierce         |
|------------------------------|-----------------------|-----------------------|
| Tim Sudela, Vice President   | Bill Harrington       | Raymond Polk          |
| Jerry Vandervoort, Treasurer | Brandon Hebert        | Jack Provost          |
| David Thornhill, Secretary   | Judy Honeycutt        | Mary Ann Reid         |
| Eddie Arnold                 | Gisela Houseman       | Jim Rich              |
| Pat Avery                    | Dennis Isaacs         | Dean Robinson         |
| Slate Babineaux              | Kathleen Jackson      | Todd Senters          |
| A. B. Bernard                | Dr. Joe Keneson       | Rickey Simmons        |
| Dale Boothman                | Jeremy Little         | Mark Skobel           |
| Nakisha Burns                | Scott McCauley        | Larry Spears          |
| Jason Bussell                | Jean McFaddin         | Herschel Stagner, Jr. |
| Ross Garner                  | Barry Mitchael        | Pam Williams          |
| Eva Geer                     | J. Hoke Peacock II    | Andy Woods            |
| Honorary Board Members       | Micki Carpenter Platt | C. A. (Pete) Shelton  |

## FY21 Financial Information:

| Net Assets:           | \$7,307,140.81 |            |  |
|-----------------------|----------------|------------|--|
| Income/Contributions: | \$             | 168,652.64 |  |
| Expenditures:         | \$             | 69,861.04  |  |

## Summary of Activities:

The Foundation manages sixty-one endowments. Four of the endowments have fair market values less than \$10,000; twenty-two of the endowments have fair market values in excess of \$10,000; twelve of the endowments have fair market values in excess of \$25,000 and twenty-three of the endowments have fair market values in excess of \$50,000.

The target asset allocation of the Foundation portfolio recommended by the Board of Directors is that ten to fifteen percent is to be invested in cash and equivalents, thirty to fifty percent in fixed incomes, and sixty to seventy-five percent in equities. 2.6 percent was invested in cash and equivalents, 31.1 percent was invested in fixed incomes and 66.3 percent was invested in equities.

#### LAMAR STATE COLLEGE-ORANGE FOUNDATION, INC.

Lamar State College-Orange Foundation Annual Foundation Report to the Board of Regents

#### Purpose:

Lamar State College Orange Foundation, Inc. is a non-profit organization, which was established in December 1983, to support the development and promotion of Lamar State College Orange, its students, faculty, staff, and physical facilities, and to accept donations, gifts, and grants of money and property, to administer the same, and to expend funds upon an educational basis.

#### **Board of Directors:**

Courtney Arkeen, Chairman Gisela Houseman, Vice-Chairman Shane Johns, Treasurer Jennifer Burtsfield, Director Brown Claybar, Director Rickie Harris, Director Nina Leifeste, Director Stan Matthews, Director Amy Peevey, Director Mike Shahan, Director

Net Assets as of December 31, 2020: \$6,575,356.03

Summary of Activities:

Technical Scholarship Support: \$60,000.00 Brown Estate Lawn Care: \$39,957.00

#### LAMAR STATE COLLEGE PORT ARTHUR Port Arthur Higher Education Foundation, Inc.

## Purpose of the Organization

The Port Arthur Higher Education Foundation is organized to support the development and promotion of the arts and sciences and programs of Lamar State College Port Arthur, its students, faculty, staff and the people of this area and the State of Texas.

#### **Board of Trustees**

| A. Morris Albright, Chairman<br>Floyd Marceaux, Vice Chairm<br>Edmond Boone, Secretary-T<br>Sam Monroe, President              |  |
|--|--|
| John Comeaux<br>Elizabeth Cravens<br>Leonard Gabriel, Jr.<br>Jeff Hayes<br>Brian McDougal<br>James W. Moore<br>Robert Bilnoski | Tonya Moses<br>Honorable Carl A. Parker<br>Verna Rutherford<br>George Taylor<br>Sheila Umphrey<br>Bill Worsham |

#### Financial Information as of December 31, 2020

| Assets:       | \$6,789,485 |
|---------------|-------------|
| Income:       | \$ 455,751  |
| Expenditures: | \$ 319,226  |

## **Summary of Activities**

The Port Arthur Higher Education Foundation, Inc. raises and administers funds for the benefit of Lamar State College Port Arthur. Current activities include the administration of endowed scholarships and prompt acquisition of property within the Campus Master Planning area to facilitate the development of the campus facilities.

The organization also administers scholarship funds for the Port Arthur Industrial Group awarded to Port Arthur students attending colleges and universities across the nation. Scholarships and special support for the athletic program and cultural events sponsored by the college were provided by the Foundation. The organization also sponsors community projects on behalf of Lamar State College Port Arthur.

The Texas State University System Foundation, Inc.

#### Annual Foundation Report to the Board of Regents As of August 31, 2021

## Purpose of the Organization:

The Texas State University System Foundation, Inc., is a public nonprofit corporation that provides private financial support to the System and its member institutions. The Foundation is governed by an independent board of directors and provides funding to support an array of programs across the System including: a) capital projects, scholarships, and academic initiatives at TSUS component institutions; b) awards for exceptional faculty, staff, and students; c) System-wide scholarship programs; and d) outreach and education programs benefiting the System.

## Board of Directors:

Charlie Amato, Chairman Ron L. Mitchell David Montagne Rossanna Salazar William F. Scott Alan L. Tinsley Donna N. Williams Brian McCall, Ph.D. (Ex Officio)

| Financial Information as of August 31, 2021: |             |  |  |
|--|-------------|--|--|
| Net Assets:                                  | \$7,781,209 |  |  |
| Income FY21:                                 | \$1,532,564 |  |  |
| Expenditures FY21:                           | \$363,423   |  |  |

## Summary of Activities:

The Texas State University System Foundation, Inc., was established by the Board of Regents in 1977. The Foundation's Board of Directors holds regular meetings once per quarter and may occasionally meet telephonically for special called meetings to address time-sensitive items. In addition to approving an annual budget to support certain activities and initiatives of TSUS and its component institutions, the Board of Directors also selects the recipients of Regents' Awards given annually to exceptional faculty, students, and staff. The Foundation pays an administrative fee to the System, determined annually, to compensate TSUS for the use of office space, information technology, supplies, and staff time.

# TSUS: INFORMATIONAL: Status of Implementation of Audit and Compliance Recommendations

Texas Government Code 2102.015 requires a detailed summary of audit results and action plans to be posted and periodically updated on the internet. The *International Standards for the Professional Practice of Internal Auditing* and *Government Auditing Standards* require the Chief Audit Executive to establish and maintain a system to monitor and report on the disposition of audit results (recommendations). The following report provides information to the Board relating to management's action plans for implementing audit recommendations and satisfies requirements imposed by the Texas Government Code and the auditing standards.

Status Categories: Implemented; Verification of Implementation in Progress; In Progress; Planned; Factors Delay Implementation; Management Does Not Plan to Implement Recommendation ITEMS PRESENTED IN RED ARE FROM AUDIT REPORTS ISSUED PRIOR TO SEPTEMBER 30, 2020 This report fulfills the statutory reporting requirements of Texas Government Code 2102.015 (d) and (e).

| Report  | Recommendations  | Management's Most Current Response   | Status (*)                                   |
|---|--|--|--|
| LAMAR UNIVER  | SITY   |  |  |
| Server<br>Management &<br>Active Directory,<br>July 2019  |  | for this audit are actively being addressed. The details are not pr<br>er network security or to the design, operation, or defense of a co<br>audit. The status for this item is: <mark>Implemented</mark>   |  |
| TSUS TAC 202 &<br>Cybersecurity,<br>January 2021  | <ul> <li>Issues, recommendations, and management action plans exemptions allowed for information that relates to compute Government Code 552.139).</li> <li>There are eight audit recommendations outstanding from the Four recommendations: Implemented Four recommendations: Implemented Four recommendations: In Progress</li> </ul>  | for this audit are actively being addressed. The details are not pr<br>er network security or to the design, operation, or defense of a co<br>his audit. The status for these items is as follows:   | esented here due to<br>mputer network (Texas |
| Senate Bill 20<br>Required Audit<br>for FY 2021 –<br>Contract<br>Administration,<br>August 2021 | The University should ensure that all purchases<br>meeting the LBB reporting thresholds are identified<br>(including utilities over \$50K and local/regional<br>cooperative agreements over \$50K) and reported in<br>compliance with the corresponding reporting<br>timeframes and prioritization. Procedures should be<br>developed or enhanced to assist in ensuring that<br>reporting timeframes as outlined in the Texas<br>Government Code, Texas General Appropriations Act,<br>and TSUS CMH are met. Action plans need to include<br>steps that will be taken to bring the LBB Contract Data<br>Base to a current state. | <ul> <li>Procurement has identified a newly hired dedicated staff member to enter these purchases into the LBB Contract Database. LBB procedures are currently being reviewed. The Director is working to secure written processes.</li> <li>The following steps are being taken to update the LBB Contract Database: <ol> <li>Review LBB videos and printed training material.</li> <li>Create a spreadsheet to include all the required data to populate into LBB Contract Database.</li> <li>Start entering missing data into LBB Contract Database.</li> <li>Work with IT to automate as much data as possible from current systems in place to limit time involved to compile.</li> </ol> </li> <li>Person Responsible: Amberr Melo, Director of Procurement &amp; Payment Services Revised Timetable for Completion: February 28, 2022 (was FY 2021 data entry completed by September 30, 2021. FY 2022 and beyond, implementing weekly updates by October 31, 2021)</li></ul> |  |

| Report | Recommendations   | Management's Most Current Response  | Status (*)  |
|--------|---|---|-------------|
|        | The University should establish a policy that focuses on the requirements for purchasing and reporting proprietary (sole source) purchases. | Policies are currently being drafted due to the FY 2020 reorganization to combine Purchasing and Accounts Payable into the now titled Procurement & Payment Services department.  | Implemented |
|        |   | <ul> <li>During FY 2021, the following policies were finalized and submitted for final VPFO review. Once approved at the local level, these policies will be forwarded to TSUS legal for final review/approval prior to final signatures by the VPFO and President.</li> <li>Travel Policies &amp; Procedures</li> <li>Time Frames for Travel Authorization &amp; Reimbursement</li> <li>Historically Underutilized Businesses (HUB) Program</li> <li>Employee Ethics</li> <li>Vendor Ethics</li> <li>Sole Source (Proprietary) Purchasing</li> </ul> |             |
|        |   | Person Responsible: Amberr Melo, Director of Procurement &<br>Payment Services<br>Timetable for Completion: October 31, 2021  | c           |
|        | The University should ensure the new form is used for sole source requests on a go-forward basis.   | The Sole Source Purchase Request form was updated and<br>uploaded to the Procurement & Payment Services website in<br>June 2021 to include the required language as stated in the<br>TSUS Handbook, to include conflict of commitment statement<br>with added family conflict reference. Internal department<br>training will take place periodically throughout the year and as<br>needed to re-emphasize the requirement.   |             |
|        |   | Person Responsible: Amberr Melo, Director of Procurement<br>& Payment Services<br>Timetable for Completion:<br>New form: Implemented June 28, 2021<br>Ensuring new form is utilized: October 31, 2021   |             |
|        | All sole source justifications should be fully completed<br>prior to obtaining authorization from Management and<br>Purchasing.             | The Sole Source Purchase Request form was updated and<br>uploaded to the Procurement & Payment Services website in<br>June 2021. Internal department training will take place<br>periodically throughout the year and as needed to re-<br>emphasize the requirement.  | Implemented |
|        |   | Person Responsible: Amberr Melo, Director of Procurement<br>& Payment Services<br>Timetable for Completion: October 31, 2021  |             |

| Report                            | Recommendations  | Management's Most Current Response   | Status (*)  |
|-----------------------------------|--|--|-------------|
| Logical Access,<br>September 2021 |  | or this audit are actively being addressed. The details are not pre<br>r network security or to the design, operation, or defense of a con   |             |
|                                   | There are nine audit recommendations outstanding from the         ➤       Three recommendations: Implemented         ➤       Six recommendations: In Progress  |  |             |
| CICE,<br>September 2021           | Management should determine values associated with<br>services not performed by the Contractor, expenses<br>billed but not incurred or supported by the Contractor,<br>and services performed by University employees that<br>were to be performed by the Contractor. Additionally,<br>for the four students who did not meet the minimum<br>attendance requirement, management should<br>determine whether the University is responsible for<br>this amount (\$10,000) or if the Contractor is<br>responsible.  | <ul> <li>Management has determined an estimate of the services not performed by the Contractor, expenses billed but not incurred or supported by the Contractor, and services performed by University employees that were to be performed by the contractor. Additionally, the financial liability for the four students who did not meet the attendance requirement has been determined to be the responsibility of the contractor given no alternate students were provided. These items total \$165,571.</li> <li>Person Responsible: Jeremy Alltop, Vice President, Finance and Operations and Jamie Larson, Associate Vice President for Financial Services</li> <li>Timetable for Completion: Completed</li> </ul> | Implemented |
|                                   | Management should determine what amount to return<br>that is associated with Person 1's salaries and<br>benefits charged to the grant.   | Management has determined the amount of funds to return to<br>the grantor regarding Person 1's salary and benefits (\$5,912).<br>Funds have not yet been remitted to the grantor pending<br>notification and discussion with the grantor outlined in item #<br>3 below.<br>Person Responsible: Jamie Larson, Associate Vice<br>President, Financial Services<br>Timetable for Completion: September 30, 2021   | Implemented |
|                                   | <ul> <li>Management should notify the GLO of the deficiencies discovered in the monitoring of the contract for the workforce training program and of the concerns identified in the administration of the activities involving the workforce training and the job creation. The notification should include potential payback amounts and requests for additional information regarding the following:</li> <li>Payments for the workforce training Contractor invoices for services and activities that were included in the draw requests covered by the student voucher draws.</li> <li>Course descriptions to include number of training hours for each course as submitted to the GLO.</li> <li>Course materials that would be provided to</li> </ul> | Management will notify the GLO and will request additional<br>information. Draft letter has been completed and is in the<br>process of issuance.<br>Person Responsible: Dr. Jaime Taylor, President and Jeremy<br>Alltop, Vice President, Finance and Operations<br>Timetable for Completion: September 30, 2021   | Implemented |

| Report | Recommendations   | Management's Most Current Response  | Status (*)  |
|--------|---|---|-------------|
|        | <ul> <li>workforce training students as submitted to the GLO.</li> <li>Any information or descriptions the GLO received on who would provide the training.</li> <li>What were the expectations of the workforce training that occurred during the grant period?</li> <li>What were the expectations of sustainability of the workforce training?</li> <li>Could Person 1, who was an international student on an F1 visa under OPT, have been hired into one of the nine job creation positions? If so, could Person 1 have been counted as LMI?</li> </ul> |   |             |
|        | Management should contact the Contractor and<br>request payback for services that were paid and not<br>provided and for expenses that were paid but not<br>incurred or for which support was insufficient. The<br>payback request should also include amounts<br>calculated for University employees' time spent on<br>services and activities for which the Contractor should<br>have provided.  | <ul> <li>Management will seek a payback from the contractor of<br/>\$165,571 for the unsubstantiated expenses. This will need to<br/>be discussed with the grantor and then management will<br/>request through a demand letter with coordinated TSUS legal<br/>review the immediate return of the funds or alternatively, a<br/>submission of documentation to substantiate the expenses.</li> <li>Person Responsible: Jeremy Alltop, Vice President, Finance<br/>and Operations and Jamie Larson, Associate Vice President<br/>for Financial Services<br/>Timetable for Completion: December 31, 2021</li> </ul>  | In Progress |
|        | Management should evaluate the direction and<br>activities of the CICE and take appropriate actions to<br>ensure alignment with any required activities and<br>University strategic objectives for that area.   | <ul> <li>Management will evaluate the direction and activities of the CICE to determine future focus and objectives. Management has recently reorganized a number of Centers and clarified reporting relationships. CICE responsibilities will fall under the new Business and Entrepreneurial Institute, and a search for the new Executive Director started on September 7, 2021. LU leadership will work with this new leader to continue to evaluate the direction and activities of the CICE. The previous CICE Director is no longer employed by Lamar University.</li> <li>Person Responsible: Dr. Jaime Taylor, President and Jeremy Alltop, Vice President, Finance and Operations Timetable for Completion: March 31, 2022</li> </ul> | In Progress |
|        | Management should review the conflict of interest<br>involving Person 1 and take appropriate actions if not<br>already taken.   | Person 1 has been advised to mitigate any potential conflicts<br>of interest by keeping paid LU work and other interactions<br>with CICE separate. Management believes that a full<br>resolution of item # 5 will also address this concern.<br>Person Responsible: Dr. Jaime Taylor, President and Jeremy<br>Alltop, Vice President, Finance and Operations<br>Timetable for Completion: March 31, 2022  | In Progress |

| Report | Recommendations  | Management's Most Current Response  | Status (*)  |
|--------|--|---|-------------|
|        | Management should consider having the individual<br>holding the Technology Associate position or similar<br>position sign a non-disclosure agreement that covers<br>the type of work that the individual in this position will<br>be required to perform.  | Management has outlined an NDA process for the<br>Technology Associate and future CICE employees<br>administered by the Office of Research and Sponsored<br>Projects. Existing Technology Associate has completed this<br>process for all current CICE clients.<br>Person Responsible: Dr. Jerry Lin, Associate Provost for<br>Research and Dean of Graduate Studies  | Implemented |
|        | Management should ensure that all OPT internships<br>granted at the University are structured, supervised,<br>and align with the student's degree field.   | Timetable for Completion: Completed for current clients         Management has recently conducted a review of the OPT         program and required forms have been revised to ensure that         students meet program objectives and outcomes that are         aligned with the student's academic preparation and         interests. Documented policies and procedures are being         updated to reflect this new practice.         Person Responsible: Dr. Jerry Lin, Associate Provost for         Research and Dean of Graduate Studies | In Progress |
|        | Management should review any current paid or unpaid<br>internships involving international students on OPT to<br>ensure that the internships are structured to meet<br>requirements for OPT and that active supervision is<br>taking place.  | Research and Dean of Graduate Studies         Timetable for Completion: December 31, 2021         Management has recently conducted a review of the OPT program and a new process has been implemented to ensure that internships are structured to meet requirements for OPT. This process was put into place in Spring 2021. Documented policies and procedures are being updated to reflect this new practice.         Person Responsible: Dr. Jerry Lin, Associate Provost for Research and Dean of Graduate Studies                          | In Progress |
|        | Management should implement a process with<br>documented procedures for students working as<br>interns at the University, whether paid or unpaid. This<br>process should include Human Resources, and if<br>applicable, the Office of International Students.  | Timetable for Completion: December 31, 2021Management will develop a new policy for University OPT<br>interns.Person Responsible: Dr. Brenda Nichols, Provost and Vice<br>President for Academic Affairs and Tony Sanchez, Assistant<br>Vice President for Human Resources and Talent<br>Management<br>Timetable for Completion: October 31, 2021   | In Progress |
|        | Management should recoup the unallowable<br>expenses submitted by and reimbursed to Person 1<br>as part of the NSF I-Corps grant and return the funds<br>to the grantor and should review the questionable<br>expenses to determine if some or all of the<br>questionable expenses need to be repaid to the<br>grantor and recouped from Person 1. | Management has reviewed these expenditures and has<br>determined to count all of the expenditures in question as<br>unallowable expenditures. Additionally, Person 1 has agreed<br>in writing to repay the expenditures and a payroll deduction<br>agreement is currently underway with an estimated full<br>recoupment date of December 31, 2021. Management is in<br>the process of notifying the grantor and remitting \$704.82.<br>Agreed in writing payroll deduction estimated completion<br>December 2021.                                 | In Progress |

| Report | Recommendations   | Management's Most Current Response   | Status (*)  |
|--------|---|--|-------------|
|        |   | Person Responsible: Jamie Larson, Associate Vice President<br>for Financial Services<br>Timetable for Completion: December 31, 2021  |             |
|        | Management should consider having all travel<br>reimbursement requests go through review by the<br>Travel office.   | Management has evaluated processes for non-employee travel and travel being processed outside of the normal employee travel procedures for possible process and policy changes. Planned system changes this fall will automate travel workflows to the appropriate subject matter expert. In addition, LU Procurement's practice is to continue to highly recommend an all-inclusive fee for consulting services where the vendor is responsible for all travel related expenditures. A documented procedure will also be completed.         Person Responsible: Jamie Larson, Associate Vice President for Financial Services         Timetable for Completion: October 31, 2021  |             |
|        | The University should evaluate their use of special topics classes for graduate students and ensure the University is following their own policies with regard to special topics classes whether that be at the University level or the specific College level. | <ul> <li>Management had completion. October 31, 2021</li> <li>Management had completed a review of Special Topics courses and has identified those courses which have been offered more than three times in the past five years. These courses will be provided to curriculum councils where decisions regarding whether to eliminate them or convert them to standard courses will be made. Additionally, Graduate Council will develop a policy to restrict the number of special topics courses and a discussion will occur at Dean's Council outlining expectations for rigor in any special topics course.</li> <li>Person Responsible: Dr. Jerry Lin, Associate Provost for Research and Dean of Graduate Studies and Dr. Brett Welch, Associate Dean, Graduate Studies Timetable for Completion: December 31, 2021</li> </ul> | In Progress |
|        | Management should ensure that admissions policies<br>are followed, and if exceptions are granted, there is a<br>process for doing so, and the process and exceptions<br>are documented.   | Management will develop a formal policy outlining required<br>approval processed for admissions exceptions. In the interim,<br>any exception will be considered by the Provost and Vice<br>President of Academic Affairs or designee effective<br>immediately.   | In Progress |
|        |   | Person Responsible: Dr. Brenda Nichols, Provost and Vice<br>President for Academic Affairs<br>Timetable for Completion: December 31, 2021  |             |

| Report  | Recommendations   | Management's Most Current Response   | Status (*)     |
|---|---|--|----------------|
|   | Management should ensure that policies and<br>procedures are followed in lifting academic<br>suspensions/holds and that documentation is<br>maintained to support decisions when<br>suspensions/holds are lifted. | Management will develop a formal readmission policy for<br>suspended students which will articulate steps to be taken<br>and provisions for subsequent enrollment if readmission is<br>approved.<br>Person Responsible: Dr. Daniel Brown, Associate Provost<br>Timetable for Completion: December 31, 2021 | In Progress    |
| External Audits   |   |  |                |
| Texas<br>Comptroller of<br>Public<br>Accounts,<br>Statewide Desk<br>Audit, Benefit<br>Replacement<br>Pay,<br>September 2021 | One instance of incorrect HRIS reporting – did not report termination.  | The termination date of Aug. 31, 2015 is not a valid date. The<br>Personnel Action Form (PAF) referenced the date only for the<br>fiscal year and pay resumed Sept. 1, 2015, without<br>interruption. The HRIS system has been updated with the<br>correct termination date of Aug. 31, 2020.              | Not Applicable |

| SAM HOUSTON   | STATE UNIVERSITY  |
|---|---|
| Data Center<br>Environment and<br>Physical Security,<br>December 2017 | Issues, recommendations, and management action plans for this audit are actively being addressed. The details are not presented here due to exemptions allowed for information that relates to computer network security or to the design, operation, or defense of a computer network (Texas Government Code 552.139).   |
|   | <ul> <li>There are two audit recommendations outstanding from this audit. The status for these items is as follows:</li> <li>One Recommendation: Implemented</li> <li>One Recommendation: In Progress. The <b>Revised</b> Timetable for Completion date changed to May 31, 2022.</li> </ul>   |
| Banner Change<br>Management,<br>January 2019                          | Issues, recommendations, and management action plans for this audit are actively being addressed. The details are not presented here due to exemptions allowed for information that relates to computer network security or to the design, operation, or defense of a computer network (Texas Government Code 552.139).   |
|   | There is one audit recommendation outstanding from this audit and the status is: In Progress. The Timetable for Completion date is July 1, 2022.  |
| Banner Data<br>Classification and<br>Segregation of<br>Duties,        | Issues, recommendations, and management action plans for this audit are actively being addressed. The details are not presented here due to exemptions allowed for information that relates to computer network security or to the design, operation, or defense of a computer network (Texas Government Code 552.139).   |
| July 2020   | <ul> <li>There are four audit recommendations outstanding from this audit. The status for these items is as follows:</li> <li>Two Recommendations: Implemented</li> <li>One Recommendation: Verification of Implementation in Progress</li> <li>One Recommendation: In Progress. The Revised Timetable for Completion date changed to November 15, 2021.</li> </ul> |
| TSUS TAC 202 &<br>Cybersecurity,<br>January 2021                      | Issues, recommendations, and management action plans for this audit are actively being addressed. The details are not presented here due to exemptions allowed for information that relates to computer network security or to the design, operation, or defense of a computer network (TexasGovernment Code 552.139).  |

| Report  | Recommendations  | Management's Most Current Response   | Status (*)      |
|---|--|--|-----------------|
|   | <ul> <li>There are four audit recommendations outstanding from this</li> <li>Three recommendations: Implemented</li> <li>One recommendation: In Progress</li> </ul>  | audit. The status for these items is as follows:   |                 |
| Multi-hazard<br>(Compliance<br>Review),<br>May 2021   | Sam Houston State University should conduct the<br>mandatory drills prescribed by the Multi-Hazard Emergency<br>Operations Plan to prepare faculty and staff for responding<br>to an emergency.  | The Office of Emergency Management will develop<br>actionable plans to include mandatory drills for faculty and<br>staff as prescribed by the Multi-Hazard Emergency<br>Operations Plan.<br>Persons Responsible: Dr. Lonnie Booker, Associate<br>Director, Emergency Preparedness and Safety & Kevin<br>Morris, Director of Public Safety Services<br>Timetable for Completion: June 1, 2022 | In Progress     |
|   | The Active Attack Response and Training Plan for Sam<br>Houston University should include prevention components<br>that address mental health, threat assessment and training.   | The Multi-Hazard Plan will be updated to include the<br>components of mental health, threat assessment and<br>training for personnel on campus.<br>Persons Responsible: Dr. Lonnie Booker, Associate<br>Director, Emergency Preparedness and Safety & Kevin<br>Morris, Director of Public Safety Services<br>Timetable for Completion: June 1, 2022  | In Progress     |
| External Audits   | Net and set la   |  | Net Annih e ble |
| U.S. Department<br>of Veterans<br>Affairs,<br>Compliance<br>Survey,<br>July 2021                                      | Not applicable.  | Not Applicable   | Not Applicable  |
| Texas<br>Comptroller of<br>Public Accounts,<br>Statewide Desk<br>Audit, Benefit<br>Replacement Pay,<br>September 2021 | <ol> <li>One longevity underpayment of \$4,880 was identified.</li> <li>Recommendation: Institutions must continue to review<br/>each employee's job application and internal prior state<br/>service form for prior service, and must confirm that it is<br/>properly recorded to ensure accurate longevity pay. See 34<br/>Texas Administrative Code 5.40(c).</li> <li>Five instances of incorrect Human Resource Information<br/>System (HRIS) reporting were identified – one invalid<br/>entry of new hire record, one new hire record not<br/>entered, and three terminations not reported.</li> <li>Recommendation: Institutions must ensure all payroll and<br/>personnel transactions are reported to HRIS correctly and<br/>in a timely manner. The data submitted to HRIS must be<br/>made in the manner, frequency and form required by the<br/>Comptroller's office.</li> </ol> | Sam Houston State University agrees with the BRP audit<br>results. Further, the University confirms all issues identified<br>above are remedied. HRIS corrections were entered or<br>requested on April 08, 2021. As of July 26, 2021, the system<br>accurately reflects the changes. Longevity payment was<br>made to correct underpayment on May 17, 2021.                                 | Not Applicable  |

| Report  | Recommendations   | Management's Most Current Response   | Status (*)  |
|---|---|--|-------------|
| SUL ROSS STA  | TE UNIVERSITY   |  |             |
| TSUS TAC 202 &<br>Cybersecurity,<br>January 2021    | Issues, recommendations, and management action plans for this audit are actively being addressed. The details are not presented here due to exemptions allowed for information that relates to computer network security or to the design, operation, or defense of a computer network (Texas Government Code 552.139).<br>There are sixteen audit recommendations outstanding from this audit. The status for these items is as follows: |  |             |
|   | <ul> <li>Eight recommendations: Implemented</li> <li>Eight recommendations: In Progress</li> </ul>  |  |             |
| Multi-hazard<br>(Compliance<br>Review),<br>May 2021 | Sul Ross State University should fully address<br>infrastructure in the Active Attack Response and Training<br>Plan.  | Sul Ross staff will evaluate and continue to implement best<br>practices.<br>Persons Responsible: Jessie Lara, Executive Director,<br>Physical Plant; Bob Jacob, Director, Facilities, Planning and<br>Operations; Matt Moore, Executive Vice President for<br>Strategic Engagement; Dave Gibson, Chief Information<br>Officer; Kent Dunegan, Director<br>University Department of Public Safety; Omar Madrid,<br>Sargent, University Department of Public Safety<br>Timetable for Completion: March 31, 2022  | In Progress |
|   | The Active Attack Response and Training Plan for Sul<br>Ross State University should include prevention<br>components that address mental health, threat assessment<br>and training.  | <ul> <li>Mental health awareness and resources will have a prominent role in freshman, new student, and new employee orientation Mental health awareness will also be included in professional development opportunities for employees. SRSU will include mental health contact information on the back of institution identification cards.</li> <li>Persons Responsible: Brandy Snyder, Dean of Students; John Hughes, Health Services Coordinator; Erzulie Clarke, LPC, Counselor, Counseling &amp; Accessibility Services; Interim Director Mary Schwartze, LPC, Counseling &amp; Accessibility Services; April Aultman-Becker, QEP Coordinator, Institutional Effectiveness</li> <li>Revised Timetable for Completion: December 31, 2021</li> </ul> |             |

| Report   | Recommendations  | Management's Most Current Response   | Status (*)  |
|--|--|--|-------------|
| Senate Bill 20<br>Required Audit for<br>Fiscal Year 2021,<br>August 2021 | The University should ensure that all purchases meeting<br>the LBB reporting thresholds are identified (including<br>utilities over \$50K and local/regional cooperative<br>agreements over \$50K) and reported in compliance with<br>the corresponding reporting timeframes and prioritization.<br>Procedures should be developed or enhanced to assist in<br>ensuring that reporting timeframes as outlined in the<br>Texas Government Code, Texas General Appropriations<br>Act, and TSUS Contract Management Handbook are met. | <ul> <li>The following steps are being taken to update the LBB<br/>Contract Database:</li> <li>The POs have been identified.</li> <li>The contracts/POs and other required information will<br/>be gathered.</li> <li>Information will be entered into LBB Contract Database</li> <li>Will utilize BearKatBuy and Argos to obtain the data for<br/>monthly reporting to LBB and posting to SRSU's<br/>webpage.</li> <li>We will review the handling and posting each quarter as<br/>a secondary control to ensure that all entries required<br/>are verified.</li> <li>Person Responsible: Tammy Jamison, Executive Assistant<br/>for Finance and Operations<br/>Timetable for Completion: September 30, 2021</li> </ul> | Implemented |

| TEXAS STATE U   | TEXAS STATE UNIVERSITY   |  |             |  |
|---|--|--|-------------|--|
| Physical Entry<br>Access Controls<br>Audit,<br>December 2016  | Issues, recommendations, and action plans for this audit are being addressed. The details are not presented here due to exemptions allowed for information that relates to risk or vulnerability of persons or property, including critical infrastructure, to an act of terrorism or related criminal activity (Texas Government Code 418.177(2)). There are six audit recommendations outstanding from this audit. The status for these items is as follows: |  |             |  |
| Environmental<br>Health, Safety, and<br>Risk Management<br>(EHSRM) Key<br>Safety Positions,<br>May 2019 | EHSRM management should coordinate with the<br>University Planning and Assessment Director to convert<br>the EHSRM Policies and Procedures Statements (PPS)<br>into University Policy and Procedure Statements (UPPS)<br>and ensure that the policies are prepared, reviewed, and<br>published in accordance with UPPS 01.01.01 – Policy and<br>Procedure Statement System.  | <ul> <li>Progress has been made. Updated policies and procedures continue through the approval process. UPPS 04.05.18, Food Safety and Sanitation, is approved and published. UPPS 04.05.10, Animals on University Property, is approved pending publication.</li> <li>UPPS 04.05.03, Fire Safety Policy, is pending approval. UPPS 04.05.11, Confined Space Entry, is pending final approval.</li> <li>The UPPS for Fire Alarms, Fire Drills and Facilities Evacuations is pending FSS review.</li> <li>UPPSs for Radiation Safety Policy and Laser Safety Policy are undergoing editing and signature by reviewers.</li> <li>Person Responsible: Wendy McCoy, Director EHSREM</li> </ul> | In Progress |  |

| Report  | Recommendations   | Management's Most Current Response   | Status (*)  |
|---|---|--|-------------|
|   |   | <b>Revised</b> Timetable for Completion: December 31, 2021 (was June 1, 2020)  |             |
|   | EHSRM management should develop and implement<br>procedures that ensure compliance with departmental<br>PPSs for designation of Hazardous Materials Coordinator<br>(HMC) and Hazard Communication Act (HCA) contacts.   | UPPSs for Hazard Communication Policy is undergoing editing prior to signature by reviewers.<br>Person Responsible: Wendy McCoy, Director EHSREM   | In Progress |
|   |   | <b>Revised</b> Timetable for Completion: December 31, 2021 (was December 31, 2019)   |             |
|   | Management should develop and implement procedures<br>that ensure compliance with departmental PPS for<br>appointment and training of Safety Coordinators.  | The list of Building Emergency Coordinators (BECs) has<br>been updated by removing the staff no longer employed at<br>TXST and identifying replacements. A BEC checklist has<br>been developed outlining duties. Training materials have<br>been updated. Training will be provided once the new BEC<br>staff have been informed of their duties/ responsibilities by<br>their supervisors. An email request for voluntary<br>participation will be send out prior to November 30, 2021.<br>Person Responsible: Wendy McCoy, Director EHSREM | In Progress |
|   |   | <b>Revised</b> Timetable for Completion: December 31, 2021<br>(was June 1, 2020)   |             |
| Travel<br>Expenditures,<br>May 2019                                     | Management should ensure that business roles in the<br>production SAP environment are adequately controlled so<br>that a user's access is restricted to only those functions<br>that are described in their job responsibilities.   | The implementation of changes to the production developer roles in SAP has been completed as of August 31, 2021.<br>Person Responsible: Darryl Borgonah, Associate Vice President for Financial Services<br><b>Revised</b> Timetable for Completion: August 31, 2021 (was  | Implemented |
|   |   | June 1, 2019)  |             |
| Student Affairs IT<br>General Controls<br>Audit,<br>July 2020           |   | e being addressed. The details are not presented here due to e property, including critical infrastructure, to an act of terrorism o   |             |
| 5 diy 2020  | There are four audit recommendations outstanding from this<br>Four recommendations: Implemented   | s audit. The status for these items is as follows:   |             |
| Restricted General<br>Operating Funds<br>(RGOF) Audit,<br>December 2020 | Management in the division of Finance and Support<br>Services should establish monitoring controls to identify<br>inactive RGOF accounts and coordinate efforts with the<br>assigned account managers to determine appropriate use<br>of funds within the area or the University. | As previously reported, in early October 2021 a campus<br>communication from the Treasurer to Account Managers will<br>be sent out to address the procedural elements of the<br>account review for the previous fiscal year with a due date of<br>not later than October 31, 2021.   | In Progress |
|   |   | The Treasurer has identified the working group to review the accounts not earmarked for a specific purpose, and the first meeting is scheduled for early November.   |             |
|   |   | Person Responsible: Darryl Borgonah, Associate Vice<br>President Financial Services  |             |

| Report   | Recommendations  | Management's Most Current Response  | Status (*)  |
|--|--|---|-------------|
|  |  | <b>Revised</b> Timetable for Completion: November 30, 2021 (was October 31, 2021)   |             |
| Missing, Stolen,<br>and Off-site<br>Computer<br>Equipment Audit,<br>January 2021 | Materials Management and Logistics (MM&L) should<br>educate department heads and account managers on the<br>requirements and processes for reporting missing or<br>stolen assets to MM&L and the Chief Information Security<br>Officer (CISO).   | Estimated completion of UPPS 05.01.01 update by October.<br>15, 2021. Training materials and education of departments<br>on schedule for Spring 2022.<br>Person Responsible: Frank Gonzalez, Director of MM&L<br>Timetable for Completion:<br>1) UPPS 05.01.01 update completed by October 15, 2021.<br>2) MM&L personnel will begin to provide education to<br>Department Heads and Account Managers by February 28,<br>2022.    | In Progress |
|  | <ul> <li>MM&amp;L should coordinate with the CISO to design and implement effective and efficient processes to improve notifications to the CISO from departments and MM&amp;L when missing/damaged or stolen assets are identified. Specifically,</li> <li>1) A process to improve submission and timeliness of notification reports by department heads and account managers to the CISO. An option is designing and implementing an automated version of the stolen and missing/damaged property notification forms similar to other automated forms on the University "Report It" webpage. Automation of the forms would help ensure collection of required information and proper routing of information to responsible departments for required action (i.e., MM&amp;L, UPD, and CISO).</li> <li>2) A process to ensure MM&amp;L immediately communicates to the CISO any assets that were determined to be stolen or missing/damaged during the annual inventories or when MM&amp;L is informed outside of the annual inventories.</li> </ul> | Estimated completion of UPPS 05.01.01 update by October<br>15, 2021. Training materials and education of departments<br>on schedule for Spring 2022<br>Person Responsible: Frank Gonzalez, Director of MM&L<br><b>Revised</b> Timetable for Completion: October 15, 2021 (was<br>August 31, 2021).  | In Progress |
|  | Management should revise UPPS 05.01.01 section 04.02<br>Stolen or Damaged Property to ensure consistency with<br>established requirements, defining assets for reporting,<br>and proper identification of departments for notification;<br>and the approved revisions should be communicated to all<br>departments. These revisions should address terms and<br>clarifications for areas including, but not limited to:<br>"missing" property, "information resources" in place of<br>"any fixed or portable storage device or media", and<br>"Chief Information Security Officer" in place of "IT<br>Security."   | Estimated completion of UPPS 05.01.01 update by<br>December 31, 2021. Training materials and education of<br>departments on schedule by March 31, 2022.<br>Person Responsible: Frank Gonzalez, Director of MM&L<br><b>Revised</b> Timetable for Completion: UPPS 05.01.01 update<br>completed by December 31, 2021 (was August 31, 2021)<br>and changes communicated to departments by March 31,<br>2022 (was November 30, 2021). | In Progress |

| Report   | Recommendations  | Management's Most Current Response   | Status (*)  |
|--|--|--|-------------|
|  | MM&L should review the current requirements for tracking<br>portable assets in the off-site asset log and determine<br>whether departments need to comply with UPPS 05.01.01<br>section 05.01 or document an acceptable alternative.<br>MM&L should then educate departments on the<br>requirements and implement procedures to ensure off-site<br>use of assets is being appropriately documented.  | <ul> <li>Estimated completion of UPPS 05.01.01 update by<br/>December 31, 2021. Training materials and education of<br/>departments on schedule by March 31, 2022.</li> <li>Person Responsible: Frank Gonzalez, Director of MM&amp;L.<br/>Timetable for Completion:</li> <li>1) UPPS 05.01.01 update completed by December 31,<br/>2021 (was August 31, 2021).</li> <li>2) The education and verification on the requirements of the<br/>existing or new procedures being appropriately documented<br/>by all departments timetable for completion is no later than<br/>March 31, 2022.</li> </ul> | In Progress |
| Business<br>Continuity<br>Program Audit,<br>April 2021 | Management should review the University's current<br>Business Continuity Plan (BCP) needs and either revise<br>the 2014 Continuity of Operations Plan (COOP) or<br>develop and implement a new COOP.   | A review of state regulations confirmed the need for Texas<br>State to maintain some COOPs. Revision of BCP is ongoing<br>with a new program roll out planned to be completed by<br>November 30, 2021.<br>Person Responsible: Wendy McCoy, Director EHSREM<br>Timetable for Completion: November 30, 2021  | In Progress |
|  | <ul> <li>Management should ensure a revised or new COOP has adequate accompanying business processes put in place and sufficient resources assigned to support the University's expectations that continuity of operations planning is implemented in a manner that enables the University to restore critical business functions efficiently and effectively, either in place or in a new location, due to a business disruption. Specifically,</li> <li>1) Policies and procedures to communicate the importance/requirement of business continuity planning and to ensure Plans contain quality content aligned with divisional Plans and the University's COOP; and</li> <li>2) Resources in the form of funding and personnel to ensure communication, training, testing, and review of business continuity planning occurs, as necessary.</li> </ul> | A COOP/ Kuali Ready focus group has been formed and<br>has met once. Proposed changes to the Kuali program<br>rollout have been suggested and will be discussed with<br>management. Guidance documents and vendor updates will<br>be established on a TXST COOP Webpage (to be<br>developed). Updated COOPs on target for Completion May<br>31, 2022.<br>Person Responsible: Wendy McCoy, Director EHSREM<br>Timetable for Completion: May 31, 2022  | In Progress |
|  | Management should ensure periodic reviews of Kuali<br>Ready user accounts are conducted at least annually,<br>documented, and have documented management<br>approval. The documented reviews should be maintained<br>in accordance with the University's record retention<br>schedule.   | A COOP/ Kuali Ready focus group has been formed and<br>has met once. Proposed changes to the Kuali program<br>rollout have been suggested and will be discussed with<br>management. Plan review by focus group will be conducted<br>twice a month starting January 1, 2022.<br>Person Responsible: Wendy McCoy, Director EHSREM<br>Timetable for Completion: May 31, 2022  | In Progress |

| Report  | Recommendations  | Management's Most Current Response   | Status (*)     |
|---|--|--|----------------|
| Senate Bill 20<br>Required Audit for<br>Fiscal Year 2021,<br>August 2021  | Procurement and Strategic Sourcing (P&SS) should<br>implement procedures to ensure that the Justification for<br>Proprietary or Sole Source Procurement form is<br>completed and maintained as required for all Sole Source<br>procurements. | <ul> <li>P&amp;SS will implement procedures to ensure all procurements<br/>\$15,000 and greater have appropriate revised justification<br/>form completed and maintained as required.</li> <li>Person Responsible: Dan Alden, Director of P&amp;SS<br/>Timetable for Completion: December 31, 2021</li> </ul>  | In Progress    |
|   | P&SS should implement procedures to ensure all<br>purchase orders, regardless of funding source, are<br>reported to the LBB as required.   | P&SS will continue to follow TSUS guidance for prioritizing<br>reporting of all PO's and contracts using any appropriated<br>funds and any contract exceeding \$1MM regardless of<br>funding, into the LBB database and then all other applicable<br>PO's and contracts as resources allow. P&SS will continue<br>to seek clarification and guidance from TSUS regarding LBB<br>reporting requirements.<br>Person Responsible: Dan Alden, Director of P&SS | In Progress    |
|   |  | Timetable for Completion: December 31, 2021  |                |
| External Audits   |  |  |                |
| Texas Comptroller<br>of Public<br>Accounts,<br>Statewide Desk<br>Audit, Benefit<br>Replacement Pay,<br>September 2021 | Three instances of incorrect HRIS reporting – one incorrect Benefit Replacement Pay indicator and two terminations not reported.   | TXST agrees with the findings on all three records and has<br>corrected all three. Measures have been put in place to<br>ensure records are vetted and verified moving forward.  | Not Applicable |

| TSUS TAC 202 &                 | Issues, recommendations, and management action plans   | for this audit are actively being addressed. The details are not pl | resented here due to |  |
|--------------------------------|--|---|----------------------|--|
| Cybersecurity,<br>January 2021 | exemptions allowed for information that relates to computer network security or to the design, operation, or defense of a computer network (TexasGovernment Code 552.139). |   |                      |  |
|                                | There are nine audit recommendations outstanding from t  | his audit. The status for these items is as follows:                |                      |  |
|                                | <ul> <li>One recommendation: Implemented</li> <li>Eight recommendations: In Progress</li> </ul>  |   |                      |  |
| AHI Facility                   | LIT should require AHI to notify LIT management if an AHI  | Management will meet with AHI and will require that AHI             | In Progress          |  |
| Services, Inc.                 | employee assigned to LIT receives a positive COVID-19  | notify LIT management whenever an AHI employee assigned             |                      |  |
| Vendor                         | test. This notification should include the date of the   | to LIT receives a positive COVID-19 test. The notification will     |                      |  |
| Compliance and                 | positive COVID-19 test, the shift(s) worked, and areas   | include the date of the positive COVID-19 test, the shift(s)        |                      |  |
| Performance,                   | cleaned by the employee, how many other AHI  | worked, and areas cleaned by the employee, how many                 |                      |  |
|                                | employees came in contact with the employee testing  | other AHI employees came in contact with the employee               |                      |  |
| June 2021                      | positive, and how the area was sanitized.  | testing positive, and how/when the area was sanitized.              |                      |  |

| Report | Recommendations   | Management's Most Current Response  | Status (*)  |
|--------|---|---|-------------|
|        |   | Person Responsible: Jonathon Beritiech, Director of Facilities<br>and Rudy Gonzales, Vice President of Finance & Operations<br><b>Revised</b> Timetable for Completion: October 15, 2021 (was<br>July 26, 2021)   |             |
|        | LIT management should follow the contract terms and not<br>allow any AHI employee with other than minor traffic<br>violations to be assigned duties under this contract. LIT<br>should put additional safeguards in place, such as<br>periodic reviews of new AHI employee's background<br>checks, to ensure AHI is in compliance.  | Management will not allow any AHI employee with other than<br>minor traffic violations to be assigned to duties under<br>paragraphs 5.6.2 and 19.1.3 of Attachment A 789-190606FC<br>Specifications. Management will request AHI to submit a<br>police clearance record within twenty-four hours upon<br>request.   | In Progress |
|        |   | Person Responsible: Jonathon Beritiech, Director of Facilities<br>and Rudy Gonzales, Vice President of Finance & Operations<br><b>Revised</b> Timetable for Completion: October 15, 2021 (was<br>July 26, 2021)   |             |
|        | LIT should consider exercising the option to request that<br>AHI eliminate nepotism issues between supervisors and<br>staff. Additionally, based on the assumption that the<br>Project Manager/Night Shift Supervisor probably had<br>knowledge of the theft conviction involving a son, LIT<br>should consider requesting assignment of a new Project<br>Manager/Night Shift Supervisor. | LIT management will exercise the option under paragraph<br>5.2.5.4. LIT reserves the right to interview and approve the<br>selection of the Custodial Manager. LIT reserves the right to<br>approve the newly proposed manager. AHI shall insure that<br>situations involving nepotism among the supervisors,<br>assistants, and technicians are strongly discouraged, and will<br>take action to terminate such situations if LIT so requests. | In Progress |
|        | Additionally, LIT should consider requesting a change in<br>the Area Manager to help eliminate concerns with issues<br>and concerns being reported and addressed.   | Person Responsible: Jonathon Beritiech, Director of Facilities<br>and Rudy Gonzales, Vice President of Finance & Operations<br><b>Revised</b> Timetable for Completion: October 15, 2021 (was<br>August 2, 2021)  |             |
|        | LIT should request that AHI use the biometric time clock<br>system specified in the Agreement. If AHI is unable to do<br>so, then LIT should request that AHI have a mitigating<br>control to support who is actually making time entries.  | LIT management will require that AHI use the biometric time<br>clock system as specified in the Agreement.<br>Person Responsible: Jonathon Beritiech, Director of Facilities<br>and Rudy Gonzales, Vice President of Finance & Operations<br><b>Revised</b> Timetable for Completion: July 26, 2021 (was July<br>12, 2021)  | Implemented |
|        | LIT should seek confirmation and documentation from AHI<br>that all AHI employees assigned to LIT are lawfully<br>authorized to work in the United States and do not have<br>expired work visas.<br>As part of the quarterly KPI meetings, LIT should require   | LIT management will require AHI to provide information<br>regarding upcoming visa expirations and their final resolution<br>during the quarterly KPI meetings. LIT will also require<br>confirmation and documentation on all AHI employees<br>assigned to LIT are lawfully authorized to work in the United<br>States and do not have expired work visas.  | In Progress |
|        | AHI to provide information regarding upcoming visa expirations and their final resolution.  | Person Responsible: Jonathon Beritiech, Director of Facilities<br>and Rudy Gonzales, Vice President of Finance & Operations<br><b>Revised</b> Timetable for Completion: December 1, 2021 (was<br>September 3, 2021)   |             |

| Report  | Recommendations   | Management's Most Current Response   | Status (*)  |
|---|---|--|-------------|
|   | Since the contract between LIT and AHI requires E-<br>Verification, LIT should require that AHI perform E-<br>Verification on all current and future employees assigned<br>to AHI.<br>LIT should require proof that the E-Verification was<br>performed for all current employees and for each new<br>employee hired. | LIT management will require AHI to submit I-9 forms with the<br>E-Verification number in the space provided on the I-9 form<br>for every current and future employee.<br>Person Responsible: Jonathon Beritiech, Director of Facilities<br>and Rudy Gonzales, Vice President of Finance & Operations<br><b>Revised</b> Timetable for Completion: December 1, 2021 (was<br>September 3, 2021)               | In Progress |
|   | LIT management should request AHI provide at least the minimum KPI reports indicated in the RFP and monitor the receipt of these reports.   | LIT management will request a quarterly business meeting<br>with AHI. As an agenda item LIT management will request<br>minimum KPI reports as indicated in the RFP.  | Implemented |
|   | LIT management should consider the value of quarterly<br>business review meetings with AHI leadership and<br>request the meetings, if deemed necessary, to ensure AHI<br>is adequately providing the contracted custodial services.   | Person Responsible: Jonathon Beritiech, Director of Facilities<br>and Rudy Gonzales, Vice President of Finance & Operations<br><b>Revised</b> Timetable for Completion: September 1, 2021 (was<br>June 28, 2021)   |             |
|   | LIT should gain a better understanding of the reason for<br>AHI's use of Jani Staff to employ those employees<br>assigned to LIT and determine if this poses any problems;<br>additionally, LIT may want to consider consulting with the<br>TSUS Office of General Counsel.   | LIT management will meet with AHI and gain a better<br>understanding of the reason for AHI using Jani Staff to<br>employ the employees and then assign them to LIT. As part<br>of AHI's response to the RFP, AHI mentioned that they do<br>not subcontract in any of their accounts to ensure that their<br>customers receive the best services.   | In Progress |
|   |   | Person Responsible: Jonathon Beritiech, Director of Facilities<br>and Rudy Gonzales, Vice President of Finance & Operations<br><b>Revised</b> Timetable for Completion: December 1, 2021 (July<br>26, 2021)  |             |
| Multi-hazard<br>(Compliance<br>Review),<br>May 2021   | The Active Attack Response and Training Plan for Lamar<br>Institute of Technology should include prevention<br>components that address mental health, threat<br>assessment and training.  | Lamar Institute of Technology has incorporated a prevention<br>component that addresses mental health, threat assessment<br>and training into the Active Attack Response and Training<br>Plan.   | Implemented |
|   |   | Person Responsible: Rudy Gonzales, Vice President for<br>Finance and Operations<br>Timetable for Completion: August 31, 2021   |             |
| Senate Bill 20<br>Required Audit for<br>FY 2021 –<br>Contract<br>Administration,<br>August 2021 | The Institute should ensure that all purchases meeting the LBB reporting thresholds are reported in compliance with the corresponding reporting timeframes.   | LIT will comply with reporting requirements of Article IX,<br>Section 7.04 of the GAA and Texas Government Code<br>2261.253. LBB reporting is a prioritized process. LIT<br>prioritizes posting of contracts in the following order:<br>• Large Value from Appropriated Funds<br>• Small Value from Appropriated Funds<br>• Large Value from Institutional Funds<br>• Small Value from Institutional Funds | In Progress |

| Report | Recommendations | Management's Most Current Response St   | tatus (*) |
|--------|-----------------|---|-----------|
|        |                 | Revenue Generating Contracts  |           |
|        |                 | Additional Action:<br>LIT will add additional Purchasing and Contract office staff to<br>provide support with reporting compliance.                               |           |
|        |                 | Person Responsible: Sheryll Snider, Director of Purchasing<br>and Contracts<br><b>Revised</b> Timetable for Completion: January 31, 2022 (was<br>August 31, 2021) |           |

| LAMAR STATE                                      | COLLEGE ORANGE  |
|--|---|
| TSUS TAC 202 &<br>Cybersecurity,<br>January 2021 | Issues, recommendations, and management action plans for this audit are actively being addressed. The details are not presented here due to exemptions allowed for information that relates to computer network security or to the design, operation, or defense of a computer network (Texas Government Code 552.139). |
|  | <ul> <li>There are seven audit recommendations outstanding from this audit. The status for these items is as follows:</li> <li>Three recommendations: Implemented</li> <li>Four recommendations: In Progress</li> </ul>   |

|  | COLLEGE PORT ARTHUR  |   |             |
|--|--|---|-------------|
| TSUS TAC 202 &<br>Cybersecurity,<br>January 2021 | Issues, recommendations, and management action plans for this audit are actively being addressed. The details are not presented here due to exemptions allowed for information that relates to computer network security or to the design, operation, or defense of a computer network (TexasGovernment Code 552.139). |   |             |
|  | There are eight audit recommendations outstanding from   | his audit. The status for these items is as follows:        |             |
|  | <ul> <li>Three recommendations: Implemented</li> <li>Five recommendations: In Progress</li> </ul>  |   |             |
| Senate Bill 20                                   | The College should ensure that all purchases meeting   | The college has reported the contracts that meet the LBB    | In Progress |
| Required Audit                                   | the LBB reporting thresholds (including change   | reporting requirements and procedures were updated where    |             |
| for FY 2021 -                                    | orders) are reported in compliance with the  | applicable to assist with the reporting process.            |             |
| Contract   | corresponding reporting timeframes. Procedures   |   |             |
| Administration,                                  | should be developed or enhanced to assist in   | Person Responsible: Maria D. Garcia, Director of Purchasing |             |
| August 2021                                      | ensuring that reporting timeframes as outlined in the  | and Contracts   |             |
|  | Texas Government Code Texas General  | Revised Timetable for Completion: December 31, 2021 (was    |             |
|  | Appropriations Act, and TSUS CMH are met.  | August 31, 2021)  |             |

| Report             | Recommendations | Management's Most Current Response | Status (*) |
|--------------------|-----------------|------------------------------------|------------|
| SYSTEM ADM         | INISTRATION     |                                    |            |
| No outstanding rec | commendations.  |                                    |            |

# Texas State University System Finance and Audit

Duke Austin, Chair Don Flores Bill Scott Alan Tinsley

# 4.F. Finance and Audit CONSENT Agenda

4.G. SRSU: CONSENT: Easement Agreement with AEP

# SRSU: Easement Agreement with AEP

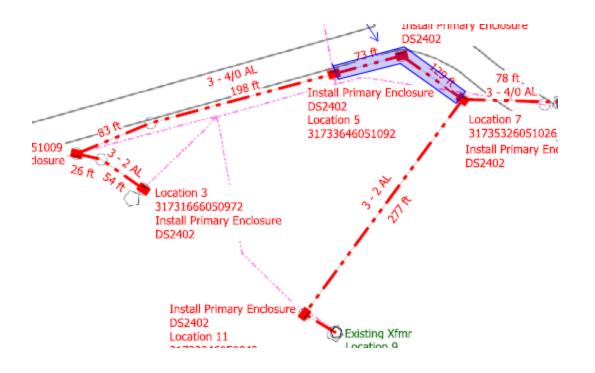
| Upon motion of Regent | , seconded by Regent |
|-----------------------|----------------------|
| it was ordered that:  |                      |

The Chancellor on behalf of Sul Ross State University be authorized to grant a utility easement to the AEP and execute all documents and instruments necessary to carry out this transaction, subject to approval as to legal form by the Vice Chancellor and General Counsel.

Explanation

.,

|                              | •   |
|------------------------------|---|
| Parties to the Easement:     | Sul Ross State University (University) and American Electric Power (AEP)  |
| Description of the Easement: | The easement requested by AEP will be used for<br>underground utilities for the Museum of the Big<br>Bend Expansion. This easement will be<br>approximately 200 feet long on the northeast end of<br>Avenue B on the southside of the road. |
| Proposed Service:            | The easement will support the necessary<br>underground electrical utilities associated with the<br>expansion of the Museum of the Big Bend.   |
| Price:                       | None.   |
| Duration:                    | Perpetual, unless the easement ceases to be used by AEP for the purposes stated in the easement   |
| Source of Funding:           | Not applicable.   |
| Review Statement:            | Sul Ross State University affirms that the easement<br>will be reviewed and approved by the Vice<br>Chancellor and Chief Financial Officer and will be<br>approved as to legal form by the Vice Chancellor<br>and General Counsel.          |
| Form 1295 Statement:         | Not applicable.   |



## Texas State University System Planning and Construction

Bill Scott, Chair Duke Austin Alan Tinsley

## 5. Planning and Construction

- 5.A. SHSU: Design Development Documents for Recreational Sports Renovation and Expansion
- 5.B. TSUS: INFORMATIONAL: Planning and Construction Report

# 5.C. Planning and Construction CONSENT Agenda

5.D. TSUS: CONSENT: Addition to 2022-2027 Capital Improvements Program

# SHSU: Design Development Documents for Recreational Sports Renovation and Expansion

| Upon motion of Regent | , seconded by Regent, |
|-----------------------|-----------------------|
| it was ordered that:  |                       |

The design development documents for the Recreational Sports Renovation and Expansion project at Sam Houston State University be approved.

# Explanation

**Campus Master Plan/Capital Improvements Program:** This project is in the 2013-2020 Campus Master Plan Update adopted by The Texas State University System (TSUS) Board of Regents in February 2013. The Recreational Sports Renovation and Expansion project is on the FY2021-2026 Capital Improvements Program.

**Background Information:** The Recreational Sports Expansion Program, titled *A Program of Requirements for the Renovation + Addition to the Recreational Sports Center*, was prepared by Facility Programming and Consulting in May 2020. Construction is scheduled to commence in January 2022 and substantial completion is anticipated by July 2023.

**Project Site:** The Recreational Sports Renovation and Expansion project will be located on Sam Houston State University's main campus within and immediately east of the existing Recreational Sports Center/Health & Kinesiology Center building. The addition will be sited within Parking Lot Z1-17.

**Scope of the Project:** The Recreational Sports Renovation and Expansion project consists of a 9,100 Gross Square Foot addition and 21,575 Gross Square Feet of renovations to the existing Recreational Sports Center/Health & Kinesiology Center building. The addition adjoins the east side of the existing structure and will house an NCAA-regulation basketball court with two cross courts and spectator seating. Areas immediately adjacent to the addition will be renovated to create new lobby space with after-hours access to restrooms. The existing building's north entrance lobby and offices will be renovated to create an updated lobby and new cardio workout studio, and renovations to an existing dance studio will create a new functional training/cardio workout studio. Six existing racquetball courts will be converted into two multipurpose rooms, an outdoor equipment storage room, and a secondary egress path for the addition.

**Architect/Engineer:** The Architect/Engineer (A-E) for the project is Stantec Architecture, Inc. of Houston, Texas.

**Construction Manager-at-Risk:** The Construction Manager-at-Risk (CMR) for the project is Kitchell Contractors, Inc. of Houston, Texas.

**Project Justification:** The renovated and expanded Recreational Sports Center will better support the university's Recreational Sports Department's mission as many of the facility's current spaces no longer meet the needs of recreational sports or modern fitness facility standards.

**Funding Source(s):** The project-funding source will be The Texas State University System Revenue Financing System (RFS) Bonds in the amount of \$4,700,000 and Auxiliary Enterprise Funds in the amount of \$4,800,000. Annual debt service for the TSUS RFS Bond issue will be funded by Student Fees.

**Design Development Submittal Documents:** The Design Development Submittal Documents follow this motion in the Board agenda materials.

**Operating and Maintenance Cost:** The Recreational Sports Renovation and Expansion project will result in projected annual operating costs of \$12,000 and projected annual maintenance costs of \$36,400.

**Environmental Impact:** There are no projected adverse environmental impacts due to this project.

**Certification:** The design documents submitted by the A/E have been reviewed and found to be a complete and satisfactory Design Development (35 percent or more) submittal. This certification is based on a review by the Component, and upon receipt by the System Office of a satisfactory statement of compliance from the Architect/Engineer of record for every discipline, that to the best of their knowledge the design is complete, and all that remains to be provided are details required for the creation of construction documents and the preparation of such documents.

#### **Total Project Budget**

into the project as funds allow)

| Total Estimated Construction Cost:<br>Alternates 2 and 3 as described in the Design Development | \$7,618,000     |
|---|-----------------|
| Submittal Documents:  | included in CCL |
| Construction Cost Limitation (CCL):   | \$7,618,000     |
| CMR Pre-Construction Services   | \$28,000        |
| Owner's Construction Contingency:   | \$381,000       |
| Architect /Engineer Fees:   | \$558,000       |
| Furnishings and Equipment:  | \$291,000       |
| Owner Contracted Services / Other Work:   | included below  |
| Owner Provided Services / Miscellaneous:  | \$153,000       |
| Project Contingency:  | \$152,000       |
| Project Management Administrative Fees:   | \$277,000       |
| Landscape Enhancement:  | included in CCL |
| Public Art:   | \$42,000        |
| Estimated Total Project Cost (TPC):   | \$9,500,000     |
| Alternate 1 (not included in CCL – will be incorporated   | \$360,839       |

This budget represents the university's best estimate of project costs at this stage of design, based upon third-party estimates reconciled between the A/E's cost estimating consultant, and the CMR.

# Information Regarding Soft Costs in Total Project Budget:

**Construction Cost Limitation (CCL)** is the sum of all the amounts related to construction cost which include the cost of the construction work itself, the profit and overhead for the construction professional, the construction professional's administrative cost to support the project during the construction duration and the construction contingency, which is the mutually agreed upon amount between the Component and the CMR for the complete the project based on the

completion and refinement of the construction drawings.

**CMR Pre-Construction Services** is the amount contractually agreed upon to compensate the CMR for services rendered during the pre-construction phase of the project.

**Owner's Construction Contingency** is the budgeted amount available to the Owner to assist in any monetary issues that may arise after the project is bid. This amount represents 5% of the CCL and is appropriate in order to address unexpected construction conditions.

Architect/Engineer Fees are the contracted amounts due the Architect/Engineer for its services on the Project.

**Furnishings and Equipment** represents the projected cost of furniture, fixtures, and equipment to be incorporated into the project. Included in this project are basic furniture, permanent fixtures, information technology and audio-visual equipment, and exterior furnishings.

**Owner Contracted Services / Other Work** includes separately contracted services required to support the project such a site survey, geotechnical investigation and reporting, construction materials testing, HVAC Testing, Adjusting, and Balancing (TAB), and other miscellaneous project expenses.

**Project Contingency** is for the operational aspects of the project, including professional services amendments, project expenses incurred by users and others, additional fees, and other miscellaneous costs.

**Project Management Administrative Fees** is the amount projected to be charged to the project by the Component to offset personnel and overhead costs in connection with managing the project.

**Landscape Enhancement** is the one percent amount of the construction cost, when required by TSUS Rules and Regulations, for the enhancement of exterior landscape, hardscape, and waterscape features.


**Public Art** is the one percent of the construction cost when required by TSUS Rules and Regulations, for acquisition of works of public art.

# SAM HOUSTON STATE UNIVERSITY

A MEMBER OF THE TEXAS STATE UNIVERSITY SYSTEM

# **RECREATIONAL SPORTS RENOVATION AND EXPANSION**

Design Development Submission for The Texas State University System Board of Regents November 18, 2021









MEMBER THE TEXAS STATE UNIVERSITY SYSTEMS



# TABLE OF CONTENTS

| Project Team |   | 4  |
|--------------|---|----|
| <u>Tab 1</u> | Architectural Renderings<br>Campus Map<br>Site Plan<br>Elevations<br>Renderings | 6  |
| <u>Tab 2</u> | Architectural Floor Plans<br>Existing Floor Plans<br>Final Floor Plans          | 13 |
| <u>Tab 3</u> | Enlarged Architectural Floor Plans<br>Floor Plans                               | 16 |
| <u>Tab 4</u> | Major Building Systems<br>Project Narrative                                     | 20 |
| <u>Tab 5</u> | Detailed Cost Estimate<br>Cost Estimate   | 38 |
| <u>Tab 6</u> | Total Project Cost<br>Total Cost  | 72 |
| <u>Tab 7</u> | Cost Comparison<br>Cost Comparison Chart  | 74 |
| <u>Tab 8</u> | Proposed Project Schedule<br>Project Schedule                                   | 76 |
| <u>Tab 9</u> | Environmental Impact<br>Project Impact  | 78 |



258

# The Texas State University System Board of Regents

| Charlie Amato, Chairman           | San Antonio   |
|-----------------------------------|---------------|
| Duke Austin, First Vice Chairman  | Houston       |
| Garry Crain, Second Vice Chairman | The Hills     |
| Sheila Faske, Regent              | Rose City     |
| Dionicio (Don) Flores, Regent     | El Paso       |
| Nicki Harle, Regent               | Baird         |
| Stephen Lee, Regent               | Beaumont      |
| William F. Scott, Regent          | Nederland     |
| Alan L. Tinsley, Regent           | Madisonville  |
| Camile Settegast, Student Regent  | Horseshoe Bay |

# The Texas State University System Administration

| Brian McCall, Ph.D.          | Chancellor  |
|------------------------------|---|
| Daniel Harper                | Vice Chancellor and Chief<br>Financial Officer                      |
| Peter Maass, RA, NCARB, CTCM | Director of Capital Projects<br>Administration                      |
| Sam Houston State University |   |
| Dr. Alisa White              | President   |
| Dr. Carlos Hernandez         | Chief Financial Officer and<br>Senior Vice President for Operations |
| Frank Parker                 | Vice President for Student Affairs                                  |
| Juan Nuñez                   | Vice President for Facilities Management                            |
| Dr. Keith Jenkins            | Associate Vice President for Students<br>Affairs                    |
| Chuck Jones                  | Director of Facilities, Planning and Construction                   |



# Project Team:

| Stantec<br>910 Louisiana SI, Suite 2600Steve Parker, AA, LEED AP<br>Sort Klaus, AA, LEED APPrincipal In Charge, Project Manager<br>Senior Project Architect<br>Sorts Consultant<br>Hastings + Chivetta Architects<br>2464 West Por Plaza Drive, Suite 200<br>St Louis, MO 63146Principal an Charge, Project Manager<br>Senior Project Architect<br>William Schenk, AIACivil + Structural Engineer<br>Daily + Associates, INC,<br>9800 Richmond Ave #460<br>Houston, TX 77002Fred Daily<br>Jorge Galvan<br>Mike Neuman<br>Carlos Pacas<br>Jorge Galvan<br>Mike Neuman<br>Carlos Pacas<br>Jaries DavisPrincipal in Charge, Project Manager<br>Senior Project Manager<br>Bild Manager<br>Bild Manager<br>Bild Manager<br>Bild Manager<br>Bild Manager<br>Electrical Designer<br>Project Manager<br>Electrical Designer<br>Project Manager<br>Electrical Designer<br>Duality Control Manager<br>Bild Tennaidez<br>Billy Turcios<br>Bild Tennait<br>Jonithan SubiaPrincipal in Charge, Senior Project Manager<br>Senior Project Manager<br>Bild Tennait<br>Jonithan SubiaMEP Engineer<br>RamirezSteve Simon<br>Tifany Graehner<br>Project Manager<br>Bild Tennait<br>Jonithan SubiaPrincipal in Charge<br>Senior Project Manager<br>Bild Tennait<br>Jonithan SubiaLandscape Architect<br>Sugar Land, TX 77479Steve Simon<br>Ma | 260      |   |  |  |
|--|----------|---|--|--|
| 910 Louisiana SI, Suite 2600<br>Houston, TX 77002     Scott Klaus, AIA, LEED AP     Senior Project Designer<br>Gretchen Diesel, RID, IIDA, LEED GA       Sports Consultant     Hastings + Chivetta Architects<br>2464 West Por IPtaza Drive, Suite 200<br>St Louis, M0 63146     Erik Kocher, AIA     Sports Consultant<br>William Schenk, AIA       Civil + Structural Engineer     Dally + Associates, INC,<br>9800 Richmond Ave #460     Fred Dally<br>Jorge Galvan     Principal in Charge<br>Orge Galvan       MEP Engineer     Statt Klaus, TX 77002     Fred Dally<br>Uike Neuman     Principal in Charge<br>C.E. Department Head<br>Carlos Pacas       MEP Engineer     Steve Simon     Principal in Charge<br>BIM Manager       MEP Engineer     Steve Simon     Principal in Charge<br>Billy Turcios       Houston, TX 77095     Steve Simon     Principal in Charge<br>Project Manager/Electrical Engineer<br>Arturo Serrano       Joed Hernandez     Bild Turcios     Pumbling Designer       Jouston, TX 77095     Bradley Cowan, PLA, ASLA     Senior Landscape Architect       Stattec<br>910 Louisian St, Suite 2600<br>Houston, TX 77097     Bradley Cowan, PLA, ASLA     Senior Landscape Architect       Sugar Land, TX 77479     Mark Calvo<br>Darren Grave<br>Kielly Cicchetti<br>Jonithan Subia     Senior Landscape Architect       Sugar Land, TX 77479     Kaley Simon<br>Craig Newitt     Preconstruction Manager<br>Project Estimator   | AE Estin | Vermeulens  |  |  |
| 910 Louisiana St, Suite 2600<br>Houston, TX 77002       Scott Klaus, AIA, LEED AP<br>Gretchen Diesel, RID, IIDA, LEED GA<br>Mickey Walsh, AIA, LEED AP       Senior Project Designer<br>Senior Project Architect         Sports Consultant       Hastings + Chivetta Architects<br>2464 West Port Plaza Drive, Suite 200<br>St Louis, M0 63146       Erik Kocher, AIA<br>William Schenk, AIA       Sports Consultant<br>Sports Consultant         Civil + Structural Engineer<br>Dally + Associates, INC.<br>9800 Richmond Ave #460<br>Houston, TX 77002       Fred Dally<br>Jorge Galvan<br>Carlos Pacas<br>James Davis       Principal in Charge<br>Senior Project Manager<br>C.E. Project Manager<br>BIM Manager         MEP Engineer<br>Ramirez-Simon Engineering<br>9805 Whithorn Dr<br>Houston, TX 77095       Steve Simon<br>Tiffany Graebner<br>Arturo Serrano<br>Joe Hernandez<br>Billy Turcios<br>Eduardo Ramirez       Project Manager/Electrical Engineer<br>Mechanical Engineer<br>Electrical Designer<br>Billy Turcios<br>Eduardo Ramirez         Landscape Architect<br>Stantec<br>910 Louisiana St, Suite 2600<br>Houston, TX 77002       Bradley Cowan, PLA, ASLA       Senior Landscape Architect<br>Stantec<br>910 Louisiana St, Suite 2600<br>Houston, TX 77002         Technology       Combs Consulting Group<br>2245 Texas Drive, Suite 300<br>Sugar Land, TX 77479       Mark Calvo<br>Darren Grave<br>Kelly Circhetti       Senior Landscape Architect<br>St. Technology Consultant<br>Audiovisual Designer   | Constru  | Kitchell Contractors<br>2900 North Loop West                            |  |  |
| 910 Louisiana St, Suite 2600<br>Houston, TX 77002Scott Klaus, AIA, LEED AP<br>Gretchen Diesel, RID, IIDA, LEED GA<br>Mickey Walsh, AIA, LEED APSenior Project Designer<br>Senior Interior Designer<br>Senior Project ArchitectSports Consultant<br>Hastings + Chivetta Architects<br>2464 West Port Plaza Drive, Suite 200<br>St Louis, MO 63146Erik Kocher, AIA<br>William Schenk, AIASports Consultant<br>Sports ConsultantCivil + Structural Engineer<br>9800 Richmond Ave #460<br>Houston, TX 77002Fred Dally<br>Jorge Galvan<br>Mike Neuman<br>Carlos Pacas<br>Jarres DavisPrincipal in Charge<br>Senior Project Manager<br>C.E. Department Head<br>Carlos Pacas<br>BIM ManagerMEP Engineer<br>Ramirez-Simon Engineering<br>9805 Whithorn Dr<br>Houston, TX 77095Steve Simon<br>Tiffany Graebner<br>Tiffany Graebner<br>Billy Turcios<br>Billy Turcios<br>Elduardo RamirezPrincipal in Charge<br>Project Manager, Electrical Engineer<br>Project Manager, Electrical Designer<br>Dally Louisiana St, Suite 2600Landscape Architect<br>Stantec<br>910 Louisiana St, Suite 2600Bradley Cowan, PLA, ASLASenior Landscape Architect   | Technol  | Combs Consulting Group<br>2245 Texas Drive, Suite 300                   | Darren Grave<br>Kelly Cicchetti                                      | Sr. Technology Consultant<br>Audiovisual Designer  |
| 910 Louisiana St, Suite 2600<br>Houston, TX 77002Scott Klaus, AIA, LEED AP<br>Gretchen Diesel, RID, IIDA, LEED GA<br>Mickey Walsh, AIA, LEED APSenior Project Designer<br>Senior Interior Designer<br>Senior Project ArchitectSports Consultant<br>Hastings + Chivetta Architects<br>2464 West Port Plaza Drive, Suite 200<br>St Louis, MO 63146Erik Kocher, AIA<br>William Schenk, AIASports Consultant<br>Sports Consultant<br>William Schenk, AIACivil + Structural Engineer<br>Dally + Associates, INC.<br>9800 Richmond Ave #460<br>Houston, TX 77002Fred Dally<br>Mike Neuman<br>C.E. Department Head<br>Carlos Pacas<br>James DavisPrincipal in Charge<br>Senior Project Manager<br>BIM ManagerMEP Engineer<br>Ramirez-Simon Engineering<br>9805 Whithorn Dr<br>Houston, TX 77095Steve Simon<br>Tiffany Graebner<br>Arturo Serrano<br>Joe Hernandez<br>Billy TurciosPrincipal in Charge<br>Project Manager/Electrical Engineer<br>Project Manager/Electrical Engineer<br>Project Manager/Electrical Engineer<br>Project Manager/Electrical Engineer<br>Project Manager/Electrical Engineer<br>Project Manager/Electrical Engineer<br>Project Manager/Electrical Engineer<br>Plumbing Designer<br>Plumbing Designer  | Landsca  | Stantec<br>910 Louisiana St, Suite 2600                                 | Bradley Cowan, PLA, ASLA   | Senior Landscape Architect   |
| 910 Louisiana St, Suite 2600<br>Houston, TX 77002Scott Klaus, AIA, LEED AP<br>Gretchen Diesel, RID, IIDA, LEED GA<br>Mickey Walsh, AIA, LEED APSenior Project Designer<br>   | MEP Er   | Ramirez-Simon Engineering<br>9805 Whithorn Dr                           | Tiffany Graebner<br>Arturo Serrano<br>Joe Hernandez<br>Billy Turcios | Project Manager/Electrical Engineer<br>Mechanical Engineer<br>Electrical Designer<br>Plumbing Designer |
| 910 Louisiana St, Suite 2600<br>Houston, TX 77002Scott Klaus, AIA, LEED AP<br>Gretchen Diesel, RID, IIDA, LEED GA<br>Mickey Walsh, AIA, LEED APSenior Project Designer<br>Senior Interior Designer<br>Senior Project ArchitectSports Consultant<br>Hastings + Chivetta Architects<br>2464 West Port Plaza Drive, Suite 200Erik Kocher, AIA<br>William Schenk, AIASports Consultant<br>Sports Consultant  | Civil +  | Dally + Associates, INC.<br>9800 Richmond Ave #460                      | Jorge Galvan<br>Mike Neuman<br>Carlos Pacas                          | Senior Project Manager<br>C.E. Department Head<br>C.E. Project manager                                 |
| 910 Louisiana St, Suite 2600Scott Klaus, AIA, LEED APSenior Project DesignerHouston, TX 77002Gretchen Diesel, RID, IIDA, LEED GASenior Interior Designer   | Sports   | Hastings + Chivetta Architects<br>2464 West Port Plaza Drive, Suite 200 | ,  |  |
| Architect  | Archite  | Stantec<br>910 Louisiana St, Suite 2600                                 | Scott Klaus, AIA, LEED AP<br>Gretchen Diesel, RID, IIDA, LEED GA     | Senior Project Designer<br>Senior Interior Designer  |

Sam Houston State University, Recreational Sports Renovation and Expansion Design Development Submission for The Texas State University System Board of Regents November 18, 2021



# ARCHITECTURAL RENDERINGS

CAMPUS MAP SITE PLAN ELEVATIONS RENDERINGS



# Campus Map

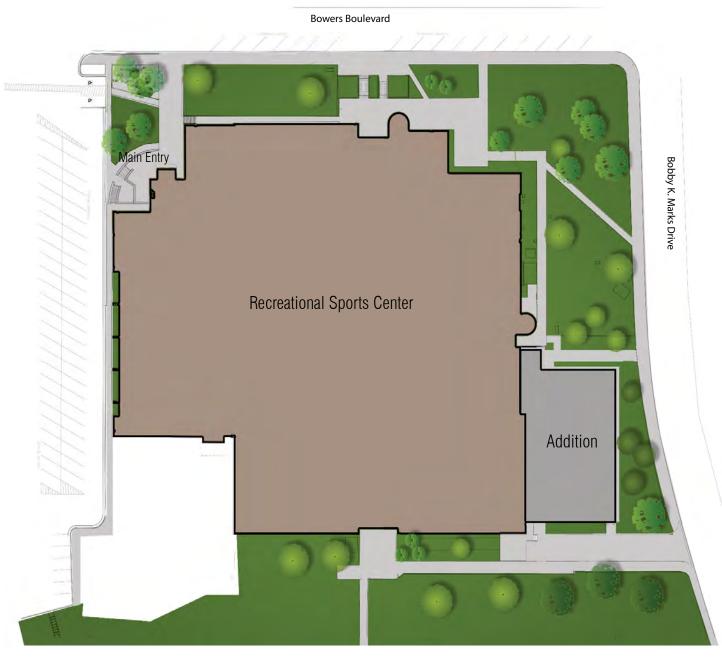




7

Sam Houston State University, Recreational Sports Renovation and Expansion Design Development Submission for The Texas State University System Board of Regents November 18, 2021

# Site Plan





Stantec KITCHELL

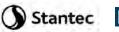


North View - Existing Building with new windows

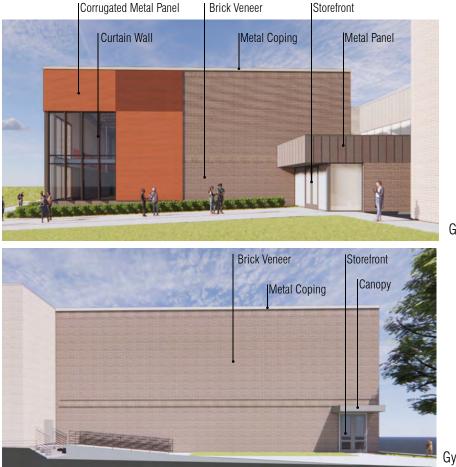


North Elevation - Existing Building with new windows

264







Gym Addition - North Elevation

Gym Addition - South Elevation



Gym Addition - East Elevation

KITCHELL

Stantec





North East View - Gym Addition



Interior View - Gym Addition





Main Lobby - Renovation



Cardio and Functional Training (Alternate #1)

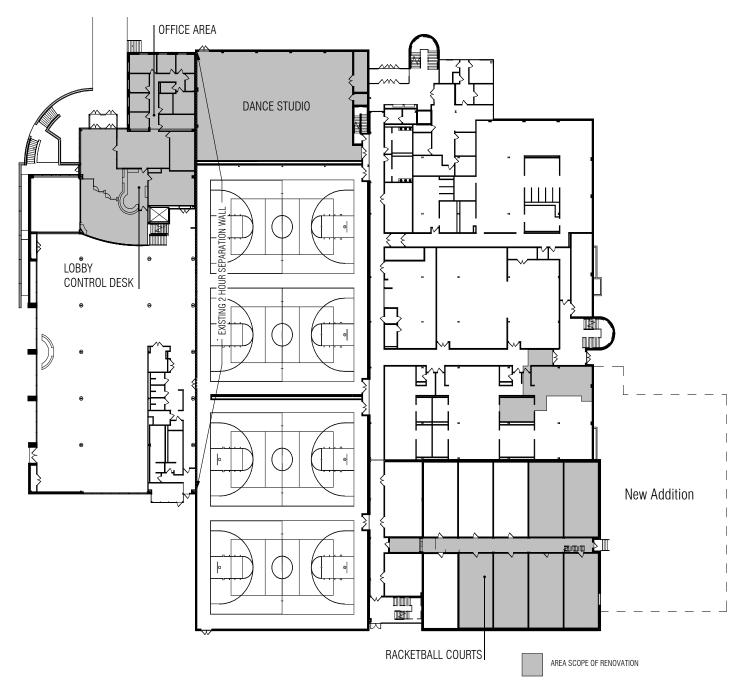
267

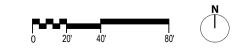


# ARCHITECTURAL FLOOR PLANS



Existing Conditions - Level 1







# Overall First Floor - Base Bid



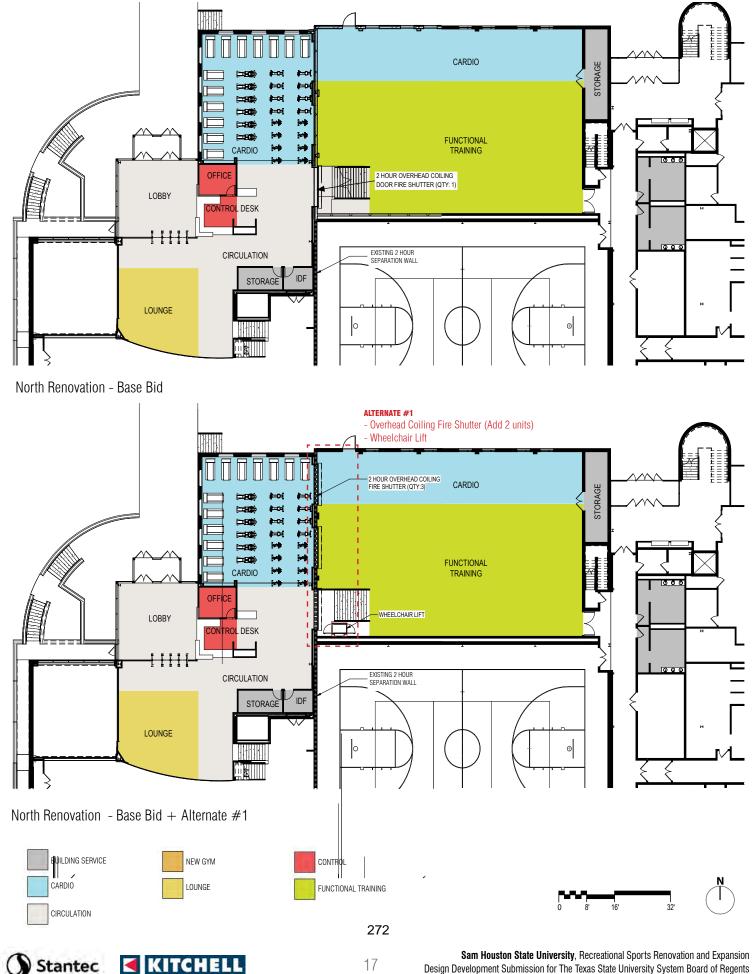
270

Sam Houston State University, Recreational Sports Renovation and Expansion Design Development Submission for The Texas State University System Board of Regents November 18, 2021



# ENLARGED ARCHITECTURAL FLOOR PLANS





November 18, 2021

Gym Addition - Base Bid





Sam Houston State University, Recreational Sports Renovation and Expansion Design Development Submission for The Texas State University System Board of Regents

16

ΰŻ.

November 18, 2021





19

November 18, 2021

# NAJOR BUILDING Systems Project narrative



# Introduction

The mission of Sam Houston State University (SHSU) Recreational Sports Department is to advance and enrich the collegiate experience through excellence, wellbeing, service, student development and safety.

The original Recreational Sports Center was constructed in 1986. Since that time an expansion was built in 2003 that supports administration, fitness, intramural and club activities. The Kinesiology Department, which recently occupied the second level of the original building, has been relocated to a new space. This will allow for more growth for the Recreational Sports Department.

The Program of Requirements was completed in 2020 to determine the needs of the facility. It was determined that the facility is very disconnected as a modern student recreation center. Spaces, such as racquetball courts, are currently being used for storage and other functions. There is a need for a full multipurpose 94'-0" basketball court. Current equipment rental services are housed in portable structures on the south side of the building.

The proposed design addresses these organizational issues by implementing a new student lounge, cardio, and functional training areas that act as a "connective bridge" across the building. A new NCAA regulation basketball court with two cross courts and spectator seating is housed in as an addition to the facility. A six existing racquetball courts are reprogrammed and converted into multi-purpose spaces and storage.



# Architectural Narrative

# APPLICABLE CODES AND DESIGN STANDARDS

2021 International Building Code (IBC)

2021 NFPA 101 Life Safety Code (LSC)

2021 International Plumbing Code (IPC)

2021 Edition of the Uniform Plumbing Code

2021 Uniform Pluming Code (UPC)

2021 International Mechanical Code (IMC)

2021 Edition of the Uniform Plumbing Code

2021 Edition of the International Fuel Gas Code

2021 Edition of the International Fire Code

2020 National Electrical Code (NEC)

2020 TEXAS SECO Water Conservation Design Standards for State Buildings and Institutions of

**Higher Education Facilities** 

2020 Sam Houston State University A&E Guidelines

https://www.shsu.edu/dept/facilities-management/ae-guidelines/

2020 NFPA 70 (NEC)

2016 ASHRAE 90.1 Energy Code

2013 Edition of NFPA 13

2012 Texas Accessibility Standards (TAS)

2010 Americans with Disabilities Act Standards for Accessible Design (ADA)

OSHA

SMACNA

Minimum Design Loads for Buildings and Other Structures, ASCE /SEI 7-10, American Society of Civil Engineers.

Manual of Steel Construction, Load and Resistance Factor Design, Fifteenth Edition, American Institute of Steel Construction.

Building Code for Masonry Structures, TMS 402-16, and Specifications for Masonry Structures, TMS 602-16.

ACI 318-19, American Concrete Institute.



# **DESIGN PARAMETERS**

Renovation: 11,450 GSF (North Entry) + 8,500 GSF (Racquetball) + 1,625 GSF (Gym Lobby/ Outdoor Storage/Ramp)

New Construction: 9,100 GSF (South- Gym Addition)

The architectural design proposes a new addition on the southeast corner of the existing building. At the north end the existing lobby is reorganized to maximize functionality including a new control desk and office. This leads to new Cardio and Functional Training spaces that include a stepped and chair lift transition from the Entry Level down to Level 1.

On the southeast elevation a 94' performance court addition includes a new entry lobby, multi-purpose rooms, racquetball, a storage for outdoor sports, and outdoor equipment storage area.

# Exterior Construction:

Exterior construction is a combination of brick, metal panel, glass storefront, and glass curtainwall systems attached to a steel framed structure. The exterior skin and glazing is designed to meet energy code and budget requirements. A traditional wall construction of Brick and Metal Panel, Insulation, Vapor Barrier, and Sheathing on CMU or Metal Stud is used as an economical option to match the existing building and meet energy/budget requirements. Roofing consists of a PVC single ply membrane over a cover board and rigid insulation on metal deck.

# **ROOM FINISHES**

Existing Lobby

- Flooring:
  - o Terrazzo
  - Carpet at Lounge Area
- Base: 4" Rubber Base
- Walls: Existing, Painted
- Ceiling: Existing, paint drywall, new acoustical tile and lighting
- Control Desk:

o Plastic laminate casework construction with Quartz countertop

# New Gymnasium Lobby

- Flooring: Terrazzo, Walk-off Carpet
- Base: 4" Rubber Base
- Walls: Existing, Painted, Glazed Storefront
- Ceiling: Gypsum Board and Acoustical Ceiling Tile

# GYMNASIUM

- Flooring: Wood Floor System
- Base: VRB (Vented Rubber Base)
- Walls:
  - $_{\odot}$  CMU up to 10'-0" AFF– Integral Color CMU (Concrete Masonry Unit) (no paint)  $_{\odot}$  Impact Resistant Drywall above CMU up to roof deck



278

- Ceiling: Exposed Painted
- Acoustical Metal Roof Deck
- Retractable Bleachers (200 seats)
- 6 Retractable basketball goals
- Ceiling Hung Retractable Volleyball Net System
- Retractable Mesh Divider Curtain Between Cross-Courts
- Wall Pads behind basketball goals up 8'-0" AFF

# FUNCTIONAL TRAINING

- Flooring:
  - Rubber Sports Flooring 14.5mm thick 2/3 of Space
  - $_{\odot}$  Indoor Turf System 15mm thick 1/3 of Space
- Base: Rubber Sports Flooring 6mm thick turned up the wall 24"h w/ Schluter Cap
- Walls: Impact Resistant Gypsum Board Painted (assume one accent wall)
- Ceiling: Exposed
- Stainless Steel Corner Guards up to 8'-0" AFF at exposed outside Gypsum Board corners

# CARDIO FITNESS

- Flooring: Rubber Sports Flooring 14.5mm thick 2,000 SF
- Base: 4" Rubber Base
- Walls: Impact Resistant Gypsum Board Painted (assume one accent wall)
- Ceiling: Exposed, Painted
- Stainless Steel Corner Guards up to 8'-0" AFF at exposed outside Gypsum Board corners

# MULTIPURPOSE ROOM – LARGE

- Flooring: Synthetic Rubber Floor System with Wood look
- Base: VRB (Vented Rubber Base)
- Walls: Impact Resistant Gypsum Board Painted (one accent wall or graphic)
- Ceiling: 2x2 Acoustical Ceiling Tile
- P-lam Cubbies/Storage w/ matching 3mm PVC Edge & SSM Bench Top
- 8'-0"H x 16'-0"W P-lam Slat Wall system for hanging equipment
- 8'-0"H Mirrors on full length of back wall

# MULTIPURPOSE ROOM – SMALL

- Flooring: Synthetic Rubber Floor System with Wood look
- Base: 4" Rubber Base
- Walls: Impact Resistant GB Painted (one accent wall or graphic)
- Ceiling: 2x2 Acoustical Ceiling Tile
- P-lam Cubbies/Storage w/ matching 3mm PVC Edge & SSM Bench Top
- 8'-0"H x 16'-0"W P-lam Slat Wall system for hanging equipment
- 8'-0"H Mirrors on full length of back wall



# RACQUETBALL COURTS

- Flooring: Existing Floor to Remain with minor patching
- Walls: Existing
- Ceilings: Existing

# OUTDOOR STORAGE

- Flooring: Sealed Concrete
- Base: Rubber base at Gypsum Board
- Walls:
  - Interior: Impact resistant Gypsum Board, painted
  - o Exterior: Painted CMU (Concrete Masonry Unit)
- Ceilings: Exposed, Painted
- 8'-0"H x 8'-0"W Roll Up Loading door on exterior wall

# TOILET ROOMS

- Flooring: Tile 12x24
- Base: Tile Base w/ Cove-Shaped Profile
- Walls: Full Height Wall Tile at Wet Walls, Painted Impact Resistant Drywall
- Ceiling: Gypsum Board-Water Resistant
- Wall Hung Sink ADA Compliant

# ACCESSIBILITY

All new addition and renovation spaces are designed in compliance with the 2012 TAS and 2010 ADAAG. As required by TAS, upgrades to the existing facilities provide a compliant, accessible route from the accessible parking area to the renovated spaces. This scope includes corrections to the pavement grading along the accessible route from the accessible parking spaces to the building entrance, and modifications to restroom facilities directly serving the renovated areas.

# ALTERNATES STRATEGY

The project is divided into a base bid package with 3 alternates. The base bid scope includes the construction of the gymnasium addition and related vestibule, renovations to the existing entry and office area into a new Entry / Membership area and Cardio area, the light renovation of the existing Dance Studio into additional Cardio space and a Functional Training Area, the creation of a Storage Room for outdoor equipment and tents within one existing racquetball court, and the renovation of 6 Racquetball courts into two multipurpose rooms.

Alternate #1 includes the full renovation of the Dance Studio space into Cardio and Functional training areas. It also includes 2 additional overhead coiling fire shutters and a platform lift.

Alternate #2 includes the driveway, loading dock and a roll up and single door to access the Outdoor Equipment Storage space.

Alternate #3 includes two new restrooms next to the gym addition.



# **Civil Narrative**

# **CIVIL SCOPE**

The site currently consists of a three-story building, concrete sidewalks, asphalt parking, and asphalt driveways. The civil scope includes demolition, paving, grading, drainage, and utilities as needed to serve the proposed renovation and expansion. The civil scope also includes paving, grading, and drainage to address exterior accessible route deficiencies.

# SITE DEMOLITION

Site demolition is limited to portions of the existing concrete and asphalt paving, sidewalks, and utilities as necessary to accommodate the proposed site improvements. Existing utilities area removed and/or rerouted as specified in the respective sections below.

# SITE PAVING

Site paving includes proposed concrete sidewalks and concrete repair/replacement. The existing asphalt pavement and concrete sidewalk north of the Recreational Sports Center (RSC) main entrance is repaired to meet TAS accessibility standards. Proposed curb and sidewalk are constructed northeast of the building expansion since the existing parking lot driveway is removed.

# <u>SITE PAVING – ALTERNATE #2</u>

Bid alternate #2 includes the proposed driveway and loading dock for outdoor storage directly south of the proposed building expansion.

# STORM DRAINAGE

Public storm drainage systems are available on both Bowers Blvd. and Bobby K. Marks Drive. A portion of existing private storm drainage systems are removed due to a conflict with the proposed building expansion to the south and east of the Recreational Sports Center (RSC). Existing 5" drain pipes that collect the roof drains east of the existing building are removed or relocated to accommodate the planned building expansion.

Proposed roof drain connections are collected by an 18" High Density Polyethylene (HDPE) storm pipe and connect to the existing 24" reinforced concrete pipe (RCP) pipe that connects to a SHSU-owned 5'x3' culvert box. A trench drain is installed south of the proposed building expansion door entrance and ties underground to the 18" High Density Polyethylene (HDPE) pipe collecting the roof drain connections.

# WATER SERVICE

Existing domestic and fire water services are to remain. Water system improvements are made as necessary to accommodate the building expansion and improvements.

# SANITARY SEWER SYSTEM

Existing sanitary sewer service is provided by an 8" line to the north and a 12" line to the east. Existing sanitary sewer service for the building is to remain. Existing 6" sanitary sewer and cleanouts east of the existing building are removed or relocated to accommodate the building expansion. Sanitary sewer improvements are only made to the extent to accommodate the building expansion and improvements.

# STORMWATER DETENTION

Stormwater detention requirements for the site is based on changed increased impervious cover per City of Huntsville regulations. Detention is not required for either the base bid scope (proposed building expansion) or Alternate #2 scope (proposed driveway and loading dock for outdoor storage) due to a resulting decrease in impervious cover for the site.



# Landscape Narrative

# LANDSCAPE SCOPE

The foremost goal of the landscape architecture design team is to provide a landscape that not only meets the needs but does so with the highest attention to health, safety, and environmental stewardship. The design team carefully considered the relation to this project and the existing landscape as well as adjacent roads and sidewalks.

# <u>PLANTING</u>

A plant palette of native or University and site appropriate, low maintenance, and drought-tolerant trees, shrubs, and groundcover plants are selected for the landscape. Trees with strong geometric forms and informally planted to mimic naturally occurring conditions. The setting for the building will rely on these new trees for scale and shade and a limited number of large size trees to soften the day one appearance of the building facades. The majority of the trees in standard container size trees that mature over time. The framework balances evergreen and deciduous, seasonal change, and environmental metrics.

# IRRIGATION

The irrigation system design will be water efficient and comply with state and local regulations. The landscape is anticipated to be served off a single irrigation water service. This service will be sized to meet the site's landscape irrigation needs and in accordance with TCEQ and local requirements. The single service will include a backflow prevention device and water meter near the point connection to be coordinated with the project Civil Engineer.



# STRUCTURAL SCOPE

The structural scope consists of a new gymnasium on the southeast corner if the existing facility and renovations to the existing northwest corner of the building. The existing facility has two 1-inch-wide expansion joints running north south effectively splitting the building into three separate structures. Work performed on the north end of the structure requires extending the existing west expansion joint through parts of the new construction area. On the middle third of the facility there is a below-grade return air chase north of the existing basketball courts and running east-west which directs air towards the crawl space on the east side of the building. Additional coordination efforts must be made during construction along this chase so it remains operational. New openings at existing masonry walls are required for new overhead doors, windows, and duct penetrations.

# **STRUCTURAL FRAMING**

# **GRAVITY LOAD SUPPORTING SYSTEM**

The gravity load supporting system is conventional steel frame structure with tube and wide flange steel columns. At the new gymnasium, additional load bearing masonry (CMU) walls are used in combination with conventional steel framing on the roof.

The gravity load supporting system for the roof structure consists of steel beams and steel bar joists spaced approximately 6'-0" on center. The roof deck consists of 3" acoustical steel deck supported by steel bar joists over the new gymnasium and 1.5" steel deck where modifications to the existing roof will be made.

# LATERAL LOAD RESISTING SYSTEM

The lateral load resisting system consists of a combination of diagonal bracing and moment frames. The load bearing masonry walls serve as shear walls in the gymnasium addition.

# **FOUNDATION SYSTEM**

The first-floor slab is a 5" thick slab on prepared subgrade based on recommendations by the Geotechnical Engineer.

The main foundation system consists of spot footings at columns and continuous spread footings along exterior walls. The footings will bear approximately 3 feet deep below existing grade and designed based on recommendations of the Geotechnical Engineer. Interior grade beams and/or footings are provided at interior walls higher than 14 feet.

Undocumented soils, if encountered, will need to be removed and backfilled with select fill as required.



283

# **DESIGN CRITERIA**

# **DESIGN LOADS**

Live Loads:

| Gymnasiums<br>Corridors above first floor<br>First Floor Corridors<br>Office<br>Storage<br>Stairs and exit ways<br>Mechanical Room<br>Reception Lobby Areas<br>Roofs | <ul> <li>100 psf</li> <li>80 psf</li> <li>100 psf</li> <li>50 psf (+15 psf partition)</li> <li>125 psf</li> <li>100 psf + 300 lbs concentrated load at midspan</li> <li>150 psf (or weight of equipment if greater)</li> <li>100 psf</li> <li>20 psf</li> </ul> |
|--|---|
| Superimposed Dead Loads:   |   |
| Mechanical and Plumbing (or weight of<br>Supported systems, if greater)<br>Ceilings  | 10 psf<br>3 psf   |
| Wind Loads:  |   |
| Basic Wind Speed<br>Wind Directionality Factor (Kd)<br>Risk Category<br>Exposure Category  | 123 mph 3-second gust (Ultimate)<br>0.85<br>III<br>C  |
| Velocity Pressure Coefficient (Kh)   | 1.07  |
| Topographic Factor (Kzt)<br>Gust Effect Factor (G)<br>Enclosure Classification<br>Internal Pressure Coefficient (GCpi)   | 1.0<br>0.85<br>Enclosed<br>+/- 0.18   |
| Deflection/Drift:  |   |
| Live Load<br>Total Load<br>Story Drift (wind)  | L/360 (floors), L/240 (roof)<br>L/240<br>H/400 (25-year MRI)  |



284

# **MATERIALS OF CONSTRUCTION**

# **CONCRETE**

Concrete used in the general frame construction consists of natural sand fine aggregate and normal weight coarse aggregate conforming to ASTM C33, Type I Portland Cement conforming to ASTM C150, and shall have the following designated compressive strengths at 28 days.

| Foundations<br>Grade level slab | 3000 psi<br>3500 psi |
|---------------------------------|----------------------|
| Slab on metal deck              | 3500 psi             |
| All other concrete              | 3000 psi             |

# STEEL REINFORCEMENT

Concrete reinforcement bars will conform to ASTM A615, Grade 60 for horizontal framing and Grade 75 for Mat foundation and columns.

# STRUCTURAL STEEL

Structural steel wide flange shapes will conform to ASTM A992. (ASTM A572 Grade 50 is acceptable as a substitute for A992). All steel for connections, kickers and edge angles can be A36.

Vestibule roof deck shall consist of 1 1/2" deep 20 gage metal deck. Gym roof deck shall consist of 2" deep acoustical metal deck. All metal decks are galvanized.

Structural steel quantities shall be determined from unit quantities and additional allowances as indicated in this narrative. Multiply unit quantities by total floor areas to determine structural steel quantities.

# CONCRETE MASONRY UNITS

Masonry construction will be performed in accordance with ACI 530-11 "Building Code Requirements for Concrete Masonry Construction" and ACI 530.1-11 "Specifications for Masonry Structures."

# **QUANTITIES**

| Roof Metal Deck<br>Acoustical Roof Metal Deck    | 1.5" deep 20 ga galv. deck<br>3" or 3.5" deep 20 ga galv. deck |
|--|--|
| Elevated floor Steel Beams, girders, and columns | 14.00 psf  |
| Roof Steel joists, girders, and columns          | 9.00 psf   |
| Connections                                      | 1.00 psf   |
| Slab- on- grade Reinforcement                    | 4 psf  |
| Misc. Steel                                      | 3 psf  |

285

30



Sam Houston State University, Recreational Sports Renovation and Expansion Design Development Submission for The Texas State University System Board of Regents November 18, 2021

# MEP Narrative

# **MECHANICAL SCOPE OF WORK**

# DEMOLITION:

Demolition of existing air handlers, ducts, piping, Direct Digital Controls (DDC), and associated components are required to accommodate the new building renovation and addition. Abandoning of equipment or associated components shall not occur.

# HYDRONIC PUMPS:

Existing chilled water pump CHP-1 is replaced by a new floor-mounted pump with variable frequency drive. Chilled water pump is insulated with elastomeric closed cell insulation and heating water pump with cellular glass.

# HYDRONIC PIPING AND INSULATION:

Hydronic chilled and heating water piping within the building is Schedule 40 black steel with elastomeric insulation on chilled water and cellular glass insulation on heating water.

#### FAN COIL UNITS:

Fan coil units are provided with double wall construction, filter section, chilled water coil, heating water coil, insulated condensate drain pan, and condensate overflow switch.

# AIR HANDLERS:

Air handlers are double wall construction with injected foam. Air handlers are provided with a minimum of two supply fans with individual variable frequency drives. Units are provided with Ultraviolet C (UV-C) lights between filter rack and coil section. Access doors are a minimum of 18" wide. Air handlers are provided with air side economizer as required by the International Energy Conservation Code. Air handler coils are sized with a 16 degree delta T (42-58F).

AHU-6 is to be reused due to budget concerns. This air handler is to be re-sheaved, re-balanced, and provided with new direct digital control (DDC) to change its current single zone variable air volume (SZVAV) to a single duct variable air volume (SDVAV) system serving terminal units.

# ENERGY RECOVERY UNITS (ERU):

Energy recovery media are enthalpy rigid core. Fans are provided with variable frequency drives. ERU are provided with all services (ductwork and electrical connections) within the unit's footprint.



# SINGLE DUCT TERMINAL UNITS:

Units shall be provided with internal metal liner to avoid contact between insulation and air stream.

# STRATIFICATION PREVENTION FANS:

High-volume, low-speed fans are provided for the Functional Training and Multi-purpose areas. Wall mounted fans are provided in the Cardio due to low ceiling heights limitations.

# **DUCTWORK:**

Medium pressure galvanized duct is routed from the air handling units to each terminal unit. The ductwork downstream of terminal units and return/exhaust is low pressure galvanized sheet metal. The maximum length of flexible to air devices is 5 ft.

# EXPOSED RIGID DUCTWORK:

Exposed ductwork located in gymnasiums and other occupiable rooms without ceilings is insulated double wall spiral seam.

# DIRECT DIGITAL CONTROLS (DDC):

All controls associated with terminal units served by AHU-2 (existing Rec Sports area) is connected to the existing Continuum Direct Digital Control system.

All new equipment and upgrades to AHU-6 are connected to a new Ecostruxure system by Schneider Electric. New control system is tied to the existing campus facility management system including but not limited to graphics, setpoints, alarms, etc.

# **ELECTRICAL SCOPE OF WORK**

# DEMOLITION:

Demolition of existing electrical equipment including transformers, panels, lighting, devices, conduits, wiring, and all associated components is required to accommodate the new building renovation and addition. Abandoning of equipment or associated components shall not occur.

# LIGHTING:

Illumination by high bay LED light fixtures suspended from structure.

Lighting control system with dimming capabilities is provided in all large spaces. Lighting control devices consist of occupancy sensors and dimming switches. Lighting occupancy sensors shall control HVAC occupied and unoccupied modes. The basis of design for the lighting control system is Lutron Athena system.

Exterior lighting is controlled by a programmable time clock.



287

Lighting levels are designed to comply with Illuminating Engineering Society (IES) lighting standards and Sam Houston State University Design Guidelines.

Illuminated exit signs are edge-lit LED type with red letters, chevron indicators, and universal mounting.

Egress path lighting are served by battery back-up, wall mounted "frog eye" fixtures.

# WIRING DEVICES:

20A, 125V duplex receptacles are used throughout the building. GFCI are used where required by code.

USB receptacles are used in common public spaces.

Floor mounted receptacles are used where required.

All wiring of electrical devices throughout the building utilize stranded THHN wiring.

If Alternate #1 is accepted, provide floor mounted receptacles for owner furnished exercise equipment in Cardio area. Saw cutting of existing floor slab is required for installation of floor boxes.

# CONDUIT SYSTEM:

Electrical Metallic Tubing (EMT) are used throughout the project; 3/4" minimum. All fittings are steel and not die cast.

PVC conduit are used underground.

Use Rigid Galvanized Steel (RGS) conduit including fittings and boxes where conduits are subject to physical damage and in mechanical/electrical equipment rooms below 8ft above finish floor. Minimum conduit size is 3/4".

# HVAC EQUIPMENT POWER:

Electrical service to HVAC units within the renovation area is replaced and removed as identified by mechanical scope of work.

New electrical service is provided to new mechanical equipment as identified on mechanical sheets.

# LIGHTNING PROTECTION:

The 1983 Original Building does not have a lighting protection system. Any new structures added to this side of the building do not require lightning protection.

The 2003 Recreational Center addition has an existing lightning protection system that must be maintained and expanded to include any new structures on this area of the building (i.e. possible "dog house" for duct transition). The main components of a lightning protection system are identified in the construction documents for bidding purpose only. A certified lightning protection contractor will design a complete working system per applicable codes to maintain a master UL listing of the existing system.





## FIRE ALARM SCOPE OF WORK

## DEMOLITION:

Demolition of existing fire alarm and all associated components is required to accommodate the new building renovation and addition. Abandoning of equipment or associated components shall not occur.

## FIRE ALARM SYSTEM:

The existing General Electric EST 3 fire alarm control panel located in the 1983 Original Building has been updated and will support the new devices required for this building renovation.

The existing Notifier fire alarm control panel (FACP) serving the 2003 Recreational Center addition has reached the end of its useful life and will not support any new devices. This FACP is removed and all initiating and notification devices are rewired to the existing EST-3 FACP.

New fire alarm notification devices are voice/strobe type with public address capabilities.

New HVAC equipment are connected to FACP for monitoring and remote shutdown.

Provide new power supplies/boosters, notification devices, pull stations, and other devices to provide a complete system as required by code and SHSU.

All components are UL listed.

A certified fire alarm contractor will design a complete working system in compliance with all applicable fire codes and local city requirements.

## FIRE PROTECTION SCOPE OF WORK

## DEMOLITION:

Demolition of fire sprinkler system and associated components are required to accommodate the new building renovation and addition. Abandoning of equipment or associated components shall not occur.

## FIRE PROTECTION:

All areas being altered under this project will be protected with a wet automatic fire sprinkler system. The system shall be designed in accordance with the 2013 Edition of National Fire Protection Association (NFPA) 13 requirements. The system will be hydraulically calculated and floor coverage, based on Ordinary Hazard Group 2 occupancy for the mechanical rooms and Light Hazard occupancy for all other areas. The existing Recreational Sports area (2003 Addition) is equipped with an existing wet automatic sprinkler system that will be modified under this renovation. The fire protection system shall be designed taking consideration that the remainder of the building will be sprinklered in the future.

Commissioning and acceptance tests shall be performed according to NFPA 13 and SHSU third party testing guidelines that apply to fire sprinkler system testing with a representative of SHSU fire prevention services and FSSS (Fire Safety System Specialist) present. Prior to acceptance, accurate red-lines must be submitted and required training for SHSU personnel completed. Provide copies of test reports to the SHSU AHJ and FSSS, as tests are completed. Provide a complete set of all test results to the university at the completion of the project and a copy in each 0&M manual.





## **PLUMBING SCOPE OF WORK**

## Demolition:

Demolition of existing plumbing fixtures, piping, roof drains, and associated components are required to accommodate the new building renovation and addition. Abandoning of equipment or associated components shall not occur.

## DOMESTIC COLD AND HOT WATER PIPING:

Domestic water piping is Type L copper tubing with solder joints or Viega pro press connections. All domestic cold water piping is insulated with 1" fiber free closed cell, elastomeric insulation when routed on exterior walls. Insulated pipes inside mechanical rooms and in areas subject to damage are provided with aluminum jacketing. Service valves are provided to each branch line serving two or more plumbing fixtures. All plumbing fixtures and equipment connections are provided with local stop valves. Additional service valves are provided to isolate the system for maintainability.

## SANITARY SEWER WASTE AND VENT PIPING:

Waste and vent system are provided to collect sanitary waste from all plumbing fixtures, floor drains and any other equipment required for the renovation to occur. All piping shall be cast iron adjoined with no-hub wide body, heavy duty couplings.

## STORM SEWER PIPING AND INSULATION:

A complete roof drainage system is provided to remove storm water from new building roof areas and will discharge to underground storm system. The roof is provided with an adequate number of drains to prevent water ponding and minimize roof slope. The roof drainage system is sized based on rainfall rate in accordance with Chapter 11 of the 2018 edition of the International Plumbing Code.

Overflow drains are provided to protect the roof in case of a roof drain blockage. The overflow drain lines are piped separate from the roof drainage system extending independently to outside the building and discharging above grade. Roof drainage piping is Schedule 40 cast iron. The roof drainage piping inside the building is insulated to prevent condensation on the exterior of the pipe.

## PLUMBING FIXTURES:

Plumbing fixtures are commercial quality and are low water consumption type fixtures.

Water closets and urinals will be wall mounted. All vitreous china fixtures will be white in color. Where applicable, fixtures will be in compliant with the American's with Disabilities Act.

Wall hydrants will be provided on the exterior walls to provide wash down of entries, loading dock and other exterior areas around the building. Hydrants will be freeze-proof recessed type with hinged door and wheel handle, integral vacuum breakers and loose key.

Flush valves for water closets and urinals shall be battery powered.



## **TECHNOLOGY SCOPE**

## STRUCTURED CABLING SYSTEM

The work in this section identifies the technical design and specification requirements for an Industry Standard Category 6 structured cabling plant and fiber optic backbone. The Category 6 structured cable system as specified will be capable of supporting data, voice and security applications within the facility and will be certified and warranted for a minimum of twenty years.

Portions of the existing cable plant serving the unrenovated areas of the recreational sports facility will need to be removed and replaced due to the demolition of the existing IDF serving this portion of the building. Existing cabling in the health and kinesiology center (HKC) portion of the facility will remain as is except for the portions of renovations adjacent to the new gym addition.

## EQUIPMENT ROOMS (MDF/IDF)

The existing IDF feeding the Recreational Sports Center will be demolished and a new IDF constructed during renovations. Cabling to these existing areas will need to be removed and replaced due to the demolition of the existing IDF.

Cabling for the renovation areas in HKC shall be supported by a new IDF. The IDF shall be utilized for supporting cabling requirements in the Gym and the adjacent multipurpose rooms. The new IDF consists of new fiber backbone cabling, equipment racks, overhead runway cable support system, passive cable system components and the active network equipment.

## FIBER OPTIC BACKBONE

With demolition of existing IDF in the Recreational Sports Center, incoming cabling including fiber and cable television backbone will be reconfigured. New cable television backbone and fiber backbone will need to be reestablished from the existing telecommunications exterior hand holes to the new IDFs and existing MDF.

## **DISTRIBUTED COMMUNICATIONS**

This section identifies the requirements, technical design, and specifications for the Distributed Communication Systems. The Distributed Communication Systems as specified are Industry-Standard and include paging/public address systems.

The Public Address (PA) System shall be an extension of existing system, with all speakers, horns, and volume controls. The Public Address System shall consist of the central control unit, administrative control console(s), speakers, horns, volume controls, amplifiers, and all other necessary auxiliary devices to provide a complete and operational communications system. Project scope shall include distribution of speakers to renovated areas included on the project drawings. Speakers and devices shall be routed to nearest IDF where control devices and amplifiers are to be wall mounted. The existing AV rack for paging, music, and digital signage is located in area of renovation and will be relocated. Contractor will need to extend existing cabling to new AV rack location.



## AUDIOVISUAL SYSTEMS

This section identifies the requirements, technical design, and specifications for the Audiovisual Systems. The Audiovisual systems as specified are Industry-Standard and include music distribution system, video displays, display control equipment, sound reinforcement, video transmission and control equipment. Audiovisual devices shall devices shall be located per the project drawings and cabling routed to the nearest AV rack indicated on drawings.

## Music and Audio Distribution

Scope of work shall include music system and audio distribution for areas such as lobby areas, lounge area, cardio, stretching, cardio, functional training, multipurpose, and gym. Input devices will include subscription-based music players and input panels as indicated on drawings. System shall include control devices, amplifiers, speakers, and input connectivity panels as required for project.

#### Video Displays and Distribution

Scope of work shall include video displays including flat panel displays and projector/projection screen for areas such as lobby areas, lounge area, cardio, stretching, cardio, functional training, and multipurpose rooms. Video displays shall require AV cabling and/or a network data drop to each display. Displays shall be a minimum of 1080p resolution and shall be a commercial grade display. Control devices shall be required to distribute video content including cable television, digital signage content including owner created content, and local audio/video content via input faceplate at designated locations.

#### Integrated Audiovisual Systems and Equipment for Classrooms.

The multipurpose rooms are designed and equipped for a Basic Technology Enhanced classroom. The room shall feature shall a ceiling-mounted laser projector. The projector shall project onto a 16:9 aspect ratio electric ceiling recessed projection screen. An HDMI extension system shall facilitate connectivity between a wall plate located at the input plate and the projector. An in-ceiling storage box shall house the HDMI/USB receiver, audio amplifier and other terminal equipment. A wall mounted control panel shall be used to control the audiovisual system.

## ACCESS CONTROL SYSTEMS

The Access Control system as specified are Industry-Standard and include the expansion of the existing Software House CCURE 9000 system. System shall include card reader locations, emergency notification devices such as duress buttons, door position or door contacts for selected doors, new control panels including data gathering panel and reader panels, powers supplies, and integration to existing access control system. Card readers shall be located at all new exterior doors permitting access into the building. Card readers will also be deployed at any new telecommunications room.

## **Emergency Notification**

Emergency notification devices shall be required such as duress buttons mounted under desk and wall mounted. Devices shall be integrated into the access control system and programmed to the owner's directive for sequenced events such as alarm notification in access control system.

#### VIDEO SURVEILLANCE SYSTEM

Video surveillance system including cameras and recording devices shall be provided and installed by the owner. Infrastructure for the cameras including network cabling shall be identified on the structured cabling drawings and be provided and installed by the data contractor as part of the project.



# DETAILED COST ESTIMATE





# SHSU Rec Center

Huntsville, TX

Sam Houston State University

100% DD Submission

October 14, 2021

| Project Element   | Total Cost (\$) | Gross Area<br>(SF) | С  | ost / SF |
|---|-----------------|--------------------|----|----------|
| Expansion   | \$4,201,358     | 9,100              | \$ | 461.69   |
| North Area Interior Renovation  | \$1,936,284     | 11,450             | \$ | 169.11   |
| Racquetball Renovation  | \$1,402,333     | 8,500              | \$ | 164.98   |
| Gym Lobby, Outdoor Storage Interiors, Ramp  | \$345,838       | 1,625              | \$ | 212.82   |
| 100% Design Development Estimate  | \$7,885,813     | 30,675             | \$ | 257.08   |
| Accepted Value Management   | (\$523,764)     |                    |    |          |
| Alternate #2 - Work at Loading Dock   | \$132,142       |                    |    |          |
| Alternate #3 - Restrooms at Gym Expansion & Additional Data<br>drops for E-Gaming | \$123,603       |                    |    |          |
| Adjusted Total (CCL)  | \$7,617,794     |                    |    |          |

Alternate #1 (not included in CCL) - North Area: Full renovation of the Dance Studio space into Cardio and Functional training areas, 2 additional overhead coiling fire shutters and a platform lift.







#### VALUE MANAGEMENT REPORT

Project: SHSU Rec Center Estimate: Design Development Date: 10/14/21 Last Revision: 10/18/21

| Accepted Val | lue Management Items   |             |     |                                  |
|--------------|--|-------------|-----|----------------------------------|
| 5            | Eliminate new turnstiles   | (\$74,941)  | \$0 | To be owner provided, installed. |
| 7            | Existing AV rack near cardio space to remain in a location near<br>existing location to allow existing speakers to not be recabled<br>for new location of AV rack on lower floor | (\$49,960)  | \$0 |                                  |
| 9            | Existing IT room in new Cardio space to remain in existing<br>location, eliminating pulling new cables for existing data<br>locations  | (\$148,757) | \$0 |                                  |
| 14           | Duct work and Light Fixtures to remain at three racquetball courts and Personal Training room  | (\$95,174)  | \$0 | Approximately 3,400 sf           |
| 15           | Layout Duct work in gym with main running through center in lieu of around perimeter   | (\$16,862)  | \$0 |                                  |
| 16           | Eliminate Vestibule entry into gym (enter into existing building)  | (\$97,602)  | \$0 |                                  |
| 17           | SHSU to carry AV equipment and installation  | (\$40,468)  | \$0 |                                  |

Currently accepted Value Management Scope:

(\$523,764)





# SHSU Rec Center

Huntsville, TX

Project No 6728

October 14, 2021

100% DD Submission

Prepared for Sam Houston State University

9020 Capital of Texas Hwy, Suite I-180, Austin, TX 78759 • Phone: (512) 298-4181 Fax: (512) 298-3509



296

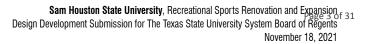
## SHSU Rec Center Sam Houston State University 100% DD Submission October 14, 2021



. .....

|       |   | Ехра        | Expansion North Area Interior<br>Renovation |             | Racquetball | Renovation  |             |
|-------|---|-------------|---|-------------|-------------|-------------|-------------|
|       |   |             |   |             |             |             |             |
|       |   | 9,10        | 00 SF                                       | 11,4        | 50 SF       | 8,50        | 00 SF       |
| CSI D | Division / Uniformat Code                   | Cost (\$)   | Cost / SF                                   | Cost (\$)   | Cost / SF   | Cost (\$)   | Cost / SF   |
| 1     | GENERAL REQUIREMENTS                        | \$28,545    | 3.14 / SF                                   | \$50,204    | 4.38 / SF   |             |             |
| 2     | EXISTING CONDITIONS                         | \$23,750    | 2.61/SF                                     | \$43,000    | 3.76 / SF   | \$43,250    | 5.09 / SF   |
| 3     | CONCRETE                                    | \$224,000   | 24.62 / SF                                  | \$19,000    | 1.66 / SF   |             |             |
| 4     | MASONRY                                     | \$300,175   | 32.99 / SF                                  | \$16,500    | 1.44 / SF   |             |             |
| 5     | METALS                                      | \$382,825   | 42.07 / SF                                  | \$35,750    | 3.12 / SF   | \$3,500     | 0.41 / SF   |
| 6     | WOOD, PLASTICS, & COMPOSITES                | \$0         |   | \$34,500    | 3.01/SF     | \$16,500    | 1.94 / SF   |
| 7     | THERMAL & MOISTURE PROTECTION               | \$425,351   | 46.74 / SF                                  | \$27,500    | 2.40 / SF   | \$13,000    | 1.53 / SF   |
| 8     | OPENINGS                                    | \$121,050   | 13.30/SF                                    | \$90,200    | 7.88 / SF   | \$27,600    | 3.25 / SF   |
| 9     | FINISHES                                    | \$349,418   | 38.40 / SF                                  | \$224,224   | 19.58 / SF  | \$193,098   | 22.72 / SF  |
| 10    | SPECIALTIES                                 | \$8,750     | 0.96 / SF                                   | \$29,250    | 2.55 / SF   | \$5,725     | 0.67 / SF   |
| 11    | EQUIPMENT                                   | \$98,640    | 10.84 / SF                                  | \$81,200    | 7.09 / SF   | \$2,000     | 0.24 / SF   |
| 12    | FURNISHINGS                                 |             |   | \$0         |             | \$0         |             |
| 21    | FIRE SUPPRESSION                            | \$72,000    | 7.91/SF                                     | \$77,915    | 6.80 / SF   | \$21,250    | 2.50 / SF   |
| 22    | PLUMBING                                    | \$23,550    | 2.59 / SF                                   | \$8,400     | 0.73 / SF   |             |             |
| 23    | HEATING, VENTILATING, & AIR<br>CONDITIONING | \$341,800   | 37.56 / SF                                  | \$234,990   | 20.52 / SF  | \$464,030   | 54.59 / SF  |
| 26    | ELECTRICAL                                  | \$431,725   | 47.44 / SF                                  | \$201,425   | 17.59 / SF  | \$208,800   | 24.56 / SF  |
| 27    | COMMUNICATIONS                              | \$32,195    | 3.54 / SF                                   | \$234,275   | 20.46 / SF  | \$51,060    | 6.01/SF     |
| 28    | ELECTRONIC SAFETY & SECURITY                | \$43,625    | 4.79 / SF                                   | \$81,800    | 7.14 / SF   | \$29,400    | 3.46 / SF   |
| 31    | EARTHWORK                                   | \$138,863   | 15.26 / SF                                  |             |             |             |             |
| 32    | EXTERIOR IMPROVEMENTS                       | \$79,895    | 8.78 / SF                                   |             |             |             |             |
| 33    | UTILITIES                                   | \$107,140   | 11.77 / SF                                  |             |             |             |             |
|       | Subtotal of Direct Costs                    | \$3,233,296 | 355.31 / SF                                 | \$1,490,133 | 130.14 / SF | \$1,079,213 | 126.97 / SF |
|       | General Conditions                          | \$425,598   | 46.77 / SF                                  | \$196,146   | 17.13 / SF  | \$142,056   | 16.71/SF    |
|       | KCI Fee                                     | \$235,276   | 25.85 / SF                                  | \$108,432   | 9.47 / SF   | \$78,531    | 9.24 / SF   |
|       | Subcontractor Default Ins                   | \$32,333    | 3.55 / SF                                   | \$14,901    | 1.30 / SF   | \$10,792    | 1.27 / SF   |
|       | Subtotal of Indirect Costs                  | \$693,207   | 76.18 / SF                                  | \$319,479   | 27.90 / SF  | \$231,379   | 27.22 / SF  |
|       | Design Contingency                          | \$117,795   | 12.94 / SF                                  | \$54,288    | 4.74 / SF   | \$39,318    | 4.63 / SF   |
|       | KCI Contingency                             | \$157,060   | 17.26 / SF                                  | \$72,384    | 6.32 / SF   | \$52,424    | 6.17 / SF   |
|       | Total Project Costs                         | \$4,201,358 | 461.69 / SF                                 | \$1,936,284 | 169.11 / SF | \$1,402,333 | 164.98 / SF |





|       | Interiors, Ramp                             |           |             |             |             |  |
|-------|---|-----------|-------------|-------------|-------------|--|
|       |   |           |             |             |             |  |
|       |   |           |             |             |             |  |
|       |   | 1,6       | 25 SF       | 30,67       | '5 SF       |  |
| CSI D | Division / Uniformat Code                   | Cost (\$) | Cost / SF   | Cost (\$)   | Cost / SF   |  |
| 1     | GENERAL REQUIREMENTS                        |           |             | \$78,749    | 2.57 / SF   |  |
| 2     | EXISTING CONDITIONS                         | \$5,513   | 3.39 / SF   | \$115,513   | 3.77 / SF   |  |
| 3     | CONCRETE                                    | \$1,500   | 0.92 / SF   | \$244,500   | 7.97 / SF   |  |
| 4     | MASONRY                                     |           |             | \$316,675   | 10.32 / SF  |  |
| 5     | METALS                                      | \$20,000  | 12.31/SF    | \$442,075   | 14.41 / SF  |  |
| 6     | WOOD, PLASTICS, & COMPOSITES                | \$10,750  | 6.62 / SF   | \$61,750    | 2.01 / SF   |  |
| 7     | THERMAL & MOISTURE PROTECTION               | \$3,000   | 1.85 / SF   | \$468,851   | 15.28 / SF  |  |
| 8     | OPENINGS                                    | \$31,200  | 19.20 / SF  | \$270,050   | 8.80 / SF   |  |
| 9     | FINISHES                                    | \$109,020 | 67.09 / SF  | \$875,759   | 28.55 / SF  |  |
| 10    | SPECIALTIES                                 |           |             | \$43,725    | 1.43 / SF   |  |
| 11    | EQUIPMENT                                   | \$2,000   | 1.23 / SF   | \$183,840   | 5.99 / SF   |  |
| 12    | FURNISHINGS                                 |           |             | \$0         | 0.00 / SF   |  |
| 21    | FIRE SUPPRESSION                            | \$4,875   | 3.00 / SF   | \$176,040   | 5.74 / SF   |  |
| 22    | PLUMBING                                    | \$14,335  | 8.82 / SF   | \$46,285    | 1.51 / SF   |  |
| 23    | HEATING, VENTILATING, & AIR<br>CONDITIONING | \$10,126  | 6.23 / SF   | \$1,050,946 | 34.26 / SF  |  |
| 26    | ELECTRICAL                                  | \$39,913  | 24.56 / SF  | \$881,863   | 28.75 / SF  |  |
| 27    | COMMUNICATIONS                              | \$5,795   | 3.57 / SF   | \$323,325   | 10.54 / SF  |  |
| 28    | ELECTRONIC SAFETY & SECURITY                | \$8,125   | 5.00 / SF   | \$162,950   | 5.31 / SF   |  |
| 31    | EARTHWORK                                   |           |             | \$138,863   | 4.53 / SF   |  |
| 32    | EXTERIOR IMPROVEMENTS                       |           |             | \$79,895    | 2.60 / SF   |  |
| 33    | UTILITIES                                   |           |             | \$107,140   | 3.49 / SF   |  |
|       | Subtotal of Direct Costs                    | \$266,151 | 163.79 / SF | \$6,068,793 | 197.84 / SF |  |
|       | General Conditions                          | \$35,033  | 21.56 / SF  | \$798,833   | 26.04 / SF  |  |
|       | KCI Fee                                     | \$19,367  | 11.92 / SF  | \$441,606   | 14.40 / SF  |  |
|       | Subcontractor Default Ins                   | \$2,662   | 1.64 / SF   | \$60,688    | 1.98 / SF   |  |
|       | Subtotal of Indirect Costs                  | \$57,062  | 35.11 / SF  | \$1,301,126 | 42.42 / SF  |  |
|       | Design Contingency                          | \$9,696   | 5.97 / SF   | \$221,098   | 7.21 / SF   |  |
|       | KCI Contingency                             | \$12,929  | 7.96 / SF   | \$294,797   | 9.61 / SF   |  |
|       | Total Project Costs                         | \$345,838 | 212.82 / SF | \$7,885,813 | 257.08 / SF |  |

Gym Lobby, Outdoor Storage

Total



# Expansion Cost Breakdown

| 1            | GENERAL REQUIREMENTS                                | Quantity | Units | Unit Price   | Total     |
|--------------|---|----------|-------|--------------|-----------|
| 1.01         | Field Related Expenses                              |          |       |              |           |
| 1.02         | Temporary Roads & Site Maintenance                  | 1.00     | ls    | \$4,000.00   | \$4,000   |
| 1.03         | Temp Fencing  | 1,100.00 | lf    | \$4.75       | \$5,225   |
| 1.04         | Dumpsters   | 42.00    | ea    | \$460.00     | \$19,320  |
| 1.05         |   |          |       |              |           |
|              | GENERAL REQUIREMENTS Total                          |          |       | \$3.14 / SF  | \$28,545  |
| 2            | EXISTING CONDITIONS                                 | Quantity | Units | Unit Price   | Total     |
| 2.01         | Site Demolition                                     |          |       |              |           |
| 2.02         | Demo at Exterior wall - tie in                      | 1.00     | ls    | \$10,000.00  | \$10,000  |
| 2.03         | Temp Waterproofing/Roofing at expansion             | 750.00   | sf    | \$5.00       | \$3,750   |
| 2.04         | Safety Barricades & Signage                         | 1.00     | ls    | \$10,000.00  | \$10,000  |
| 2.05         |   |          |       |              |           |
|              | EXISTING CONDITIONS Total                           |          |       | \$2.61 / SF  | \$23,750  |
| 3            | CONCRETE  | Quantity | Units | Unit Price   | Total     |
| 3.01         | Concrete Assemblies                                 |          |       |              |           |
| 3.02         | Concrete Slab 5"                                    | 9,100.00 | sf    | \$6.75       | \$61,425  |
| 3.03         | Concrete Wash Out                                   | 1.00     | ea    | \$2,500.00   | \$2,500   |
| 3.04         | Piers 15'depth Allowance                            | 23.00    | ea    | \$3,400.00   | \$78,200  |
| 3.05         | Grade Beams Allowance                               | 475.00   | lf    | \$165.00     | \$78,375  |
| 3.06         | Interior Stairs                                     | 1.00     | ls    | \$3,500.00   | \$3,500   |
| 3.07         |   |          |       |              |           |
|              | CONCRETE Total                                      |          |       | \$24.62 / SF | \$224,000 |
| 4            | MASONRY   | Quantity | Units | Unit Price   | Total     |
| 4.01         | Concrete Masonry Units                              |          |       |              |           |
| 4.02         | CMU Block to 10' at gym N,E,S wall                  | 2,300.00 | sf    | \$21.00      | \$48,300  |
| 4.03         | Brick   | 6,115.00 | sf    | \$25.00      | \$152,875 |
| 4.04         | CMU Block Interior Patching                         | 1.00     | ls    | \$15,000.00  | \$15,000  |
| 4.05         | CMU Block full height at W wall - single layer only | 4,000.00 | sf    | \$21.00      | \$84,000  |
| 4.06         |   |          |       |              |           |
|              | MASONRY Total                                       |          |       | \$32.99 / SF | \$300,175 |
| 5            | METALS  | Quantity | Units | Unit Price   | Total     |
| 5.01         | Miscellaneous Metals                                |          |       |              |           |
| 5.02         | Misc Steel - Roof Access Ladders                    | 1.00     | ls    | \$7,500.00   | \$7,500   |
| F 00         | Structural Steel                                    | 9,100.00 | sf    | \$40.00      | \$364,000 |
| 5.03         |   |          |       |              |           |
| 5.03<br>5.04 | Misc Steel - Canopy at exit door                    | 1.00     | ls    | \$7,500.00   | \$7,500   |





# Expansion Cost Breakdown

| 5.06<br>5.07<br>5.08 | Railing<br>Stair Railing at interior stairs and exterior exit ramp | 45.00    |       |              |           |
|----------------------|--|----------|-------|--------------|-----------|
|                      | Stair Railing at interior stairs and exterior exit ramp            | 45.00    |       |              |           |
| 5.08                 |  |          | lf    | \$85.00      | \$3,825   |
|                      |  |          |       |              |           |
|                      | METALS Total   |          |       | \$42.07 / SF | \$382,825 |
| 6                    | WOOD, PLASTICS, & COMPOSITES                                       | Quantity | Units | Unit Price   | Total     |
| 6.01                 | Millwork   |          |       |              |           |
| 6.02                 | Millwork Misc  | 0.00     | ls    | NaN          | \$0       |
| 6.03                 |  |          |       |              |           |
|                      | WOOD, PLASTICS, & COMPOSITES Total                                 |          |       | \$0.00 / SF  | \$0       |
| 7                    | THERMAL & MOISTURE PROTECTION                                      | Quantity | Units | Unit Price   | Total     |
| 7.01                 | Waterproofing  |          |       |              |           |
| 7.02                 | Site Sealants/Paving   | 1.00     | ls    | \$15,000.00  | \$15,000  |
| 7.03                 | Exterior & Waterproofing QA  | 1.00     | ls    | \$9,800.00   | \$9,800   |
| 7.04                 | Roofing System/Insulation/Gutters/Tie Ins/Roof Accessories         | 9,490.00 | sf    | \$20.50      | \$194,545 |
| 7.05                 | Exterior Wall Waterproofing/1" Rigid - Mp & Brick                  | 9,715.00 | sf    | \$8.75       | \$85,006  |
| 7.06                 | Fire Rating Existing walls   | 1.00     | ls    | \$10,000.00  | \$10,000  |
| 7.07                 |  |          |       |              |           |
| 7.08                 | Metal Wall Panels  |          |       |              |           |
| 7.09                 | ACM Metal Panels   | 3,600.00 | sf    | \$30.00      | \$108,000 |
| 7.10                 |  |          |       |              |           |
| 7.11                 | Applied Fireproofing   |          |       |              |           |
| 7.12                 | Spray Fireproofing on Beams/Col, 2Hr - Patching                    | 1,500.00 | sf    | \$2.00       | \$3,000   |
| 7.13                 |  |          |       |              |           |
|                      | THERMAL & MOISTURE PROTECTION Total                                |          |       | \$46.74 / SF | \$425,351 |
| 8                    | OPENINGS   | Quantity | Units | Unit Price   | Total     |
| 8.01                 | Wood Doors   |          |       |              |           |
| 8.02                 | Special Doors, Hardware at Fire Rating - 3HR - 7'4" x 10'          | 1.00     | ea    | \$13,000.00  | \$13,000  |
| 8.03                 | Interior frame, factory stained door, hardware Fire Rated          | 11.00    | ea    | \$1,950.00   | \$21,450  |
| 8.04                 |  |          |       |              |           |
| 8.05                 | Aluminum Windows   |          |       |              |           |
| 8.06                 | New storefront (lobby) - below 12'                                 | 200.00   | sf    | \$52.00      | \$10,400  |
| 8.07                 | New storefront Doors   | 2.00     | еа    | \$4,250.00   | \$8,500   |
| 8.08                 | New curtainwall - above 12'  | 650.00   | sf    | \$88.00      | \$57,200  |
| 8.09                 | New storefront Door hardware                                       | 2.00     | еа    | \$2,250.00   | \$4,500   |
| 8.10                 |  |          |       |              |           |

Kitchell Contractors, Inc.



# Expansion Cost Breakdown

| 8     | OPENINGS  | Quantity | Units | Unit Price   | Total     |
|-------|---|----------|-------|--------------|-----------|
| 8.11  | Glass & Glazing   |          |       |              |           |
| 8.12  | Interior Glazing & Frames Allowance                                     | 1.00     | ls    | \$6,000.00   | \$6,000   |
| 8.13  |   |          |       |              |           |
|       | OPENINGS Total  |          |       | \$13.30 / SF | \$121,050 |
| 9     | FINISHES  | Quantity | Units | Unit Price   | Total     |
| 9.01  | <u>Gypsum Wall Board</u>  |          |       |              |           |
| 9.02  | Soffit/ Detailing   | 300.00   | sf    | \$38.00      | \$11,400  |
| 9.03  | Gyp Ceilings  | 300.00   | sf    | \$5.75       | \$1,725   |
| 9.04  | 5/8" Rock 2 Sides on 3-5/8" 20 Ga. Metal Studs - Interior<br>Partitions | 1,000.00 | sf    | \$6.85       | \$6,850   |
| 9.05  | Exterior Framing  | 7,150.00 | sf    | \$10.50      | \$75,075  |
| 9.06  | Acoustical Wall Panels 4' at court walls                                | 1,600.00 | sf    | \$18.00      | \$28,800  |
| 9.07  | Insulation  | 7,150.00 | sf    | \$1.95       | \$13,943  |
| 9.08  | Install Doors/Frames/Hardware   | 11.00    | ea    | \$250.00     | \$2,750   |
| 9.09  | CFMF Shop drawings and engineering                                      | 1.00     | ls    | \$10,000.00  | \$10,000  |
| 9.10  | Fire Riser Room Modifications/Patching                                  | 1.00     | ls    | \$10,000.00  | \$10,000  |
| 9.11  |   |          |       |              |           |
| 9.12  | Acoustic Ceilings   |          |       |              |           |
| 9.13  | ACT   | 0.00     | sf    | NaN          | \$0       |
| 9.14  |   |          |       |              |           |
| 9.15  | Carpet  |          |       |              |           |
| 9.16  | Floor Prep  | 9,100.00 | sf    | \$0.75       | \$6,825   |
| 9.17  | Final Clean   | 9,100.00 | sf    | \$0.50       | \$4,550   |
| 9.18  | Flooring Allowance - Gym WF-1   | 8,250.00 | sf    | \$14.00      | \$115,500 |
| 9.19  | Flooring Allowance - Lobby walk off carpet WOC-1                        | 300.00   | sf    | \$15.00      | \$4,500   |
| 9.20  | Flooring Allowance - Stair/Storage                                      | 550.00   | sf    | \$4.00       | \$2,200   |
| 9.21  | Walk off Mat  | 1.00     | ea    | \$1,000.00   | \$1,000   |
| 9.22  |   |          |       |              |           |
| 9.23  | Painting  |          |       |              |           |
| 9.24  | Painting - Deck & Structure   | 8,800.00 | sf    | \$1.00       | \$8,800   |
| 9.25  | Painting  | 9,100.00 | sf    | \$5.00       | \$45,500  |
| 9.26  |   |          |       |              |           |
|       | FINISHES Total  |          |       | \$38.40 / SF | \$349,418 |
| 10    | SPECIALTIES   | Quantity | Units | Unit Price   | Total     |
| 10.01 | Interior Signage  |          |       |              |           |
| 10.02 | Pylon Panel Sign - demo only  | 1.00     | ls    | \$750.00     | \$750     |

46



Sam Houston State University, Recreational Sports Renovation and Expañsión31 Design Development Submission for The Texas State University System Board of Regents November 18, 2021



# Expansion Cost Breakdown

| 10    | SPECIALTIES   | Quantity | Units | Unit Price   | Total    |
|-------|---|----------|-------|--------------|----------|
| 10.03 | Building Signage - Graphics                         | 1.00     | ls    | \$8,000.00   | \$8,000  |
| 10.04 | l.  |          |       |              |          |
|       | SPECIALTIES Total                                   |          |       | \$0.96 / SF  | \$8,750  |
| 11    | EQUIPMENT   | Quantity | Units | Unit Price   | Total    |
| 11.02 | Athletic-Recreational Eqp                           |          |       |              |          |
| 11.02 | 2 Telescoping Seating, 6 tier or higher, manual     | 1.00     | ls    | \$10,000.00  | \$10,000 |
| 11.03 | Basketball Goal - Swing-Up, motorized               | 6.00     | ea    | \$6,850.00   | \$41,100 |
| 11.04 | Gym Wall Pads                                       | 640.00   | sf    | \$11.00      | \$7,040  |
| 11.05 | Volleyball Nets & Curtains                          | 1.00     | ls    | \$33,000.00  | \$33,000 |
| 11.06 | Court Striping & Finishes                           | 1.00     | ls    | \$7,500.00   | \$7,500  |
| 11.07 | 7   |          |       |              |          |
|       | EQUIPMENT Total                                     |          |       | \$10.84 / SF | \$98,640 |
| 21    | FIRE SUPPRESSION                                    | Quantity | Units | Unit Price   | Total    |
| 21.02 | Wet-Pipe Sprinkler System                           |          |       |              |          |
| 21.02 | P Fire Department Connection                        | 1.00     | ea    | \$1,200.00   | \$1,200  |
| 21.03 | 8 New 4" Fire Sprinkler Main                        | 400.00   | lf    | \$45.00      | \$18,000 |
| 21.04 | Wet Sprinkler System                                | 9,100.00 | sf    | \$3.00       | \$27,300 |
| 21.05 | New 6" Backflow Preventer & 4 Zone Valves           | 1.00     | ls    | \$11,000.00  | \$11,000 |
| 21.06 | Protect Existing Finished areas                     | 1.00     | ls    | \$10,000.00  | \$10,000 |
| 21.07 | Demo Existing 4" Fire Riser & FD Connection         | 1.00     | ea    | \$4,500.00   | \$4,500  |
| 21.08 | 3   |          |       |              |          |
|       | FIRE SUPPRESSION Total                              |          |       | \$7.91 / SF  | \$72,000 |
| 22    | PLUMBING  | Quantity | Units | Unit Price   | Total    |
| 22.02 | Water Piping  |          |       |              |          |
| 22.02 | Cold Water Piping w/o Insulation, Copper            | 250.00   | lf    | \$45.00      | \$11,250 |
| 22.03 | }   |          |       |              |          |
| 22.04 | Waste & Vent Piping                                 |          |       |              |          |
| 22.05 | Relocate Sanitary Waste and Vent Piping Below Grade | 100.00   | lf    | \$85.00      | \$8,500  |
| 22.06 | 5   |          |       |              |          |
| 22.07 | Sanitary Drains                                     |          |       |              |          |
| 22.08 | B Hose Bibs, non freeze                             | 4.00     | ea    | \$950.00     | \$3,800  |
| 22.09 | )   |          |       |              |          |
| _     | PLUMBING Total                                      |          |       | \$2.59 / SF  | \$23,550 |



# Expansion Cost Breakdown

| 23    | HEATING, VENTILATING, & AIR CONDITIONING   | Quantity  | Units | Unit Price   | Total     |
|-------|--|---|-------|--------------|-----------|
| 23.01 | Hvac Demolition  |   |       |              |           |
| 23.02 | Demo Chilled Water Pump  | 1.00  | ea    | \$750.00     | \$750     |
| 23.03 |  |   |       |              |           |
| 23.04 | Test & Balance   |   |       |              |           |
| 23.05 | Test & Balance - PreBalance ONLY (final by Owner)                                    | 9,100.00  | sf    | \$0.45       | \$4,095   |
| 23.06 |  |   |       |              |           |
| 23.07 | Instrumentation and Control Devices for HVAC   |   |       |              |           |
| 23.08 | DDC Controls-Schneider   | 9,100.00  | sf    | \$11.50      | \$104,650 |
| 23.09 |  |   |       |              |           |
| 23.10 | Hydronic Piping  |   |       |              |           |
| 23.11 | Chilled Water Piping, w/insulation   | 325.00  | lf    | \$85.00      | \$27,625  |
| 23.12 | Heating Hot Water Piping, w/insulation   | 325.00  | lf    | \$65.00      | \$21,125  |
| 23.13 | Condensate Piping, w/insulation  | 125.00  | lf    | \$35.00      | \$4,375   |
| 23.14 |  |   |       |              |           |
| 23.15 | Hydronic Pumps   |   |       |              |           |
| 23.16 | CHP-1 Chilled Water Pump, 25 HP  | 1.00  | ea    | \$6,500.00   | \$6,500   |
| 23.17 |  |   |       |              |           |
| 23.18 | Ductwork   |   |       |              |           |
| 23.19 | Supply Ductwork  | 4,000.00  | lb    | \$12.00      | \$48,000  |
| 23.20 | Return Ductwork  | 1,700.00  | lb    | \$12.00      | \$20,400  |
| 23.21 |  |   |       |              |           |
| 23.22 | <u>Grills/Diffusers</u>  |   |       |              |           |
| 23.23 | Supply Registers   | 12.00   | ea    | \$320.00     | \$3,840   |
| 23.24 | Return Grille  | 2.00  | ea    | \$220.00     | \$440     |
| 23.25 |  |   |       |              |           |
| 23.26 | Packaged Outdoor HVAC Equipment  |   |       |              |           |
| 23.27 | RTU-1 Rooftop Unit   | 12,500.00   | cfm   | \$8.00       | \$100,000 |
| 23.28 |  |   |       |              |           |
| 23.29 | Heat Pumps   |   |       |              |           |
| 23.30 | Split System, 3 ton, for IT Room - incl with alternate                               | 0.00  | ton   | NaN          | \$0       |
| 23.31 |  |   |       |              |           |
|       | HEATING, VENTILATING, & AIR CONDITIONING Total                                       |   |       | \$37.56 / SF | \$341,800 |
| 26    | ELECTRICAL   | Quantity  | Units | Unit Price   | Total     |
| 26.01 | Electrical   |   |       |              |           |
| 26.02 | Temporary Power & Lighting   | 9,100.00  | sf    | \$0.25       | \$2,275   |
| 26.03 | Make-Safe Existing Systems (Includes Re-route of Existing to Remain as Required) 303 | 40.00   | hrs   | \$65.00      | \$2,600   |
|       | I Contractors, Inc. antec KITCHELL 48  | Page 9 of<br>Sam Houston State University, Recreational Sports Renovation and Expans<br>Design Development Submission for The Texas State University System Board of Rege<br>Neurophys 19, 20 |       |              |           |



Design Development Submission for The Texas State University System Board of Regents November 18, 2021

# Expansion Cost Breakdown

| 26    | ELECTRICAL                                       | Quantity | Units | Unit Price  | Total    |
|-------|--|----------|-------|-------------|----------|
| 26.04 | Fire Stopping (New Penetrations Only)            | 1.00     | allw  | \$2,500.00  | \$2,500  |
| 26.05 |  |          |       |             |          |
| 26.06 | Conduit-Raceway-Boxes                            |          |       |             |          |
| 26.07 | Medium Voltage Feed - Switch to XFMR             | 20.00    | lf    | \$100.00    | \$2,000  |
| 26.08 | 2500a Secondary Feed                             | 60.00    | lf    | \$350.00    | \$21,000 |
| 26.09 | 100a Feeder                                      | 120.00   | lf    | \$35.00     | \$4,200  |
| 26.10 | 125a Feeder                                      | 240.00   | lf    | \$35.00     | \$8,400  |
| 26.11 | 125a Feeder                                      | 320.00   | lf    | \$35.00     | \$11,200 |
| 26.12 | 225a Feeder                                      | 240.00   | lf    | \$55.00     | \$13,200 |
| 26.13 | 800a Feeder                                      | 340.00   | lf    | \$150.00    | \$51,000 |
| 26.14 | 800a Feeder                                      | 20.00    | lf    | \$150.00    | \$3,000  |
| 26.15 |  |          |       |             |          |
| 26.16 | Equipment Connections                            |          |       |             |          |
| 26.17 | Connection to New RTU-1                          | 1.00     | ea    | \$2,000.00  | \$2,000  |
| 26.18 | Connection to New Chilled Water Pump             | 1.00     | ea    | \$1,000.00  | \$1,000  |
| 26.19 | Branch Circuits (Mechanical Connections)         | 250.00   | lf    | \$25.00     | \$6,250  |
| 26.20 |  |          |       |             |          |
| 26.21 | Switchboards and Panelboards                     |          |       |             |          |
| 26.22 | 480v Distribution Boards                         | 2.00     | ea    | \$3,375.00  | \$6,750  |
| 26.23 | 208v Branch Panel Boards                         | 4.00     | ea    | \$3,000.00  | \$12,000 |
| 26.24 | 800a Feed to Existing Disconnect                 | 20.00    | lf    | \$100.00    | \$2,000  |
| 26.25 | 800a Feed to Existing MSB                        | 340.00   | lf    | \$100.00    | \$34,000 |
| 26.26 | 30kVA 480:208 Transformer                        | 1.00     | ea    | \$5,000.00  | \$5,000  |
| 26.27 | 45kVA 480:208 Transformer                        | 1.00     | ea    | \$6,000.00  | \$6,000  |
| 26.28 | 75kVA 480:208 Transformer                        | 1.00     | ea    | \$7,500.00  | \$7,500  |
| 26.29 | New 1500kVA Transformer                          | 1.00     | ea    | \$50,000.00 | \$50,000 |
| 26.30 | New 2500a Distribution Board                     | 1.00     | ea    | \$50,000.00 | \$50,000 |
| 26.31 |  |          |       |             |          |
| 26.32 | Wiring Devices                                   |          |       |             |          |
| 26.33 | Power Devices & Branch Circuits                  | 9,100.00 | sf    | \$3.00      | \$27,300 |
| 26.34 |  |          |       |             |          |
| 26.35 | Interior Lighting                                |          |       |             |          |
| 26.36 | Fixture Package Allowance                        | 9,100.00 | sf    | \$6.50      | \$59,150 |
| 26.37 | Interior Light Fixture Install & Branch Circuits | 9,100.00 | sf    | \$2.00      | \$18,200 |
| 26.38 | Interior Lighting Controls & Branch Circuits     | 9,100.00 | sf    | \$2.00      | \$18,200 |
|       |  |          |       |             |          |

Kitchell Contractors, Inc.



304



# Expansion Cost Breakdown

| 26    | ELECTRICAL                                       | Quantity | Units | Unit Price   | Total     |
|-------|--|----------|-------|--------------|-----------|
| 26.39 |  |          |       |              |           |
| 26.40 | Exterior Lighting                                |          |       |              |           |
| 26.41 | Exterior Light Fixtures                          | 1.00     | alw   | \$5,000.00   | \$5,000   |
| 26.42 |  |          |       |              |           |
|       | ELECTRICAL Total                                 |          |       | \$47.44 / SF | \$431,725 |
| 27    | COMMUNICATIONS                                   | Quantity | Units | Unit Price   | Total     |
| 27.01 | Conduit and Backboxes for Communications Systems |          |       |              |           |
| 27.02 | Conduit & Back Box                               | 37.00    | ea    | \$175.00     | \$6,475   |
| 27.03 | Wireless Access Point Cabling x2 Cables          | 3.00     | ea    | \$500.00     | \$1,500   |
| 27.04 | Surviellance Camera Cabling x1 Cable             | 4.00     | ea    | \$300.00     | \$1,200   |
| 27.05 |  |          |       |              |           |
| 27.06 | Audio-Video Systems                              |          |       |              |           |
| 27.07 | Audio Visual - Conduit & Back Box                | 660.00   | lf    | \$12.00      | \$7,920   |
| 27.08 | Ceiling Mount Speaker                            | 19.00    | ea    | \$550.00     | \$10,450  |
| 27.09 | Bluetooth Antenna                                | 1.00     | ea    | \$650.00     | \$650     |
| 27.10 | Control Panel                                    | 1.00     | ea    | \$1,500.00   | \$1,500   |
| 27.11 | Equipment Enclosure                              | 1.00     | ea    | \$2,500.00   | \$2,500   |
| 27.12 |  |          |       |              |           |
|       | COMMUNICATIONS Total                             |          |       | \$3.54 / SF  | \$32,195  |
| 28    | ELECTRONIC SAFETY & SECURITY                     | Quantity | Units | Unit Price   | Total     |
| 28.01 | Access Control                                   |          |       |              |           |
| 28.02 | Card Reader - new doors                          | 2.00     | ea    | \$2,250.00   | \$4,500   |
| 28.03 | Card Reader - new doors - demo note allowance    | 1.00     | ls    | \$5,000.00   | \$5,000   |
| 28.04 |  |          |       |              |           |
| 28.05 | Fire Alarm System                                |          |       |              |           |
| 28.06 | Fire Alarm system - Conduit & Back Box           | 9,100.00 | sf    | \$1.00       | \$9,100   |
| 28.07 | Fire Alarm system - Devices & Cabling            | 9,100.00 | sf    | \$2.75       | \$25,025  |
| 28.08 |  |          |       |              |           |
|       | ELECTRONIC SAFETY & SECURITY Total               |          |       | \$4.79 / SF  | \$43,625  |
| 31    | EARTHWORK  | Quantity | Units | Unit Price   | Total     |
| 31.01 | <u>Earthwork</u>                                 |          |       |              |           |
| 31.02 | Clear and Grub Site                              | 0.35     | ac    | \$18,571.43  | \$6,500   |
| 31.03 | Survey   | 1.00     | ls    | \$7,000.00   | \$7,000   |
| 31.04 | Haul Off   | 1.00     | ls    | \$15,000.00  | \$15,000  |
| 31.05 |  |          |       |              |           |



Stantec



# Expansion Cost Breakdown

| 31     | EARTHWORK  | Quantity | Units              | Unit Price                      | Total         |
|--------|--|----------|--------------------|---------------------------------|---------------|
| 31.06  | Grading  |          |                    |                                 |               |
| 31.07  | Mobilize   | 1.00     | ls                 | \$10,000.00                     | \$10,000      |
| 31.08  | Rough Grade, Tree Demo & Import  | 1.00     | ls                 | \$20,000.00                     | \$20,000      |
| 31.09  | Construction Entrance  | 1.00     | ls                 | \$3,500.00                      | \$3,500       |
| 31.10  | Building Pad - Excavate and Replace - 5' FIII                                  | 9,100.00 | sf                 | \$6.00                          | \$54,600      |
| 31.11  | Fine Grade   | 1.00     | ls                 | \$10,000.00                     | \$10,000      |
| 31.12  |  |          |                    |                                 |               |
| 31.13  | Erosion Control  |          |                    |                                 |               |
| 31.14  | Erosion Control Allowance - SWPPP - GCs  | 14.00    | mo                 | \$425.00                        | \$5,950       |
| 31.15  | Silt Fence - FF  | 1,000.00 | lf                 | \$3.00                          | \$3,000       |
| 31.16  | Tree Protection  | 475.00   | lf                 | \$5.50                          | \$2,613       |
| 31.17  | Inlet Protection   | 2.00     | lf                 | \$350.00                        | \$700         |
| 31.18  |  |          |                    |                                 |               |
|        | EARTHWORK Total  |          |                    | \$15.26 / SF                    | \$138,863     |
| 32     | EXTERIOR IMPROVEMENTS  | Quantity | Units              | Unit Price                      | Total         |
| 32.01  | Concrete Paving  |          |                    |                                 |               |
| 32.02  | Paving Prep - Concrete   | 1,000.00 | су                 | \$3.25                          | \$3,250       |
| 32.03  | Sidewalk - 4" Gray on Native, Broom Finish                                     | 1,450.00 | sf                 | \$4.50                          | \$6,525       |
| 32.04  | Sidewalk - Ramp - With Dock  | 4.00     | ea                 | \$800.00                        | \$3,200       |
| 32.05  | Retaining Wall at relocated Area way   | 280.00   | sf                 | \$40.00                         | \$11,200      |
| 32.06  | Sidewalk - 4" Gray on Native, Broom Finish - ADA repair/ 18"<br>retaining wall | 1.00     | ls                 | \$4,500.00                      | \$4,500       |
| 32.07  |  |          |                    |                                 |               |
| 32.08  | Curbs & Gutters  |          |                    |                                 |               |
| 32.09  | Bollards   | 8.00     | ea                 | \$250.00                        | \$2,000       |
| 32.10  | Transformer Pad/Equipment Pads   | 750.00   | sf                 | \$10.00                         | \$7,500       |
| 32.11  |  |          |                    |                                 |               |
| 32.12  | Pavement Marking   |          |                    |                                 |               |
| 32.13  | Striping/Fire Lane/HC Signage - ADA  | 0.00     | ls                 | NaN                             | \$0           |
| 32.14  | Bike Racks   | 0.00     | ea                 | NaN                             | \$0           |
| 32.15  | Existing Asphalt Patching with grading allowance - ADA                         | 0.00     | ls                 | NaN                             | \$0           |
| 32.16  |  |          |                    |                                 |               |
| 32.17  | Fences & Gates   |          |                    |                                 |               |
| 32.18  | Chain Link Fence - 6' - enclosure, outside storage & screen wall               | 85.00    | lf                 | \$32.00                         | \$2,720       |
| 32.19  | Walk Gates   | 2.00     | ea                 | \$250.00                        | \$500         |
| 32.20  |  |          |                    |                                 |               |
| Vital  | 306  |          |                    |                                 | Dago 17 of 21 |
| Kitche | II Contractors, Inc.   | Sam Hou  | ustan State Univer | rsity. Recreational Sports Reno | rage 12 01 31 |

51



Page 12 of 31 Sam Houston State University, Recreational Sports Renovation and Expansion Design Development Submission for The Texas State University System Board of Regents November 18, 2021

# Expansion Cost Breakdown

| 32    | EXTERIOR IMPROVEMENTS                                   | Quantity | Units | Unit Price  | Total    |
|-------|---|----------|-------|-------------|----------|
| 32.21 | Irrigation Systems                                      |          |       |             |          |
| 32.22 | Irrigation System - modify only                         | 1.00     | ls    | \$9,500.00  | \$9,500  |
| 32.23 | Relocate Existing Irrigation Controller - not included  | 0.00     | ls    | NaN         | \$0      |
| 32.24 | New Irrigation Controller - not included                | 0.00     | ls    | NaN         | \$0      |
| 32.25 |   |          |       |             |          |
| 32.26 | Landscape Planting                                      |          |       |             |          |
| 32.27 | Landscape Planting/Revegetation/Sod                     | 1.00     | ls    | \$18,000.00 | \$18,000 |
| 32.28 | Topsoil   | 1.00     | ls    | \$6,000.00  | \$6,000  |
| 32.29 | Laydown Area Patching                                   | 1.00     | ls    | \$5,000.00  | \$5,000  |
| 32.30 |   |          |       |             |          |
|       | EXTERIOR IMPROVEMENTS Total                             |          |       | \$8.78 / SF | \$79,895 |
| 33    | UTILITIES   | Quantity | Units | Unit Price  | Total    |
| 33.01 | Domestic & Fire Water Distribution                      |          |       |             |          |
| 33.02 | 6" Fire Water Service Line - assumed just out from bldg | 15.00    | lf    | \$90.00     | \$1,350  |
| 33.03 | 3" Copper Water Pipe                                    | 80.00    | lf    | \$55.00     | \$4,400  |
| 33.04 | Gate Valves/ BFP  | 1.00     | ls    | \$13,000.00 | \$13,000 |
| 33.05 | Relocate Gas Line - Assumption                          | 400.00   | lf    | \$55.00     | \$22,000 |
| 33.06 | Temp Water Connection                                   | 1.00     | ea    | \$5,500.00  | \$5,500  |
| 33.07 | Temp Site Measures/Trench Safety                        | 1.00     | ea    | \$12,000.00 | \$12,000 |
| 33.08 |   |          |       |             |          |
| 33.09 | Sanitary Sewer  |          |       |             |          |
| 33.10 | 6" Sewer Pipe - at expansion                            | 80.00    | lf    | \$75.00     | \$6,000  |
| 33.11 | Haul Off Utilities                                      | 1.00     | ls    | \$8,000.00  | \$8,000  |
| 33.12 |   |          |       |             |          |
| 33.13 | Storm Drainage  |          |       |             |          |
| 33.14 | Manhole/Inlets Adjustments allowance                    | 1.00     | ls    | \$5,000.00  | \$5,000  |
| 33.15 | Rock Rip Rap  | 1.00     | ls    | \$3,000.00  | \$3,000  |
| 33.16 | Trench Drain at double door                             | 12.00    | lf    | \$250.00    | \$3,000  |
| 33.17 | 18" RCP Storm Drain Pipe                                | 132.00   | lf    | \$95.00     | \$12,540 |
| 33.18 | 24" RCP Storm Drain Pipe - tie in and demo              | 40.00    | lf    | \$60.00     | \$2,400  |
| 33.19 | Storm Clean Outs  | 3.00     | ea    | \$450.00    | \$1,350  |
| 33.20 | Box Culvert Relocation-not incl                         | 0.00     | lf    | NaN         | \$0      |
| 33.21 | 5" Existing Roof Drain Storm                            | 80.00    | lf    | \$95.00     | \$7,600  |
| 33.22 |   |          |       |             |          |

UTILITIES Total

\$11.77 / SF \$107,140





| 1    | GENERAL REQUIREMENTS                                  | Quantity | Units | Unit Price  | Total    |
|------|---|----------|-------|-------------|----------|
| 1.01 | Field Related Expenses                                |          |       |             |          |
| 1.02 | Temp Sanitation                                       | 14.00    | mo    | \$450.00    | \$6,300  |
| 1.03 | Weekly Clean Up - half time                           | 1,204.00 | mh    | \$26.00     | \$31,304 |
| 1.04 | Construction Office                                   | 14.00    | mo    | \$900.00    | \$12,600 |
| 1.05 |   |          |       |             |          |
|      | GENERAL REQUIREMENTS Total                            |          |       | \$4.38 / SF | \$50,204 |
| 2    | EXISTING CONDITIONS                                   | Quantity | Units | Unit Price  | Total    |
| 2.01 | Site Demolition                                       |          |       |             |          |
| 2.02 | Demolition - Exterior Wall Punched Openings - North   | 450.00   | sf    | \$10.00     | \$4,500  |
| 2.03 | Temp Entrance/Access/Temp Walls                       | 1.00     | ls    | \$15,000.00 | \$15,000 |
| 2.04 | Demolition- Interiors - North - Admin/Cardio/Lobby    | 5,250.00 | sf    | \$4.00      | \$21,000 |
| 2.05 | Demolition- Interiors - North - Cardio wall           | 1.00     | ls    | \$2,500.00  | \$2,500  |
| 2.06 | Abatement - not incl per report                       | 0.00     | ls    | NaN         | \$0      |
| 2.07 |   |          |       |             |          |
|      | EXISTING CONDITIONS Total                             |          |       | \$3.76 / SF | \$43,000 |
| 3    | CONCRETE  | Quantity | Units | Unit Price  | Total    |
| 3.01 | Concrete Assemblies                                   |          |       |             |          |
| 3.02 | Concrete Topping at Stairs                            | 1.00     | ls    | \$8,000.00  | \$8,000  |
| 3.03 | Added Structural Footings for Cardio Stairs           | 2.00     | ea    | \$5,500.00  | \$11,000 |
| 3.04 |   |          |       |             |          |
|      | CONCRETE Total  |          |       | \$1.66 / SF | \$19,000 |
| 4    | MASONRY   | Quantity | Units | Unit Price  | Total    |
| 4.01 | Concrete Masonry Units                                |          |       |             |          |
| 4.02 | CMU Block Interior Patching                           | 1.00     | ls    | \$7,500.00  | \$7,500  |
| 4.03 | Exterior wall CMU Block & Brick                       | 225.00   | sf    | \$40.00     | \$9,000  |
| 4.04 |   |          |       |             |          |
|      | MASONRY Total   |          |       | \$1.44 / SF | \$16,500 |
| 5    | METALS  | Quantity | Units | Unit Price  | Total    |
| 5.01 | Miscellaneous Metals                                  |          |       |             |          |
| 5.02 | Miscellaneous Metals - Counter Supports               | 1.00     | ls    | \$5,000.00  | \$5,000  |
| 5.03 | Miscellaneous Metals - Exterior Skin Punched Openings | 75.00    | lf    | \$65.00     | \$4,875  |
| 5.04 | Miscellaneous Metals - Cardio Wall Punched Openings   | 15.00    | lf    | \$75.00     | \$1,125  |
| 5.05 | Added stairs at Cardio/Functional                     | 1.00     | ls    | \$20,000.00 | \$20,000 |
| 5.06 |   |          |       |             |          |



308



| 5    | METALS   | Quantity | Units | Unit Price  | Total    |
|------|--|----------|-------|-------------|----------|
| 5.07 | Railing  |          |       |             |          |
| 5.08 | Interior Railing   | 50.00    | lf    | \$95.00     | \$4,750  |
| 5.09 |  |          |       |             |          |
|      | METALS Total   |          |       | \$3.12 / SF | \$35,750 |
| 6    | WOOD, PLASTICS, & COMPOSITES   | Quantity | Units | Unit Price  | Total    |
| 6.01 | Rough Carpentry  |          |       |             |          |
| 6.02 | Rough Carpentry  | 1.00     | ls    | \$12,000.00 | \$12,000 |
| 6.03 |  |          |       |             |          |
| 6.04 | Millwork   |          |       |             |          |
| 6.05 | Misc - Cubbies - by owner  | 0.00     | lf    | NaN         | \$0      |
| 6.06 | Control Desk   | 45.00    | lf    | \$500.00    | \$22,500 |
| 6.07 |  |          |       |             |          |
|      | WOOD, PLASTICS, & COMPOSITES Total                                       |          |       | \$3.01 / SF | \$34,500 |
| 7    | THERMAL & MOISTURE PROTECTION  | Quantity | Units | Unit Price  | Total    |
| 7.01 | Waterproofing  |          |       |             |          |
| 7.02 | Exterior Sealants at punched openings                                    | 1.00     | ls    | \$3,500.00  | \$3,500  |
| 7.03 | Interior Caulking  | 1.00     | ls    | \$8,000.00  | \$8,000  |
| 7.04 | Roof Patching Allowance at mechanical                                    | 4.00     | ea    | \$4,000.00  | \$16,000 |
| 7.05 |  |          |       |             |          |
|      | THERMAL & MOISTURE PROTECTION Total                                      |          |       | \$2.40 / SF | \$27,500 |
| 8    | OPENINGS   | Quantity | Units | Unit Price  | Total    |
| 8.01 | Wood Doors   |          |       |             |          |
| 8.02 | Special Doors, Hardware at Fire Rating - 2 HR 12'4" x 10'                | 1.00     | ea    | \$12,000.00 | \$12,000 |
| 8.03 | Interior frame, factory stained door, hardware Fire Rated                | 6.00     | ea    | \$1,950.00  | \$11,700 |
| 8.04 | Hardware Extra Materials/Keying  | 1.00     | ls    | \$6,500.00  | \$6,500  |
| 8.05 |  |          |       |             |          |
| 8.06 | Aluminum Windows   |          |       |             |          |
| 8.07 | Punched openings at Functional Training, colored glazing -<br>Storefront | 450.00   | sf    | \$70.00     | \$31,500 |
| 8.08 |  |          |       |             |          |
| 8.09 | Glass & Glazing  |          |       |             |          |
| 8.10 | Interior Glazing & Frames Allowance - Back Painted Glass at<br>Lobby     | 1.00     | ls    | \$20,000.00 | \$20,000 |
| 8 11 |  |          |       |             |          |

8.11





| 8    | OPENINGS  | Quantity  | Units | Unit Price  | Total    |
|------|---|-----------|-------|-------------|----------|
| 8.12 | Mirrors   |           |       |             |          |
| 8.13 | Mirrors   | 6.00      | ea    | \$1,416.67  | \$8,500  |
| 8.14 |   |           |       |             |          |
|      | OPENINGS Total  |           |       | \$7.88 / SF | \$90,200 |
| 9    | FINISHES  | Quantity  | Units | Unit Price  | Total    |
| 9.01 | Gypsum Wall Board   |           |       |             |          |
| 9.02 | 5/8" Rock 2 Sides on 3-5/8" 20 Ga. Metal Studs - Interior<br>Partitions | 2,800.00  | sf    | \$6.85      | \$19,180 |
| 9.03 | Gyp Ceilings  | 525.00    | sf    | \$5.75      | \$3,019  |
| 9.04 | Install Doors/Frames/Hardware   | 6.00      | ea    | \$250.00    | \$1,500  |
| 9.05 | Blocking  | 1.00      | ls    | \$8,000.00  | \$8,000  |
| 9.06 | Layout  | 1.00      | ls    | \$5,000.00  | \$5,000  |
| 9.07 | Interior Caulk & Sealants/Fire Caulk                                    | 1.00      | ls    | \$7,500.00  | \$7,500  |
| 9.08 |   |           |       |             |          |
| 9.09 | Ceramic Tile  |           |       |             |          |
| 9.10 | Ceramic Tile Floor & Walls - Patching Restrooms - ADA                   | 250.00    | sf    | \$14.00     | \$3,500  |
| 9.11 |   |           |       |             |          |
| 9.12 | Acoustic Ceilings   |           |       |             |          |
| 9.13 | ACT -new at lobby   | 3,000.00  | sf    | \$5.00      | \$15,000 |
| 9.14 | ACT - patching - remove and replace second level mechanical             | 1,000.00  | sf    | \$3.50      | \$3,500  |
| 9.15 | ACT - patching - existing   | 400.00    | sf    | \$5.00      | \$2,000  |
| 9.16 |   |           |       |             |          |
| 9.17 | Carpet  |           |       |             |          |
| 9.18 | Rubber Base   | 2,100.00  | lf    | \$2.25      | \$4,725  |
| 9.19 | Floor Prep  | 5,250.00  | sf    | \$1.00      | \$5,250  |
| 9.20 | Final Clean   | 10,950.00 | sf    | \$0.50      | \$5,475  |
| 9.21 | Flooring Allowance Upgrade  | 3,200.00  | sf    | \$8.00      | \$25,600 |
| 9.22 | Flooring Allowance Terrazzo Patch - main lobby                          | 400.00    | sf    | \$50.00     | \$20,000 |
| 9.23 | Flooring Allowance - Functional Training                                | 5,700.00  | sf    | \$10.50     | \$59,850 |
| 9.24 | Flooring Allowance at new stairs - rubber treads                        | 1.00      | ls    | \$2,500.00  | \$2,500  |
| 9.25 |   |           |       |             |          |
| 9.26 | Painting  |           |       |             |          |
| 9.27 | Painting  | 5,250.00  | sf    | \$4.50      | \$23,625 |
| 9.28 | Painting - Touch Ups - Functional Training                              | 1.00      | ls    | \$5,000.00  | \$5,000  |
| 9.29 | Painting - Stairs and Railings  | 1.00      | ls    | \$4,000.00  | \$4,000  |





| 9     | FINISHES   | Quantity | Units | Unit Price   | Total     |
|-------|--|----------|-------|--------------|-----------|
| 9.30  |  |          |       |              |           |
|       | FINISHES Total                                       |          |       | \$19.58 / SF | \$224,224 |
| 10    | SPECIALTIES  | Quantity | Units | Unit Price   | Total     |
| 10.01 | Interior Signage                                     |          |       |              |           |
| 10.02 | Interior Signage - Doors                             | 6.00     | ea    | \$175.00     | \$1,050   |
| 10.03 | White Boards/Tack Boards                             | 6.00     | ea    | \$450.00     | \$2,700   |
| 10.04 | Building Signage - Graphics Allowance                | 1.00     | ls    | \$15,000.00  | \$15,000  |
| 10.05 |  |          |       |              |           |
| 10.06 | Toilet Accessories                                   |          |       |              |           |
| 10.07 | Corner Guards  | 20.00    | ea    | \$75.00      | \$1,500   |
| 10.08 | Lockers - Storage                                    | 1.00     | ls    | \$6,900.00   | \$6,900   |
| 10.09 |  |          |       |              |           |
| 10.10 | Fire Protection                                      |          |       |              |           |
| 10.11 | Fire Extinguisher & Cabinet (Recessed), 5lb ABC      | 6.00     | ea    | \$350.00     | \$2,100   |
| 10.12 |  |          |       |              |           |
|       | SPECIALTIES Total                                    |          |       | \$2.55 / SF  | \$29,250  |
| 11    | EQUIPMENT  | Quantity | Units | Unit Price   | Total     |
| 11.01 | Pedestrian Control                                   |          |       |              |           |
| 11.02 | Turnstile - Two Way, Electric - 60 people per minute | 1.00     | ea    | \$32,500.00  | \$32,500  |
| 11.03 | Turnstile - Two Way, Electric - 60 people per minute | 1.00     | ea    | \$32,500.00  | \$32,500  |
| 11.04 | Turnstile - install & Glass partition                | 1.00     | ea    | \$15,000.00  | \$15,000  |
| 11.05 |  |          |       |              |           |
| 11.06 | Residential Equipment                                |          |       |              |           |
| 11.07 | Appliance  | 1.00     | ls    | \$1,200.00   | \$1,200   |
| 11.08 |  |          |       |              |           |
|       | EQUIPMENT Total                                      |          |       | \$7.09 / SF  | \$81,200  |
| 12    | FURNISHINGS  | Quantity | Units | Unit Price   | Total     |
| 12.01 | Window Treatments                                    |          |       |              |           |
| 12.02 | Window Covering - Not Included                       | 0.00     | ea    | NaN          | \$0       |
| 12.03 |  |          |       |              |           |
|       | FURNISHINGS Total                                    |          |       | \$0.00 / SF  | \$0       |
| 21    | FIRE SUPPRESSION                                     | Quantity | Units | Unit Price   | Total     |
| 21.01 | Wet-Pipe Sprinkler System                            |          |       |              |           |
| 21.02 | New 4" Fire Sprinkler Main                           | 750.00   | lf    | \$45.00      | \$33,750  |
| 21.03 | Wet Sprinkler System - Functional Training Room      | 5,700.00 | sf    | \$3.00       | \$17,100  |
| 21.04 | Modify Existing Sprinkler System - Admin/Lobby       | 5,250.00 | sf    | \$2.50       | \$13,125  |
|       | 3  | 11       |       |              |           |

56



Sam Houston State University, Recreational Sports Renovation and Expansion Design Development Submission for The Texas State University System Board of Regents November 18, 2021

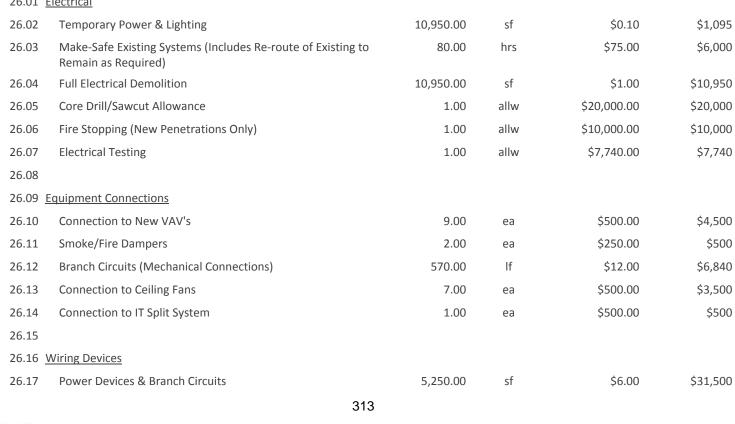


| 21 FIRE SUPPRESSION                                     |     | Quantity  | Units | Unit Price  | Total    |
|---|-----|-----------|-------|-------------|----------|
| 21.05 Connect Exist Branch Piping to New Main           |     | 9.00      | еа    | \$250.00    | \$2,250  |
| 21.06 Demo Existing Fire Sprinkler Main                 |     | 230.00    | lf    | \$3.00      | \$690    |
| 21.07 Protect Existing Finished areas                   |     | 1.00      | ls    | \$11,000.00 | \$11,000 |
| 21.08   |     |           |       |             |          |
| FIRE SUPPRESSION Total                                  |     |           |       | \$6.80 / SF | \$77,915 |
| 22 PLUMBING   |     | Quantity  | Units | Unit Price  | Total    |
| 22.01 <u>Plumbing Fixtures</u>                          |     |           |       |             |          |
| 22.02 Lower Existing CT Lavatory to ADA Height          |     | 6.00      | ea    | \$1,400.00  | \$8,400  |
| 22.03   |     |           |       |             |          |
| PLUMBING Total  |     |           |       | \$0.73 / SF | \$8,400  |
| 23 HEATING, VENTILATING, & AIR CONDITIONING             |     | Quantity  | Units | Unit Price  | Total    |
| 23.01 <u>Hvac</u>                                       |     |           |       |             |          |
| 23.02 Upgrade Existing Air Handling Units AHU-2 & 6     |     | 2.00      | ea    | \$5,000.00  | \$10,000 |
| 23.03   |     |           |       |             |          |
| 23.04 <u>Hvac Demolition</u>                            |     |           |       |             |          |
| 3.05 HVAC Demolition                                    |     | 10,950.00 | sf    | \$0.75      | \$8,213  |
| 23.06   |     |           |       |             |          |
| 23.07 Test & Balance                                    |     |           |       |             |          |
| 23.08 Test & Balance - PreBalance ONLY (final by Owner) |     | 10,950.00 | sf    | \$0.45      | \$4,928  |
| 23.09   |     |           |       |             |          |
| 23.10 Instrumentation and Control Devices for HVAC      |     |           |       |             |          |
| 23.11 Modify Existing Controls                          |     | 10,950.00 | sf    | \$4.00      | \$43,800 |
| Recommission Controls for AHU-2 & 6                     |     | 2.00      | еа    | \$12,000.00 | \$24,000 |
| 23.13   |     |           |       |             |          |
| 23.14 <u>Hydronic Piping</u>                            |     |           |       |             |          |
| 23.15 Heating Hot Water Piping, w/insulation            |     | 450.00    | lf    | \$65.00     | \$29,250 |
| 23.16   |     |           |       |             |          |
| 23.17 Ductwork  |     |           |       |             |          |
| 23.18 Supply Ductwork                                   |     | 4,500.00  | lb    | \$12.00     | \$54,000 |
| 23.19 Return Ductwork                                   |     | 1,900.00  | lb    | \$12.00     | \$22,800 |
| 23.20   |     |           |       |             |          |
| 23.21 Dampers   |     |           |       |             |          |
| 23.22 Smoke/Fire Dampers                                |     | 2.00      | еа    | \$400.00    | \$800    |
| 23.23   |     |           |       |             |          |
| 23.24 Exhaust Fans                                      |     |           |       |             |          |
| 23.25 14' Dia Ceiling Circulation Fan - Add alt         |     | 3.00      | еа    | \$0.00      | \$0      |
|   | 312 |           |       |             |          |

November 18, 2021

## North Area Interior Renovation Cost Breakdown

| 23    | HEATING, VENTILATING, & AIR CONDITIONING   | Quantity  | Units | Unit Price   | Total     |
|-------|--|-----------|-------|--------------|-----------|
| 23.26 | 24" Wall Circulation Fan - Add alt   | 4.00      | ea    | \$0.00       | \$0       |
| 23.27 |  |           |       |              |           |
| 23.28 | Variable-Air-Volume Units  |           |       |              |           |
| 23.29 | VAV Box w/ Hot Water Reheat  | 9.00      | ea    | \$1,900.00   | \$17,100  |
| 23.30 |  |           |       |              |           |
| 23.31 | <u>Grills/Diffusers</u>  |           |       |              |           |
| 23.32 | Supply Registers   | 10.00     | ea    | \$320.00     | \$3,200   |
| 23.33 | Supply Diffuser  | 3.00      | ea    | \$270.00     | \$810     |
| 23.34 | Transfer Grilles   | 4.00      | ea    | \$220.00     | \$880     |
| 23.35 | Return Grille  | 8.00      | ea    | \$220.00     | \$1,760   |
| 23.36 | Doghouse on roof for ductwork  | 1.00      | ea    | \$850.00     | \$850     |
| 23.37 | Round Supply Diffuser  | 16.00     | ea    | \$450.00     | \$7,200   |
| 23.38 |  |           |       |              |           |
| 23.39 | Heat Pumps   |           |       |              |           |
| 23.40 | Split System, 3 ton, for IT Room   | 3.00      | ton   | \$1,800.00   | \$5,400   |
| 23.41 |  |           |       |              |           |
|       | HEATING, VENTILATING, & AIR CONDITIONING Total                                   |           |       | \$20.52 / SF | \$234,990 |
| 26    | ELECTRICAL   | Quantity  | Units | Unit Price   | Total     |
| 26.01 | Electrical   |           |       |              |           |
| 26.02 | Temporary Power & Lighting   | 10,950.00 | sf    | \$0.10       | \$1,095   |
| 26.03 | Make-Safe Existing Systems (Includes Re-route of Existing to Remain as Required) | 80.00     | hrs   | \$75.00      | \$6,000   |





## North Area Interior Renovation Cost Breakdown

| 26    | ELECTRICAL                                       | Quantity | Units | Unit Price   | Total     |
|-------|--|----------|-------|--------------|-----------|
| 26.18 | Floor Box allowance at cardio                    | 14.00    | ea    | \$550.00     | \$7,700   |
| 26.19 | Floor Box allowance at multipurpose - alt 2A     | 0.00     | ea    | NaN          | \$0       |
| 26.20 | Power Devices & Branch Circuits - minimal        | 5,700.00 | sf    | \$3.00       | \$17,100  |
| 26.21 |  |          |       |              |           |
| 26.22 | Interior Lighting                                |          |       |              |           |
| 26.23 | Interior Light Fixture Package                   | 5,250.00 | sf    | \$7.00       | \$36,750  |
| 26.24 | Interior Light Fixture Install & Branch Circuits | 5,250.00 | sf    | \$4.00       | \$21,000  |
| 26.25 | Interior Lighting Controls & Branch Circuits     | 5,250.00 | sf    | \$3.00       | \$15,750  |
| 26.26 |  |          |       |              |           |
|       | ELECTRICAL Total                                 |          |       | \$17.59 / SF | \$201,425 |
| 27    | COMMUNICATIONS                                   | Quantity | Units | Unit Price   | Total     |
| 27.01 | Conduit and Backboxes for Communications Systems |          |       |              |           |
| 27.02 | Conduit & Back Box                               | 37.00    | ea    | \$175.00     | \$6,475   |
| 27.03 | Wireless Access Point Cabling x2 Cables          | 7.00     | ea    | \$600.00     | \$4,200   |
| 27.04 | Surviellance Camera Cabling x1 Cable             | 2.00     | ea    | \$300.00     | \$600     |
| 27.05 | New IDF Room                                     | 1.00     | ls    | \$14,000.00  | \$14,000  |
| 27.06 | Undefined Scope for turnstile connections - data | 2.00     | ea    | \$2,000.00   | \$4,000   |
| 27.07 | Single Data Drop                                 | 31.00    | ea    | \$300.00     | \$9,300   |
| 27.08 | Duplex Data Drop                                 | 6.00     | ea    | \$500.00     | \$3,000   |
| 27.09 | Triplex Data Drop                                | 1.00     | ea    | \$900.00     | \$900     |
| 27.10 | Six Data Drop                                    | 1.00     | ea    | \$1,800.00   | \$1,800   |
| 27.11 | IDF EZ Path                                      | 1.00     | ea    | \$500.00     | \$500     |
| 27.12 | Backbone Cabling to Existing Hand Hole - moving  | 500.00   | lf    | \$40.00      | \$20,000  |
| 27.13 | Investigation / Make-Safe                        | 80.00    | hrs   | \$65.00      | \$5,200   |
| 27.14 | Demo Existing Cabling & Devices - moving         | 80.00    | hrs   | \$65.00      | \$5,200   |
| 27.15 | Recable Existing IDF Drops - moving              | 240.00   | ea    | \$365.00     | \$87,600  |
| 27.16 |  |          |       |              |           |
| 27.17 | Audio-Video Systems                              |          |       |              |           |
| 27.18 | Audio Visual - Conduit & Back Box                | 1,450.00 | lf    | \$12.00      | \$17,400  |
| 27.19 | Ceiling Mount Speaker                            | 22.00    | еа    | \$550.00     | \$12,100  |
| 27.20 | Relocate AV Rack                                 | 1.00     | ls    | \$2,000.00   | \$2,000   |
| 27.21 | Recabling Keynote 13 TA202                       | 1.00     | allw  | \$40,000.00  | \$40,000  |
| 27.22 |  |          |       |              |           |
|       | COMMUNICATIONS Total                             |          |       | \$20.46 / SF | \$234.275 |

**COMMUNICATIONS Total** 

\$20.46 / SF \$234,275



## North Area Interior Renovation Cost Breakdown

| 28    | ELECTRONIC SAFETY & SECURITY   | Quantity  | Units | Unit Price  | Total    |
|-------|--|-----------|-------|-------------|----------|
| 28.01 | Access Control   |           |       |             |          |
| 28.02 | Card Reader + 2 at Turnstile   | 2.00      | ea    | \$4,000.00  | \$8,000  |
| 28.03 |  |           |       |             |          |
| 28.04 | Fire Alarm System  |           |       |             |          |
| 28.05 | Fire Alarm system - Conduit & Back Box                                   | 10,950.00 | sf    | \$1.00      | \$10,950 |
| 28.06 | Fire Alarm system - Devices & Cabling                                    | 10,950.00 | sf    | \$3.00      | \$32,850 |
| 28.07 | Fire Alarm system - Devices & Cabling - 2003 Expansion<br>Device Upgrade | 1.00      | ls    | \$30,000.00 | \$30,000 |
| 28.08 |  |           |       |             |          |
|       | ELECTRONIC SAFETY & SECURITY Total                                       |           |       | \$7.14 / SF | \$81,800 |





| 2    | EXISTING CONDITIONS  | Quantity | Units | Unit Price  | Total    |
|------|--|----------|-------|-------------|----------|
| 2.01 | Site Demolition  |          |       |             |          |
| 2.02 | Demolition- Interiors- East  | 4,900.00 | sf    | \$4.50      | \$22,050 |
| 2.03 | Temp Entrance/Access/Temp Walls  | 1.00     | ls    | \$5,000.00  | \$5,000  |
| 2.04 | Demolition- Interiors- East- Existing Racquetball Ceilings & Corridors | 3,600.00 | sf    | \$4.50      | \$16,200 |
| 2.05 |  |          |       | Å= 00 / 05  |          |
| _    | EXISTING CONDITIONS Total  |          |       | \$5.09 / SF | \$43,250 |
| 5    | METALS   | Quantity | Units | Unit Price  | Total    |
| 5.01 | Miscellaneous Metals   |          |       |             |          |
| 5.02 | Structural Modifications at racquetball observation area               | 1.00     | ls    | \$3,500.00  | \$3,500  |
| 5.03 |  |          |       |             |          |
|      | METALS Total   |          |       | \$0.41 / SF | \$3,500  |
| 6    | WOOD, PLASTICS, & COMPOSITES   | Quantity | Units | Unit Price  | Total    |
| 6.01 | Rough Carpentry  |          |       |             |          |
| 6.02 | Rough Carpentry  | 1.00     | ls    | \$6,000.00  | \$6,000  |
| 6.03 |  |          |       |             |          |
| 6.04 | <u>Millwork</u>  |          |       |             |          |
| 6.05 | Misc - Uppers & Lowers - multipurpose                                  | 30.00    | lf    | \$350.00    | \$10,500 |
| 6.06 |  |          |       |             |          |
|      | WOOD, PLASTICS, & COMPOSITES Total                                     |          |       | \$1.94 / SF | \$16,500 |
| 7    | THERMAL & MOISTURE PROTECTION  | Quantity | Units | Unit Price  | Total    |
| 7.01 | Waterproofing  |          |       |             |          |
| 7.02 | Interior Caulking  | 1.00     | ls    | \$5,000.00  | \$5,000  |
| 7.03 | Roof Patching Allowance at existing & tie in                           | 2.00     | ea    | \$4,000.00  | \$8,000  |
| 7.04 |  |          |       |             |          |
|      | THERMAL & MOISTURE PROTECTION Total                                    |          |       | \$1.53 / SF | \$13,000 |
| 8    | OPENINGS   | Quantity | Units | Unit Price  | Total    |
| 8.01 | Wood Doors   |          |       |             |          |
| 8.02 | Interior frame, factory stained door, hardware Fire Rated              | 8.00     | ea    | \$1,950.00  | \$15,600 |
| 8.03 | Hardware Extra Materials/Keying  | 1.00     | ls    | \$4,000.00  | \$4,000  |
| 8.04 |  |          |       |             |          |
| 8.05 | Glass & Glazing  |          |       |             |          |
| 8.06 | Interior Glazing & Frames Allowance                                    | 1.00     | ls    | \$8,000.00  | \$8,000  |
| 8.07 |  |          |       |             |          |
|      | OPENINGS Total   |          |       | \$3.25 / SF | \$27,600 |







| 9     | FINISHES  | Quantity | Units | Unit Price   | Total     |
|-------|---|----------|-------|--------------|-----------|
| 9.01  | Gypsum Wall Board   |          |       |              |           |
| 9.02  | 5/8" Rock 2 Sides on 3-5/8" 20 Ga. Metal Studs - Interior<br>Partitions                       | 4,000.00 | sf    | \$6.85       | \$27,400  |
| 9.03  | Install Doors/Frames/Hardware   | 8.00     | ea    | \$250.00     | \$2,000   |
| 9.04  | Blocking  | 1.00     | ls    | \$8,000.00   | \$8,000   |
| 9.05  | Layout  | 1.00     | ls    | \$2,000.00   | \$2,000   |
| 9.06  | Interior Caulk & Sealants/Fire Caulk  | 1.00     | ls    | \$5,500.00   | \$5,500   |
| 9.07  | 5/8" Rock 2 Sides on 3-5/8" 20 Ga. Metal Studs - Interior<br>Partitions - Enclose Upper walls | 1,600.00 | sf    | \$8.00       | \$12,800  |
| 9.08  | Gyp Ceilings - racquetball  | 2,450.00 | sf    | \$5.75       | \$14,088  |
| 9.09  |   |          |       |              |           |
| 9.10  | Acoustic Ceilings   |          |       |              |           |
| 9.11  | ACT   | 5,425.00 | sf    | \$5.00       | \$27,125  |
| 9.12  | ACT - patching  | 1,000.00 | sf    | \$3.50       | \$3,500   |
| 9.13  | ACT - remove and put back at corridor for mechanical  | 2,080.00 | sf    | \$2.00       | \$4,160   |
| 9.14  |   |          |       |              |           |
| 9.15  | Carpet  |          |       |              |           |
| 9.16  | Rubber Base   | 2,100.00 | lf    | \$2.25       | \$4,72    |
| 9.17  | Floor Prep  | 4,900.00 | sf    | \$1.00       | \$4,900   |
| 9.18  | Final Clean   | 8,500.00 | sf    | \$0.50       | \$4,250   |
| 9.19  | Flooring Allowance Standard   | 4,900.00 | sf    | \$5.00       | \$24,500  |
| 9.20  | Flooring Allowance Protect/Remain   | 3,600.00 | sf    | \$2.00       | \$7,20    |
| 9.21  |   |          |       |              |           |
| 9.22  | Painting  |          |       |              |           |
| 9.23  | Painting  | 4,900.00 | sf    | \$5.50       | \$26,950  |
| 9.24  | Painting - Touch Ups  | 1.00     | ls    | \$5,000.00   | \$5,000   |
| 9.25  | Painting - minor  | 3,600.00 | sf    | \$2.50       | \$9,00    |
| 9.26  |   |          |       |              |           |
|       | FINISHES Total  |          |       | \$22.72 / SF | \$193,098 |
| 10    | SPECIALTIES   | Quantity | Units | Unit Price   | Total     |
| 10.01 | Interior Signage  |          |       |              |           |
| 10.02 | Interior Signage - Doors  | 8.00     | ea    | \$175.00     | \$1,400   |
| L0.03 | White Boards/Tack Boards  | 4.00     | ea    | \$450.00     | \$1,80    |
| 10.04 |   |          |       |              |           |
| L0.05 | Toilet Accessories  |          |       |              |           |
| 0.06  | Corner Guards   | 15.00    | ea    | \$75.00      | \$1,12    |
| L0.07 | 317   |          |       |              |           |

Stantec KITCHELL 62

Sam Houston State University, Recreational Sports Renovation? and Expansion Design Development Submission for The Texas State University System Board of Regents November 18, 2021



| 10   | SPECIALTIES  | Quantity  | Units                                  | Unit Price  | Total  |
|--|--|---|--|---|--|
| 10.08  | Fire Protection  |   |  |   |  |
| 10.09  | Fire Extinguisher & Cabinet (Recessed), 5lb ABC  | 4.00  | ea                                     | \$350.00  | \$1,400  |
| 10.10  |  |   |  |   |  |
|  | SPECIALTIES Total  |   |  | \$0.67 / SF   | \$5,725  |
| 11   | EQUIPMENT  | Quantity  | Units                                  | Unit Price  | Total  |
| 11.01  | Residential Equipment  |   |  |   |  |
| 11.02  | Appliance  | 1.00  | ls                                     | \$2,000.00  | \$2,000  |
| 11.03  |  |   |  |   |  |
|  | EQUIPMENT Total  |   |  | \$0.24 / SF   | \$2,000  |
| 12   | FURNISHINGS  | Quantity  | Units                                  | Unit Price  | Total  |
| 12.01  | Window Treatments  |   |  |   |  |
| 12.02  | Window Covering - Not Included   | 0.00  | ea                                     | NaN   | \$0  |
| 12.03  |  |   |  |   |  |
|  | FURNISHINGS Total  |   |  | \$0.00 / SF   | \$0  |
| 21   | FIRE SUPPRESSION   | Quantity  | Units                                  | Unit Price  | Total  |
| 21.01  | Fire Protection  |   |  |   |  |
| 21.02  | Fire Protection - Renovation   | 8,500.00  | sf                                     | \$2.50  | \$21,250   |
| 21.03  |  |   |  |   |  |
|  | FIRE SUPPRESSION Total   |   |  | \$2.50 / SF   | \$21,250   |
|  |  |   |  |   | <b>T</b> 1   |
| 23   | HEATING, VENTILATING, & AIR CONDITIONING   | Quantity  | Units                                  | Unit Price  | Total  |
|  | Hearing, Ventilating, & AIR CONDITIONING<br>Hvac Demolition  | Quantity  | Units                                  | Unit Price  | lotal  |
|  |  | Quantity<br>750.00  | If                                     | Unit Price<br>\$10.00   | \$7,500  |
| 23.01  | Hvac Demolition  |   |  |   |  |
| 23.01<br>23.02   | <u>Hvac Demolition</u><br>Demo Ductwork  | 750.00  | lf                                     | \$10.00   | \$7,500  |
| 23.01<br>23.02<br>23.03  | <u>Hvac Demolition</u><br>Demo Ductwork<br>Demo Air Distribution Devices   | 750.00<br>41.00   | lf<br>ea                               | \$10.00<br>\$25.00  | \$7,500<br>\$1,025   |
| 23.01<br>23.02<br>23.03<br>23.04<br>23.05  | <u>Hvac Demolition</u><br>Demo Ductwork<br>Demo Air Distribution Devices   | 750.00<br>41.00   | lf<br>ea                               | \$10.00<br>\$25.00  | \$7,500<br>\$1,025   |
| 23.01<br>23.02<br>23.03<br>23.04<br>23.05  | <u>Hvac Demolition</u><br>Demo Ductwork<br>Demo Air Distribution Devices<br>Demo Multizone Unit AHU-9  | 750.00<br>41.00   | lf<br>ea                               | \$10.00<br>\$25.00  | \$7,500<br>\$1,025   |
| 23.01<br>23.02<br>23.03<br>23.04<br>23.05<br>23.06   | <u>Hvac Demolition</u><br>Demo Ductwork<br>Demo Air Distribution Devices<br>Demo Multizone Unit AHU-9<br><u>Test &amp; Balance</u>   | 750.00<br>41.00<br>1.00   | lf<br>ea<br>ea                         | \$10.00<br>\$25.00<br>\$5,000.00  | \$7,500<br>\$1,025<br>\$5,000  |
| 23.01<br>23.02<br>23.03<br>23.04<br>23.05<br>23.06<br>23.07  | Hvac Demolition         Demo Ductwork         Demo Air Distribution Devices         Demo Multizone Unit AHU-9         Test & Balance         Test & Balance - PreBalance ONLY (final by Owner)   | 750.00<br>41.00<br>1.00   | lf<br>ea<br>ea                         | \$10.00<br>\$25.00<br>\$5,000.00  | \$7,500<br>\$1,025<br>\$5,000  |
| 23.01<br>23.02<br>23.03<br>23.04<br>23.05<br>23.06<br>23.07<br>23.08   | Hvac Demolition         Demo Ductwork         Demo Air Distribution Devices         Demo Multizone Unit AHU-9         Test & Balance         Test & Balance - PreBalance ONLY (final by Owner)   | 750.00<br>41.00<br>1.00   | lf<br>ea<br>ea                         | \$10.00<br>\$25.00<br>\$5,000.00  | \$7,500<br>\$1,025<br>\$5,000  |
| 23.01<br>23.02<br>23.03<br>23.04<br>23.05<br>23.06<br>23.07<br>23.08<br>23.09  | Hvac Demolition         Demo Ductwork         Demo Air Distribution Devices         Demo Multizone Unit AHU-9         Test & Balance         Test & Balance - PreBalance ONLY (final by Owner)         Instrumentation and Control Devices for HVAC  | 750.00<br>41.00<br>1.00<br>8,500.00                                 | lf<br>ea<br>ea<br>sf                   | \$10.00<br>\$25.00<br>\$5,000.00<br>\$0.45                                  | \$7,500<br>\$1,025<br>\$5,000<br>\$3,825                                     |
| 23.01<br>23.02<br>23.03<br>23.04<br>23.05<br>23.06<br>23.07<br>23.08<br>23.09<br>23.10<br>23.11                            | Hvac Demolition         Demo Ductwork         Demo Air Distribution Devices         Demo Multizone Unit AHU-9         Test & Balance         Test & Balance - PreBalance ONLY (final by Owner)         Instrumentation and Control Devices for HVAC  | 750.00<br>41.00<br>1.00<br>8,500.00                                 | lf<br>ea<br>ea<br>sf                   | \$10.00<br>\$25.00<br>\$5,000.00<br>\$0.45                                  | \$7,500<br>\$1,025<br>\$5,000<br>\$3,825                                     |
| 23.01<br>23.02<br>23.03<br>23.04<br>23.05<br>23.06<br>23.07<br>23.08<br>23.09<br>23.10<br>23.11                            | Hvac Demolition         Demo Ductwork         Demo Air Distribution Devices         Demo Multizone Unit AHU-9         Test & Balance         Test & Balance - PreBalance ONLY (final by Owner)         Instrumentation and Control Devices for HVAC         DDC Controls-Schneider   | 750.00<br>41.00<br>1.00<br>8,500.00                                 | lf<br>ea<br>ea<br>sf                   | \$10.00<br>\$25.00<br>\$5,000.00<br>\$0.45                                  | \$7,500<br>\$1,025<br>\$5,000<br>\$3,825                                     |
| 23.01<br>23.02<br>23.03<br>23.04<br>23.05<br>23.06<br>23.07<br>23.08<br>23.09<br>23.10<br>23.11<br>23.12                   | Hvac Demolition         Demo Ductwork         Demo Air Distribution Devices         Demo Multizone Unit AHU-9         Test & Balance         Test & Balance - PreBalance ONLY (final by Owner)         Instrumentation and Control Devices for HVAC         DDC Controls-Schneider         Hydronic Piping   | 750.00<br>41.00<br>1.00<br>8,500.00<br>8,500.00                     | lf<br>ea<br>ea<br>sf                   | \$10.00<br>\$25.00<br>\$5,000.00<br>\$0.45<br>\$11.50                       | \$7,500<br>\$1,025<br>\$5,000<br>\$3,825<br>\$97,750                         |
| 23.01<br>23.02<br>23.03<br>23.04<br>23.05<br>23.06<br>23.07<br>23.08<br>23.09<br>23.10<br>23.11<br>23.12<br>23.13          | Hvac Demolition         Demo Ductwork         Demo Air Distribution Devices         Demo Multizone Unit AHU-9         Test & Balance         Test & Balance - PreBalance ONLY (final by Owner)         Instrumentation and Control Devices for HVAC         DDC Controls-Schneider         Hydronic Piping         Heating Hot Water Piping, w/insulation  | 750.00<br>41.00<br>1.00<br>8,500.00<br>8,500.00<br>450.00           | lf<br>ea<br>ea<br>sf<br>sf             | \$10.00<br>\$25.00<br>\$5,000.00<br>\$0.45<br>\$11.50<br>\$65.00            | \$7,500<br>\$1,025<br>\$5,000<br>\$3,825<br>\$97,750<br>\$29,250             |
| 23.01<br>23.02<br>23.03<br>23.04<br>23.05<br>23.06<br>23.07<br>23.08<br>23.09<br>23.10<br>23.11<br>23.12<br>23.13<br>23.14 | Hvac Demolition         Demo Ductwork         Demo Air Distribution Devices         Demo Multizone Unit AHU-9         Test & Balance         Test & Balance - PreBalance ONLY (final by Owner)         Instrumentation and Control Devices for HVAC         DDC Controls-Schneider         Hydronic Piping         Heating Hot Water Piping, w/insulation         Chilled Water Piping, w/insulation | 750.00<br>41.00<br>1.00<br>8,500.00<br>8,500.00<br>450.00<br>150.00 | lf<br>ea<br>ea<br>sf<br>sf<br>If<br>If | \$10.00<br>\$25.00<br>\$5,000.00<br>\$0.45<br>\$11.50<br>\$65.00<br>\$85.00 | \$7,500<br>\$1,025<br>\$5,000<br>\$3,825<br>\$97,750<br>\$29,250<br>\$12,750 |



| 23    | HEATING, VENTILATING, & AIR CONDITIONING       | Quantity  | Units | Unit Price   | Total            |
|-------|--|-----------|-------|--------------|------------------|
| 23.16 |  |           |       |              |                  |
| 23.17 | Ductwork                                       |           |       |              |                  |
| 23.18 | Supply Ductwork                                | 6,500.00  | lb    | \$12.00      | \$78,000         |
| 23.19 | Return Ductwork                                | 750.00    | lb    | \$12.00      | \$9 <i>,</i> 000 |
| 23.20 |  |           |       |              |                  |
| 23.21 | Variable-Air-Volume Units                      |           |       |              |                  |
| 23.22 | VAV Box w/ Hot Water Reheat                    | 7.00      | ea    | \$1,900.00   | \$13,300         |
| 23.23 |  |           |       |              |                  |
| 23.24 | <u>Grills/Diffusers</u>                        |           |       |              |                  |
| 23.25 | Supply Diffuser                                | 44.00     | ea    | \$220.00     | \$9 <i>,</i> 680 |
| 23.26 | Supply Grille                                  | 2.00      | ea    | \$150.00     | \$300            |
| 23.27 | Transfer Grille                                | 9.00      | ea    | \$300.00     | \$2,700          |
| 23.28 |  |           |       |              |                  |
| 23.29 | Air to Air Energy Recovery Equipment           |           |       |              |                  |
| 23.30 | ERU-1 Energy Recovery Unit                     | 4,600.00  | cfm   | \$12.00      | \$55,200         |
| 23.31 |  |           |       |              |                  |
| 23.32 | Packaged Outdoor HVAC Equipment                |           |       |              |                  |
| 23.33 | Air Handling Unit, AHU-9 (Racquetball Courts)  | 14,500.00 | cfm   | \$9.00       | \$130,500        |
| 23.34 |  |           |       |              |                  |
| 23.35 | Convection Heating and Cooling Units           |           |       |              |                  |
| 23.36 | FCU-2 Fan Coil Unit, 600 cfm                   | 2.00      | ea    | \$1,500.00   | \$3,000          |
| 23.37 |  |           |       |              |                  |
|       | HEATING, VENTILATING, & AIR CONDITIONING Total |           |       | \$54.59 / SF | \$464,030        |
| 26    | ELECTRICAL                                     | Quantity  | Units | Unit Price   | Total            |
| 26.01 | Electrical                                     |           |       |              |                  |
| 26.02 | Temporary Power & Lighting                     | 8,500.00  | sf    | \$0.10       | \$850            |
| 26.03 | Full Electrical Demolition                     | 4,900.00  | sf    | \$1.00       | \$4,900          |
| 26.04 |  |           |       |              |                  |
| 26.05 | Conduit-Raceway-Boxes                          |           |       |              |                  |
| 26.06 | 225a Feeder                                    | 300.00    | lf    | \$55.00      | \$16,500         |
| 26.07 |  |           |       |              |                  |
| 26.08 | Equipment Connections                          |           |       |              |                  |
| 26.09 | Connection to New VAV's                        | 10.00     | ea    | \$500.00     | \$5,000          |
| 26.10 | Branch Circuits (Mechanical Connections)       | 350.00    | lf    | \$15.00      | \$5,250          |
| 26.11 | Connection to ERU-2 & AHU-9                    | 2.00      | ea    | \$1,000.00   | \$2,000          |
| 26.12 |  | 240       |       |              |                  |
|       |  | 319       |       |              |                  |



# Racquetball Renovation Cost Breakdown

| 26    | ELECTRICAL  | Quantity | Units | Unit Price   | Total     |
|-------|---|----------|-------|--------------|-----------|
| 26.13 | Switchboards and Panelboards                          |          |       |              |           |
| 26.14 | 75kVA 480:208 Transformer                             | 1.00     | ea    | \$7,500.00   | \$7,500   |
| 26.15 | 208v Branch Panel Boards                              | 1.00     | ea    | \$3,000.00   | \$3,000   |
| 26.16 |   |          |       |              |           |
| 26.17 | Wiring Devices  |          |       |              |           |
| 26.18 | Power Devices & Branch Circuits                       | 4,900.00 | sf    | \$7.00       | \$34,300  |
| 26.19 | Power Devices & Branch Circuits - minimal racquetball | 3,600.00 | sf    | \$2.00       | \$7,200   |
| 26.20 | Floor Box allowance at multipurpose                   | 6.00     | ea    | \$550.00     | \$3,300   |
| 26.21 |   |          |       |              |           |
| 26.22 | Interior Lighting                                     |          |       |              |           |
| 26.23 | Interior Light Fixture Package                        | 8,500.00 | sf    | \$7.00       | \$59,500  |
| 26.24 | Interior Light Fixture Install & Branch Circuits      | 8,500.00 | sf    | \$4.00       | \$34,000  |
| 26.25 | Interior Lighting Controls & Branch Circuits          | 8,500.00 | sf    | \$3.00       | \$25,500  |
| 26.26 |   |          |       |              |           |
|       | ELECTRICAL Total                                      |          |       | \$24.56 / SF | \$208,800 |
| 27    | COMMUNICATIONS  | Quantity | Units | Unit Price   | Total     |
| 27.01 | Conduit and Backboxes for Communications Systems      |          |       |              |           |
| 27.02 | Tele/Data - Conduit & Back Box                        | 20.00    | sf    | \$175.00     | \$3,500   |
| 27.03 | Tele/Data Outlet x6 Cables - multipurpose             | 10.00    | ea    | \$1,700.00   | \$17,000  |
| 27.04 | Wireless Access Point Cabling x2 Cables               | 4.00     | ea    | \$500.00     | \$2,000   |
| 27.05 | Surviellance Camera Cabling x1 Cable                  | 2.00     | ea    | \$300.00     | \$600     |
| 27.06 | Single Data Drop                                      | 2.00     | ea    | \$300.00     | \$600     |
| 27.07 | Duplex Data Drop                                      | 2.00     | ea    | \$500.00     | \$1,000   |
| 27.08 |   |          |       |              |           |
| 27.09 | Audio-Video Systems                                   |          |       |              |           |
| 27.10 | Audio Visual - Conduit & Back Box - multipurpose      | 780.00   | lf    | \$12.00      | \$9,360   |
| 27.11 | Ceiling Mount Speaker                                 | 14.00    | ea    | \$300.00     | \$4,200   |
| 27.12 | Bluetooth Antenna - multipurpose                      | 2.00     | ea    | \$300.00     | \$600     |
| 27.13 | Control Panel - multipurpose                          | 2.00     | ea    | \$300.00     | \$600     |
| 27.14 | Equipment Enclosure - multipurpose                    | 2.00     | ea    | \$1,500.00   | \$3,000   |
| 27.15 | Laser Projector - multipurpose                        | 2.00     | ea    | \$2,000.00   | \$4,000   |
| 27.16 | Multimedia Input Plate - multipurpose                 | 2.00     | ea    | \$300.00     | \$600     |
| 27.17 | Projection Screen - multipurpose                      | 2.00     | ea    | \$2,000.00   | \$4,000   |
| 27.18 |   |          |       |              |           |

COMMUNICATIONS Total

\$6.01 / SF \$51,060

320





| 28    | ELECTRONIC SAFETY & SECURITY           | Quantity | Units | Unit Price  | Total    |
|-------|--|----------|-------|-------------|----------|
| 28.01 | Fire Alarm System                      |          |       |             |          |
| 28.02 | Fire Alarm system - Conduit & Back Box | 4,900.00 | sf    | \$1.00      | \$4,900  |
| 28.03 | Fire Alarm system - Devices & Cabling  | 4,900.00 | sf    | \$5.00      | \$24,500 |
| 28.04 |  |          |       |             |          |
|       | ELECTRONIC SAFETY & SECURITY Total     |          |       | \$3.46 / SF | \$29,400 |





# Gym Lobby, Outdoor Storage Interiors, Ramp Cost Breakdown

| 2  | EXISTING CONDITIONS   | Quantity                                      | Units                            | Unit Price  | Total  |
|--|---|---|----------------------------------|---|--|
| 2.01   | Site Demolition   |   |                                  |   |  |
| 2.02   | Demolition- Interiors- East - Lobby   | 725.00  | sf                               | \$4.50  | \$3,263  |
| 2.03   | Demolition - Interiors- Racquetball   | 900.00  | sf                               | \$2.50  | \$2,250  |
| 2.04   |   |   |                                  |   |  |
|  | EXISTING CONDITIONS Total   |   |                                  | \$3.39 / SF   | \$5,513  |
| 3  | CONCRETE  | Quantity                                      | Units                            | Unit Price  | Total  |
| 3.01   | Concrete Assemblies   |   |                                  |   |  |
| 3.02   | Concrete Topping at Racquetball Court Ramp  | 150.00  | sf                               | \$10.00   | \$1,500  |
| 3.03   |   |   |                                  |   |  |
|  | CONCRETE Total  |   |                                  | \$0.92 / SF   | \$1,500  |
| 5  | METALS  | Quantity                                      | Units                            | Unit Price  | Total  |
| 5.01   | Miscellaneous Metals  |   |                                  |   |  |
| 5.02   | Miscellaneous Metals - Demo and Infill racquetball observation stair  | 1.00  | ls                               | \$10,000.00   | \$10,000   |
| 5.03   | Added Structure ramps at Racquetball  | 150.00  | sf                               | \$50.00   | \$7,500  |
| 5.04   |   |   |                                  |   |  |
| 5.05   | Railing   |   |                                  |   |  |
| 5.06   | Dock Angle  | 1.00  | ls                               | \$2,500.00  | \$2,500  |
| 5.07   |   |   |                                  |   |  |
|  |   |   |                                  |   |  |
|  | METALS Total  |   |                                  | \$12.31 / SF  | \$20,000   |
| 6  | METALS Total<br>WOOD, PLASTICS, & COMPOSITES  | Quantity                                      | Units                            | \$12.31 / SF<br>Unit Price  | \$20,000<br>Total  |
| <b>6</b>   |   | Quantity                                      | Units                            |   |  |
|  | WOOD, PLASTICS, & COMPOSITES  | Quantity<br>1.00                              | <b>Units</b><br>Is               |   |  |
| 6.01   | WOOD, PLASTICS, & COMPOSITES<br><u>Rough Carpentry</u>  |   |                                  | Unit Price  | Total  |
| 6.01<br>6.02   | WOOD, PLASTICS, & COMPOSITES<br><u>Rough Carpentry</u>  |   |                                  | Unit Price  | Total  |
| 6.01<br>6.02<br>6.03   | WOOD, PLASTICS, & COMPOSITES Rough Carpentry Rough Carpentry  |   |                                  | Unit Price  | Total  |
| 6.01<br>6.02<br>6.03<br>6.04   | WOOD, PLASTICS, & COMPOSITES         Rough Carpentry         Rough Carpentry         Millwork   | 1.00  | ls                               | Unit Price<br>\$7,500.00  | <b>Total</b><br>\$7,500  |
| 6.01<br>6.02<br>6.03<br>6.04<br>6.05   | WOOD, PLASTICS, & COMPOSITES         Rough Carpentry         Rough Carpentry         Millwork   | 1.00  | ls                               | Unit Price<br>\$7,500.00  | <b>Total</b><br>\$7,500  |
| 6.01<br>6.02<br>6.03<br>6.04<br>6.05   | WOOD, PLASTICS, & COMPOSITES          Rough Carpentry         Rough Carpentry         Millwork         Misc - Uppers & Lowers - Storage   | 1.00  | ls                               | Unit Price<br>\$7,500.00<br>\$325.00  | <b>Total</b><br>\$7,500<br>\$3,250   |
| 6.01<br>6.02<br>6.03<br>6.04<br>6.05<br>6.06   | WOOD, PLASTICS, & COMPOSITES         Rough Carpentry         Rough Carpentry         Millwork         Misc - Uppers & Lowers - Storage         WOOD, PLASTICS, & COMPOSITES Total   | 1.00  | ls<br>If                         | Unit Price<br>\$7,500.00<br>\$325.00<br>\$6.62 / SF   | Total<br>\$7,500<br>\$3,250<br>\$10,750  |
| 6.01<br>6.02<br>6.03<br>6.04<br>6.05<br>6.06<br><b>7</b>                                 | WOOD, PLASTICS, & COMPOSITES         Rough Carpentry         Rough Carpentry         Millwork         Misc - Uppers & Lowers - Storage         WOOD, PLASTICS, & COMPOSITES Total         THERMAL & MOISTURE PROTECTION   | 1.00  | ls<br>If                         | Unit Price<br>\$7,500.00<br>\$325.00<br>\$6.62 / SF   | Total<br>\$7,500<br>\$3,250<br>\$10,750  |
| 6.01<br>6.02<br>6.03<br>6.04<br>6.05<br>6.06<br><b>7</b><br>7.01                         | WOOD, PLASTICS, & COMPOSITES         Rough Carpentry         Rough Carpentry         Millwork         Misc - Uppers & Lowers - Storage         WOOD, PLASTICS, & COMPOSITES Total         THERMAL & MOISTURE PROTECTION         Waterproofing   | 1.00<br>10.00<br>Quantity                     | ls<br>If<br><b>Units</b>         | Unit Price<br>\$7,500.00<br>\$325.00<br>\$6.62 / SF<br>Unit Price   | Total<br>\$7,500<br>\$3,250<br>\$10,750<br>Total   |
| 6.01<br>6.02<br>6.03<br>6.04<br>6.05<br>6.06<br><b>7</b><br>7.01<br>7.02                 | WOOD, PLASTICS, & COMPOSITES         Rough Carpentry         Rough Carpentry         Millwork         Misc - Uppers & Lowers - Storage         WOOD, PLASTICS, & COMPOSITES Total         THERMAL & MOISTURE PROTECTION         Waterproofing   | 1.00<br>10.00<br>Quantity                     | ls<br>If<br><b>Units</b>         | Unit Price<br>\$7,500.00<br>\$325.00<br>\$6.62 / SF<br>Unit Price   | Total<br>\$7,500<br>\$3,250<br>\$10,750<br>Total   |
| 6.01<br>6.02<br>6.03<br>6.04<br>6.05<br>6.06<br><b>7</b><br>7.01<br>7.02                 | WOOD, PLASTICS, & COMPOSITES         Rough Carpentry         Rough Carpentry         Millwork         Misc - Uppers & Lowers - Storage         WOOD, PLASTICS, & COMPOSITES Total         THERMAL & MOISTURE PROTECTION         Waterproofing         Interior Caulking   | 1.00<br>10.00<br>Quantity                     | ls<br>If<br><b>Units</b>         | Unit Price<br>\$7,500.00<br>\$325.00<br>\$6.62 / SF<br>Unit Price<br>\$3,000.00   | Total         \$7,500         \$3,250         \$10,750         Total         \$3,000                               |
| 6.01<br>6.02<br>6.03<br>6.04<br>6.05<br>6.06<br><b>7</b><br>7.01<br>7.01<br>7.02<br>7.03 | WOOD, PLASTICS, & COMPOSITES         Rough Carpentry         Rough Carpentry         Millwork         Misc - Uppers & Lowers - Storage         WOOD, PLASTICS, & COMPOSITES Total         THERMAL & MOISTURE PROTECTION         Waterproofing         Interior Caulking         THERMAL & MOISTURE PROTECTION Total                                     | 1.00<br>10.00<br><b>Quantity</b><br>1.00      | ls<br>If<br>Units<br>Is          | Unit Price<br>\$7,500.00<br>\$325.00<br>\$6.62 / SF<br>Unit Price<br>\$3,000.00<br>\$1.85 / SF  | Total         \$7,500         \$3,250         \$10,750         Total         \$3,000         \$3,000               |
| 6.01<br>6.02<br>6.03<br>6.04<br>6.05<br>6.06<br>7<br>7.01<br>7.01<br>7.02<br>7.03<br>8   | WOOD, PLASTICS, & COMPOSITES         Rough Carpentry         Rough Carpentry         Millwork         Misc - Uppers & Lowers - Storage         WOOD, PLASTICS, & COMPOSITES Total         THERMAL & MOISTURE PROTECTION         Waterproofing         Interior Caulking         THERMAL & MOISTURE PROTECTION Total         OPENINGS                    | 1.00<br>10.00<br><b>Quantity</b><br>1.00      | ls<br>If<br>Units<br>Is          | Unit Price<br>\$7,500.00<br>\$325.00<br>\$6.62 / SF<br>Unit Price<br>\$3,000.00<br>\$1.85 / SF  | Total         \$7,500         \$3,250         \$10,750         Total         \$3,000         \$3,000               |
| 6.01<br>6.02<br>6.03<br>6.04<br>6.05<br>6.06<br>7<br>7.01<br>7.02<br>7.03<br>8<br>8.01   | WOOD, PLASTICS, & COMPOSITES         Rough Carpentry         Rough Carpentry         Millwork         Misc - Uppers & Lowers - Storage         WOOD, PLASTICS, & COMPOSITES Total         THERMAL & MOISTURE PROTECTION         Waterproofing         Interior Caulking         THERMAL & MOISTURE PROTECTION Total         OPENINGS         Wood Doors | 1.00<br>10.00<br>Quantity<br>1.00<br>Quantity | ls<br>If<br>Units<br>Is<br>Units | Unit Price           \$7,500.00           \$325.00           \$6.62 / SF           Unit Price           \$3,000.00           \$1.85 / SF           Unit Price | Total         \$7,500         \$3,250         \$10,750         Total         \$3,000         \$3,000         Total |

67

Stantec KITCHELL

Sam Houston State University, Recreational Sports Renovation and Expansion Design Development Submission for The Texas State University System Board of Regents November 18, 2021



# Gym Lobby, Outdoor Storage Interiors, Ramp Cost Breakdown

| 8     | OPENINGS  | Quantity | Units | Unit Price   | Total     |
|-------|---|----------|-------|--------------|-----------|
| 8.04  |   |          |       |              |           |
| 8.05  | Coiling Doors/Grills  |          |       |              |           |
| 8.06  | Door, steel roll-up 8' x 8'   | 1.00     | ea    | \$8,000.00   | \$8,000   |
| 8.07  |   |          |       |              |           |
| 8.08  | Glass & Glazing   |          |       |              |           |
| 8.09  | Interior Glazing & Frames Allowance                                     | 1.00     | ls    | \$8,000.00   | \$8,000   |
| 8.10  |   |          |       |              |           |
|       | OPENINGS Total  |          |       | \$19.20 / SF | \$31,200  |
| 9     | FINISHES  | Quantity | Units | Unit Price   | Total     |
| 9.01  | Gypsum Wall Board   |          |       |              |           |
| 9.02  | 5/8" Rock 2 Sides on 3-5/8" 20 Ga. Metal Studs - Interior<br>Partitions | 3,300.00 | sf    | \$6.85       | \$22,605  |
| 9.03  | Install Doors/Frames/Hardware   | 6.00     | ea    | \$250.00     | \$1,500   |
| 9.04  | Blocking  | 1.00     | ls    | \$12,000.00  | \$12,000  |
| 9.05  | Interior Caulk & Sealants/Fire Caulk                                    | 1.00     | ls    | \$7,500.00   | \$7,500   |
| 9.06  | Patching at e-gaming space  | 1.00     | ls    | \$9,500.00   | \$9,500   |
| 9.07  |   |          |       |              |           |
| 9.08  | Acoustic Ceilings   |          |       |              |           |
| 9.09  | ACT   | 1,000.00 | sf    | \$6.00       | \$6,000   |
| 9.10  | ACT - remove and put back for mechanical                                | 470.00   | sf    | \$2.00       | \$940     |
| 9.11  |   |          |       |              |           |
| 9.12  | Carpet  |          |       |              |           |
| 9.13  | Flooring Allowance Standard   | 900.00   | sf    | \$4.00       | \$3,600   |
| 9.14  | Flooring Allowance Protect/Remain- incl e-gaming                        | 1,000.00 | sf    | \$2.00       | \$2,000   |
| 9.15  | Floor Prep  | 1,625.00 | sf    | \$1.00       | \$1,625   |
| 9.16  | Final Clean   | 1,625.00 | sf    | \$0.50       | \$813     |
| 9.17  | Flooring Allowance Terrazzo corridor                                    | 800.00   | sf    | \$40.00      | \$32,000  |
| 9.18  |   |          |       |              |           |
| 9.19  | Painting  |          |       |              |           |
| 9.20  | Painting  | 1,625.00 | sf    | \$5.50       | \$8,938   |
| 9.21  |   |          |       |              |           |
|       | FINISHES Total  |          |       | \$67.09 / SF | \$109,020 |
| 11    | EQUIPMENT   | Quantity | Units | Unit Price   | Total     |
| 11.01 | Dock Equipment  |          |       |              |           |
| 11.02 | Dock Equipment - Bumpers  | 1.00     | ls    | \$2,000.00   | \$2,000   |
| 11.03 |   |          |       |              |           |
|       | EQUIPMENT Total 323   | 3        |       | \$1.23 / SF  | \$2,000   |

November 18, 2021



# Gym Lobby, Outdoor Storage Interiors, Ramp Cost Breakdown

| FIRE SUPPRESSION                                  | Quantity   | Units  | Unit Price   | Total  |
|---|--|--|--|--|
| Wet-Pipe Sprinkler System                         |  |  |  |  |
| Wet Sprinkler System                              | 1,625.00   | sf   | \$3.00   | \$4,875  |
|   |  |  |  |  |
| FIRE SUPPRESSION Total                            |  |  | \$3.00 / SF  | \$4,875  |
| PLUMBING  | Quantity   | Units  | Unit Price   | Total  |
| Plumbing Demolition                               |  |  |  |  |
| Demo Floor Drain                                  | 3.00   | ea   | \$120.00   | \$360  |
|   |  |  |  |  |
| Storm Drainage Piping                             |  |  |  |  |
| Roof Drain Piping Above Grade                     | 150.00   | lf   | \$75.00  | \$11,250   |
|   |  |  |  |  |
| Roof Drains                                       |  |  |  |  |
| Primary/Secondary Roof Drain Assembly             | 1.00   | ea   | \$2,500.00   | \$2,500  |
| Downspout Nozzle                                  | 1.00   | ea   | \$225.00   | \$225  |
|   |  |  |  |  |
| PLUMBING Total                                    |  |  | \$8.82 / SF  | \$14,335   |
| HEATING, VENTILATING, & AIR CONDITIONING          | Quantity   | Units  | Unit Price   | Total  |
| Hvac Demolition                                   |  |  |  |  |
| Demo Register, Grille, Diffuser                   | 3.00   | ea   | \$35.00  | \$105  |
| Relocate Diffuser & Extend SA Duct                | 10.00  | ls   | \$250.00   | \$2,500  |
|   |  |  |  |  |
| Test & Balance                                    |  |  |  |  |
| Test & Balance - PreBalance ONLY (final by Owner) | 1,625.00   | sf   | \$0.45   | \$731  |
|   |  |  |  |  |
| Ductwork  |  |  |  |  |
| Supply Ductwork                                   | 400.00   | lb   | \$12.00  | \$4,800  |
| Return Ductwork                                   | 125.00   | lb   | \$12.00  | \$1,500  |
|   |  |  |  |  |
| <u>Grills/Diffusers</u>                           |  |  |  |  |
| Supply Diffuser                                   | 1.00   | ea   | \$270.00   | \$270  |
| Return Grille                                     | 1.00   | еа   | \$220.00   | \$220  |
|   |  |  |  |  |
| HEATING, VENTILATING, & AIR CONDITIONING Total    |  |  | \$6.23 / SF  | \$10,126   |
| ELECTRICAL  | Quantity   | Units  | Unit Price   | Total  |
| Electrical  |  |  |  |  |
| Temporary Power & Lighting                        | 1,625.00   | sf   | \$0.10   | \$163  |
|   |  |  |  |  |
|   | Wet-Pipe Sprinkler System         FIRE SUPPRESSION Total         PLUMBING         Plumbing Demolition         Demo Floor Drain         Storm Drainage Piping         Roof Drains         Primary/Secondary Roof Drain Assembly         Downspout Nozzle         PLUMBING Total         HeatTING, VENTILATING, & AIR CONDITIONING         Hvac Demolition         Demo Register, Grille, Diffuser         Relocate Diffuser & Extend SA Duct         Test & Balance         Test & Balance - PreBalance ONLY (final by Owner)         Ductwork         Supply Ductwork         Return Ductwork         Supply Diffuser         Supply Diffuser         Return Grille         HEATING, VENTILATING, & AIR CONDITIONING Total | Wet-Pipe Sprinkler System       1,625.00         FIRE SUPPRESSION Total       Quantity         PLUMBING       Quantity         Plumbing Demolition       3.00         Storm Drainage Piping       3.00         Roof Drain       150.00         Roof Drains       1.000         Primary/Secondary Roof Drain Assembly       1.00         Downspout Nozzle       1.000         PLUMBING Total       Quantity         HEATING, VENTILATING, & AIR CONDITIONING       Quantity         Hvac Demolition       3.00         Demo Register, Grille, Diffuser       3.00         Relocate Diffuser & Extend SA Duct       10.00         Ductwork       400.00         Supply Ductwork       400.00         Return Ductwork       1.00         Supply Diffuser       1.00         HEATING, VENTILATING, & AIR CONDITIONING Total       1.00         HEATING, VENTILATING, & AIR CONDITIONING Total       1.00         Return Ductwork       1.00         Return Grille       1.00         Return Grille <td< td=""><td>Wet-Pipe Sprinkler System       1,625.00       sf         FIRE SUPPRESSION Total       Quantity       Units         PLUMBING       Quantity       Units         Plumbing Demolition       3.00       ea         Storm Drainage Piping       Roof Drain       3.00       ea         Storm Drainage Piping       150.00       If         Roof Drains       1.00       ea         Primary/Secondary Roof Drain Assembly       1.00       ea         Downspout Nozzle       1.00       ea         PLUMBING Total       HeatTING, VENTILATING, &amp; AIR CONDITIONING       Quantity       Units         Hvac Demolition       3.00       ea       ea         Demo Register, Grille, Diffuser       3.00       ea         Relocate Diffuser &amp; Extend SA Duct       10.00       is         Test &amp; Balance       1,625.00       sf         Ductwork       400.00       lb         Return Ductwork       10.00       ea         Supply Ductwork       1.00       ea         Supply Diffuser       1.00       ea         Buctwork       1.00       ea         Supply Diffuser       1.00       ea         Supply Diffuser       1.00       ea<!--</td--><td>Wet-Pipe Sprinkler System     1,625.00     sf     \$3.00       FIRE SUPPRESSION Total     \$3.00 / SF       PLUMBING     Quantity     Units     Unit Price       Plumbing Demolition     3.00     ea     \$120.00       Demo Floor Drain     3.00     ea     \$120.00       Storm Drainage Piping     acof Drains     1.00     ea     \$2,500.00       Primary/Secondary Roof Drain Assembly     1.00     ea     \$2,250.00       Downspout Nozzle     1.00     ea     \$225.00       PLUMBING Total     \$8.82 / SF     \$8.82 / SF       HEATING, VENTILATING, &amp; AIR CONDITIONING     Quantity     Units     Unit Price       Hwac Demolition     3.00     ea     \$35.00       Demo Register, Grille, Diffuser     3.00     ea     \$35.00       Relocate Diffuser &amp; Extend SA Duct     10.00     is     \$250.00       Test &amp; Balance     Test &amp; Balance ONLY (final by Owner)     1,625.00     still     \$12.00       Grills/Diffusers     1.00     ea     \$270.00     \$220.00       HEATING, VENTILATING, &amp; AIR CONDITIONING Total     \$6.23 / SF     \$220.00       Heating Grills/Diffuser     1.00     ea     \$270.00       Return Ductwork     1.00     ea     \$270.00       Supply Diffuser     &lt;</td></td></td<> | Wet-Pipe Sprinkler System       1,625.00       sf         FIRE SUPPRESSION Total       Quantity       Units         PLUMBING       Quantity       Units         Plumbing Demolition       3.00       ea         Storm Drainage Piping       Roof Drain       3.00       ea         Storm Drainage Piping       150.00       If         Roof Drains       1.00       ea         Primary/Secondary Roof Drain Assembly       1.00       ea         Downspout Nozzle       1.00       ea         PLUMBING Total       HeatTING, VENTILATING, & AIR CONDITIONING       Quantity       Units         Hvac Demolition       3.00       ea       ea         Demo Register, Grille, Diffuser       3.00       ea         Relocate Diffuser & Extend SA Duct       10.00       is         Test & Balance       1,625.00       sf         Ductwork       400.00       lb         Return Ductwork       10.00       ea         Supply Ductwork       1.00       ea         Supply Diffuser       1.00       ea         Buctwork       1.00       ea         Supply Diffuser       1.00       ea         Supply Diffuser       1.00       ea </td <td>Wet-Pipe Sprinkler System     1,625.00     sf     \$3.00       FIRE SUPPRESSION Total     \$3.00 / SF       PLUMBING     Quantity     Units     Unit Price       Plumbing Demolition     3.00     ea     \$120.00       Demo Floor Drain     3.00     ea     \$120.00       Storm Drainage Piping     acof Drains     1.00     ea     \$2,500.00       Primary/Secondary Roof Drain Assembly     1.00     ea     \$2,250.00       Downspout Nozzle     1.00     ea     \$225.00       PLUMBING Total     \$8.82 / SF     \$8.82 / SF       HEATING, VENTILATING, &amp; AIR CONDITIONING     Quantity     Units     Unit Price       Hwac Demolition     3.00     ea     \$35.00       Demo Register, Grille, Diffuser     3.00     ea     \$35.00       Relocate Diffuser &amp; Extend SA Duct     10.00     is     \$250.00       Test &amp; Balance     Test &amp; Balance ONLY (final by Owner)     1,625.00     still     \$12.00       Grills/Diffusers     1.00     ea     \$270.00     \$220.00       HEATING, VENTILATING, &amp; AIR CONDITIONING Total     \$6.23 / SF     \$220.00       Heating Grills/Diffuser     1.00     ea     \$270.00       Return Ductwork     1.00     ea     \$270.00       Supply Diffuser     &lt;</td> | Wet-Pipe Sprinkler System     1,625.00     sf     \$3.00       FIRE SUPPRESSION Total     \$3.00 / SF       PLUMBING     Quantity     Units     Unit Price       Plumbing Demolition     3.00     ea     \$120.00       Demo Floor Drain     3.00     ea     \$120.00       Storm Drainage Piping     acof Drains     1.00     ea     \$2,500.00       Primary/Secondary Roof Drain Assembly     1.00     ea     \$2,250.00       Downspout Nozzle     1.00     ea     \$225.00       PLUMBING Total     \$8.82 / SF     \$8.82 / SF       HEATING, VENTILATING, & AIR CONDITIONING     Quantity     Units     Unit Price       Hwac Demolition     3.00     ea     \$35.00       Demo Register, Grille, Diffuser     3.00     ea     \$35.00       Relocate Diffuser & Extend SA Duct     10.00     is     \$250.00       Test & Balance     Test & Balance ONLY (final by Owner)     1,625.00     still     \$12.00       Grills/Diffusers     1.00     ea     \$270.00     \$220.00       HEATING, VENTILATING, & AIR CONDITIONING Total     \$6.23 / SF     \$220.00       Heating Grills/Diffuser     1.00     ea     \$270.00       Return Ductwork     1.00     ea     \$270.00       Supply Diffuser     < |



KITCHELL

# Gym Lobby, Outdoor Storage Interiors, Ramp Cost Breakdown

| 26    | ELECTRICAL                                       | Quantity | Units | Unit Price   | Total    |
|-------|--|----------|-------|--------------|----------|
| 26.03 | Full Electrical Demolition                       | 1,625.00 | sf    | \$1.00       | \$1,625  |
| 26.04 |  |          |       |              |          |
| 26.05 | Equipment Connections                            |          |       |              |          |
| 26.06 | Connection to New VAV's                          | 2.00     | ea    | \$500.00     | \$1,000  |
| 26.07 | Branch Circuits (Mechanical Connections)         | 250.00   | lf    | \$12.00      | \$3,000  |
| 26.08 |  |          |       |              |          |
| 26.09 | Wiring Devices                                   |          |       |              |          |
| 26.10 | Power Devices & Branch Circuits                  | 1,625.00 | sf    | \$7.00       | \$11,375 |
| 26.11 |  |          |       |              |          |
| 26.12 | Interior Lighting                                |          |       |              |          |
| 26.13 | Interior Light Fixture Package                   | 1,625.00 | sf    | \$7.00       | \$11,375 |
| 26.14 | Interior Light Fixture Install & Branch Circuits | 1,625.00 | sf    | \$4.00       | \$6,500  |
| 26.15 | Interior Lighting Controls & Branch Circuits     | 1,625.00 | sf    | \$3.00       | \$4,875  |
| 26.16 |  |          |       |              |          |
|       | ELECTRICAL Total                                 |          |       | \$24.56 / SF | \$39,913 |
| 27    | COMMUNICATIONS                                   | Quantity | Units | Unit Price   | Total    |
| 27.01 | Conduit and Backboxes for Communications Systems |          |       |              |          |
| 27.02 | Conduit & Back Box                               | 5.00     | ea    | \$175.00     | \$875    |
| 27.03 | Wireless Access Point Cabling x2 Cables          | 2.00     | ea    | \$400.00     | \$800    |
| 27.04 | Surviellance Camera Cabling x1 Cable             | 3.00     | ea    | \$400.00     | \$1,200  |
| 27.05 |  |          |       |              |          |
| 27.06 | Audio-Video Systems                              |          |       |              |          |
| 27.07 | Audio Visual - Conduit & Back Box                | 60.00    | lf    | \$12.00      | \$720    |
| 27.08 | Ceiling Mount Speaker                            | 4.00     | ea    | \$550.00     | \$2,200  |
| 27.09 |  |          |       |              |          |
|       | COMMUNICATIONS Total                             |          |       | \$3.57 / SF  | \$5,795  |
| 28    | ELECTRONIC SAFETY & SECURITY                     | Quantity | Units | Unit Price   | Total    |
| 28.01 | Fire Alarm System                                |          |       |              |          |
| 28.02 | Fire Alarm system - Conduit & Back Box           | 1,625.00 | sf    | \$1.00       | \$1,625  |
| 28.03 | Fire Alarm system - Devices & Cabling            | 1,625.00 | sf    | \$4.00       | \$6,500  |
| 28.04 |  |          |       |              |          |
|       | ELECTRONIC SAFETY & SECURITY Total               |          |       | \$5.00 / SF  | \$8,125  |



70

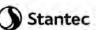


## **Texas State University System**

SHSU Rec Center Renovation 100% Design Development Documents - Estimate **Estimate Reconciliation** 

|           |                               | C  | KCI Design<br>Development |              | rmeulens Design<br>Development |              |                |          |
|-----------|-------------------------------|----|---------------------------|--------------|--------------------------------|--------------|----------------|----------|
| Cost Code | Description                   |    | Estimate                  | Cost/SF      | Estimate                       | Cost/SF      | Delta          | Variance |
| 02 00 00  | Existing Conditions           | \$ | 115,513                   | \$<br>3.77   | \$<br>122,258                  | \$<br>3.99   | \$<br>(6,745)  | -5.8%    |
| 03 00 00  | Concrete                      | \$ | 244,500                   | \$<br>7.97   | \$<br>236,738                  | \$<br>7.72   | \$<br>7,762    | 3.2%     |
| 04 00 00  | Masonry                       | \$ | 316,675                   | \$<br>10.32  | \$<br>315,438                  | \$<br>10.28  | \$<br>1,237    | 0.4%     |
| 05 00 00  | Metals                        | \$ | 442,075                   | \$<br>14.41  | \$<br>468,579                  | \$<br>15.28  | \$<br>(26,504) | -6.0%    |
| 06 00 00  | Wood, Plastics & Composites   | \$ | 61,750                    | \$<br>2.01   | \$<br>56,456                   | \$<br>1.84   | \$<br>5,294    | 8.6%     |
| 07 00 00  | Thermal & Moisture Protection | \$ | 468,851                   | \$<br>15.28  | \$<br>472,179                  | \$<br>15.39  | \$<br>(3,328)  | -0.7%    |
| 08 00 00  | Openings                      | \$ | 270,050                   | \$<br>8.80   | \$<br>277,413                  | \$<br>9.04   | \$<br>(7,363)  | -2.7%    |
| 09 00 00  | Finishes                      | \$ | 875,759                   | \$<br>28.55  | \$<br>852,426                  | \$<br>27.79  | \$<br>23,333   | 2.7%     |
| 10 00 00  | Specialties                   | \$ | 43,725                    | \$<br>1.43   | \$<br>40,200                   | \$<br>1.31   | \$<br>3,525    | 8.1%     |
| 11 00 00  | Equipment                     | \$ | 183,840                   | \$<br>5.99   | \$<br>175,738                  | \$<br>5.73   | \$<br>8,102    | 4.4%     |
| 21 00 00  | Fire Suppression              | \$ | 176,040                   | \$<br>5.74   | \$<br>160,993                  | \$<br>5.25   | \$<br>15,047   | 8.5%     |
| 22 00 00  | Plumbing                      | \$ | 46,285                    | \$<br>1.51   | \$<br>47,343                   | \$<br>1.54   | \$<br>(1,058)  | -2.3%    |
| 23 00 00  | HVAC                          | \$ | 1,050,946                 | \$<br>34.26  | \$<br>1,062,335                | \$<br>34.63  | \$<br>(11,389) | -1.1%    |
| 26 00 00  | Electrical                    | \$ | 1,027,313                 | \$<br>33.49  | \$<br>1,120,346                | \$<br>36.52  | \$<br>(93,033) | -9.1%    |
| 27 00 00  | Communications                | \$ | 199,525                   | \$<br>6.50   | \$<br>185,284                  | \$<br>6.04   | \$<br>14,241   | 7.1%     |
| 28 00 00  | Electronic Safety & Security  | \$ | 141,300                   | \$<br>4.61   | \$<br>129,406                  | \$<br>4.22   | \$<br>11,894   | 8.4%     |
| 31 00 00  | Earthwork                     | \$ | 138,863                   | \$<br>4.53   | \$<br>127,864                  | \$<br>4.17   | \$<br>10,999   | 7.9%     |
| 32 00 00  | Exterior Improvements         | \$ | 79,895                    | \$<br>2.60   | \$<br>85,356                   | \$<br>2.78   | \$<br>(5,461)  | -6.8%    |
| 33 00 00  | Utilities                     | \$ | 107,140                   | \$<br>3.49   | \$<br>103,245                  | \$<br>3.37   | \$<br>3,895    | 3.6%     |
|           |                               |    |                           |              |                                |              |                |          |
|           | Subtotal                      | \$ | 5,990,045                 |              | \$<br>6,039,597                |              |                |          |
|           | Indirects & GRs               | \$ | 1,379,875                 |              | \$<br>1,177,721                |              |                |          |
|           | Contingency                   | \$ | 515,893                   |              | \$<br>483,167                  |              |                |          |
|           |                               |    |                           |              |                                |              |                |          |
|           | Construction Cost Total       | \$ | 7,885,813                 | \$<br>257.08 | \$<br>7,700,485                | \$<br>251.03 | \$<br>185,328  | 2.4%     |

15-Oct-21





71

# TOTAL PROJECT COST



## Total Cost

| TOTAL PROJECT BUDGET  |                 |  |  |  |  |  |
|---|-----------------|--|--|--|--|--|
| Total Estimated Construction Cost:  | \$7,618,000     |  |  |  |  |  |
| Alternates 2 & 3 as described in the Design Development Submittal Documents | included in CCL |  |  |  |  |  |
| Construction Cost Limitation (CCL):   | \$7,618,000     |  |  |  |  |  |
| CMR Pre-Construction Services   | \$28,000        |  |  |  |  |  |
| Owner's Construction Contingency:   | \$381,000       |  |  |  |  |  |
| Architect /Engineer Fees:   | \$558,000       |  |  |  |  |  |
| Furnishings and Equipment:  | \$291,000       |  |  |  |  |  |
| Owner Contracted Services / Other Work:                                     | included below  |  |  |  |  |  |
| Owner Provided Services / Miscellaneous:                                    | \$153,000       |  |  |  |  |  |
| Project Contingency:  | \$152,000       |  |  |  |  |  |
| Project Management Administrative Fees:                                     | \$277,000       |  |  |  |  |  |
| Landscape Enhancement   | included in CCL |  |  |  |  |  |
| Public Art  | \$42,000        |  |  |  |  |  |
| Estimated Total Project Cost (TPC):   | \$9,500,000     |  |  |  |  |  |

Alternate #1

(not included in CCL - will be incorporated into the project as funds allow): \$360,839



73

# **COST COMPARISON** COST COMPARISON CHART



# Cost Comparison

| PROJECT NAME                              | Recreational<br>Sports Renovation<br>and Expansion | Recreation Center<br>Phase II | Lilly Center      | Wellness Center<br>Addition  | Recreation Center<br>Expansion   |
|---|--|-------------------------------|-------------------|------------------------------|----------------------------------|
| OWNER                                     | Sam Houston<br>State University                    | SIU-Edwardsville              | DePauw University | U of Minnesota-<br>Crookston | Grand Valley State<br>University |
| LOCATION                                  | Huntsville, TX                                     | Edwardsville, IL              | Greencastle, IN   | Crookston, MN                | Allendale Charter, MI            |
| DATE OF COMPLETION                        | August 2023  | 2008                          | 2013              | 2018                         | 2016                             |
| PROJECT SIZE IN GSF                       | 30,675 SF  | 35,989 SF                     | 58,731 SF         | 38,615 SF                    | 28,400 SF                        |
| ESTIMATED COST                            | \$7,617,794  | \$9,442,845                   | \$14,043,980      | \$11,241,706                 | \$6,240,000                      |
| COST/SF                                   | \$257/sf   | \$262/sf                      | \$239/sf          | \$291/sf                     | \$220/sf                         |
| INFLATED CONSTR.<br>COST IN PLACE         |  | \$13,457,781                  | \$17,946,071      | \$13,137,620                 | \$7,780,420                      |
| INFLATED COST/SF                          |  | \$374/sf                      | \$306/sf          | \$340/sf                     | \$274/sf                         |
| <b>REGIONAL INDEX</b>                     | 0.84   | 1.02                          | 0.932             | 1.086                        | 0.894                            |
| NATIONAL AVG.<br>Construction Cost/SF     |  | \$367/sf                      | \$328/sf          | \$313/sf                     | \$306/sf                         |
| COST/SF REGIONALIZED<br>TO HUNTSVILLE, TX | \$257/sf   | \$308/sf                      | \$275/sf          | \$263/sf                     | \$257/sf                         |

## **REPAIR AND MAINTENANCE COST**

The completion of the Recreational Sports New Addition (9,100 sf) will result in projected costs of approximately \$4 per square foot, for an annual total cost of approximately \$36,400.

## **OPERATING COST FOR POWER AND UTILITES**

The estimated annual electrical consumption for the building addition is projected to be \$12,000.



75

# PROPOSED PROJECT Schedule



# Proposed Project Schedule

| Schematic Design Begins   | 07/09/2021 |
|---|------------|
| A-E Completes Schematic Design                                  | 09/16/2021 |
| Design Development Phase Begins                                 | 09/21/2021 |
| A-E Completes Design Development Submittal for Board of Regents | 10/25/2021 |
| Board of Regents Approval of Design Development Submittal       | 11/18/2021 |
| Construction Document Phase Begins                              | 11/19/2021 |
| Owner Approves Guaranteed Maximum Price                         | 12/10/2021 |
| A-E Completes Construction Documents                            | 12/23/2021 |
| Notice to Proceed for Construction Phase Issued                 | 01/31/2022 |
| Owner Accepts Substantial Completion                            | 07/14/2023 |
| Furniture and Special Equipment Move-in Complete                | 07/28/2023 |
| Owner Occupancy   | 07/31/2023 |
| Final Completion  | 08/14/2023 |



77

# ENVIRONMENTAL IMPACT





October 13, 2021

Steve Parker, AIA Stantec Architecture 910 Louisiana Street, Suite 2600 Houston, TX 77002-4916

Subject: SHSU Recreational Sports Renovation and Expansion

Dear Steve,

Ramirez Simon Engineering is providing this environmental impact letter for the MEP portion of this project to describe the applicable alternative energy options considered for this project. We are designing to meet or exceed the energy codes required by the State Energy Conservation Office (SECO) and will provide the appropriate SECO forms at the completion of the design phase.

Our goal is to reuse as much existing HVAC as possible to accommodate the renovated areas of this project. Where significant changes to function occur, i.e. racquetball court renovated to multipurpose areas, the new OA requirements exceed the capacity of existing equipment. In this case, as well as for new gym, we are providing new Air Handling Units with Energy Recovery per the applicable energy codes on this project. We have also included Demand Control Ventilation (DCV) strategies that will allow for reduced OA volumes when the spaces are partially occupied. We are connecting to the existing campus central plant chilled water distribution system as well as the building gas-fired heating water system for the new AHUs. There are no new domestic water heating requirements so no alternative energy options were considered for that service.

We are replacing existing fluorescent light fixtures with new energy efficient LED light fixtures throughout the renovated and expansion areas. Lighting controls are provided to optimize (minimize) the energy consumption of the lighting. This system can be used for Daylighting control.

We have contemplated the use of Photovoltaic panels to offset part or all of the increased electrical load anticipated by the gym expansion and have determined PV is not economically feasible for this project.

Please let me know if you have any questions regarding this letter.

Sincerely,

Steven Simon, PE Principal



79







MEMBER THE TEXAS STATE JUNIVERSITY SYSTEMS

## **TSUS:** Informational: Planning and Construction Report

The following Planning and Construction Report provides a summary of the planning and construction activities of the components of The Texas State University System.

The Report contains:

- Executive Summary
- Overview of TSUS Capital Projects
- Summary of TSUS Capital Projects
  - ← Final Report for SHSU College of Osteopathic Medicine
  - ← Final Report for TxSt Family and Consumer Sciences Vivarium

# **EXECUTIVE SUMMARY**

# **Planning and Construction Report**

## November 2021

THE TEXAS

Capital Project values, including post substantial completion projects, decreased 8% in the current quarter from \$671 million to \$614 million. Active Capital Projects totaling \$333 million of project value in planning, design, or construction, decreased 7% from the previous quarter's value of \$359 million. The slight decrease in active Capital Project values is driven by the ongoing completion of projects.

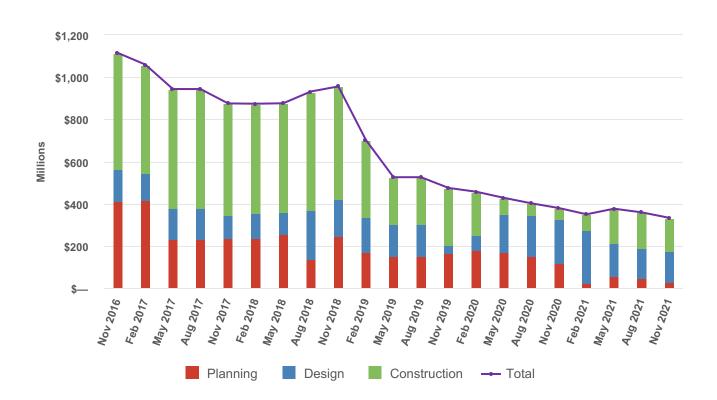
| Summary of Active Capital Projects |                          |                                |     |                                       |  |  |  |  |
|------------------------------------|--------------------------|--------------------------------|-----|---------------------------------------|--|--|--|--|
|                                    | Number<br>of<br>Projects | Project<br>Value<br>(millions) |     | Change<br>from<br>Previous<br>Quarter |  |  |  |  |
| Planning                           | 5                        | \$                             | 27  | (44)%                                 |  |  |  |  |
| Design                             | 10                       | \$                             | 148 | 5%                                    |  |  |  |  |
| Construction                       | 21                       | \$                             | 159 | (7)%                                  |  |  |  |  |
| Total:                             | 36                       | \$                             | 333 | (7)%                                  |  |  |  |  |



## Planning, Design, and Construction Activity



A longer-term view shows an ongoing slight decline in Active Capital Project values, after a peak in fiscal year 2017.



Planning, Design, and Construction Activity

#### **OVERVIEW OF CAPITAL PROJECTS**

#### October 1, 2021

#### **TSUS Capital Projects (funding identified)**

Est. Cost Notes Component Project Name Phase Authority **Construction Start Construction Finish** ЦΤ **Truck Driving Center** Ś 2,229,344 7-Construction Delegated June, 2021 December, 2021 35% complete with construction LIT TA Buildings 1,4,5 Renovations/Replacement (Student Success Building) Ś 7,417,519 8-Close-out BOR June. 2018 October, 2019 Working on close-outs LSC-O Gatemouth Plaza (previously Capital One Building Renovations) Ś 1,800,000 7-Construction November, 2020 October, 2021 99% complete with construction Delegated LSC-PA ¢ TBD Commercial Driver Education and Examination Center 4,919,000 5-Design Development BOR TBD \$ LSC-PA Industrial Training Center Renovation 6,000,000 7-Construction BOR April, 2021 April, 2022 50% complete with construction 7,142,325 8-Close-out ISC-PA Ś BOR June. 2021 Ruby Fuller Building Renovation August, 2020 Working on close-outs LU Cardinal Village Roof Replacement 2022 Ś 1,167,500 1-Planning President TBD TBD Ś LU Campbell Hall Building 28 Reapir and Renovation 1,550,000 1-Planning President TBD TBD TBD ιu Ś **FRD Biology Lab Renovation** 2,000,000 1-Planning President Ś TBD LU Mechanical System Upgrades 2,000,500 6-Construction Documents President ГBD ιu SBS Building Envelope Repair Ś 3,000,000 5-Design Development President TRD TBD Ś July, 2021 ... Geology Building Envelope Repair 2,300,000 8-Close-out President October, 2020 Working on close-outs Mary & John Gray Library Sprinkler System ¢ BOR April, 2022 40% complete with construction LU 6,500,000 7-Construction February, 2021 Ś ιu Roof Replacements 2020 1,500,000 7-Construction President February, 2021 February, 2022 35% complete with construction LU Welcome Center and South Campus Entrance Ś 4,200,000 8-Close-out BOR April, 2020 February, 2021 Working on close-outs SHSU **Electrical Distribution Upgrades** Ś 1,358,000 7-Construction President February, 2021 April, 2022 60% complete with construction SHSU Natural Science and Art Research Center Art Gallery Renovation Ś June, 2021 October, 2021 1,410,000 7-Construction President 55% complete with construction SHSU Ś 62,200,000 7-Construction BOR July, 2022 35% complete with construction North Residence Hall March, 2021 SHSU New Parking Structure (Avenue I) Ś 12,000,000 7-Construction BOR January, 2021 May, 2022 45% complete with construction SHSU **Recreational Sports Renovation and Expansion** Ś July, 2023 9,500,000 5-Design Development BOR Mav. 2022 Design Development submital at November Board meeting SHSU Lee Drain Building Level 1 Renovation Ś 5,500,000 8-Close-out June, 2021 Delegated December, 2020 Working on close-outs June, 2021 SHSU Holleman Field Artificial Turf Ś 44% complete with construction 2,258,000 7-Construction President January, 2022 SHSU Newton Gresham Library Renovation Ś 15,791,000 8-Close-out BOR April, 2020 September, 2021 Working on close-outs SHSU Ron Mafrige Field House Renovation Ś 15,618,000 8-Close-out BOR December, 2020 September, 2021 Working on close-outs Ś SHSU East Central Plant Automation Upgrades 1,387,000 7-Construction President April, 2021 February, 2022 40% complete with construction \$ SHSU Tennis Complex - Phase 1 3,584,524 6-Construction Documents President TBD August, 2022 Contractor procurement pending Ś SHSU College of Osteopathic Medicine 64,839,087 8-Close-out BOR September, 2018 February, 2020 Final Report presented at November Board meeting Ś SHSU Art Complex and Associated Infrastructure 37,000,000 8-Close-out BOR April, 2018 October, 2019 Working on close-outs SHSU Gibbs Ranch Equestrian Facility & Agriculture Labs (Phase 1) Ś 15,000,000 4-Schematic Design BOR March, 2022 March, 2023 SHSU Gibbs Ranch Equestrian Facility & Agriculture Labs (Phase 2) Ś 5,000,000 2-Programming BOR TBD TRD Ś SRSU Museum of the Big Bend Annex 10,500,000 7-Construction BOR June. 2021 November, 2022 5% complete with construction SRSU Ś 2,500,000 7-Construction Campus Access (Phase III) Delegated February, 2021 January, 2022 75% complete with construction SRSU Campus Access (Phase II) Ś 2,101,000 7-Construction Delegated February, 2021 January, 2022 75% complete with construction TxST Kerbey Lane Café Renovation (Old Mill Site) \$ 1,620,467 7-Construction September, 2021 October, 2021 98% complete with construction President TxST Nueces Building Renovation (previously Testing Center Relocation) Ś 3,900,000 4-Schematic Design TBD March, 2023 President TxST Bobcat Stadium South End Zone Addition 17,000,000 1-Planning TBD BOR TBD TxST Film & Television Studios / Live Oak Hall (previously Aqua Sports Ctr. Renov.) Ś 10,000,000 7-Construction BOR May, 2021 August, 2022 18% complete with construction TxST **Evans Auditorium Renovation** Ś 3,000,000 5-Design Development Delegated TBD August, 2022 TxST Infrastructure Research Laboratory Ś 18,200,000 7-Construction BOR August, 2021 5% complete with construction September, 2022 339

#### **OVERVIEW OF CAPITAL PROJECTS**

#### October 1, 2021

#### TSUS Capital Projects (funding identified)

Data is as of October 1, 2021

| Component | Project Name   | I  | st. Cost    | Phase                    | Authority | <b>Construction Start</b> | <b>Construction Finish</b> | Notes   |
|-----------|--|----|-------------|--------------------------|-----------|---------------------------|----------------------------|---|
| TxST      | ALERRT Center Office & Parking                           | \$ | 1,900,000   | 7-Construction           | Delegated | TBD                       | TBD                        | Resolution of easement rights are affecting construction progress |
| TxST      | Anthropology Lab Office Building                         | \$ | 1,900,000   | 7-Construction           | Delegated | March, 2021               | October, 2021              | 95% complete with construction                                    |
| TxST      | Bobcat Stadium Seating Anchor Replacement                | \$ | 2,200,000   | 7-Construction           | Delegated | November, 2021            | May, 2022                  | 1% complete with construction                                     |
| TxST      | Campus Potable Water System Upgrades                     | \$ | 6,000,000   | 6-Construction Documents | Delegated | January, 2022             | January, 2023              |   |
| TxST      | JC Kellam HVAC & Controls Replacement                    | \$ | 4,200,000   | 8-Close-out              | President | December, 2020            | May, 2021                  | Working on close-outs   |
| TxST      | Roy F. Mitte Space Reconfigurations                      | \$ | 6,500,000   | 8-Close-out              | BOR       | December, 2019            | July, 2020                 | Working on close-outs   |
| TxST      | DHRL New Residence Hall (Hilltop) Complex - Utilities    | \$ | 5,000,000   | 8-Close-out              | BOR       | Summer, 2019              | March, 2020                | Working on close-outs   |
| TxST      | DHRL New Residence Hall (Hilltop) Complex - Housing      | \$ | 96,700,000  | 6-Construction Documents | BOR       | TBD                       | TBD                        | Construction is postponed indefinitely                            |
| TxST      | Family & Consumer Sciences Vivarium Research Facility    | \$ | 4,042,517   | 8-Close-out              | BOR       | March, 2019               | August, 2019               | Final Report presented at November Board meeting                  |
| TxST      | Campus Wide Lighting Modifications                       | \$ | 1,470,000   | 8-Close-out              | Delegated | April, 2019               | March,2021                 | Working on close-outs   |
| TxST      | LBJ Student Center Expansion                             | \$ | 31,200,000  | 8-Close-out              | BOR       | June, 2018                | January, 2020              | Working on close-outs   |
| TxST      | University Event Center Expansion                        | \$ | 62,500,000  | 8-Close-out              | BOR       | September, 2016           | October, 2018              | Working on close-outs   |
| TxST      | Round Rock Campus Services Building                      | \$ | 6,200,000   | 8-Close-out              | BOR       | September, 2020           | May, 2021                  | Working on close-outs   |
| TxST      | Pecan Building (previously University Police Department) | \$ | 9,000,000   | 7-Construction           | BOR       | October, 2020             | November, 2021             | 85% complete with construction                                    |
|           | TOTAL:   | \$ | 613,805,783 |                          |           |                           |                            |   |

#### October 1, 2021

#### TSUS Capital Projects (funding not secured)

| Component | Project Name   | Est. Cost      | Phase      | Authority | Construction Start | Construction Finish | Notes   |
|-----------|--|----------------|------------|-----------|--------------------|---------------------|---|
| LIT       | Workforce Training Center                                      | \$ 50,000,000  | 1-Planning | BOR       | TBD                | TBD                 | TRB - 87th Legislative Session                                |
| LSC-O     | Academic Building  | \$ 40,000,000  | 1-Planning | BOR       | TBD                | TBD                 | TRB - 87th Legislative Session                                |
| LSC-PA    | Allied Health and Sciences Building                            | \$ 55,000,000  | 1-Planning | BOR       | TBD                | TBD                 | TRB - 87th Legislative Session                                |
| LU        | Mary & John Gray Library Renovation/Digital Learning Center    | \$ 75,000,000  | 1-Planning | BOR       | TBD                | TBD                 | TRB - 87th Legislative Session                                |
| SHSU      | Innovation Plaza - Hotel/Conference and Training Center        | \$ 30,000,000  | 1-Planning | BOR       | TBD                | TBD                 | New P3 planning ongoing                                       |
| SHSU      | Active Learning Center   | \$ 60,000,000  | 1-Planning | BOR       | TBD                | TBD                 | TRB - 87th Legislative Session                                |
| SHSU      | College of Medicine Parking Structure                          | \$ 15,000,000  | 1-Planning | BOR       | TBD                | TBD                 | Project contingent on Allied Health Sciences Building funding |
| SHSU      | Allied Health Sciences Building                                | \$ 70,000,000  | 1-Planning | BOR       | TBD                | TBD                 | TRB - 87th Legislative Session                                |
| SRSU      | Fine Arts Facility Expansion                                   | \$ 35,250,000  | 1-Planning | BOR       | TBD                | TBD                 | TRB - 87th Legislative Session                                |
| SRSU      | Academic Building  | \$ 44,235,000  | 1-Planning | BOR       | TBD                | TBD                 | TRB - 87th Legislative Session                                |
| TSUS      | Field Research Station   | \$ 15,000,000  | 1-Planning | BOR       | TBD                | TBD                 | TRB - 87th Legislative Session                                |
| TxST      | STEM Academic Building (Hilltop Academic Building)             | \$ 157,000,000 | 1-Planning | BOR       | TBD                | TBD                 | TRB - 87th Legislative Session                                |
| TxST      | Music Building   | \$ 90,000,000  | 1-Planning | BOR       | TBD                | TBD                 | Capital Campaign In Progress                                  |
| TxST      | Esperanza Hall (formerly Round Rock Health Professions Bld. 2) | \$ 88,000,000  | 1-Planning | BOR       | TBD                | TBD                 | TRB - 87th Legislative Session                                |
|           | TOTAL:   | \$ 824,485,000 |            |           |                    |                     |   |

## **Detailed Breakdown\***

| Project Phase                    | Number of Projects | Total Project Value | Percent of Total |
|----------------------------------|--------------------|---------------------|------------------|
| Planning/Programming/Procurement | 5                  | \$<br>26,717,500    | 4.35%            |
| Design                           | 10                 | \$<br>147,604,024   | 24.05%           |
| Construction**                   | 21                 | \$<br>158,563,811   | 25.83%           |
| Post-substantial completion***   | 17                 | \$<br>280,920,448   | 45.77%           |
| TOTAL:                           | 53                 | \$<br>613,805,783   | 100%             |

\* Includes projects approved for delegation to the Components by the Chancellor and Projects over \$1M under President's Authority

\*\* See chart below for detail

\*\*\* Includes projects in close-out

## **Projects in Construction**

| Calendar Year   | Number of Projects | Total Project \ | /alue      | Percent of Total |
|-----------------|--------------------|-----------------|------------|------------------|
| Completion 2021 | 6                  | \$ 1            | L7,959,811 | 11.33%           |
| Completion 2022 | 15                 | \$ 14           | 10,604,000 | 88.67%           |
| TOTAL:          | 21                 | \$ 15           | 58,563,811 | 100%             |

#### Lamar Institute of Technology Summary (as of October 1, 2021)

#### I. Project Planning, Programming and Procurement

1) <u>Workforce Training Center</u>

Programmer: Facility Programming and Consulting Est. Cost: \$50,000,000

Pursuant to the updated Master Plan, LIT plans to build a 68,626 square foot Workforce Training Center for both credit and non-credit students. This will be a three-story building with an embedded high-bay instructional space. The first floor will hold the Workforce instructional space including a welcome space and student lounge. The second floor will contain Allied Health with a skills lab and the main testing room for Nursing, Pharmacy Technician, and other programs. The third floor is for simulation and task training with faculty and leadership offices, and an HR suite. This project will be initiated pending authorization of the issuance of Tuition Revenue Bonds.

## II. Design and Construction Document Phase

N/A

## III. Construction Phase

2) <u>Truck Driving Center – Delegated Project</u>

Architect: PBK Architects, Inc.Est. Cost:\$2,229,344Contractor: SpawGlass Construction Corp,Est. Completion:December 2021Percent Complete: 35%St. Completion:December 2021

LIT is renovating the 6,192 gross square foot space existing facility at 1150 Laurel Avenue. This renovation will house two classrooms, a truck driving simulator area with instructor viewing, faculty offices, staff lounge, new restrooms, and a reception and welcome center. Demolition of the east wall and abatement is complete. Waterproofing of the exterior walls continues. Mechanical systems rough-in installation is ongoing, with the HVAC duct work insulation started. Roof repairs are underway. A load analysis and new transformer application have been submitted to Entergy.

#### IV. Completed Projects

#### 3) TA Buildings, 1,4,5 Renovation/Replacement (Student Success Building)

Architect:PBK Architects, Inc.Cost:\$7,417,519Contractor:SETEX Construction Corp.Completion:October 30, 2019Percent Complete:100%Completion:October 30, 2019

The Student Success Building (TA-1) provides space for a one-stop shop for student success including Admissions, Advising/Outreach, Recruiting, Student Government Association, Financial Aid, Student Activities and Career Services, Teaching and Learning Center, Testing Center, Online Learning, and an Adjunct Suite. Also included is a multipurpose room, computer lab, and student gathering spaces. The project included the demolition of the existing TA-1 Building. The Project is in the warranty phase. Project close-out is in progress and being hampered by the inability of the contractor to secure the manufacturer's roof warranty.

## V. Final Reports

N/A

#### Lamar State College-Orange Summary (as of October 1, 2021)

#### I. Project Planning, Programming and Procurement

#### 1) <u>Academic Building</u>

Programmer: Facility Programming and Consulting Est. Cost: \$40,000,000

Programming, completed in late July of 2020, established a cost estimate of \$40 million for a 58,019 square foot Academic Building. The building will replace the existing facility which consists of three repurposed buildings, one of which was a bowling alley. Due to the merging of three separate buildings to create one facility, there are multiple support columns located in the middle of many classrooms causing visual challenges. The new facility will give students access to modern classrooms, labs, and the latest innovations in teaching technology, and will house classrooms, laboratories, faculty offices, the Information Technology Department and Human Resources. The project is on the Capital Improvements Program and will be initiated in 2022 pending authorization of the issuance of Tuition Revenue Bonds.

#### II. Design and Construction Document Phase

N/A

#### III. Construction Phase

2) <u>Gatemouth Plaza (previously Capital One Building Renovations) – Delegated</u> <u>Project</u>

Architect: LaBiche Architectural Group, Inc.Est. Cost:\$1,800,000Contractor: H.B. Neild, Inc.Est. Completion:October 2021Percent Complete: 99%99%October 2021

Several delayed items have been delivered and are being installed. A punch-list walk-through will be scheduled once all items have been installed.

## IV. Completed Projects

N/A

#### V. Final Reports

N/A

#### Lamar State College-Port Arthur Summary (as of October 1, 2021)

#### I. Project Planning, Programming and Procurement

#### 1) Allied Health and Sciences Building

Programmer: Facility Programming and Consulting Est. Cost: \$55,000,000

The new Allied Health and Science Building will contain right-sized, modern instructional skills labs and simulation spaces for the Allied Health Department, a suite of state-of-the-art science labs and classrooms spaces, and a Business Services suite for campus-wide services. The new building will be located adjacent to the existing Allied Health Building on Proctor Street. As currently programmed the building is proposed to be 47,000 assignable square feet which translates to approximately 76,000 gross square feet. Currently housed within two existing facilities three blocks apart, the Allied Health Building, Allied Health Annex, and the Allied Health Department lack high quality instructional skills labs. Notably underserved nursing skills spaces currently teach five times the student capacity suggested by the The Higher Education Coordinating Board guidelines. The project is on the Capital Improvements Program and will be initiated in 2022 pending authorization of the issuance of Tuition Revenue Bonds.

## II. Design and Construction Document Phase

#### 2) <u>Commercial Driver Education and Examination Center</u>

Architect: PDG Architects Contractor: TBD Phase: Design Development Est. Cost: \$4,919,000 Est. Completion: TBD

Lamar State College-Port Arthur received a grant from the Economic Development Administration of the U.S. Department of Commerce to create a Commercial Driver Education and Examination Center on 26.69 acres donated by the Jefferson County Commissioners Court. Port Arthur is rapidly becoming the Liquid Natural Gas (LNG) export capital of the United States. Golden Pass LNG and Sempra Energy are adding liquefaction and export capabilities in the area with a combined construction cost of \$20 Billion. These projects require a projected workforce of over 13,000 craftsmen, and more than 1,600 CDL operators. The project includes a State Examination Center to support the timely flow of commercial drivers licensing as the Texas Department of Public Safety currently has a backlog for skills examination.

#### III. Construction Phase

#### 3) Industrial Training Center Renovation

Architect: PDG Architects Contractor: H.B. Neild, Inc. Percent Complete: 50% Est. Cost: \$6,000,000 Est. Completion: April 2022

The Economic Development Administration of the United States Department of Commerce awarded \$4.8 million dollars to LSCPA for building renovation and addition. The Industrial Training Center is designated to meet the growing needs for industrial craftsmen in Port Arthur, Texas. The training center will be located in the existing Armory Building, which is currently inactive. Built in 1928, it was previously used for welding courses. Interior framing in the existing building is complete. Structural Steel on the Pre-Engineered Metal Building is 10% complete

#### IV. Completed Projects

#### 4) <u>Ruby Fuller Building Renovation</u>

Architect: Sigma EngineersEst. Cost:\$7,142,325Contractor: O'Donnell/Snider ConstructionCompletion:June 30, 2021Percent Complete: 100%Completion:State 100%

The Ruby Fuller Building Renovation project achieved substantial completion on June 30,2021, with minor punch list items remaining. The project closeout is underway.

## V. Final Reports

N/A

#### Lamar University Summary (as of October 1, 2021)

#### I. Project Planning, Programming and Procurement

1) <u>Cardinal Village Roof Replacement 2022 – Project performed under President's</u> <u>Authority</u>

Programmer: N/A

Est. Cost: \$1,167,500

Replacement of the Gentry Hall roof was completed in 2020. The next priorities are the replacement of roofs at Combs Hall and Morris Hall. The project scope is to replace shingles on all roofed structures at these two residence halls, as well as, demolition of the rear cupola at Combs Hall and replacement with a hipped roof to correct long-term structural beam problems.

2) <u>Biology Lab Renovation – Project performed under President's Authority</u>

Programmer: N/A

Est. Cost: \$2,000,000

Lamar has begun the process of decommissioning the Hayes Biology Building, built in 1968. Most of the Biology lab classes have relocated to the new Science and Technology building. Planning efforts are underway to move Biology faculty to the Tom Maes Building for better proximity to their instructional labs. Several faculty continue to maintain lab space in Hayes for non-sponsored research. After initial evaluation, LU will convert existing underutilized space in the Chemistry Building to accommodate the Biology research needs. A very high-level assessment has been performed by an MEP engineer and includes several options that are currently being considered. The design fee proposal has been received and a contract will be issued in October.

3) <u>Campbell Hall Building 28 Repair & Renovation – Project performed under</u> <u>President's Authority</u>

Programmer: N/A

Est. Cost: \$1,550,000

During the summer 2018 flooring replacement project at Campbell Hall, significant structural damage from water infiltration was discovered in Building 28. At that time, a decision was made to shutter the entire building and start a new project to repair mold and water damage and then replace interior finishes. The design was completed, and the project was bid twice but came in over budget both times. Consequently, the project was put on hold in early 2020. The project is now ready to resume with an increased budget. The original scope entailed the replacement and upgrade of interior flooring, replacement of mold-damaged siding, interior drywall, and structural members. Additional scope will include upgrading of all interior lighting as well as exterior corridor lighting.

#### 4) Mary & John Gray Library Renovation/Digital Learning Center

Programmer: TBD

Est. Cost: \$75,000,000

The proposed renovation focuses on replacing aged systems and upgrading the facility to meet current codes, including Texas Accessibility Standards, as well as renovation of all eight floors. An assessment of existing conditions is complete. LU has evaluated the report's findings and developed an initial budget. A programming firm will be engaged in 2021 to program space changes in the library, confirm the budget, and help LU develop an implementation plan to prioritize and phase the work to maintain business operations. Previously envisioned as a stand-alone building, the need for a new Digital Learning Center has not diminished. Further consideration resulted in a desire to co-locate a new Center in the library for functional efficiency and compatibility with existing programs. LU's Center for Distance Education is currently housed in several buildings, none of which is functionally suited to the expanding needs of online course/program design, development, delivery, enrollment management, and marketing. Growth trajectories in online enrollment, faculty, staff, program development, public-private partnerships, and supportive technologies all point to the need for the project. An appropriations request for a Tuition Revenue Bond for the combined project was submitted to the 87<sup>th</sup> legislature. Although a summary program for a new Digital Learning facility was completed in 2019, it will be revised along with complete programming for the Library renovation and will commence when the TRB is approved.

## II. Design and Construction Document Phase

5) <u>Mechanical System Upgrades – Project performed under President's Authority</u>

Engineer: AEI Design Stage: Construction Documents Est. Cost: \$2,000,500

Campus building mechanical equipment is aging, and in some cases failing due to deterioration. LU Facilities Management has identified priorities for equipment replacement. This project entails replacing 22 air handling units and related fan coils or heating coils in five buildings. The engineer performed an onsite assessment of existing conditions in July and has issued final construction documents. A Request for Proposals is being prepared and is expected to be advertised in early October. With ongoing volatility in the marketplace, the project will be advertised to include add alternates.

6) <u>SBS Building Envelope Repair– Project performed under President's Authority</u>

Architect: PGAL Design Stage: Design Development

Est. Cost: \$3,000,000

The Social and Behavioral Sciences (SBS) building was constructed in 1958. The building was envisioned in early LU Master Plans and is an exemplary example of mid-century modernism, along with its sister facility, the Geology Building. Over time, components of each building's exterior materials have deteriorated

significantly and will continue to do so unless addressed. Although most of the windows were replaced in the early 2000's, both buildings continue to experience water infiltration after rain events. The problems were exacerbated by Hurricanes Harvey and Imelda. A building envelope specialist conducted an assessment in 2019 and their report concluded that the best option is to remove all face brick, create a cavity wall with new waterproofing, and replace all windows and flashing. Due to limited funding, Lamar chose to complete the Geology Building first and work is nearing conclusion on that project. The project has been reviewed by the Texas Historical Commission. The project scope will be very similar to the Geology project but will also include correction of drainage and grading issues around the SBS. Design development is underway.

#### III. Construction Phase

7) Mary & John Gray Library Sprinkler System

| Architect: PGAL                      | Est. Cost:       | \$6,500,000 |
|--------------------------------------|------------------|-------------|
| Contractor: SETEX Construction Corp. | Est. Completion: | April 2022  |
| Percent Complete: 40%                | -                | -           |

The Mary and John Gray Library, built in 1976, retains most of its original major building systems that are past the end of their useful life. The building is eight stories, houses significant collections and student services, and does not have a fire sprinkler system. Due to the extended timeframe necessary to obtain funding for the larger project entailing full building upgrades and construction of a Digital Learning Center, LU is moving forward with installation of a sprinkler system in the Library. In addition to providing a sprinkler system throughout the Library, the project will entail upgrades to the primary electrical systems and some amount of ceiling replacement. A new generator will also be installed. The 8<sup>th</sup> floor overhead sprinkler line installation is complete and the majority of floors 6 and 7 are also complete. Floor 2 will be complete in mid-October and the 3<sup>rd</sup> floor installation will start immediately thereafter. Upgrades to the freight elevator should be complete in October. Underground utilities at the service yard are nearing completion and the service yard wall foundation and grade beam is complete. The project remains on schedule.

## 8) Roof Replacements 2020 – Project performed under President's Authority

Architect: Wiss, Janney, Elstner Associates, Inc. Est.Cost: \$1,500,000 Contractor: Gutier, LLC Est.Completion: February 2022 Percent Complete: 35%

LU Facilities has identified Archer Physics, Otho Plummer and the Carl Parker buildings as the next highest priorities for roof replacements. The contract has been executed. The new roof membrane on Archer is complete but there have been delays in getting the metal coping installed due to material shortages. Limited work has been completed on the Carl Parker building, but the overall project has been significantly impacted by roofing material shortages and fabrication delays. If the current estimated ship times hold, the project should be complete in February 2022.

## IV. Completed Projects

9) <u>Geology Building Envelope Repair – Project performed under President's Authority</u>

Architect:PGALEst. Cost:\$2,300,000Contractor:SETEX Construction Corp.Completion:July 2021Percent Complete:100%July 2021July 2021

The Geology building was constructed in 1958. The building was envisioned in early LU Master Plans and is an exemplary example of mid-century modernism, along with its sister facility, the current Social & Behavioral Sciences Building. Over time, components of each building's exterior materials had deteriorated significantly. Although most of the windows were replaced in the early 2000's, both buildings continued to experience water infiltration after rain events. The problems were exacerbated by Hurricanes Harvey and Imelda. A building envelope specialist conducted an assessment in 2019 and their report concluded that the best option was to remove all face brick, create a cavity wall with new waterproofing, and replace all windows and flashing. The project was reviewed by the Texas Historical Commission. Substantial Completion was achieved on July 15, 2021, and the building was re-occupied shortly thereafter. The project is in the close-out phase.

10) <u>Welcome Center and South Campus Entrance</u>

| Architect: Huitt-Zollars | Est. Cost:  | \$4,200,000   |
|--------------------------|-------------|---------------|
| Contractor: CMOST        | Completion: | February 2021 |
| Percent Complete: 100%   |             |               |

The former Human Resources building at the corner of Rolfe Christopher Drive and Jim Gilligan Way was demolished to make way for the new campus Welcome Center. The Welcome Center is intended to be the first stop on campus for prospective students, family members, alumni, and other visitors. Along with providing information about the campus, LU history, academic programs, athletics and student activities, the Center will be the starting point for campus tours and housing tours. The Grand Opening was held on March 25. The Center is occupied and receiving guests. The TDLR accessibility inspection has occurred, and all cited items have been corrected. Final testing and balancing of the HVAC system is complete. The final inspection occurred on September 27, 2021, and a few minor items were noted as needing correction. As soon as the final commissioning report is issued, LEED certification can be finalized. The project remains in close-out until all issues are resolved.

V. Final Reports

N/A

#### Sam Houston State University Summary (as of October 1, 2021)

#### I. Project Planning, Programming and Procurement

1) Active Learning Center

Programmer: TBD

Est. Cost: \$60,000,000

Approval of this project will allow the University to construct and equip a new 80,000 gross square foot facility to more adequately support active learning, provide much needed multi-modal research space, as well as remodel an existing building to locate highly effective co-dependent student success activities. The project will provide modern activated teaching spaces, multi-mode research space for rapidly expanding programs and remodeled space for Sam Center, Career Services, Enrollment Management, and associated student success activities. This project was added to the Capital Improvements Program in August 2020 and the project will be initiated in FY 2022 pending authorization of the issuance of Tuition Revenue Bonds.

## 2) <u>Allied Health Sciences Building</u>

Programmer: Facilities Programming & Consulting

Est. Cost: \$70,000,000

Programmatic investment in allied health fields of study will continue to accelerate for the University. The Nursing and Health Promotions programs, which are already at capacity, will need to expand to meet growing demand for training in these fields. Additional programs include Master of Occupational Therapy, Sports Medicine, expansion of Kinesiology, Physician Assistant, and Master of Public Health. These and other health related programs will require additional teaching, laboratory, research, and professional office space. This project is on the Capital Improvements Program and will be initiated in FY 2022 pending authorization of the issuance of Tuition Revenue Bonds.

## 3) <u>College of Medicine Parking Structure</u>

Programmer: TBD

Est. Cost: \$15,000,000

Although it is not a Tuition Revenue Bond (TRB) request, this project is dependent on approval of the University's TRB request for the School of Allied Health, as construction of a parking structure is necessary to create space for that project within an existing surface parking lot at the University's Conroe campus. It is anticipated that this 180,000 gross square foot parking structure will provide approximately 550 parking spaces. This project was added to the Capital Improvements Program in August 2020 and the project will be initiated in FY 2022 pending approval of the Allied Health Sciences Building project.

## 4) <u>Gibbs Ranch Equestrian Facility and Agriculture Labs (Phase 2)</u>

Programmer: Priefert Complex Designs, LLC Est. Cost: \$5,000,000

Phase 2 of the New Equestrian Facility and Agriculture Labs will consist of a Meat Sciences and Food Technology building, an Equine Science facility and an equipment shed. The estimated total project cost will be funded with gifts. Design is anticipated to commence in Fiscal Year 2022.

#### 5) Innovation Plaza – Hotel/Conference and Training Center

Programmer: N/A

Est. Cost: \$30,000,000

SHSU terminated its negotiations with Tullis Development, LLC, and is now working with a real estate development consultant to re-evaluate the Public Private Partnership (P3) concept in preparation of a possible future solicitation.

#### II. Design and Construction Document Phase

#### 6) <u>Gibbs Ranch Equestrian Facility and Agriculture Labs (Phase 1)</u>

Architect: Priefert Complex Designs, LLCEst. Cost:\$15,000,000Contractor: TBDEst. Completion:March 24, 2023Design Stage: Schematic DesignStage:Schematic Design

The new equestrian facility and agriculture labs will be located at the Universityowned Gibbs Ranch property. Phase 1 consists of all sitework and site utilities to support both phases of the project, a Learning Center, the Plant Sciences facility with a head house and three greenhouses, a Multi-purpose Agricultural Center (arena) with attached Rodeo Team Stall Barn, parking areas, landscaping, and support facilities. The estimated total project cost will be funded by TSUS Bonds and gifts. Priefert Complex Designs, LLC began Schematic Design in August 2021 and procurement of the Construction Manager-at-Risk is underway. Design Development Documents will be submitted for approval at the February 2022 Board Meeting.

#### 7) <u>Recreational Sports Renovation and Expansion</u>

| Architect: Stantec Architecture, Inc.  | Est. Cost:       | \$9,500,000   |
|--|------------------|---------------|
| Contractor: Kitchell Contractors, Inc. | Est. Completion: | July 14, 2023 |
| Design Stage: Design Development       |                  |               |

This project will address the University's current shortage of indoor recreational sports facilities. It will repurpose a portion of the existing Health and Kinesiology Center and renovate the existing Recreational Sports building to improve current spaces and create new fitness, personal training, multipurpose and staff support areas. An addition will house a new basketball court for intramural competition. Schematic Design began in June 2021 and Design Development Documents will be submitted for approval at the November 2021 Board Meeting.

8) <u>Tennis Complex, Phase 1 – Project performed under President's Authority</u>

Architect:PBK SportsEst. Cost:\$3,584,524Contractor:TBDEst. Completion:August 2, 2022Design Stage:Construction DocumentsEst. Completion:August 2, 2022

The new Tennis Complex will be constructed on property adjacent to the main campus and host the University's tennis program. Relocation of tennis facilities will free-up land closer to the center of main campus for academic use. In order to host future NCAA championship competitions, the project's master plan calls for six outdoor and two indoor tennis courts, locker room facilities and paved parking areas to be constructed in three phases. This initial phase has been expanded to include the outdoor tennis courts, a locker room/restroom building, paved parking, and infrastructure to support future phases. The 100% Construction Documents issued in June 2021 have been revised to incorporate cost-saving measures and the project will be re-bid in October 2021.

#### III. Construction Phase

9) <u>East Central Plant Automation Upgrades – Project performed under President's</u> <u>Authority</u>

Architect:Energy Engineering Assoc.Est. Cost:\$1,387,000Contractor:R.E.C. IndustriesEst. Completion:February 25, 2022Percent Complete:40%

Except for equipment installed as part of the East Plant Expansion project, the University's East Central Plant is not under automatic control. Chillers, pumps, and valves must all be manually manipulated by technicians to compensate for variations in campus chilled water demand. This results in operational and energy use inefficiencies. This project will replace existing chilled water pumps and valves, install automatic digital controls, and reconfigure the plant's chilled water header to allow for efficient, fully automated operation of the plant. The Notice to Proceed was issued and construction commenced on April 1, 2021.

10) <u>Electrical Distribution Upgrades – Project performed under President's Authority</u>

| Architect: Dabhi Engineering Associates  | Est. Cost:       | \$1,358,000   |
|--|------------------|---------------|
| Contractor: C.F. McDonald Electric, Inc. | Est. Completion: | April 2, 2022 |
| Percent Complete: 60%                    |                  |               |

This project completes the University's campus-wide electrical system improvements by replacing all remaining University-owned 4,160-volt electrical distribution with new 13.2 kilovolt components. The resulting system will be more reliable and efficient.

#### 11) Holleman Field Artificial Turf – Project performed under President's Authority

Architect: Jose I. Guerra, Inc. Est. Cost: \$2,258,000 Contractor: Crockett Construction / FieldTurf Est. Completion: January 28, 2022 Percent Complete: 44%

The growth of the University's intramural athletics programs has put pressure on existing recreational sports venues. Heavy use of Holleman Field has made it difficult to maintain the baseball/softball field's natural turf. The project will replace the field's existing turf with artificial turf and improve site drainage and perimeter fencing. Crockett Construction will complete site drainage work in October 2021 allowing FieldTurf to begin preparatory work for turf replacement in November. Work will be complete in time to use the field during the Spring 2022 Semester.

#### 12) <u>Natural Science and Art Research Center Art Gallery Renovation – Project</u> performed under President's Authority

Architect:PBK Architects, Inc.Est. Cost:\$1,410,000Contractor:J.T. Vaughn Construction, LLCEst. Completion:October 29, 2021Percent Complete:55%

The University purchased and renovated the majority of the old Huntsville High School building in 2018. The original auditorium and gymnasium areas could not be renovated at the time because they were being leased to a local artist for use as a private art gallery. This project converts the gymnasium area into a studio suite for University art students. Mechanical and electrical upgrades and building envelope repairs are included in the project's scope.

#### 13) <u>New Parking Structure (Avenue I)</u>

| Design-Build Contractor:      |                  |              |
|-------------------------------|------------------|--------------|
| J.T. Vaughn Construction, LLC | Est. Cost:       | \$12,000,000 |
| Percent Complete: 45%         | Est. Completion: | May 6, 2022  |

This 547-car parking structure will be located between the existing Sam Houston Parking Garage and future North Residence Hall and will provide much needed parking for residence halls on the north side of the main campus. Foundations are complete and precast concrete erection began in late September 2021.

#### 14) <u>North Residence Hall</u>

Design-Build Contractor: DPR ConstructionEst. Cost:\$62,200,000Percent Complete: 35%Est. Completion:July 31, 2022

The North Residence Hall project will provide a net increase of 361 beds, including seven studio apartments, needed on the north side of the main campus per the 2012 Master Plan Update. DPR Construction is the selected Design-Build Contractor with EYP, Inc., as the architect of record. The project is fast-tracked and utilizes prefabricated structural framing and prefabricated bathroom units to expedite construction. Installation of the concrete podium is nearing completion and erection of prefabricated structural wall panels begins the first week of

October. Although the estimated completion date has been adjusted to account for COVID-19-related material delivery delays, the project will be complete for occupancy in Fall 2022 as originally planned.

#### IV. Completed Projects

#### 15) <u>Art Complex and Associated Infrastructure</u>

| Architect: Kirksey / Gund Partnership  | Est. Cost:  | \$37,000,000    |
|--|-------------|-----------------|
| Contractor: Manhattan Construction Co. | Completion: | October 4, 2019 |

Relocating the Arts Complex to the eastern side of the campus created a strong arts program and accommodates future growth. This 71,000 gross square foot building provides studios and instructional space, academic support through galleries, multipurpose rooms, and faculty offices. The project suffered some construction delays, and the building interior was completed on August 12, 2019, facilitating occupancy for the start of the Fall 2019 semester. Financial closeout of the project is pending the results of an audit of the Construction Manager-at-Risk's costs.

#### 16) Lee Drain Building Level 1 Renovation – Delegated Project

| Architect: PBK Architects    | Est. Cost:  | \$5,500,000   |
|------------------------------|-------------|---------------|
| Contractor: DPR Construction | Completion: | June 28, 2021 |

This project is related to the Recreational Sports Renovation and Expansion project. For recreational sports to expand, academic programs within the existing Health and Kinesiology Center had to relocate. Vacated in the summer of 2018, the Lee Drain Building Level 1 became an ideal location for these academic programs and this project repurposed Level 1 for use by the University's Physical Education and Kinesiology programs. Buildout of lab space shared by the College of Health Sciences, the College of Science & Engineering Technology and Research and Sponsored Programs was also included in the project. Financial closeout of the project is anticipated in October 2021.

#### 17) <u>Newton Gresham Library Renovation</u>

| Architect: Shepley Bulfinch            | Est. Cost:  | \$15,791,000       |
|--|-------------|--------------------|
| Contractor: Kitchell Contractors, Inc. | Completion: | September 22, 2021 |

The key programmatic goal for this project was the consolidation and integration of the University's Academic Success Center into the Newton Gresham Library building. Focused on the first and second levels of the building, this 70,000 gross square foot renovation also included new and upgraded library staff and patron spaces, an updated Starbucks store and improvements to the building's west façade and main entry sequence. Substantial completion of the original project scope was achieved on January 22, 2021. Post-completion exterior façade improvements, ADA upgrades to restrooms on levels 3 and 4, and window coverings are complete.

#### 18) <u>Ron Mafrige Field House Renovation</u>

Architect:PBK SportsEst. Cost:\$15,618,000Contractor:White Construction CompanyCompletion:September 17, 2021

The Ron Mafrige Field House houses many University athletics offices as well as locker rooms for various sports. The facility was originally completed and occupied in 1986 and serves as the main recruiting center for the University's athletics program. The building's infrastructure had exceeded its useful life and required replacement. Spatial repurposing for the growing athletics programs and the addition of a visitor's locker room were addressed as part of this project. Renovation of the building interior and move-in of athletic teams were completed prior to the Bearkats' first home football game. The University will install a small metal equipment storage building at Bowers Stadium concurrent with project closeout.

#### V. Final Reports

#### 19) <u>College of Osteopathic Medicine</u>

Architect: Page Southerland PageCost:\$64,839,087Contractor: J.T. Vaughn Construction, LLCCompletion:February 3, 2020

This 107,000 gross square foot building was constructed at a satellite campus in Conroe, Texas, on the former site of Camp Strake Boy Scout Camp. The facility houses academic, research and administration activities for the College as well as a Gross Anatomy Lab, learning communities and large teaching/gathering spaces. Substantial completion was achieved on February 3, 2020, over four months ahead of schedule. Public artwork installation is complete and the final report will be submitted at the November 2021 Board Meeting.

#### Sul Ross State University Summary (as of October 1, 2021)

#### I. Project Planning, Programming and Procurement

1) <u>Academic Building</u>

Programmer: TBD

Est. Cost: \$44,235,000

A proposed academic building will establish pre-engineering, pre-law, and nursing education to serve a nine-county area. The new state-of-the-art facility includes classrooms, laboratories, specialized equipment, and a replicated hospital setting. In conjunction with the ongoing Campus Master Plan effort, the Middle Rio Grande Campuses will be engaged to consider if one large building or two would better serve the needs of the University and identify viable locations for the building. This project will be initiated in 2021, pending authorization of the issuance of Tuition Revenue Bonds by the 87<sup>th</sup> Legislature.

2) <u>Fine Arts Facility Expansion</u>

Programmer: TBD

Est. Cost: \$35,250,000

The expansion of the Fine Arts Facility is part of the campus master plan and will address inadequate existing facilities. The current performance stage is too small and does not have dressing facilities, nor is a suitable venue for performances. Expansion will provide a more useable facility that will help to enhance theatre productions and performance, providing a setting that is up-to-date and more accessible to the public. New state-of-the-art facilities will help satisfy existing needs, enhance student recruitment, and provide economic and cultural development in the region. This project will be initiated in 2021, pending authorization of the issuance of Tuition Revenue Bonds by the 87<sup>th</sup> Legislature.

## II. Design and Construction Document Phase

N/A

## III. Construction Phase

3) <u>Museum of the Big Bend Annex</u>

Architect: Page, Southerland, PageEst. Cost:\$10,500,000Contractor: Spartan Construction of Texas, Inc.Est Completion:Nov.2022Percent Complete: 5%S%S%S%

The annex will be located on the main campus directly behind the current museum and includes space for three exhibit areas to feature the Yana and Marty Davis Map Collection, Tom Lea Regional Southwestern Art, and an Archaeology Gallery that will feature the Livermore Cache in collaboration with findings from the Center for Big Bend Studies. Also included in the annex will be additional secure collection storage and facilities to expand the adult and children's educational programs. Site excavation started and footings are being prepared. Existing unforeseen chilled water lines were discovered which are in conflict with the foundations. A plan to reroute the lines has been prepared and replacement pipes have been ordered. The project schedule has been adversely affected by this unforeseen condition and the lead time to order the pipes. Some electrical lines many also need to be relocated pending further discussions with the power company.

#### 4) Campus Access (Phase II) – Delegated Project

Architect:Line and SpaceEst. Cost:\$2,101,000Contractor:Spartan Construction of Texas, Inc.Est. Completion: January 2022Percent Complete:75%

The project is being developed in conjunction with Campus Access Phase III. As envisioned in the 2011 Master Plan, the Campus Access Project will be completed in three phases. The Campus Access II project addresses a walkway and seating area north of the Fine Arts Building to complete the pathway from Phase I; a centennial plaza gathering space in front of the Morelock Academic Building; enhancements to the circular drive-in front of the Briscoe Administration Building; and landscaping improvements in front of the Francois Fine Arts Building. Work continues to progress with the Orientation Pavilion frame erected, trees planted in the parking lot islands, and the walking path in front of the campus prepared for concrete work. Additional landscaping has been placed at the turnaround and in front of the university, and irrigation lines are in place. New light poles are on site and the parking lot will be micro-surfaced by the end of October. Owner initiated change orders involving the front of the Briscoe Administration building, as well as the mall area and fountain area, are being reviewed to determine if they are feasible and within budget.

#### 5) <u>Campus Access (Phase III) – Delegated Project</u>

Architect:Line and SpaceEst. Cost:\$2,500,000Contractor:Spartan Construction of Texas, Inc.Est. Completion:January 2022Percent Complete:75%

The project is being developed in conjunction with Campus Access Phase II. As envisioned in the 2011 Master Plan, the Campus Access Project will be completed in three phases. The Campus Access III project will enhance connectivity from the southeast end of campus to the main campus utilizing landscaping, pedestrian paths/walkways, way finding, student gathering sites, and a walking/jogging trail. Work continues to progress with the Orientation Pavilion frame erected, trees planted in the parking lot islands, and the walking path in front of the campus prepared for concrete work. Additional landscaping has been placed at the turnaround and in front of the university, and irrigation lines are in place. New light poles are on site and the parking lot will be micro-surfaced by the end of October. Owner initiated change orders involving the front of the Briscoe Administration building, as well as the mall area and fountain area, are being reviewed to determine if they are feasible and within budget.

## IV. Completed Projects

N/A

## V. Final Reports

N/A

## The Texas State University System Summary (as of October 1, 2021)

## I. Project Planning & Programming

1) Field Research Station

Programmer: N/A

Est. Cost: \$15,000,000

The Texas State University System (TSUS) acquired Christmas Mountains, located in Brewster County, in 2010 from the Texas General Land Office. Christmas Mountains serves as a 9,600-acre field laboratory for students and faculty conducting research, educational outreach, and networking. Opportunities are limited on the magnificent location due to inadequate infrastructure. To further the use of this property, TSUS seeks to build an approximate 7,000 square foot Field Research Station that will include classroom and gathering space, research space, overnight accommodations, and storage. Additionally, the Christmas Mountains is home to Ament Lake Dam, constructed in 1911, and in need of extensive repair to prevent any breach. The project is on the Capital Improvements Program and will be initiated in 2021 pending authorization of the issuance of Tuition Revenue Bonds.

## II. Design and Construction Document Phase

N/A

III. Construction Phase

N/A

## IV. Completed Projects

N/A

## V. Final Reports

N/A

Texas State University Summary (as of October 1, 2021)

## I. Project Planning, Programming and Procurement

1) <u>Bobcat Stadium South End Zone Addition</u>

Feasibility Study: Pfluger Architects, Inc. Est. Cost: \$17,000,000

The feasibility study for the Bobcat Stadium South End Zone Addition was completed in 2020, but is being adjusted to provide more classrooms in the existing building, relocating the performance center to the end zone, connecting the west and east concourse level balcony, and creating alumni/support pavilion and deck within the existing building. New locker rooms and meeting areas will also be provided in the existing building.

# 2) Esperanza Hall (formerly Round Rock Health Professions Building 2)

Programmer: Facility Programming and Consulting Est. Cost: \$88,000,000

The program for Esperanza Hall is complete. This will be the fourth academic building on the Round Rock Campus and includes classrooms, labs, and offices to support four departments in the College of Health Professions, the Advising Center, and the Dean's Office. The program document guided Texas State University in preparing the Tuition Revenue Bond funding request from the 87<sup>th</sup> Texas Legislature. This project is on the Capital Improvements Program and will be initiated in 2022, pending funding.

# 3) Music Building

Programmer: Facility Programming and Consulting Est. Cost: \$90,000,000

Programming has been completed for a new Music Building to be constructed near the Performing Arts Center and the Theater Center in order to address the pressing needs of the School of Music. The new building will include classrooms, offices, and rehearsal spaces. A draft program was prepared in 2010, and updated in June 2019, which resulted in a project size of 110,128 gross square feet. The program and concept renderings will be used for fund raising purposes as the project is to be funded largely through philanthropic means as well as The Texas State University System Revenue Bonds.

# 4) <u>STEM Academic Building</u>

Programmer: Facility Programming and Consulting Est. Cost: \$157,000,000

The College of Science and Engineering is the largest college at Texas State University, in terms of enrollment, and needs additional space to continue to grow. The proposed 200,000 gross square foot Science, Technology, Engineering, and Math (STEM) building will be located on the San Marcos Campus. It is currently proposed to house the departments of Mathematics, Computer Science, and Criminal Justice, and will provide teaching space for several other academic disciplines. This project is on the Capital Improvement Program and will be initiated in 2022 pending Tuition Revenue Bond funding request from the 87<sup>th</sup> Texas Legislature.

## II. Design and Construction Document Phase

#### 5) <u>Campus Potable Water System Upgrades - Delegated Project</u>

Engineer:Kimley-HornEst. Cost:\$6,000,000Contractor:Vaughn ConstructionEst. Completion:January 2023Design Stage:Construction DocumentsEst. Completion:January 2023

This project involves the cleaning of the interior and exterior of the existing elevated water tower at West Campus, making repairs as required, and re-painting the tower. Construction documents are being finalized, and comments are being addressed with the City of San Marcos. The project will be completed in three phases; a water line extension, the Jackson Hall pump site, and the elevated tower rehabilitation.

## 6) <u>Evans Auditorium Renovation - Delegated Project</u>

Engineer:Chesney MoralesEst. Cost:\$3,000,000Contractor:TBDEst. Completion:August 2022Design Stage:Design DevelopmentEst. Completion:August 2022

This project improves the seating, sightlines, acoustics, and accessibility in the existing auditorium, which will enhance the experience for performances, concerts, and lectures in the space. The Architect selection is complete, and design is underway.

#### 7) <u>Hilltop Housing Complex</u>

Architect:BGK ArchitectsEst. Cost:\$96,700,000Contractor:J.T. Vaughn Construction, LLCEst. Completion:TBDDesign Stage:Construction DocumentsTBD

This project will include the construction of two, seven-story student housing structures, accommodating 1006 beds, comprising 241,000 gross square feet. Construction documents are complete. The construction phase is delayed until student enrollment rebounds after the COVID-19 pandemic.

8) <u>Nueces Building Renovation (previously Testing Center Relocation) – Project</u> performed under President's Authority

Architect:PBK ArchitectsEst. Cost:\$3,900,000Contractor:TBDEst. Completion:March 2023Design Stage:Schematic DesignSchematic DesignSchematic Design

This project will renovate the space vacated by the University Police Department when they move into their new building. It will convert the space into a new 13,800 square foot Testing Center that is currently housed in Commons Hall.

#### III. Construction Phase

9) <u>ALERRT Center Office & Parking - Delegated Project</u>

| Architect: Kimley-Horn           | Est. Cost:       | \$1,900,000 |
|----------------------------------|------------------|-------------|
| Contractor: Sullivan Contracting | Est. Completion: | TBD         |
| Percent Complete: 0%             |                  |             |

The base scope of the project includes constructing parking for approximately 40 cars and an access road to the site from the main entryway of the compound. Infrastructure will support modular office space, meetings rooms, a break room, and bathrooms for approximately 32 staff. Construction start has been delayed until final determination of property owner to authorize easement rights across property.

#### 10) Anthropology Lab Office Building- Delegated Project

| Architect: Fisher-Heck         | Est. Cost:       | \$1,900,000  |
|--------------------------------|------------------|--------------|
| Contractor: Noble Construction | Est. Completion: | October 2021 |
| Percent Complete: 95%          |                  |              |

This project includes a new building of approximately 3,775 square feet and will include space for a new teaching area, laboratory space, faculty offices, work area, restrooms, and incoming processing area. The project is nearing completion, pending communication gear installation and fire alarm testing.

#### 11) Bobcat Stadium Seating Anchor Replacement - Delegated Project

Engineer:Datum EngineeringEst. Cost:\$2,200,000Contractor:J. T. Vaughn Construction, LLCEst. Completion:May 2022Percent Complete:1%

This project involves the replacement of bench seat anchors in the football stadium due to galvanic corrosion and wear. Vaughn Construction was awarded construction contract in May 2021. They are ordering long lead time materials. Work will not begin until the current football season is complete in November 2021.

#### 12) <u>Live Oak Hall (previously Film and Television Studios)</u>

Architect: The Lawrence Group ArchitectsEst. Cost:\$10,000,000Contractor: J.T. Vaughn Construction, LLCEst. CompletionAugust 2022Percent Complete: 18%

This project will provide much needed space for students pursuing a minor in filmography and media studies and provides a net gain in teaching labs that achieve a higher degree of acoustical performance for their specialized course work. The building foundation has been poured and steel erection is preparing to start.

#### 13) Infrastructure Research Laboratory

| Architect: Alamo Architects | Est. Cost:         | \$18,200,000  |
|-----------------------------|--------------------|---------------|
| Contractor: Bartlett Cocke  | Est. Completion:Se | eptember 2022 |
| Percent Complete: 5%        |                    |               |

This project will support the new Bachelor of Science in Civil Engineering degree program in the College of Science and Engineering, providing a state-of-the art research lab that will provide strength and structural testing for concrete beams, materials, and other advanced technologies. Site grading and utility work is underway. Piers are being poured for the basement foundation.

#### 14) <u>Kerbey Lane Café Renovation Project – Project performed under President's</u> <u>Authority</u>

Architect: Ensight Haynes WhaleyEst. Cost:\$1,620,467Contractor: The Fence Lady, Inc.Est. Completion:October 2021Percent Complete:98%October 2021

This project provides much needed upgrades to the former Saltgrass Restaurant location, prior to the move in of Kerbey Lane Café. Improvements include upgrades to the HVAC system, flooring, masonry repairs, and gas line replacement. The project is nearing substantial completion and move-in by Kerbey Lane.

15) <u>Pecan Building (previously University Police Department Building)</u>

| Architect: Atkins North America           | Est. Cost:                     | \$9,000,000 |  |
|---|--------------------------------|-------------|--|
| Contractor: J.T. Vaughn Construction, LLC | Est. Completion: November 2021 |             |  |
| Percent Complete: 85%                     |                                |             |  |

This project consists of a new building of approximately 14,000 gross square feet and will re-locate the University Police Department from its current home to make room for the Academic Testing Center. Interior finishes are nearing completion. Final grading and irrigation installation is underway.

## IV. Completed Projects

#### 16) Campus Wide Lighting Modifications - Delegated Project

Consultant: HubbellCost:\$1,470,000Contractor: Prism ElectricCompletion:March 2021Percent Complete: 100%Completion:March 2021

The Campus Wide Lighting Modifications project reached substantial completion in March 2021. A delegated project close-out report is in process and will be submitted to System Administration.

17) DHRL Hilltop Complex (Utilities)

Architect: BGK ArchitectsCost:\$5,000,000Contractor: J.T. Vaughn Construction, LLCCompletion:March 2020Percent Complete: 100%Completion:March 2020

The Hilltop Complex Utility upgrade project reached substantial completion in March 2020. This project is contractually tied to the Hilltop Housing Complex project and cannot be closed-out until the entire project is completed.

#### 18) <u>JC Kellam HVAC & Controls Replacement – Project performed under President's</u> <u>Authority</u>

Engineer:Energy Engineering AssociatesCost:\$4,200,000Contractor:Texas AirCompletion:May 2021Percent Complete:100%Completion:May 2021

The JC Kellam HVAC & Controls Replacement project reached substantial completion in May 2021.

#### 19) <u>LBJ Student Center Expansion</u>

Architect: Atkins North AmericaCost:\$31,200,000Contractor: J.T. Vaughn Construction, LLCCompletion:January 2020Percent Complete:100%Completion:January 2020

The LBJ Student Center Expansion reached Substantial Completion on December 18, 2019. The final report is being prepared and is scheduled to be submitted to the February 2022 Board of Regents Meeting.

#### 20) Round Rock Campus Services Building

| Architect: McKinney York Architects | Cost:       | \$6,200,000 |
|-------------------------------------|-------------|-------------|
| Contractor: Kitchell Construction   | Completion: | May 2021    |
| Percent Complete: 100%              | -           |             |

The Round Rock Campus Services Building project reached substantial completion in May 2021. The final report is being prepared.

#### 21) Roy F. Mitte Engineering Building Space Reconfigurations

| Architect: Brown Reynolds Watford Architects     | Cost:       | \$6,500,000 |
|--|-------------|-------------|
| Contractor (Ph I): Sullivan Contracting Services | Completion: | June 2020   |
| Percent Complete: 100% (Ph I)                    |             |             |
| Contractor (Ph II): Noble Construction           | Completion: | July 2020   |
| Percent Complete: 100% (Ph II)                   |             |             |

Construction on Phase I & Phase II is complete. The final report is being prepared and will be submitted to the February 2022 meeting of the BOR.

## 22) <u>University Events Center Expansion</u>

Architect:Sink Combs DethlefsCost:\$62,500,000Contractor:Turner Construction CompanyCompletion:October 2018Percent Complete:100%Completion:October 2018

Substantial completion was reached in October 2018. The final report is in progress pending results of an audit of the contractor's invoicing.

## V. Final Reports

#### 23) Family and Consumer Sciences Vivarium Research Facility

Architect: Perkins + WillCost:\$4,042,517Contractor: JT Vaughn Construction, LLC.Completion:August 2019

The Family and Consumer Sciences Vivarium Research Facility reached substantial completion in August 2019. The final report is included with the material for the November Board or Regents meeting.



# **FINAL REPORT FOR**

College of Osteopathic Medicine Sam Houston State University

## **PROJECT DESCRIPTION**

Designed by Page Southerland Page, this 107,000 gross square foot building was constructed by Vaughn Construction at a satellite campus in Conroe, Texas. The facility houses academic, research and administration activities for the College of Osteopathic Medicine as well as a Gross Anatomy Lab, learning communities and large teaching/gathering spaces. Substantial completion was achieved on February 3, 2020, over four months ahead of schedule.

|                              | Α  | pproved BOR   |                     |    | Adjustments / |    |               |  |
|------------------------------|----|---------------|---------------------|----|---------------|----|---------------|--|
| Project Line                 |    | Budget        | Commitments         |    | Change Orders |    | Final Amount  |  |
| Construction Cost Limitation | \$ | 49,002,557.00 | \$<br>49,000,000.00 | \$ | 2,575,549.12  | \$ | 51,575,549.12 |  |
| CM Pre-Construction          | \$ | 137,500.00    | \$<br>137,500.00    | \$ | -             | \$ | 137,500.00    |  |
| Construction Contingency     | \$ | 1,000,000.00  | \$<br>-             | \$ | -             | \$ | -             |  |
| Architect/Engineering        | \$ | 5,544,910.00  | \$<br>5,544,910.00  | \$ | 210,252.25    | \$ | 5,755,162.25  |  |
| Programming                  | \$ | -             | \$<br>-             | \$ | -             | \$ | -             |  |
| Furnishings and Equipment    | \$ | 4,027,500.00  | \$<br>4,364,285.17  | \$ | -             | \$ | 4,364,285.17  |  |
| Owner Contracted Services    | \$ | -             | \$<br>-             | \$ | -             | \$ | -             |  |
| Owner Provided Services      | \$ | 1,572,506.00  | \$<br>1,352,889.98  | \$ | -             | \$ | 1,352,889.98  |  |
| Project Contingency          | \$ | 2,065,027.00  | \$<br>-             | \$ | -             | \$ | -             |  |
| Project Administration       | \$ | 1,000,000.00  | \$<br>1,000,000.00  | \$ | -             | \$ | 1,000,000.00  |  |
| Landscape Enhancement        | \$ | -             | \$<br>-             | \$ | -             | \$ | -             |  |
| Public Art                   | \$ | 650,000.00    | \$<br>653,700.00    | \$ | -             | \$ | 653,700.00    |  |
| Total                        | \$ | 65,000,000.00 | \$<br>62,053,285.15 | \$ | 2,785,801.37  | \$ | 64,839,086.52 |  |

#### FINANCIAL INFORMATION

| A/E AMENDMENTS TOTAL  | \$<br>210,252.25   | 3.8% | Percentage |
|-----------------------|--------------------|------|------------|
| CM CHANGE ORDER TOTAL | \$<br>2,575,549.12 | 5.3% | Percentage |

#### LIQUIDATED DAMAGES/SETTLEMENTS

None.

# CHANGE ORDERS

| No. | Description                         | Amount             | Time Adjustment |
|-----|-------------------------------------|--------------------|-----------------|
| 1   | CP-019 AV Scope Buyout              | \$<br>1,571,047.00 | 0               |
|     |                                     |                    |                 |
|     |                                     |                    |                 |
| 2   | CP-112 HSG Medical Equipment Buyout | \$<br>89,588.00    | 0               |
|     |                                     |                    |                 |
|     |                                     |                    |                 |
| 3   | CP-116 ASI 025                      | \$<br>33,833.00    | 0               |
|     |                                     |                    |                 |
|     |                                     |                    |                 |

# THE TEXAS STATE UNIVERSITY SYSTEM

| 4    | CP-126 ADA Conflict at TVs                              | \$ | 19,185.00 | 0 |
|------|---|----|-----------|---|
| -    |   | +  |           | • |
|      |   |    |           |   |
| 5    | CP-137 Fiber to Light Poles for Security                | \$ | 18,696.00 | 0 |
|      |   |    |           |   |
|      |   |    |           |   |
| 6    | CP-138 Miscellaneous AV Revisions                       | \$ | 53,463.00 | 0 |
|      |   |    |           |   |
|      |   |    |           |   |
| 7    | CP-140 Misc. Landscape Revisions                        | \$ | 47,940.00 | 0 |
|      |   |    |           |   |
| 8    | CP-147 ASI 028  | \$ | 12 650 00 | 0 |
| 8    | CP-147 ASI 028  | Ş  | 13,659.00 | U |
|      |   |    |           |   |
| 9    | CP-149 Misc. Electrical Revisions                       | \$ | 23,885.00 | 0 |
|      |   | Ŧ  |           | - |
|      |   |    |           |   |
| 10   | CP-150 RFI 239 & Vestibule Timing                       | \$ | 28,941.00 | 0 |
|      |   |    |           |   |
|      |   |    |           |   |
| 11   | CP-153 Additional Genset Testing and Bio Safety Cabinet | \$ | 12,000.00 | 0 |
|      |   |    |           |   |
| - 10 |   |    |           |   |
| 12   | CP-154 Final AV Changes                                 | \$ | 31,666.00 | 0 |
|      |   |    |           |   |
| 13   | CP-155 ASI 030  | \$ | 58,520.00 | 0 |
| 13   |   | Ŷ  | 30,320.00 | 0 |
|      |   |    |           |   |
| 14   | CP-156 ASI 029  | \$ | 24,656.00 | 0 |
|      |   |    |           |   |
|      |   |    |           |   |
| 15   | CP-158 RFI 244  | \$ | 28,551.00 | 0 |
|      |   |    |           |   |
| 10   |   |    | 72.001.04 | 2 |
| 16   | CP-159 RFI 245  | \$ | 72,884.00 | 0 |
|      |   |    |           |   |
| 17   | CP-157 RFI 242  | \$ | 45,693.00 | 0 |
| 1/   |   | Ŷ  | -3,033.00 | 0 |
|      |   |    |           |   |
| 18   | CP-160 ERU Control Points                               | \$ | 11,575.00 | 0 |
|      |   |    |           |   |
|      |   |    |           |   |
|      |   |    |           |   |

# THE TEXAS STATE UNIVERSITY SYSTEM

| 19 | CP-163 Misc. Revisions                    | \$<br>133,677.00   | 0 |
|----|---|--------------------|---|
|    |   |                    |   |
| 20 | CP-164 Misc. Revisions at Mechanical Yard | \$<br>145,811.00   | 0 |
|    |   |                    |   |
| 21 | CP-165 Misc. AV Revisions                 | \$<br>21,488.00    | 0 |
|    |   |                    |   |
| 22 | CP-166 Misc. Revisions                    | \$<br>79,645.00    | 0 |
|    |   |                    |   |
| 23 | CP-168 Misc. Changes                      | \$<br>36,306.00    | 0 |
|    |   |                    |   |
| 24 | Unencumber Funds for Final Closeout       | \$<br>(27,159.88)  | 0 |
|    |   |                    |   |
|    | Total                                     | \$<br>2,575,549.12 | 0 |

#### **HUB PARTICIPATION**

Percent:

3.4%

Amount: \$1,953,513

**SCHEDULE INFORMATION** 

| Project Time Line           |           | Comments/Notes for Project Time Line:                          |
|-----------------------------|-----------|--|
| Construction Commencement   | 9/19/2018 | Due to significant efforts on the part of the entire project   |
| Date                        | 9/19/2018 | team, the project schedule was compressed to deliver the       |
| Original Duration (days)    | 623       | facility in time to meet the Commission on Osteopathic College |
| Change Order Adjustments    | 0         | Accreditation (COCA) deadline for accreditation and their      |
| Liquidated Damage           | 0         | respective site visit.   |
| Adjustments (days)          | 0         |  |
| Contract Completion Date    | 6/3/2020  |  |
| Actual Completion Date      | 2/3/2020  |  |
| Difference Between Contract | 121       |  |

#### **BUILDING PERFORMANCE/SUSTAINABILITY EVALUATION OR GENERAL COMMENTS**

The building has performed well since occupancy. Some mechanical issues regarding building pressurization were experienced following initial occupancy which were resolved via installation of a relief damper. Minor adjustments in the building automation system and the addition of emergency electrical circuits were also made to accommodate expanded requirements in the research labs. Otherwise, the building has demonstrated good serviceability and maintains excellent appearance and performance.



#### **ARCHITECT/ENGINEER EVALUATION**

The Page/SLAM team performed with a high degree of competence throughout the design phase. Page/SLAM provided the support required during the construction and warranty phases to allow the construction team to deliver a high quality, finished product meeting the needs of students and faculty.

#### **CONTRACTOR EVALUATION**

Vaughn Construction provided exceptional preconstructions services which allowed construction to start at the earliest possible date. Vaughn Construction provided a strong construction management team that was instrumental in completing the project ahead of schedule and below budget. Vaughn Construction's responsiveness during the warranty period was excellent.

#### APPROVAL BY AUTHORITIES HAVING JURISDICTION

Life Safety, Building Code reviews and inspections were performed by appropriate University personnel. Compliance with Texas Accessibility Standards was ensured through document reviews and inspections by a Registered Accessibility Specialist licensed by The Compliance Division-Architectural Barriers Program of the Texas Department of Licensing and Regulation. All necessary approvals for supporting infrastructure were received from the City of Conroe.

Rev. 5.26.2021



# **FINAL REPORT FOR**

Family and Consumer Sciences Vivarium Texas State University

## **PROJECT DESCRIPTION**

The Family and Consumer Science (FCS) Vivarium research facility houses rodents to allow for research in the areas of cancer, psychology, and neuroscience. Enhancements to an existing laboratory in mechanical, electrical, and plumbing. FCS Vivarium Research Facility meets Assessment and Accreditation of Laboratory Animal Care International. The Architect of Record Perkins + Will, Inc., and J.T. Vaughn Construction was the General Contractor. Substantial Completion was achieved on August 15, 2019.

#### **FINANCIAL INFORMATION**

|                              | Α  | pproved BOR  |                    | Adjustments /    |                    |
|------------------------------|----|--------------|--------------------|------------------|--------------------|
| Project Line                 |    | Budget       | Commitments        | Change Orders    | Final Amount       |
| Construction Cost Limitation | \$ | 1,848,000.00 | \$<br>1,996,580.00 | \$<br>714,473.45 | \$<br>2,711,053.45 |
| CM Pre-Construction          | \$ | 25,000.00    | \$<br>44,575.00    | \$<br>-          | \$<br>44,575.00    |
| Construction Contingency     | \$ | 240,200.00   | \$<br>-            | \$<br>-          | \$<br>-            |
| Architect/Engineering        | \$ | 325,000.00   | \$<br>324,965.00   | \$<br>36,673.55  | \$<br>361,638.55   |
| Programming                  | \$ | -            | \$<br>54,597.77    | \$<br>-          | \$<br>54,597.77    |
| Furnishings and Equipment    | \$ | 895,000.00   | \$<br>657,750.82   | \$<br>-          | \$<br>657,750.82   |
| Owner Contracted Services    | \$ | 82,600.00    | \$<br>100,301.37   | \$<br>-          | \$<br>100,301.37   |
| Owner Provided Services      | \$ | 76,000.00    | \$<br>-            | \$<br>-          | \$<br>-            |
| Project Contingency          | \$ | 262,600.00   | \$<br>-            | \$<br>-          | \$<br>-            |
| Project Administration       | \$ | 112,600.00   | \$<br>112,600.00   | \$<br>-          | \$<br>112,600.00   |
| Landscape Enhancement        | \$ | -            | \$<br>-            | \$<br>-          | \$<br>-            |
| Public Art                   | \$ | -            | \$<br>-            | \$<br>-          | \$<br>-            |
| Total                        | \$ | 3,867,000.00 | \$<br>3,291,369.96 | \$<br>751,147.00 | \$<br>4,042,516.96 |

| A/E AMENDMENTS TOTAL  | \$<br>36,673.55  | 11.3% | Percentage |
|-----------------------|------------------|-------|------------|
| CM CHANGE ORDER TOTAL | \$<br>714,473.45 | 36%   | Percentage |

#### LIQUIDATED DAMAGES/SETTLEMENTS

N/A

#### CHANGE ORDERS

| No. | Description  | Amount         | Time Adjustment |
|-----|--|----------------|-----------------|
| 1   | CP-015 Modifications RFI-09 - Wall and sanitary piping | \$<br>7,169.00 | 0               |
|     | modifications  |                |                 |
|     | CP-016 Modifications RFI-14 - Electrical Modifications |                |                 |

# THE TEXAS STATE UNIVERSITY SYSTEM

| 2  | CP-017 Additional Fire Alarms  | \$ | 33,150.00  | 0 |
|----|--|----|------------|---|
|    | CP-018 Relocate back flow preventer  |    |            |   |
|    | CP-019 Provide additional power and data to mechanical   |    |            |   |
|    | equipment  |    |            |   |
|    | CP-020 Relocation of sanitary waste and exhaust hood   |    |            |   |
|    |  |    |            |   |
| 3  | CP-021 Add emergency wall pack light fixtures  | \$ | 19,396.00  | 0 |
|    | CP-022 Replacement of lights and ceiling tiles in clean hallway  |    |            |   |
|    | 271D   |    |            |   |
|    | CP-023 Provide deck mounted eye/faced wash spray unit  |    |            |   |
|    | CP-024 Provide light fixtures with integral emergency backpacks  |    |            |   |
|    | at rooms 185 and 294H  |    |            |   |
|    | CP-025 Provide floor drain cover at room 294D  |    |            |   |
| 4  | CP-026 Replace fire alarm speaker strobe at corridor with strobes  | \$ | 6,666.00   | 0 |
|    | only   |    |            |   |
|    | CP-027 Provide duct reducer for BSC cabinet, caulk fixed cabinet   |    |            |   |
|    | to floor and new door frame  |    |            |   |
|    | CP-028 Relocation of duct work and fire sprinklers at nutrition lab  |    |            |   |
|    |  |    |            |   |
| _  |  |    | F0 F70 00  |   |
| 5  | CP-034 Infrastructure for RO water distribution  | \$ | 53,572.00  | 0 |
|    |  |    |            |   |
| 6  | CP-036 Purchase and install new generator, remove existing   | \$ | 499,115.00 | 0 |
| 0  | generator  |    | 455,115.00 | 0 |
|    |  |    |            |   |
| 7  | CP-037 Sink Modifications  | \$ | 33,164.00  | 0 |
|    | CP-038 Modifications for water softener  |    |            |   |
|    | CP-039 Provide duct connection for BSC cabinet and downdraft   |    |            |   |
|    | table  |    |            |   |
| 8  | CP-041 Add retaining wall and handrail at electrical transformer   | \$ | 49,822.00  | 0 |
|    | pad and ram per RFI-067 and site visit   |    |            |   |
|    | CP-042 Electrical panel addition RFI 068 and 071   |    |            |   |
|    | CP-043 Relocation of trap primer and access panel washroom   |    |            |   |
|    | room 185 in accordance with RFI #64  |    |            |   |
| 9  | CP-044 Install the smoke alarm, all conduit required inside and  | \$ | 15,579.00  | 0 |
|    | outside the storage shed and pathways for fire alarm devices   |    |            |   |
|    | including connections to the FCS fire alarm system   |    |            |   |
| 10 |  | ć  |            | 0 |
| 10 | Credit for remaining CM Contingency, Buyout Contingency and project equipment items expended during construction. Credit | \$ | (3,159.55) | 0 |
|    | for rounding of \$0.01   |    |            |   |
|    |  | -  |            |   |
|    | Total  | Ş  | 714,473.45 | 0 |



Amount:

## **HUB PARTICIPATION**

Percent:

9%

\$290,909

# SCHEDULE INFORMATION

| Project Time Line           |           | Comments/Notes for Project Time Line:                      |
|-----------------------------|-----------|--|
| Construction Commencement   | 1/29/2019 | Program issued May 2012. The Board of Regents approved the |
| Date                        | 1/29/2019 | Design Development in August 2018 and Construction         |
| Original Duration (days)    | 138       | Documents were completed in August 2018.                   |
| Change Order Adjustments    | 0         |  |
| Liquidated Damage           | 0         |  |
| Adjustments (days)          | 0         |  |
| Contract Completion Date    | 8/15/2019 |  |
| Actual Completion Date      | 8/15/2019 |  |
| Difference Between Contract | 0         |  |

#### **BUILDING PERFORMANCE/SUSTAINABILITY EVALUATION OR GENERAL COMMENTS**

N/A

#### **ARCHITECT/ENGINEER EVALUATION**

The overall performance of the Architectural firm of Perkins + Will and its consultants was average.

#### **CONTRACTOR EVALUATION**

The performance of JT Vaughn Construction was average. JT Vaughn Construction was average in their support to the AE team and in their supervision of the construction.

APPROVAL BY AUTHORITIES HAVING JURISDICTION

N/A

Rev. 5.26.2021

# Texas State University System Planning and Construction

Bill Scott, Chair Duke Austin Alan Tinsley

# 5.C. Planning and Construction CONSENT Agenda

5.D. TSUS: CONSENT: Addition to 2022-2027 Capital Improvements Program

# TSUS: Addition to 2022-2027 Capital Improvements Program

Upon motion of Regent \_\_\_\_\_\_, seconded by Regent \_\_\_\_\_, it was ordered that:

The Texas State University System Capital Improvements Program be amended, as provided below.

# Explanation

The projects listed below are proposed to be placed on the 2022-2027 Capital Improvement Program (CIP) so that they may proceed without delay.

## Campbell Hall Building 28 Repair & Renovation – Lamar University

**Scope of the Project:** This project scope entails replacement of all flooring inside the residential units, replacement of all mold-damaged drywall, casework and corridor siding, and replacement of water-damaged structural members at adjacent stairwells and electrical closets.

**Background Information:** Building 28 at Campbell Hall has been closed since summer 2018 due to water infiltration and resultant mold damage. Select destructive testing was conducted to define extent of scope and all hazardous material was subsequently abated. The original construction documents were completed and the project was put out for bid, but funding limitations dictated that the project be put on hold in early 2020. The building remains unoccupied until the siding and finishes can be replaced, thus 30 units consisting of 2 beds each are not available for lease.

# Estimated Total Project Cost: \$1,550,000

Funding Source(s): The project funding source will be Housing Auxiliary revenues.

# 2022 Cardinal Village Roof Replacement – Lamar University

**Scope of the Project:** This project scope entails replacement of roofing shingles on all structures at the Combs and Morris residential halls. The water-damaged rear cupola at Combs Hall will be demolished and replaced with a hip roof.

**Background Information:** Combs Hall roof warranty expires this year and Morris Hall expires in two years. Both roofs have endured multiple hurricanes and resultant damage and patching over the years and are at the end of their useful life.

# Estimated Total Project Cost: \$1,167,000

Funding Source(s): The project funding source will be Housing Auxiliary revenues.

#### Signature Centers Renovation – Lamar University

**Scope of the Project:** This project scope entails renovation of currently unused space in the Cherry Engineering Building to create a combined office suite for the newly created Center for Resiliency and the existing Center for Advancements in Port Management and Center for Midstream Management and Science.

**Background Information:** The 87th Texas Legislative Session recently approved the creation of a new Center for Resiliency at Lamar University. The Center for Resiliency will focus on research, community outreach and teaching to support the body of knowledge surrounding disaster preparation, mitigation and recovery, especially for major storm events. As a newly created entity with a public focus, office space is needed to house the Center staff. LU has identified recently vacated space in the Cherry Engineering building and has also decided to create a combined "Signature Centers" office that includes the Center for Advances in Port Management and the Center for Midstream Management and Science. While each Center will have a unique identity within the suite, co-location will allow for the sharing of combined office resources such as reception, conference space, and copy/work areas. The move will also free up valuable space in the Center for Innovation, Commercialization and Entrepreneurship and Science and Technology buildings for other uses.

## Estimated Total Project Cost: \$2,700,000

**Funding Source(s):** The project funding will be evenly split between HEF and legislative appropriations.

# J.C. Kellam (JCK) Administration Building Reconfiguration – Texas State University

**Scope of the Project:** The project will create an inviting entrance to the building from the parking lot on the southwest side, convert the current lobby area into the new Employee Care Center, and relocate the employee break area to this space. The project will relocate the offices necessary to accommodate the new entrance and Employee Care Center and will convert the eleventh-floor meeting space into event space for functions, maintaining views on three sides of the building. The project will provide for catering support space on the eleventh floor and will examine elevator access to the eleventh floor. The meeting room space currently on the eleventh floor will be relocated elsewhere in the building.

**Background Information:** The new entrance to JCK will eliminate confusion on where to enter the building and make a better first impression on visitors and potential students coming to visit administrative offices and attend events. The eleventh-floor space will allow for the hosting of community events. The new Employee Care Center is envisioned for all Texas State University faculty and staff to use and allow for a more welcoming and pleasant Human Resources experience.

# Estimated Total Project Cost: \$5,975,000

This budget represents the University's best estimate of costs at this early stage of development based on cost estimates for similar reconfiguration projects completed at Texas State University.

**Funding Source(s):** The project funding source will be Higher Education Funds with some funding from dining services for a break area in the Employee Care Center.

# Texas State University System Rules and Regulations

Don Flores, Chair Sheila Faske Alan Tinsley

# 6. Rules and Regulations

6.A. TSUS: Approval of Rules and Regulations

## **TSUS:** Approval of Rules and Regulations

Upon motion of Regent \_\_\_\_\_\_, seconded by Regent \_\_\_\_\_, upon the recommendation of the *Rules and Regulations* Committee, it was ordered that:

The attached, proposed revisions to the Texas State University System *Rules and Regulations* be approved.

## Explanation

Although the Board typically considers revisions to its *Rules and Regulations* at its May meeting, occasionally circumstances arise that necessitate revisions at other times of the year.

Attached hereto are the recommended changes for the Board's consideration. It should be noted that each rule in the attachment contains an individual explanation of the changes contained therein.

The Rules changes being considered relate to:

- 1. Local Committees of the Board
- 2. Foreign Travel for Educational Purposes
- 3. Sinking Fund Reports
- 4. Revisions to Sexual Misconduct Policy

# PARAGRAPH 6 OF CHAPTER I ON PAGES I-6 and I-7

# CHAPTER I. THE BOARD OF REGENTS

#### \* \* \*

## 6. <u>COMMITTEES OF THE BOARD OF REGENTS.</u>

The Chairman of the Board, as soon as practical following his or her election, shall appoint at least three, but not more than four, Board members, including the Committee Chair, to each of the following standing committees, to terms consecutive with the Chairman's term of office: Planning and Construction, Academic and Health Affairs, Finance and Audit, and Rules and Regulations, and to each Component Local Committee. Vacancies on the committees may be filled by appointment by the Chairman.

\* \* \*

- 6.6 Local Committees. At the discretion of the Chair or at the request of the Chancellor, each Local Committee shall convene at least once a year on the campus of the Component to which it is appointed to examine all phases of operations and report to the Board on the same. The Chancellor shall be notified of all the committee meetings and may attend the same at his or her option. The Board of Regents, in its entirety, constitute the Local Committees of the Board. In satisfaction of certain requirements of Texas Education Code Section 95.23, the following shall occur:
  - 6.61. Each Component President shall submit quarterly written reports to the Board providing an update of the operations of the institution.
  - 6.62 Each Component President shall present to the Board, in a public meeting of the Board, an annual update on the institution.

#### Explanation

As the term "Local Committee" in Chapter I, Paragraph 6.6 is being amended to indicate that the "Local Committee" is comprised of all members of the TSUS board of regents, the above language is deleted as no longer necessary. Additionally, the new language addresses certain requirements in Education Code §95.23 by requiring (1) a quarterly President's report updating the Board on the operations of the Institution; and (2) an annual public presentation by the President on the operations of the Institution.

# PARAGRAPHS 1 AND 4.2 OF CHAPTER I ON PAGES I-1 and I-3

# CHAPTER I. THE BOARD OF REGENTS

\* \* \*

\* \* \*

# 1. <u>LEGAL HISTORY</u>.

In 1965, legislative change provided that the Board of Regents be organized into Local Committees, with the Local Committee of each Component meeting at least once each year on the campus to plan for future growth and development of that Component. These laws were codified as *Articles 2644, 2644a,* and *2647* of *Vernon's Texas Civil Statutes (V.T.C.S.)*. A recodification was done in 1971, with titles of *Subtitle E., Chapter 95*, "Administration of the State Senior College System," and *Chapter 96*, "Institutions of The State Senior College System." *Article 2647*, as recodified in *Chapter 95, Subtitle E.*, provides for the composition of the Board of Regents, responsibility of the Board, meetings of the Board, authority for the formation of *Rules and Regulations* in the governance functions, and the power to acquire land. In 2005, the legislature created a place on the Board for a non-voting student regent, *Education Code, Section 51.355*. In 2021, the Board, by Rule, established that the Local Committees of each Component shall be comprised of the entire Board of Regents.

\* \* \*

\* \* \*

#### 4. <u>MEETINGS.</u>

4.2 Special Called Meetings. Special called meetings of the Board may be called by the Chairman, <u>or</u> by a majority of the members of the Board, or by a unanimous vote of members of the Local Committee. Business not stated in the agenda for a special called meeting may be transacted only by consent of a majority of the members of the Board. Telephone conference meetings, as permitted by statute, may be used for called meetings.

# Explanation

Unique to Texas State University System, it's enabling statute references "Local Committees of the Board." The statute states that annually each local committee of the Board shall meet on the campus with institutional leadership and report back to the Board on the various operations of the institution. Currently, the Board of Regents has four Local Committees that meet telephonically quarterly with the President of the respective University. This rule change would define the composition of the statutorily referenced Local Committee to include each of the Regents, instead of a subset of the Board. This will ensure that each member of the Board is provided equal opportunity to information surrounding the operations of each of the seven TSUS institutions.

Additionally, as the term "Local Committee" in Chapter I, paragraph 6.6 is being amended to indicate that the "Local Committee" is comprised of all members of the TSUS board of regents, the language in 4.2 is being deleted as redundant.

# PARAGRAPHS 1.(12)2 AND 6.73 OF CHAPTER III ON PAGES III-7 and III-16

## CHAPTER III. SYSTEM – COMPONENT OPERATIONS

#### 1. ITEMS REQUIRING BOARD APPROVAL.

The following items shall be submitted to the Board of Regents for approval. Inconclusive, openended, or multifarious motions shall not be submitted to the Board.

\* \* \*

#### 1.(12) Gift Acceptance.

- 1.(12)1 Gifts of real property regardless of value.
- 1.(12)2 Other gifts which exceed \$10,000 in value except cash and securities. When necessary to comply with donor desires, and when recommended by the President of the Component—and approved by the Chairman of the Local Committee of the Board, such gifts may be accepted prior to the next Board meeting, but will be reported to the Board at its next regular meeting.

\* \* \*

6. <u>FINANCIAL AFFAIRS.</u>

\* \* \*

6.7 Financial Reports. All Component books, records, ledgers, and accounts shall be kept and maintained in conformity with recommendations of the State Auditor and the State Comptroller of Public Accounts, subject to approval of the Board. All proposed operating budgets and all biennial appropriation requests shall be examined, considered, and approved by the Board in open meetings.

\* \* \*

6.73 Sinking Fund Reports. The chief fiscal officer of each Component shall incorporate in the Annual Financial Report the true condition as of the thirty-first day of August of all bonds, interest, and pledged revenue sinking funds maintained under all bond or warrant obligations of the Component. Each Sinking Fund Report shall identify the bond contract and facility to which it pertains, the sinking fund maintained thereunder (including date established and date of scheduled retirement), the depository and account in which the sinking fund is maintained, and the cash balance on hand in the sinking fund and withdrawals therefrom (if any) during the preceding calendar year. Sinking funds shall be maintained by each Component in accordance with the contractual provisions creating them. Withdrawals from sinking funds, other than required bond and interest payments, shall not be authorized by the Board, except in the manner and to the extent provided in the bond or warrant contract establishing it and upon recommendation of the Local Committee.

# Explanation

As the term "Local Committee" in Chapter I, paragraph 6.6 is being amended to indicate that the "Local Committee" is comprised of all members of the TSUS board of regents, the above language is being deleted as redundant.

# PARAGRAPH 2.34 OF CHAPTER V ON PAGE V-7

# CHAPTER V. COMPONENT PERSONNEL

\* \* \*

\* \* \*

# 2. <u>GENERAL</u>.

2.3 Retirement and Recognition of Service.

\* \* \*

2.34 Honorary Titles and Resolutions for Retirees. Faithful and distinguished service by a retiring faculty member or administrator may be recognized by an appropriate resolution of the Board<del>, upon recommendation of the Local Committee</del>.

## Explanation

As the term "Local Committee" in Chapter I, Paragraph 6.6 is being amended to indicate that the "Local Committee" is comprised of all members of the TSUS board of regents, the above language is deleted as redundant. -

# PARAGRAPH 6.73 OF CHAPTER III ON PAGE III-16

#### CHAPTER III. SYSTEM – COMPONENT OPERATIONS

\* \* \*

#### 6. <u>FINANCIAL AFFAIRS.</u>

\* \* \*

6.7 Financial Reports. All Component books, records, ledgers, and accounts shall be kept and maintained in conformity with recommendations of the State Auditor and the State Comptroller of Public Accounts, subject to approval of the Board. All proposed operating budgets and all biennial appropriation requests shall be examined, considered, and approved by the Board in open meetings.

\* \* \*

6.73 Sinking Fund Reports. The chief fiscal officer of each Component shall incorporate in the Annual Financial Report the true condition as of the thirty first day of August of all bonds, interest, and pledged revenue sinking funds maintained under all bond or warrant obligations of the Component. Each Sinking Fund Report shall identify the bond contract and facility to which it pertains, the sinking fund maintained thereunder (including date established and date of scheduled retirement), the depository and account in which the sinking fund is maintained, and the cash balance on hand in the sinking fund and withdrawals therefrom (if any) during the preceding calendar year. Sinking funds shall be maintained by each Component in accordance with the contractual provisions creating them. Withdrawals from sinking funds, other than required bond and interest payments, shall not be authorized by the Board, except in the manner and to the extent provided in the bond or warrant contract establishing it and upon recommendation of the Local Committee.

#### Explanation

This item removes an outdated reference to Sinking Fund Reports. TSUS issues debt under a systemwide revenue financing system (RFS). Under the RFS structure, there is not a requirement to use Sinking Funds. Additionally, the requirements of the Annual Financial Report are developed by the Texas Comptroller of Public Accounts, which does not include a Sinking Fund Report.

# VCA&HA

# PARAGRAPH 14 OF CHAPTER VI ON PAGE VI-21-22

# CHAPTER VI. STUDENT SERVICES AND ACTIVITIES

#### \* \* \*

# 14. FOREIGN TRAVEL FOR EDUCATIONAL PURPOSES.

A Component Institution may not approve faculty, staff or students to travel for educational purposes to regions of a country that are listed with a Travel Advisory of "Level 3," <u>except</u> in limited circumstances as described below, or "Level 4" by the United States Department of State.

- <u>14.1</u> However, a<u>A</u> Component Institution may approve <u>a student to travel for</u> <u>educational purposes to countries listed with a Travel Advisory of "Level 3 due to</u> <u>COVID-19" by the United States Department of State, provided,</u>
  - (1) the Travel Advisory of Level 3 is not based on circumstances other than the prevalence of COVID-19; and
  - (2) the traveler signs a waiver of liability, assumption of risk and hold harmless form, in a format approved by the Vice Chancellor and General Counsel.
- 14.2 In addition to the above, a Component may impose additional requirements for a student to travel for educational purposes to countries with a Travel Advisory of "Level 3 due to COVID -19" by the United States Department of State.
- <u>14.3</u> <u>A Component Institution may approve</u> faculty and staff to travel for educational purposes to countries listed with a Travel Advisory of "Level 3" by the United States Department of State, if the traveler signs a waiver, hold harmless, and assumption of risk release, in a format approved by the Vice Chancellor and General Counsel.

# Explanation

Considering the availability of FDA-approved vaccines against COVID-19 and as countries continue to engage in mitigation efforts to stop the spread of COVID-19 through vaccination, masking, and social distancing, this rule change will allow components the discretion to maintain travel abroad programs to countries designated by the United States Department of State as a Level 3 under certain circumstances.

# **APPENDIX A-6**

# TEXAS STATE UNIVERSITY SYSTEM SEXUAL MISCONDUCT POLICY AND PROCEDURES

## 1. Introduction

\* \* \*

- 1.4 <u>Applicability of this Policy.</u> This Policy applies to all students, faculty, staff, and Third Parties within the System or its Components' Education Programs or Activities and prohibits Sexual Misconduct, as defined in the Glossary, committed by or against students, faculty, staff, or Third Parties. The Policy applies to:
  - 1.4.1. <u>all incidents of Sexual Misconduct;</u> This Policy applies to:
  - 1.4.2. All incidents of Sexual Misconduct (including Title IX Sexual Harassment and Non-Title IX Sexual Misconduct) occurring on or after the effective date of this Policy; and

All incidents of Title IX Sexual Harassment, regardless of when they occurred or were reported.

- 1.4.3. all incidents of Title IX Sexual Harassment; and
- 1.4.4. with the exception of incidents of Title IX Sexual Harassment, all
- 1.4.2 <u>All</u> incidents of Non-Title IX Sexual Misconduct occurring prior to the effective date of this Policy, regardless of when such allegations are reported, are controlled by the Policy in effect at that the time the incidents occurred.
  - <u>1.4.2.1 Incidents of Non-Title IX Sexual Misconduct occurring over a</u> period of time are controlled by the Policy in effect at the time the last incident occurred.

\* \* \*

# 7. Title IX Sexual Harassment Grievance Process

\* \* \*

7.9 <u>Notice of Hearing</u>. Upon completion of the Investigative Report, the Title IX Coordinator will send the Notice of Hearing and the Investigative Report to all Parties and their Advisors. The Notice of Hearing and Investigative Report will be sent no less than ten (10) calendar days prior to the scheduled hearing to allow all Parties an opportunity for response.<sup>1</sup>

<sup>1</sup><u>Component Charter Schools Students and the Sam Houston State University College of</u> <u>Osteopathic Medicine, Including SHSU Physicians</u>. Pursuant to 34 C.F.R § 106.45(b)(6)(ii), a Formal Complaint filed <u>(1)</u> by or against a student of a Component charter (elementary and secondary) school, <u>(2)</u> by or against an employee or student of the Sam Houston State University College of Osteopathic Medicine, or <u>(3)</u> by or against an employee of SHSU Physicians may, but need will not, be resolved via <u>utilize</u> the live hearing process provided in this Policy. A Component charter school student who is a Party to a Formal Complaint may, in lieu of a live hearing, elect to submit evidence and written cross examination questions to the Decision Maker. In such cases, t<u>T</u>he Component Title IX Coordinator shall explain to the Parties and Advisors, if any, the process to be followed.

\* \* \*

7.13. <u>Documents.</u> Each Party shall have the opportunity to present relevant documents to the Decision Maker for consideration at the hearing. Only documents and other evidence pre-submitted in accordance with Section 7.10 will be considered. <del>Any assertion of fact that is contained within a document may not be considered by the Decision Maker unless the person making the assertion of fact in the document submits to cross-examination by the other Party's Advisor.</del>

\* \* \*

7.17. <u>(Intentionally left blank.)</u> <u>Excluding Statements from a Party or Witness Not</u> <u>Subject to Cross-Examination</u>. If a Party or witness does not submit to crossexamination at the hearing, the Decision Maker must not rely on any statement of that Party or witness in reaching a determination regarding responsibility; and the Decision Maker may not draw an inference about responsibility based solely on a Party's or witness's absence from the hearing or refusal to answer crossexamination or other questions.

\* \* \*

8. Non-Title IX Grievance Process

\* \* \*

- 8.5 <u>Title IX Coordinator Finding and Recommended Sanction</u>.
  - 8.5.1. The Title IX Coordinator will make a written Finding as to whether:

8.5.1.1 it is more likely than not that Respondent did not violate this Policy and the matter is closed, or

## Explanation

#### **Changes to section 1.4:**

The TSUS Sexual Misconduct Policy (SMP) was first adopted by the Board of Regents on August 28, 2014. Since its enactment, multiple modifications have been made to the policy to address changes in the law and to improve practical application of the policy. The changes to Section 1.4 of the Sexual Misconduct Policy clarify the version of the SMP applicable to incidents of Sexual Misconduct.

#### Changes to footnote in section 7.9:

The change to 7.9 clarifies that a live hearing will not be used in Title IX matters involving the College of Osteopathic Medicine.

#### Changes to sections 7.13 and 7.17:

On August 24, 2021, the U.S. Department of Education announced that it would immediately cease enforcement of a Title IX regulatory provision prohibiting decision makers from relying on statements not subject to cross-examination at a live hearing. The changes to Sections 7.13 and 7.17 will allow decision makers who are charged with determining responsibility in a Title IX matter to consider statements made by parties or witnesses who do not participate in cross-examination at the live hearing. The SMP was amended to include these changes pursuant to a legal opinion issued by the Vice Chancellor and General Counsel on October 14, 2021.

#### Changes to section 8.5.1:

The edit to Section 8.5.1. eliminates confusion between this section and Section 8.8 which permits either a Complainant or Respondent to dispute the Finding and/or Sanction in a Title IX matter.

# Texas State University System Government Relations

Nicki Harle, Chair Charlie Amato Bill Scott

# 7. Government Relations

7.A. Legislative Update

## Texas State University System Contracts

# 8. Contracts

- 8.A. LU: CONSENT: Employment Contract Amendment with A'Quonesia (Aqua) Franklin as Women's Head Basketball Coach
- 8.B. SHSU: CONSENT: Agreement with IMG Learfield Ticket Solutions, LLC
- 8.C. SHSU: CONSENT: Contract between Sam Houston State University and Staples, Inc.
- 8.D. SHSU: CONSENT: Contract with Stephen F. Austin University and RCM Entertainment, L.P., d/b/a Lone Star Sports and Entertainment, for the Battle of the Piney Woods

# LU: Employment Contract Amendment with A'Quonesia "Aqua" Franklin as Head Women's Head Basketball Coach

| Upon motion of Regent | , seconded by Regent, |
|-----------------------|-----------------------|
| it was ordered that:  |                       |

The amendment to the employment contract between A'Quonesia Franklin and Lamar University, extending the term of the contract to April 30, 2025, and adjusting compensation in certain circumstances be approved.

# Explanation

| Parties to the Contract:        | Lamar University and A'Quonesia Franklin  |
|---------------------------------|---|
| Subject Matter of the Contract: | Employment Contract – Head Women's Basketball Coach   |
| Purpose:                        | Amending the current contract to assist Lamar University in providing for the success and stability of the athletic-<br>educational enterprise of the women's basketball program.   |
| Cost:                           | Execution bonus of \$12,000   |
|                                 | <ul> <li>Not to exceed \$36,000 in retention bonus over a period of 3 years</li> <li>Performance Bonus to include (but are subject to the cap of \$35,000 per year): <ul> <li>\$3,000 for 20 or more Division I wins in a season</li> <li>At least \$2,500 but no more than \$5,00 increase for WNIT Tournament win</li> <li>\$3,000 for Student Athlete named 1<sup>st</sup> Team All-Academic</li> <li>\$3,000 for Student Athlete named Conference student-athlete of the year</li> </ul> </li> <li>Update Suspension and Termination (Paragraph 7) to conform with the 2-year extension.</li> </ul> |
| Duration:                       | Current contract ends April 30, 2023; if extension is granted, new end date will be April 30, 2025. (Contract length approximately 6 years from original start date of May 2, 2019.)  |
| Amendments:                     | This action will be the first amendment.  |
| Source of Funding:              | Auxiliary Funds, Gift Funds, and/or Grant Funds   |
| Review Statement:               | Lamar University hereby affirms that the contract<br>amendment will be reviewed and approved by the Vice<br>Chancellor and Chief Financial Officer and approved as to<br>legal form by the Vice Chancellor and General Counsel.   |
| Form 1295 Statement:            | Not Applicable<br>392   |

## SHSU: Agreement with IMG Learfield Ticket Solutions, LLC

Upon motion of Regent \_\_\_\_\_\_, seconded by Regent \_\_\_\_\_\_, it was ordered that:

The agreement for services related to outbound ticket sales for athletic events and activities between Sam Houston State University and IMG Learfield Ticket Solutions, LLC, to commence on January 1, 2022, for an initial term of three (3) years with the option to extend for two (2) additional one (1) year periods, with an estimated value of \$3.75 million, be approved.

#### Explanation

| Parties to the Contract:        | Sam Houston State University and IMG Learfield Ticket Solutions, LLC.  |
|---------------------------------|--|
| Subject Matter of the Contract: | Management of outbound ticket sales for Sam Houston<br>State University Department of Athletics procured through<br>a competitive Request for Proposal.  |
| Purpose:                        | To promote and maximize the commercial value of the University's Athletic events, facilities, and other intercollegiate athletic activities and to increase revenue generated by ticket sales.                               |
| Price:                          | Revenue sharing of income generated by sales of Athletic tickets. Compensation to SHSU and Ticket Solutions is based upon a tiered schedule of income:   |
|                                 | <b>First tier:</b> Ticket Solutions shall retain the first \$125,000 of ticket revenue for each contract year.   |
|                                 | <b>Second tier:</b> Ticket Solutions shall pay SHSU the following \$475,000 of net revenues for each contract year.  |
|                                 | <b>Third tier:</b> After Ticket Solutions retains the amount in Tier 1, and pays SHSU the amount in Tier 2, Ticket Solutions shall retain 30% of the next \$200,000 and pay SHSU 70% of net revenues for each contract year. |
|                                 | <b>Fourth tier:</b> Thereafter, Ticket Solutions will retain 7.5% and pay SHSU 92.5% of net revenues for each contract year.   |
|                                 | The initial term, plus any potential extensions, are estimated to generate revenue in the amount of \$3,750,000.   |
| Duration:                       | This Agreement shall terminate December 31, 2024.  |
| Amendments:                     | None at this time.   |

| Source of Funding:   | Shared revenue generated by ticket sales from athletic events and activities for the Department of Athletics.   |
|----------------------|---|
| Review Statement:    | Sam Houston State University hereby affirms that the contract will be submitted for review and approval by the Vice Chancellor and Chief Financial Officer and approval as to legal form by the Vice Chancellor and General Counsel.    |
| Form 1295 Statement: | Sam Houston State University verifies that it will require<br>the vendor to submit a Form 1295 – Certificate of<br>Interested Parties and will acknowledge the Certificate<br>using the Texas Ethics Commission's online filing system. |

# SHSU: Contract between Sam Houston State University and Staples, Inc.

Upon motion of Regent \_\_\_\_\_\_, seconded by Regent \_\_\_\_\_, it was ordered that:

The contract by and between Sam Houston State University and Staples, Inc. for a term not to exceed five years, for office supplies and assorted other commodities, offered under a cooperative office supply contract, in an amount not to exceed \$9,000,000.00, be approved.

#### Explanation

| Parties to the Contract:        | Sam Houston State University and Staples Inc.  |
|---------------------------------|--|
| Subject Matter of the Contract: | Office supplies and assorted commodities purchased through a Cooperative agreement.  |
| Purpose:                        | To provide low-cost supplies to the university for on-going business.  |
| Price:                          | The not to exceed amount over five years is \$9,000,000.00   |
| Duration:                       | Three years, with agreement terminating on<br>December 31, 2025, with option for two one-year<br>renewals.   |
| Amendments:                     | None at this time.   |
| Source of Funding:              | Local Institution Funds  |
| Review Statement:               | Sam Houston State University hereby affirms that prior to its execution, the contract will be submitted for review by the Vice Chancellor and Chief Financial Officer and the Vice Chancellor and General Counsel.                                   |
| Form 1295 Statement:            | Sam Houston State University affirms that Staples, Inc. will complete the Form 1295-Certificate of Interested Parties prior to the execution of the contract and will acknowledge the Certificate using the Texas Ethics Commission's online system. |

## SHSU: Contract with Stephen F. Austin University and RCM Entertainment, L.P., d/b/a Lone Star Sports and Entertainment, for the Battle of the Piney Woods

| Upon motion of Regent | , seconded by Regent, |
|-----------------------|-----------------------|
| it was ordered that:  |                       |

The contract between Sam Houston State University, Stephen F. Austin University, and RCM Entertainment, L.P., d/b/a Lone Star Sports and Entertainment, for the annual Battle of the Piney Woods, with an estimated value of \$2,875,000, be approved.

## Explanation

Sam Houston State University and Stephen F. Austin University have played the Battle of the Piney Woods for 95 years. In 2010, the event was moved to Houston, Texas, where Lone Star Sports and Entertainment has hosted the event at the Houston Texans' NRG stadium. All three entities have shared the income and expenses the past eleven years for this event, which has attracted an average 25,000 fans annually. Sam Houston State University is extremely proud to have provided over 80% of that fan attendance over the past eleven years, in addition to compiling a 10-1 record over Stephen F. Austin University.

| Parties to the Contract:        | Sam Houston State University, Stephen F. Austin State<br>University, RCM Entertainment, L.P., d/b/a Lone Star<br>Sports & Entertainment.   |
|---------------------------------|--|
| Subject Matter of the Contract: | To memorialize the general terms and conditions, revenue sharing, and sponsorship revenue sharing, and other contractual commitments of the Parties.   |
| Purpose:                        | To continue the longstanding tradition of sportsmanship<br>rivalry between the Universities and beneficial financial<br>terms of the annual Battle of the Piney Woods football<br>game.  |
| Price:                          | Ticket purchase guarantee totaling \$75,000, plus revenue<br>sharing of income generated by general ticket sales,<br>Athletic sponsorships, and merchandise royalties,<br>estimated to be \$2,875,000. Terms of revenue sharing are<br>as follows:   |
|                                 | <b>Ticket Sales:</b> Lone Star Sports & Entertainment shall<br>retain the first \$300,000 of net ticket revenue. For ticket<br>sales over \$300,000 per game, the Parties shall each<br>receive one-third (1/3) of the revenue in excess of<br>\$300,000. The Universities shall also receive 15%<br>commission on ticket sales up to \$50,000, and 25%<br>commission on tickets sales over \$50,000 |

|                      | <b>Sponsorships:</b> Lone Star Sports & Entertainment shall retain the first \$200,000 of net sponsorship revenue derived from sponsorship sales for the game and broadcasts of the game less production costs, taxes and sales commissions. |
|----------------------|--|
| Duration:            | The initial term of the Agreement is three (3) years. The Agreement may be extended for two additional one-year terms  |
| Amendments:          | None at this time.   |
| Source of Funding:   | Shared revenue generated by ticket sales, sponsorships, and royalties from the sale of merchandise.  |
| Review Statement:    | Sam Houston State University hereby affirms that the contract will be submitted for review and approval by the Vice Chancellor and Chief Financial Officer and approval as to legal form by the Vice Chancellor and General Counsel.         |
| Form 1295 Statement: | Sam Houston State University verifies that it will require<br>the vendor to submit a Form 1295 – Certificate of<br>Interested Parties and will acknowledge the Certificate<br>using the Texas Ethics Commission's online filing system.      |

# Texas State University System Personnel

# 9. Personnel

9.A. TSUS: CONSENT: Faculty Personnel

# **TSUS:** Faculty Matters

## Recommendation

The proposed personnel actions regarding faculty for the Texas State University System components be approved.

# Background

In accordance with the System *Rules and Regulations, Chapter III, Section 1.2 Faculty Matters*, the following actions shall be submitted to the Board of Regents for approval.

# PERSONNEL REPORT - LAMAR UNIVERSITY November 2021

### FACULTY PERSONNEL CHANGES

### RESIGNATION

- 1. Adeoye, Sulaiman; Instructor, Deaf Studies & Deaf Education, effective May 31, 2021.
- 2. Duerler, Caitlin; Instructor, English & Modern Languages, effective August 31, 2021.
- 3. Handley, Valerie; Assistant Professor, Counseling, effective August 20, 2021.
- 4. Hussey, Paula; Clinical Instructor, Teacher Education, effective August 5, 2021.
- 5. Jolly, Sidney; Professor, Health & Kinesiology, effective May 31, 2021
- 6. Miller, Warren; Instructor, Sociology, Social Work, & Criminal Justice, effective August 31, 2021.
- 7. Palanki, Srinivas; Professor, Chemical Engineering, effective June 30, 2021.
- 8. Swope, Margaret; Clinical Instructor, Teacher Education, Agency Transfer, effective August 6, 2021.
- 9. Tindall, Natalie; Chair / Professor, Communication & Media, effective August 13, 2021.

### RETIREMENT

- 1. Bradley, Jerry; Professor, English & Modern Languages, effective December 31, 2021.
- 2. Duit, Charles; Instructor, Nutrition, Hospitality, & Human Services, effective May 31, 2022.
- 3. Irwin, George; Associate Professor, Physics, effective May 31, 2021.
- 4. Mann, Jim; Assoc. Prof., Sociology, Social Work, & Criminal Justice, effective December 31, 2021
- 5. Osborne, Lawrence, Professor, Computer Science, effective January 1, 2022.
- 6. Poston, Wiley; Instructor, History, effective December 31, 2021.

### **CHANGE OF STATUS**

- 1. Cai, Tianxing; Chemical Eng., Reclassification to Assist. Prof., effective September 1, 2021.
- 2. Doranga, Sushil; Mechanical Eng., Reclassification to Assist. Prof., effective September 1, 2021.
- 3. Elestwani, Maha; Art & Design, from Visiting Assist. Prof. to Assist. Prof., Tenure Track, effective September 1, 2021.

4. Freese, Elizabeth; Theatre & Dance, from Visiting Assist. Prof. to Assist. Prof., Tenure Track, effective September 1, 2021.

- 5. Fresne, Jeannette; Music, from Professor to Interim Chair / Professor, effective September 1, 2021.
- 6. Gunasekaran, Poornuma; Interim Dept. Head of Library Systems to Dept. Head of Library Systems Dept., Library Services, effective June 1, 2021.
- 7. Harn, William; Speech & Hearing Sciences, from Professor to Interim Chair / Professor, effective September 1, 2021.
- 8. Ho, Tho; Professor, Chemical Engineering, VME effective September 1, 2021.

9. MacGlaughlin, Heidi; Deaf Studies & Deaf Education, from Instructor to Assist. Prof., Tenure Track, effective September 1, 2021.

10. Michalski, Nicki; Communication & Media, from Assoc. Prof. to Interim Chair / Assoc. Prof. effective September 1, 2021.

11. Myler, Harley; Professor, Electrical Engineering, VME effective September 1, 2021.

12. Nolen, Trina; Interim Dept. Head of Technical Services to Dept. Head of Technical Services, Library Services, effective June 1, 2021.

13. Saar, Michael; Interim Assoc. Dean of the Library to Assoc. Dean of the Library, Library Services, effective June 1, 2021.

14. Shook, Brian; Music, from Chair / Assoc. Prof. to Assist. Dean / Assoc. Prof., effective September 1, 2021.

15. Thompson, Carmyn; Speech & Hearing Sciences, from Adjunct to Instructor, effective September 1, 2021.

### LEAVE OF ABSENCE

- 1. Bradley, Jerry; Professor, English & Modern Languages, begin VME effective September 1, 2021.
- 2. Forret, Jeffrey; Associate Professor, History, begin FDL effective September 1, 2021.
- 3. Harris, Patricia; Clinical Instructor, Counseling, start, effective August 2, 2021.
- 4. Hoerth, Katherine; Assist. Prof., English & Modern Lang., begin FDL effective September 1, 2021.
- 5. Jordan, Jimmie; Professor, Earth & Space Sciences, begin VME effective September 1, 2021.
- 6. Nelson, Cheryl; Clinical Instructor, Teacher Education, Start June 21, 2021; Return August 23, 2021.
- 7. Peterman, Kelli; Instructor, Nursing, begin FMLA effective September 1, 2021.
- 8. Tadmor, Rafael; Professor, Chemical Engineering, effective September 1, 2021.
- 9. Troutman, Christopher; Associate Professor, Art & Design, begin FDL effective September 1, 2021.

### **EMERITUS STATUS**

- 1. Allen, Larry; Professor, Economics & Finance, Professor Emeritus
- 2. Cavaliere, Frank; Professor, Accounting & Business Law, Distinguished Professor Emeritus
- 3. Choi, J. Y.; Professor, Economics & Finance, Distinguished Professor Emeritus
- 4. Culbertson, Robert; Professor, Music, Professor Emeritus
- 5. Curl, Eileen; Professor, Nursing, Professor Emeritus
- 6. Doerschuk, Peggy; Professor, Computer Science, Distinguished Professor Emeritus
- 7. Godkin, Lynn; Professor, Management & Marketing, Distinguished Professor Emeritus
- 8. Moss, Gisele; Professor, Accounting & Business Law, Professor Emeritus
- 9. Moss, Jimmy; Professor, Economics & Finance, Professor Emeritus
- 10. Price, Don; Professor, Economics & Finance, Professor Emeritus

#### FACULTY APPOINTMENTS, New (N) and Renewal (R)

|    | Name                            | Deg | Rank          | Department         | %FTE | Salary   | Period    |
|----|---------------------------------|-----|---------------|--------------------|------|----------|-----------|
| со | LLEGE OF ARTS & SCIEN           | CES |               |                    |      |          |           |
| R  | Adams, Amber                    | DNP | Instructor    | Nursing            | 0.60 | \$11,592 | Sum 2021  |
| R  | Allison, Amanda                 | MS  | Adjunct       | Earth / Space Sci. | 0.40 | \$6,000  | Sum 2021  |
| R  | Allison, Amanda                 | MS  | Adjunct       | Earth / Space Sci. | 0.93 | \$14,000 | Fall 2021 |
| R  | Amer, Reda                      | PhD | Assist. Prof. | Earth / Space Sci. | 0.17 | \$4,444  | Sum 2021  |
| R  | Andrei, Stefan                  | PhD | Professor     | Computer Science   | 0.25 | \$9,322  | Sum 2021  |
| Ν  | Avery, Angeliquec               | EdD | Adjunct       | Soc. / SOWK / CJ   | 0.20 | \$3,000  | Fall 2021 |
| R  | Bahrim, Cristian                | PhD | Professor     | Physics            | 0.33 | \$8,522  | Sum 2021  |
| R  | Bean, Christy                   | MS  | Adjunct       | Chem. / Bio. Chem. | 0.53 | \$8,000  | Fall 2021 |
| R  | Brewer, Timothy                 | JD  | Adjunct       | Soc. / SOWK / CJ   | 0.20 | \$3,000  | Fall 2021 |
| R  | Brice, Gary                     | MS  | Instructor    | Mathematics        | 0.25 | \$4,390  | Sum 2021  |
| R  | Broome, Mark                    | MS  | Instructor    | Soc. / SOWK / CJ   | 0.25 | \$4,095  | Sum 2021  |
| Ν  | Brubaker, Katherine             | PhD | Instructor    | Mathematics        | 1.00 | \$53,000 | FY 2022   |
| R  | Bryan, Jimmy                    | PhD | Professor     | History            | 0.50 | \$11,578 | Sum 2021  |
| Ν  | Calloway, Kacie                 | MS  | Instructor    | Nursing            | 1.00 | \$56,000 | FY 2022   |
| R  | Chandrasekaran,<br>Perumalreddy | PhD | Assoc. Prof.  | Chem. / Bio. Chem. | 0.50 | \$10,864 | Sum 2021  |
| R  | Chisholm, LeAnn                 | PhD | Assist, Prof. | Nursing            | 0.25 | \$6.838  | Sum 2021  |
| R  | Clanahan, Michael               | MS  | Adjunct       | Biology            | 0.07 | \$1,000  | Sum 2021  |
| R  | Clanahan, Michael               | MS  | Adjunct       | Biology            | 0.07 | \$1,000  | Fall 2021 |
| R  | Collins, Maegan                 | MA  | Instructor    | Political Science  | 0.50 | \$7,664  | Sum 2021  |
| R  | Couch, PJ                       | PhD | Assoc. Prof.  | Mathematics        | 0.25 | \$6,174  | Sum 2021  |
| R  | Curl, Eileen                    | PhD | Professor     | Nursing            | 0.25 | \$10,560 | Sum 2021  |
| R  | Daniel, Bobby                   | PhD | Professor     | Mathematics        | 0.33 | \$9,354  | Sum 2021  |
| R  | Davis, Mary                     | PhD | Adjunct       | Soc. / SOWK / CJ   | 0.20 | \$3,000  | Fall 2021 |
| R  | Davis, Teri                     | PhD | Assoc. Prof.  | Political Science  | 0.25 | \$7,347  | Sum 2021  |
| R  | De la Madrid, Rafael            | PhD | Assoc. Prof.  | Earth / Space Sci. | 0.33 | \$7,537  | Sum 2021  |
| R  | Douglas, Mark                   | DNP | Adjunct       | Nursing            | 0.27 | \$4,000  | Fall 2021 |
| Ν  | Dove, Daniel                    | MS  | Adjunct       | Mathematics        | 0.60 | \$9,000  | Fall 2021 |

|   |                           |      |               |                      |      |          | _         |
|---|---------------------------|------|---------------|----------------------|------|----------|-----------|
| R | Dubose, Amy               | MSN  | Instructor    | Nursing              | 0.25 | \$4,667  | Sum 2021  |
| R | Ellis, Susan              | MA   | Adjunct       | Earth / Space Sci.   | 0.27 | \$4,000  | Fall 2021 |
| R | Ervin, Melvin             | MA   | Instructor    | Univ. Studies        | 0.20 | \$3,000  | Sum 2021  |
| R | Fisher, Michelle          | MSN  | Instructor    | Nursing              | 0.50 | \$9,649  | Sum 2021  |
| R |                           | MA   |               | English / Mod. Lang. | 0.25 | . ,      | Sum 2021  |
|   | Ford, Casey               |      | Instructor    | <b>u</b>             |      | \$3,000  |           |
| R | Fowler, Jennifer          | PhD  | Assoc. Prof.  | Mathematics          | 0.25 | \$5,801  | Sum 2021  |
| R | Frelot, Jeanell           | MSN  | Instructor    | Nursing              | 0.50 | \$9,333  | Sum 2021  |
| R | Friesz, Greg              | DNP  | Adjunct       | Nursing              | 0.44 | \$6,500  | Fall 2021 |
| R | Garza, Andrew             | MS   | Adjunct       | Psychology           | 0.40 | \$6,000  | Fall 2021 |
| R | Gubala, Sara              | MA   | Instructor    | Political Science    | 0.25 | \$4,237  | Sum 2021  |
| R | Hale, Regina              | PhD  | Assist. Prof. | Nursing              | 0.42 | \$11,630 | Sum 2021  |
| R |                           | MA   |               | English / Mod. Lang. | 0.80 |          | Fall 2021 |
|   | Hays, Jacqueline          |      | Adjunct       |                      |      | \$12,000 |           |
| R | Gutierrez, Miguel         | PhD  | Adjunct       | Political Science    | 0.20 | \$3,000  | Fall 2021 |
| R | Harden, Brad              | PhD  | Assoc. Prof.  | Soc / SOWK / CJ      | 0.50 | \$10,256 | Sum 2021  |
| R | Harding, Rose             | MSN  | Instructor    | Nursing              | 0.57 | \$14,195 | Sum 2021  |
| R | Huff, Jennifer            | MSN  | Instructor    | Nursing              | 0.58 | \$11,241 | Sum 2021  |
| Ν | Hurt, Rita                | PsyD | Adjunct       | Psychology           | 0.20 | \$4,000  | Fall 2021 |
| R | Jensen-Vallin, Jacqueline | PhD  | Assoc. Prof.  | Mathematics          | 0.25 | \$6,094  | Sum 2021  |
| R | Johnson, Gretchen         | MFA  | Assist. Prof. | English / Mod. Lang. | 0.25 | \$4,047  | Sum 2021  |
| R |                           |      |               |                      |      | . ,      |           |
|   | Khoshlessan, Rezvan       | PhD  | Adjunct       | English / Mod. Lang. | 0.40 | \$6,000  | Fall 2021 |
| R | Liu, Jiangjiang           | PhD  | Professor     | Computer Science     | 0.25 | \$9,048  | Sum 2021  |
| R | Liu, Wen                  | PhD  | Assist. Prof. | Mathematics          | 0.25 | \$5,429  | Sum 2021  |
| R | Long, Elizabeth           | MSN  | Assist. Prof. | Nursing              | 0.12 | \$3,634  | Sum 2021  |
| R | Lou, Ming                 | PhD  | Instructor    | Physics              | 0.33 | \$5,819  | Sum 2021  |
| R | Maesumi, Mohsen           | PhD  | Assoc. Prof.  | Mathematics          | 0.25 | \$7,319  | Sum 2021  |
| R | Mahan, Janice             | MSN  | Adjunct       | Nursing              | 0.20 | \$3,000  | Fall 2021 |
| R | Mahfood, Valerie          | PhD  | •             | Soc. / SOWK / CJ     | 0.20 | \$3,000  | Fall 2021 |
|   | ,                         |      | Adjunct       |                      |      |          |           |
| R | Makki, Kami               | PhD  | Professor     | Computer Science     | 0.25 | \$9,064  | Sum 2021  |
| R | Marken, Alys              | MS   | Instructor    | Mathematics          | 0.25 | \$4,333  | Sum 2021  |
| R | Marsh, Shannon            | MSN  | Instructor    | Nursing              | 0.67 | \$12,491 | Sum 2021  |
| R | Martin, Christopher       | PhD  | Assoc. Prof.  | Chem. / Bio. Chem.   | 0.25 | \$6,150  | Sum 2021  |
| R | Morris, Christina         | MSN  | Instructor    | Nursing              | 0.50 | \$9,333  | Sum 2021  |
| R | Moss, Patti               | MSN  | Assist. Prof. | Nursing              | 0.21 | \$6,024  | Sum 2021  |
| R | Nainabasti, Binod         | PhD  | Instructor    | Physics              | 0.42 | \$6,528  | Sum 2021  |
| R |                           | MSN  |               | -                    | 0.50 | \$9,781  | Sum 2021  |
|   | O'Brien, Patricia         |      | Instructor    | Nursing              |      |          |           |
| R | Ojemeni, Stacey           | DNP  | Instructor    | Nursing              | 0.50 | \$9,649  | Sum 2021  |
| R | Palmer, Brandy            | MS   | Instructor    | Mathematics          | 0.33 | \$5,998  | Sum 2021  |
| R | Palmer, Troy              | EdD  | Instructor    | Nursing              | 0.42 | \$8,028  | Sum 2021  |
| R | Perkinz, Tiffany          | MA   | Adjunct       | English / Mod. Lang. | 0.20 | \$3,000  | Fall 2021 |
| R | Peterman, Keili           | MSN  | Instructor    | Nursing              | 0.40 | \$6,559  | Sum 2021  |
| R | Posey, Amanda             | MS   | Instructor    | Biology              | 0.33 | \$5,014  | Sum 2021  |
| R | Riley, Melissa            | MS   | Instructor    | Mathematics          | 0.25 | \$3,496  | Sum 2021  |
| R | Robinson, Linda           | PhD  | Assoc. Prof.  | Nursing              | 0.37 | \$12,877 | Sum 2021  |
|   |                           |      |               | 0                    |      |          |           |
| R | Rolf, Carmen              | MSN  | Instructor    | Nursing              | 0.21 | \$3,946  | Sum 2021  |
| R | Romashets, Evgeny         | PhD  | Instructor    | Earth / Space Sci.   | 0.17 | \$2,616  | Sum 2021  |
| Ν | Rossi, Jarrod             | MA   | Adjunct       | Psychology           | 0.20 | \$3,000  | Sum 2021  |
| R | Scheidemandel, Jeferson   | MS   | Instructor    | Psychology           | 0.25 | \$3,005  | Sum 2021  |
| R | Schroeder, Nicole         | MSN  | Instructor    | Nursing              | 0.25 | \$4,668  | Sum 2021  |
| R | Seaman, J.T.              | MSN  | Instructor    | Nursing              | 0.08 | \$1,724  | Sum 2021  |
| R | Sen, Cengiz               | PhD  | Assist. Prof. | Physics              | 0.17 | \$3,454  | Sum 2021  |
| R | Seratt, Jim               | MS   | Instructor    | History              | 0.25 | \$3,182  | Sum 2021  |
|   |                           |      |               |                      |      |          |           |
| R | Seymour, Rebekah          | MSN  | Instructor    | Nursing              | 0.08 | \$1,723  | Sum 2021  |
| R | Shackelford, Sommer       | MSN  | Instructor    | Nursing              | 0.50 | \$9,520  | Sum 2021  |
| R | Silvy, Elizabeth          | PhD  | Adjunct       | Biology              | 0.80 | \$12,000 | Fall 2021 |
| R | Smith, Tad                | MS   | Adjunct       | Soc. / SOWK / CJ     | 0.20 | \$3,000  | Sum 2021  |
| R | Smith, Tad                | MS   | Adjunct       | Soc. / SOWK / CJ     | 0.20 | \$3,000  | Fall 2021 |
| R | Steely, Bethany           | MSN  | Instructor    | Nursing              | 0.65 | \$12,133 | Sum 2021  |
| R | Stelly, Karen             | MS   | Adjunct       | Earth / Space Sci.   | 0.27 | \$4,000  | Fall 2021 |
| R | Sun, Bo                   | PhD  | Professor     | Computer Science     | 0.25 | \$9,178  | Sum 2021  |
| R | Svyeshnikova, Nataliya    | MS   |               | Mathematics          | 0.23 | \$5,071  |           |
|   |                           |      | Instructor    |                      |      |          | Sum 2021  |
| R | Tahaney, Craig            | JD   | Instructor    | Political Science    | 0.50 | \$8,237  | Sum 2021  |
|   |                           |      |               |                      |      |          |           |

| R<br>N | Thedford, Jennifer<br>Trahan, Donald | MSN<br>PhD | Instructor<br>Adjunct | Nursing<br>Psychology | 0.59<br>0.20 | \$12,040<br>\$4,000 | Sum 2021<br>Sum 2021 |
|--------|--------------------------------------|------------|-----------------------|-----------------------|--------------|---------------------|----------------------|
| N      | Travis, Steven                       | PhD        | Adjunct               | Psychology            | 0.40         | \$6,000             | Fall 2021            |
| R      | Tucker, Carla                        | MA         | Adjunct               | Earth / Space Sci.    | 0.40         | \$10,000            | Fall 2021            |
| R      | Vega-Guzman, Jose                    | PhD        | Assist. Prof.         | Mathematics           | 0.25         | \$5,698             | Sum 2021             |
| N      | Verrill, Lora                        | MS         | Instructor            | Nursing               | 1.00         | \$56,000            | FY 2022              |
| R      | Walston, Wayne                       | JD         | Adjunct               | Soc. / SOWK / CJ      | 0.20         | \$3,000             | Fall 2021            |
| R      | Wang, Sujing                         | PhD        | Assoc. Prof.          | Computer Science      | 0.25         | \$7,669             | Sum 2021             |
| Ň      | Webb, Melanie                        | PsyD       | Adjunct               | Psychology            | 0.20         | \$4,000             | Fall 2021            |
| R      | Wei, Suying                          | PhD        | Assoc. Prof.          | Chem. / Bio. Chem.    | 0.25         | \$5,691             | Sum 2021             |
| R      | Wenner, Lori                         | MSN        | Instructor            | Nursing               | 0.20         | \$9,649             | Sum 2021             |
| N      | Whitehead, Gwendolyn                 | PhD        | Adjunct               | English / Mod. Lang.  | 0.20         | \$3,000             | Fall 2021            |
| R      | Willey, Corie                        | MSN        | Instructor            | Nursing               | 0.20         | \$9,520             | Sum 2021             |
| R      | Wright, Lori                         | MS         | Instructor            | Soc. / SOWK / CJ      | 0.25         | \$4,673             | Sum 2021             |
| R      | Yera, Gregory                        | MS         | Adjunct               | Computer Science      | 0.23         | \$7,000             | Sum 2021<br>Sum 2021 |
| R      | Yera, Gregory                        | MS         | Adjunct               | Computer Science      | 0.47         | \$4,000             | Fall 2021            |
| R      | Yoder, Howard                        | PhD        | Assoc. Prof.          | Biology               | 0.27         | \$4,000<br>\$12,075 | Sum 2021             |
| R      |                                      | MA         |                       | English / Mod. Lang.  | 0.30         |                     | Sum 2021<br>Sum 2021 |
| R      | Zarzosa, Norma                       | PhD        | Instructor            |                       | 0.25         | \$3,717<br>\$8,052  | Sum 2021<br>Sum 2021 |
| ĸ      | Zhang, Jing                          | PND        | Assoc. Prof.          | Computer Science      | 0.25         | \$8,052             | Sum 2021             |
|        |                                      |            |                       |                       |              |                     |                      |
|        | LEGE OF BUSINESS                     |            |                       |                       |              |                     |                      |
| R      | Booth, Kara                          | MBA        | Adjunct               | Eco. & Finance        | 0.20         | \$4,000             | FPT1 2021            |
| R      | Booth, Kara                          | MBA        | Adjunct               | Eco. & Finance        | 0.20         | \$4,000             | FPT2 2021            |
| R      | Dyson, Brent                         | MBA        | Adjunct               | Const. Mgmt.          | 0.20         | \$4,000             | FPT1 2021            |
| R      | Escamilla, Craig                     | MBA        | Adjunct               | Mgmt. & Marketing     | 0.20         | \$4,000             | FPT1 2021            |
| Ν      | Kukeli, Agim                         | PhD        | Instructor            | Eco. & Finance        | 1.00         | \$60,000            | FY 2022              |
| Ν      | Nelson, Melinda                      | MBA        | Instructor            | Info. Sys. & Analysis | 1.00         | \$60,000            | FY 2022              |
| R      | Sapozhnikov, Margaret                | JD         | Adjunct               | Acct. Bus. Law        | 1.00         | \$4,000             | FPT1 2021            |
| Ν      | Shetty, Shekar                       | PhD        | Instructor            | Eco. & Finance        | 1.00         | \$60,000            | FY 2022              |
| R      | Simmons, Elizabeth                   | MBA        | Adjunct               | Info. Sys. & Analysis | 0.20         | \$5,000             | FPT2 2021            |
| R      | Tang, Wanwei                         | MS         | Adjunct               | Eco. & Finance        | 0.20         | \$4,000             | FPT2 2021            |
| R      | Waddill, James                       | MS         | Adjunct               | Const. Mgmt.          | 0.20         | \$4,000             | FPT1 2021            |
| R      | Wagner, Robert                       | PhD        | Adjunct               | Acct. & Bus. Law      | 0.20         | \$4,000             | FPT1 2021            |
| Ν      | Zimmerman, Ellen                     | PhD        | Instructor            | Mgmt. & Marketing     | 1.00         | \$60,000            | FY 2022              |
|        |                                      |            |                       |                       |              |                     |                      |
| COL    | LEGE OF EDUCATION &                  | HUMAN D    | EVELOPMENT            |                       |              |                     |                      |
| Ν      | Aeschlimann, Kristin                 | MS         | Field Sup.            | Counseling            | 0.25         | \$3,200             | Fall 2021            |
| Ν      | Akkurt, Mehmet                       | PhD        | Assist. Prof.         | Counseling            | 1.00         | \$65,000            | FY 2022              |
| R      | Allen, Shelly                        | EdD        | Clinic Instr.         | Edu. Leadership       | 0.25         | \$4,828             | Sum 2021             |
| R      | Allen, Shelly                        | EdD        | Clinic Instr.         | Edu. Leadership       | 0.25         | \$4,828             | Sum 2021             |
| R      | Azodi, Donna                         | EdD        | Assist. Prof.         | Edu. Leadership       | 0.25         | \$6,816             | Sum 2021             |
| R      | Azodi, Donna                         | EdD        | Assist. Prof.         | Edu. Leadership       | 0.25         | \$6,816             | Sum 2021             |
| R      | Barron, Cheryl                       | EdD        | Field Sup.            | Edu. Leadership       | 0.25         | \$1,600             | Sum 2021             |
| R      | Beagle, Steven                       | EdD        | Field Sup.            | Edu. Leadership       | 0.25         | \$3,200             | Sum 2021             |
| R      | Beck, Don                            | EdD        | Field Sup.            | Edu. Leadership       | 0.25         | \$1,600             | Sum 2021             |
| R      | Beckett, Donica                      | MS         | Adjunct               | Health & Kines.       | 0.20         | \$3,000             | Fall 2021            |
| R      | Bedard, Susan                        | EdD        | Visit Faculty         | Edu. Leadership       | 0.50         | \$9,167             | Sum 2021             |
| R      | Belaire, Christine                   | PhD        | Adjunct               | Counseling            | 0.20         | \$3,000             | Sum 2021             |
| R      | Bell, Sanee                          | EdD        | Field Sup.            | Edu. Leadership       | 0.25         | \$1,600             | Sum 2021             |
| R      | Bellard, Quentin                     | MS         | Adjunct               | Edu. Leadership       | 0.20         | \$3,000             | Sum 2021             |
| R      | Blount, Margi                        | EdD        | Field Sup.            | Edu. Leadership       | 0.25         | \$1,600             | Sum 2021             |
| R      | Borel, Daryl Ann                     | EdD        | Clinic Instr.         | Edu. Leadership       | 0.25         | \$5,866             | Sum 2021             |
| R      | Borel, Daryl Ann                     | EdD        | Clinic Instr.         | Edu. Leadership       | 0.25         | \$5,866             | Sum 2021             |
| R      | Bosch, Morghan                       | EdD        | Adjunct               | Edu. Leadership       | 0.20         | \$3,000             | Sum 2021             |
| R      | Botos, Michelle                      | PhD        | Clinic Instr.         | Edu. Leadership       | 0.50         | \$9,166             | Sum 2021             |
| R      | Botos, Michelle                      | PhD        | Clinic Instr.         | Edu. Leadership       | 0.25         | \$4,583             | Sum 2021             |
| N      | Breaux, Darlene                      | EdD        | Adjunct               | Edu. Leadership       | 0.20         | \$4,000             | Fall 2021            |
| N      | Brem, Michelle                       | MS         | Field Sup.            | Counseling            | 0.25         | \$3,200             | Fall 2021            |
| R      | Brown, Johnny                        | EdD        | Field Sup.            | Edu. Leadership       | 0.25         | \$3,200             | Sum 2021             |
|        |                                      |            |                       |                       |              |                     |                      |

| R | Brown, Johnny        | EdD | Field Sup.        | Edu. Leadership                       | 0.25 | \$3,200  | Fall 2021 |
|---|----------------------|-----|-------------------|---------------------------------------|------|----------|-----------|
| R | Brown, Kelly         | EdD | Assist. Prof.     | Edu. Leadership                       | 1.00 | \$21,316 | Sum 2021  |
|   |                      |     |                   |                                       |      |          |           |
| R | Carlisle, Robert     | PhD | Dist. Clin. Prof. | Counseling                            | 0.50 | \$10,042 | Sum 2021  |
| R | Carlisle, Robert     | PhD | Dist. Clin. Prof. | Counseling                            | 0.50 | \$10,042 | Sum 2021  |
| R | Carter, Sharon       | MS  | Adjunct           | Teacher Ed.                           | 0.20 | \$3,000  | Fall 2021 |
| R | Carter, Sharon       | MS  | Adjunct           | Teacher Ed.                           | 0.60 | \$9,000  | Fall 2021 |
| R |                      | PhD |                   |                                       | 0.20 |          | Sum 2021  |
|   | Chancy, Eric         |     | Adjunct           | Counseling.                           |      | \$3,000  |           |
| R | Chancy, Eric         | PhD | Adjunct           | Counseling                            | 0.20 | \$3,000  | Fall 2021 |
| R | Choate, Pamela       | MS  | Adjunct           | Teacher Ed.                           | 0.40 | \$6,000  | Fall 2021 |
| R | Christian, Melonie   | EdD | Field Sup.        | Edu. Leadership                       | 0.25 | \$1,600  | Sum 2021  |
| R | Cioci, Nickolaus     | EdD | Staff Adjunct     | Edu. Leadership                       | 0.20 | \$4,000  | Sum 2021  |
|   |                      |     | •                 | -                                     |      |          |           |
| R | Collins, Crystal     | PhD | Adjunct           | Counseling                            | 0.20 | \$3,000  | Sum 2021  |
| R | Collins, Crystal     | PhD | Adjunct           | Counseling                            | 0.20 | \$3,000  | Fall 2021 |
| R | Colson, J            | EdD | Field Sup.        | Edu. Leadership                       | 0.25 | \$1,600  | Sum 2021  |
| R | Corcoran, Katy       | EdD | Clinic Instr.     | Edu. Leadership                       | 0.25 | \$4,833  | Sum 2021  |
| R |                      | EdD | Clinic Instr.     |                                       | 0.25 | \$4,833  | Sum 2021  |
|   | Corcoran, Katy       |     |                   | Edu. Leadership                       |      |          |           |
| R | Credit, Andre        | EdD | Field Sup.        | Edu. Leadership                       | 0.25 | \$1,600  | Sum 2021  |
| R | Creel, Jimmy         | EdD | Assist. Prof.     | Edu. Leadership                       | 0.25 | \$5,584  | Sum 2021  |
| R | Creel, Jimmy         | EdD | Assist. Prof.     | Edu. Leadership                       | 0.25 | \$5,584  | Sum 2021  |
| R | Cummings, Cynthia    | EdD | Assoc. Prof.      | Edu Leadership                        | 0.25 | \$6,822  | Sum 2021  |
| R | Cummings, Cynthia    | EdD | Assoc. Prof.      | Edu. Leadership                       | 0.25 | \$6,822  | Sum 2021  |
|   |                      |     |                   |                                       |      |          |           |
| R | Drnach, Grace        | MS  | Adjunct           | Health & Kines.                       | 0.20 | \$3,000  | Fall 2021 |
| R | Edwards, Travis      | EdD | Field Sup.        | Edu. Leadership                       | 0.25 | \$1,600  | Sum 2021  |
| R | Faulk, Neil          | EdD | Assist. Prof.     | Edu. Leadership                       | 1.00 | \$21,334 | Sum 2021  |
| R | Flamez, Brande       | PhD | Dist Clin. Prof.  | Counseling                            | 0.25 | \$5,019  | Sum 2021  |
| R | Flamez, Brande       | PhD | Dist Clin. Prof.  | Counseling                            | 0.50 | \$10,038 | Sum 2021  |
|   | ,                    |     |                   |                                       |      |          |           |
| R | Flamez, Brande       | PhD | Dist Clin. Prof.  | Counseling                            | 0.25 | \$5,019  | Sum 2021  |
| R | Floyd, Darrell       | EdD | Field Sup.        | Edu. Leadership                       | 0.25 | \$3,200  | Sum 2021  |
| R | Fong, Donna          | EdD | Clinic Instr.     | Edu. Leadership                       | 0.25 | \$5,017  | Sum 2021  |
| R | Fong, Donna          | EdD | Clinic Instr.     | Edu. Leadership                       | 0.25 | \$5,017  | Sum 2021  |
| N | Fountain, Tara       | EdD | Field Sup.        | Edu. Leadership                       | 0.25 | \$3,200  | Fall 2021 |
|   | •                    |     |                   | -                                     |      |          |           |
| R | Francisco, Urica     | MS  | Adjunct           | Edu. Leadership                       | 0.25 | \$3,200  | Fall 2021 |
| R | Frick, John          | EdD | Adjunct           | Edu. Leadership                       | 0.20 | \$4,000  | Sum 2021  |
| R | Fuller, David        | EdD | Adjunct           | Edu. Leadership                       | 0.20 | \$4,000  | Sum 2021  |
| R | Gil, Amy             | EdD | Field Sup.        | Edu. Leadership                       | 0.25 | \$3,200  | Sum 2021  |
| R | Greenidge, Wendy     | PhD | Assoc. Prof.      | Counseling                            | 0.50 | \$13,095 | Sum 2021  |
|   |                      |     |                   |                                       |      |          |           |
| R | Greenidge, Wendy     | PhD | Assoc. Prof.      | Counseling                            | 0.50 | \$13,095 | Sum 2021  |
| R | Grogan, Kelly        | EdD | Adjunct           | Edu. Leadership                       | 0.40 | \$6,000  | Sum 2021  |
| R | Hall, Mary           | MS  | Field Sup.        | Edu. Leadership                       | 0.25 | \$3,200  | Sum 2021  |
| R | Hall, Mary           | MS  | Field Sup.        | Edu. Leadership                       | 0.25 | \$3,200  | Fall 2021 |
| Ν | Hamilton, Robert     | MS  | Adjunct           | Health & Kines.                       | 0.20 | \$3,000  | Fall 2021 |
| R |                      |     |                   |                                       |      |          | Sum 2021  |
|   | Hamza, Mohammad      | PhD | Professor         | Counseling                            | 0.50 | \$13,577 |           |
| R | Hamza, Mohammad      | PhD | Professor         | Counseling                            | 0.25 | \$6,789  | Sum 2021  |
| R | Hamza, Mohammad      | PhD | Professor         | Counseling                            | 0.25 | \$6,789  | Sum 2021  |
| R | Handley, Valerie     | PhD | Assist. Prof.     | Counseling                            | 0.50 | \$10,583 | Sum 2021  |
| R | Hanson, Piia         | MS  | Adjunct           | Health & Kines.                       | 0.20 | \$3,000  | Fall 2021 |
|   |                      |     |                   |                                       |      |          |           |
| R | Harapnuik, Dwayne    | PhD | Clinic Instr.     | Edu. Leadership                       | 0.50 | \$9,483  | Sum 2021  |
| R | Harris, Patricia     | EdD | Clinic Instr.     | Counseling                            | 0.50 | \$10,730 | Sum 2021  |
| R | Harris, Patricia     | EdD | Clinic Instr.     | Counseling                            | 0.50 | \$10,730 | Sum 2021  |
| R | Harrison, Glen       | EdD | Clinic Instr.     | Edu. Leadership                       | 0.25 | \$4,828  | Sum 2021  |
| R | Harrison, Glen       | EdD | Clinic Instr.     | Edu. Leadership                       | 0.25 | \$4,828  | Sum 2021  |
| R |                      |     | Clinic Instr.     |                                       | 0.25 |          |           |
|   | Harvey, Thomas       | EdD |                   | Edu. Leadership                       |      | \$4,835  | Sum 2021  |
| R | Harvey, Thomas       | EdD | Clinic Instr.     | Edu. Leadership                       | 0.25 | \$4,835  | Sum 2021  |
| R | Hefner-Babb, Theresa | EdD | Adjunct           | Teacher Ed.                           | 0.02 | \$3,000  | Fall 2021 |
| R | Hestand, Mary        | PhD | Adjunct           | Counseling                            | 0.20 | \$3,000  | Sum 2021  |
| R | Hestand, Mary        | PhD | Adjunct           | Counseling                            | 0.20 | \$3,000  | Sum 2021  |
| R | Hestand, Mary        | PhD | Adjunct           | Counseling                            | 0.20 | \$3,000  | Fall 2021 |
|   |                      |     |                   | •                                     |      |          |           |
| R | Higgs, James Albert  | PhD | Adjunct           | Edu. Leadership                       | 0.20 | \$3,000  | Sum 2021  |
| R | Hinerman, Krystal    | PhD | Clinic Instr.     | Edu. Leadership                       | 1.00 | \$22,461 | Sum 2021  |
| R | Holder, Glenda       | EdD | Field Sup.        | Edu. Leadership                       | 0.25 | \$1,600  | Sum 2021  |
| Ν | Holland, Pamela      | MS  | Field Sup.        | Edu. Leadership                       | 0.25 | \$3,200  | Fall 2021 |
| R | Hughes-Lynch, Claire | PhD | Adjunct           | Edu. Leadership                       | 0.20 | \$3,000  | Sum 2021  |
| - |                      | -   | -,                | · · · · · · · · · · · · · · · · · · · |      | ,        |           |
|   |                      |     |                   |                                       |      |          |           |

| R   | Hughes-Lynch, Claire | PhD | Adjunct          | Edu. Leadership    | 0.20 | \$3,000       | Sum 2021  |
|-----|----------------------|-----|------------------|--------------------|------|---------------|-----------|
|     |                      |     |                  | •                  |      |               |           |
| R   | Hunter, O'tilia      | PhD | Adjunct          | Counseling         | 0.20 | \$3,000       | Sum 2021  |
| R   | Jarrell, Johnny      | MS  | Staff Adjunct    | Teacher Ed.        | 0.20 | \$3,000       | Fall 2021 |
| R   | Jarrell, Johnny      | MS  | Staff Adjunct    | Teacher Ed.        | 0.20 | \$3,000       | Sum 2021  |
| R   |                      |     | •                |                    |      |               |           |
| ĸ   | Johnson, Wiley       | EdD | Field Sup.       | Edu. Leadership    | 0.25 | \$1,600       | Sum 2021  |
|     | Jones-Trebatoski,    |     |                  |                    |      |               |           |
| R   | Kathleen             | PhD | Adjunct          | Counseling         | 0.20 | \$3,000       | Sum 2021  |
|     |                      |     |                  | Health & Kines.    | 0.20 | . ,           |           |
| R   | Joshi, Praphul       | PhD | Assoc. Prof.     |                    |      | \$15,917      | Sum 2021  |
| R   | Kimmons, Janice      | PhD | Adjunct          | Nutr/Hosp/Hum Srvs | 0.60 | \$9,000       | Fall 2021 |
| R   | Kish-Molina, Marilyn | PhD | Instructor       | Dean's Office      | 0.30 | \$3,000       | Sum 2021  |
|     |                      |     |                  |                    |      |               |           |
| R   | Lackey, Steven       | PhD | Adjunct          | Counseling         | 0.40 | \$6,000       | Sum 2021  |
| R   | Leach, Sherrie       | EdD | Field Sup.       | Edu. Leadership    | 0.25 | \$3,200       | Sum 2021  |
| R   | Lee, Donny           | EdD | Field Sup.       | Edu. Leadership    | 0.25 | \$1,600       | Sum 2021  |
|     |                      |     | •                | •                  |      |               |           |
| Ν   | Lewis, Angela        | MS  | Adjunct          | Teacher Ed         | 0.20 | \$3,000       | Fall 2021 |
| R   | Lim, Mee-Gaik        | PhD | Adjunct          | Counseling         | 0.40 | \$6,000       | Fall 2021 |
| R   | Lopez, Belinda       | PhD | Assoc. Prof.     | Counseling         | 0.50 | \$11,741      | Sum 2021  |
|     |                      |     |                  |                    |      |               |           |
| R   | Mannino, Gina        | EdD | Field Sup.       | Edu. Leadership    | 0.25 | \$1,600       | Sum 2021  |
| R   | Martin, Gary         | PhD | Professor        | Edu. Leadership    | 0.25 | \$8,311       | Sum 2021  |
| R   | Martin, Gary         | PhD | Professor        | Edu. Leadership    | 0.25 | \$8,311       | Sum 2021  |
|     |                      |     |                  | •                  |      |               |           |
| Ν   | McCann, Robin        | MS  | Field Sup.       | Counseling         | 0.25 | \$3,200       | Fall 2021 |
| R   | McFarlin, Shannon    | PhD | Assist. Prof.    | Counseling         | 0.50 | \$10,646      | Sum 2021  |
| R   | McFarlin, Shannon    | PhD | Assist. Prof.    | Counseling         | 0.25 | \$5,323       | Sum 2021  |
|     |                      |     |                  | 5                  |      |               |           |
| R   | McFarlin, Shannon    | PhD | Assist. Prof.    | Counseling         | 0.25 | \$5,323       | Sum 2021  |
|     | McGee Snyder,        |     |                  |                    |      |               |           |
| R   | Monalisa             | PhD | Adjunct          | Counseling         | 0.20 | \$3,000       | Sum 2021  |
| IX. |                      | UID | Aujunici         | Couriseiing        | 0.20 | ψ3,000        | Sum 2021  |
|     | McGee Snyder,        |     |                  |                    |      |               |           |
| R   | Monalisa             | PhD | Adjunct          | Counseling         | 0.20 | \$3,000       | Sum 2021  |
| R   | McGough, Kimberly    | PhD | Assist. Prof.    | Counseling         | 0.50 | \$10,522      | Sum 2021  |
|     |                      |     |                  |                    |      |               |           |
| R   | McGough, Kimberly    | PhD | Assist. Prof.    | Counseling         | 0.50 | \$10,522      | Sum 2021  |
| Ν   | McPherson, William   | EdD | Field Sup.       | Edu. Leadership    | 0.25 | \$3,200       | Fall 2021 |
| R   | Meeuwse, Kristi      | EdD | Adjunct          | Edu. Leadership    | 0.20 | \$3,000       | Sum 2021  |
|     |                      |     |                  | •                  |      |               |           |
| R   | Millmore, Patrick    | PhD | Adjunct          | Counseling         | 0.20 | \$3,000       | Sum 2021  |
| R   | Millmore, Patrick    | PhD | Adjunct          | Counseling         | 0.40 | \$6,000       | Fall 2021 |
| R   | Mohr, John           | PhD | Adjunct          | Edu. Leadership    | 0.20 | \$3,000       | Sum 2021  |
|     |                      |     |                  | •                  |      |               |           |
| R   | Mohr, John           | PhD | Adjunct          | Edu. Leadership    | 0.20 | \$3,000       | Sum 2021  |
| R   | Monachello, Ronald   | PhD | Adjunct          | Counseling         | 0.20 | \$3,000       | Sum 2021  |
| R   | Moore, Sandra        | EdD | Field Sup.       | Ed Leadership      | 0.25 | \$3,200       | Sum 2021  |
|     |                      |     | •                |                    |      |               |           |
| R   | Morales-Velez, Maria | MS  | Adjunct          | Health & Kines.    | 0.20 | \$3,000       | Fall 2021 |
| R   | Moses, Britani       | EdD | Field Sup.       | Edu. Leadership    | 0.25 | \$1,600       | Sum 2021  |
| R   | Msengi, Clementine   | EdD | Visiting Faculty | Edu. Leadership    | 1.00 | \$23,147      | Sum 2021  |
|     |                      |     |                  |                    |      |               |           |
| R   | Mullican, Jeanne     | MS  | Instructor       | Health & Kines.    | 0.50 | \$7,743       | Sum 2021  |
| R   | Mylroie, Robika      | PhD | Clinic Instr.    | Counseling         | 0.50 | \$10,033      | Sum 2021  |
| R   | Mylroie, Robika      | PhD | Clinic Instr.    | Counseling         | 0.50 | \$10.033      | Sum 2021  |
|     |                      |     |                  |                    |      | + - )         |           |
| R   | Nguyen, Anna         | PhD | Clinic Instr.    | Counseling         | 0.50 | \$11,549      | Sum 2021  |
| R   | Nguyen, Anna         | PhD | Clinic Instr.    | Counseling         | 0.50 | \$11,549      | Sum 2021  |
| R   | Nicks, Robert        | PhD | Assoc. Prof.     | Edu. Leadership    | 0.25 | \$7,176       | Sum 2021  |
|     |                      |     |                  |                    |      |               |           |
| R   | Nicks, Robert        | PhD | Assoc. Prof.     | Edu. Leadership    | 0.25 | \$7,176       | Sum 2021  |
| R   | Nikuze, Scholastique | PhD | Adjunct          | Health & Kines.    | 0.20 | \$3,000       | Fall 2021 |
| R   | Nikuze, Scholastique | PhD | Adjunct          | Health & Kines.    | 0.20 | \$3,000       | Fall 2021 |
|     | •                    |     | Assist. Prof.    |                    |      | \$20,667      |           |
| R   | Nix, Jerry V         | PhD |                  | Edu. Leadership    | 1.00 |               | Sum 2021  |
| R   | O'Connor Jr., Johnny | PhD | Assoc. Prof.     | Edu. Leadership    | 0.50 | \$13,593      | Sum 2021  |
| R   | Padovan, Federico    | EdD | Adjunct          | Edu. Leadership    | 0.20 | \$3,000       | Sum 2021  |
| R   | Parcell, Earl        | EdD | Field Sup.       | Edu. Leadership    | 0.25 | \$1,600       | Sum 2021  |
|     |                      |     |                  |                    |      |               |           |
| R   | Patterson, Pamela    | MS  | Visiting Faculty | Teacher Ed.        | 1.00 | \$55,000      | FY 21-22  |
| R   | Paz, David           | EdD | Field Sup.       | Edu. Leadership    | 0.25 | \$1,600       | Sum 2021  |
| R   | Pinter, Erika        | PhD | •                | •                  | 0.20 |               |           |
|     |                      |     | Adjunct          | Edu. Leadership    |      | \$3,000       | Sum 2021  |
| R   | Podnewich, Christy   | MS  | Field Sup.       | Edu. Leadership    | 0.25 | \$3,200       | Fall 2021 |
| R   | Powell, Melanie      | MS  | Adjunct          | Edu. Leadership    | 0.20 | \$3,000       | Sum 2021  |
| R   | Puente, Christina    | EdD | Clinic Instr.    | Edu. Leadership    | 0.25 | \$5,017       | Sum 2021  |
|     |                      |     |                  |                    |      |               |           |
| R   | Puente, Christina    | EdD | Clinic Instr.    | Edu. Leadership    | 0.25 | \$5,017       | Sum 2021  |
| R   | Ramsey, Donna        | MS  | Adjunct          | Edu. Leadership    | 0.20 | \$3,000       | Sum 2021  |
| R   | Rascoe, Chane        | EdD | Field Sup.       | Edu. Leadership    | 0.25 | \$3,200       | Sum 2021  |
|     |                      |     |                  |                    | 0.20 | <i>40,200</i> |           |

| R  | Reed, Julene         | EdD | Adjunct          | Edu. Leadership  | 0.20 | \$3,000          | Sum 2021  |
|----|----------------------|-----|------------------|--|------|------------------|-----------|
| R  | Rhodes, William      | EdD | Field Sup.       | Edu. Leadership  | 0.25 | \$1,600          | Sum 2021  |
|    |                      | EdD |                  |  | 0.25 |                  | Sum 2021  |
| R  | Rios, Cristina       |     | Field Sup.       | Edu. Leadership  |      | \$8,863          |           |
| R  | Robbins, Kristin     | MS  | Field Sup        | Edu. Leadership  | 0.25 | \$3,200          | Sum 2021  |
| R  | Robbins, Kristin     | MS  | Field Sup.       | Edu.Leadership   | 0.25 | \$3,200          | Fall 2021 |
| R  | Sadik, Suhad         | PhD | Adjunct          | Counseling   | 0.20 | \$3,000          | Sum 2021  |
| R  | Sadik, Suhad         | PhD | Adjunct          | Counseling   | 0.20 | \$3,000          | Sum 2021  |
|    |                      |     |                  | 5  |      |                  |           |
| R  | Shelton, Virginia    | PhD | Professor        | Edu. Leadership  | 1.00 | \$32,912         | Sum 2021  |
| R  | Shultz, Deborah      | MS  | Field Sup.       | Edu. Leadership  | 0.25 | \$3,200          | Fall 2021 |
| R  | Singh, Mamta         | PhD | Assoc. Prof.     | Dean's Office  | 1.00 | \$5,000          | Sum 2021  |
| R  | Sisk, Dorothy        | PhD | Professor        | Edu. Leadership  | 0.06 | \$3,004          | Sum 2021  |
| R  |                      | PhD | Professor        | Edu. Leadership  | 0.25 |                  |           |
|    | Sisk, Dorothy        |     |                  |  |      | \$11,266         | Sum 2021  |
| R  | Sisk, Dorothy        | PhD | Professor        | TGS  | 0.75 | \$6,000          | Sum 2021  |
| Ν  | Sneed, Jason         | EdD | Field Sup.       | Edu. Leadership  | 0.25 | \$3,200          | Fall 2021 |
| R  | Snook, Joydel        | PhD | Assist. Prof.    | Counseling   | 0.25 | \$5,325          | Sum 2021  |
| R  | Snook, Joydel        | PhD | Assist. Prof.    | Counseling   | 0.50 | \$10,649         | Sum 2021  |
|    |                      |     |                  |  |      |                  |           |
| R  | Snook, Joydel        | PhD | Assist. Prof.    | Counseling   | 0.25 | \$5,325          | Sum 2021  |
| Ν  | Stevens, Marcia      | MS  | Field Sup.       | Teacher Ed.  | 0.25 | \$3,000          | Fall 2021 |
| R  | Still, Maridale      | EdD | Adjunct          | Edu. Leadership  | 0.20 | \$3,000          | Sum 2021  |
| R  | Still, Maridale      | EdD | Adjunct          | Edu. Leadership  | 0.20 | \$3,000          | Sum 2021  |
|    |                      |     |                  |  |      |                  |           |
| R  | Stone, Melinda       | EdD | Field Sup.       | Edu. Leadership  | 0.25 | \$1,600          | Sum 2021  |
| Ν  | Stroud, Jennifer     | MS  | Field Sup.       | Counseling   | 0.25 | \$3,200          | Fall 2021 |
| R  | Sutton, Johnathan    | PhD | Field Sup.       | Edu. Leadership  | 0.25 | \$1,600          | Sum 2021  |
| R  | Sylvan, Yvette       | EdD | Field Sup.       | Edu. Leadership  | 0.25 | \$1,600          | Sum 2021  |
| R  |                      | EdD |                  |  | 0.25 | \$1,600          | Sum 2021  |
|    | Sylvester, Arthur    |     | Field Sup.       | Edu. Leadership  |      |                  |           |
| Ν  | Taylor, Janice       | EdD | Adjunct          | Edu. Leadership  | 0.20 | \$4,000          | Fall 2021 |
| R  | Troxclair, Debbie    | PhD | Assoc. Prof.     | Edu. Leadership  | 0.25 | \$5,809          | Sum 2021  |
| R  | Troxclair, Debbie    | PhD | Assoc. Prof.     | Edu. Leadership  | 0.25 | \$5,809          | Sum 2021  |
| Ν  | Vessel, Bonnie       | MS  | Field Sup.       | Teacher Ed.  | 0.25 | \$2,000          | Fall 2021 |
|    |                      |     |                  |  |      |                  |           |
| R  | Villate, Vanessa     | PhD | Assoc. Prof.     | Edu. Leadership  | 0.25 | \$5,791          | Sum 2021  |
| R  | Villate, Vanessa     | PhD | Assoc. Prof.     | Edu. Leadership  | 0.25 | \$5,792          | Sum 2021  |
| R  | Walker, Gabriela     | PhD | Adjunct          | Edu. Leadership  | 0.20 | \$3,000          | Sum 2021  |
| R  | Washington, Kathryn  | EdD | Assist. Prof.    | Edu. Leadership  | 0.25 | \$5,292          | Sum 2021  |
| R  | Washington, Kathryn  | EdD | Assist. Prof.    | Edu. Leadership  | 0.25 | \$5,292          | Sum 2021  |
|    |                      |     |                  |  |      |                  |           |
| R  | Weeks, D'Andrea      | EdD | Adjunct          | Edu. Leadership  | 0.20 | \$4,000          | Sum 2021  |
| R  | Wenke, Andrea        | EdD | Field Sup.       | Edu. Leadership  | 0.25 | \$1,600          | Sum 2021  |
| R  | White, Porchanee'    | PhD | Clinic Instr.    | Edu. Leadership  | 0.25 | \$5,009          | Sum 2021  |
| R  | White, Porchanee'    | PhD | Clinic Instr.    | Edu. Leadership  | 0.25 | \$5,009          | Sum 2021  |
| R  |                      |     |                  |  | 0.25 |                  |           |
|    | Williams, Deirdre    | EdD | Field Sup.       | Edu. Leadership  |      | \$1,600          | Sum2021   |
| R  | Williams, Kaye       | EdD | Field Sup.       | Edu. Leadership  | 0.25 | \$1,600          | Sum 2021  |
| R  | Wines, Lisa          | PhD | Assoc. Prof.     | Counseling   | 0.50 | \$12,741         | Sum 2021  |
| R  | Wines, Lisa          | PhD | Assoc. Prof.     | Counseling   | 0.25 | \$6,370          | Sum 2021  |
| R  | Wines, Lisa          | PhD | Assoc. Prof.     | Counseling   | 0.25 | \$6,370          | Sum 2021  |
|    |                      |     |                  |  |      | ψ0,370<br>Φο.000 |           |
| R  | Wood, Jane           | PhD | Adjunct          | Counseling   | 0.20 | \$3,000          | Sum 2021  |
| Ν  | Yaseen, Niveen       | EdD | Adjunct          | Edu. Leadership  | 0.20 | \$4,000          | Fall 2021 |
| R  | Ybarra, Barbara      | EdD | Adjunct          | Edu. Leadership  | 0.20 | \$4,000          | Sum 2021  |
| R  | Yoo, Hyunjeong       | PhD | Assoc. Prof.     | Edu. Leadership  | 0.25 | \$6,005          | Sum 2021  |
|    |                      |     |                  |  |      |                  |           |
| R  | Yoo, Hyunjeong       | PhD | Assoc. Prof.     | Edu. Leadership  | 0.08 | \$2,002          | Sum 2021  |
| R  | Yoo, Hyunjeong       | PhD | Assoc. Prof.     | Edu. Leadership  | 0.25 | \$6,005          | Sum 2021  |
| R  | Young, James         | PhD | Assoc. Prof.     | Edu. Leadership  | 1.00 | \$27,015         | Sum 2021  |
|    |                      |     |                  | ·  |      |                  |           |
|    |                      |     |                  |  |      |                  |           |
| 00 | LLEGE OF ENGINEERING |     |                  |  |      |                  |           |
|    |                      | DhD | Accos Drof       | Electrical Eng.  | 0.33 | \$10,343         | POT 1     |
| R  | Barzegaran, Reza     | PhD | Assoc. Prof.     |  | 0.33 |                  |           |
| R  | Brake, Nicholas      | PhD | Assoc. Prof.     | Civil / Environ. Eng.  | 0.25 | \$5,232          | POT 2     |
| R  | Bryant, Duncan       | PhD | Adjunct          | Civil / Environ. Eng.  | 0.03 | \$333            | Fall 2021 |
| R  | Bryant, Duncan       | PhD | Adjunct          | Civil / Environ. Eng.  | 0.17 | \$1,667          | Fall 2021 |
| R  | Doranga, Sushil      | PhD | Visiting Assist. | Mechanical Eng.  | 0.25 | \$6,667          | POT 2     |
|    |                      |     |                  | •  |      |                  |           |
| R  | Doranga, Sushil      | PhD | Visiting Assist. | Mechanical Eng.  | 0.25 | \$6,667          | POT 2     |
| R  | Fan, Zhe             | PhD | Assist. Prof.    | Mechanical Eng.  | 0.25 | \$7,500          | POT 2     |
| R  | He, Ping             | PhD | Assist. Prof.    | Mechanical Eng.  | 0.25 | \$7,875          | POT 2     |
| R  | Li, Xianchang        | PhD | Professor        | Mechanical Eng.  | 0.25 | \$8,092          | POT 2     |
|    |                      |     |                  | in the second se | 0.20 | 40,00L           | 2         |

| R   | Li, Xianchang          | PhD     | Professor        | Mechanical Eng.       | 0.25 | \$8,092  | POT 2     |
|-----|------------------------|---------|------------------|-----------------------|------|----------|-----------|
| R   |                        | PhD     | Assoc. Prof.     |                       | 0.25 |          | POT 3     |
|     | Li, Yueqing            |         |                  | Industrial Eng.       |      | \$7,728  |           |
| R   | Li, Yueqing            | PhD     | Assoc. Prof.     | Industrial Eng.       | 0.25 | \$7,728  | POT 3     |
| R   | Liu, Xinyu             | PhD     | Professor        | Industrial Eng.       | 0.25 | \$8,182  | POT 2     |
| R   | Liu, Xinyu             | PhD     | Professor        | Industrial Eng.       | 0.25 | \$8,182  | POT 3     |
| R   | Marquez, Alberto       | PhD     | Assoc. Prof.     | Industrial Eng.       | 0.25 | \$7,559  | POT 2     |
|     |                        |         |                  | Ũ                     |      |          |           |
| R   | Marquez, Alberto       | PhD     | Assoc. Prof.     | Industrial Eng.       | 0.25 | \$7,559  | POT 2     |
| R   | Muller, Gerhardt       | MS      | Adjunct          | Industrial Eng.       | 0.20 | \$5,000  | Fall 2021 |
| R   | Patki, Ajit            | PhD     | Visiting Assist. | Mechanical Eng.       | 0.25 | \$6,008  | POT 3     |
| R   | Qian, Qin              | PhD     | Assoc. Prof.     | Civil / Environ. Eng. | 0.25 | \$7,565  | POT 3     |
| R   | Sayil, Selahattin      | PhD     | Professor        | Electrical Eng.       | 0.33 | \$12,088 | POT 3     |
|     |                        |         |                  |                       |      |          |           |
| R   | Sekoni, Tosin          | PhD     | Adjunct          | Civil / Environ. Eng. | 0.03 | \$333    | Fall 2021 |
| R   | Sekoni, Tosin          | PhD     | Adjunct          | Civil / Environ. Eng. | 0.17 | \$1,667  | Fall 2021 |
| R   | Selvaratnam, Thinesh   | PhD     | Assist. Prof.    | Civil / Environ. Eng. | 0.25 | \$7,725  | POT2      |
| R   | White, Timothy         | BS      | Adjunct          | Civil / Environ. Eng. | 0.03 | \$333    | Fall 2021 |
| R   | White, Timothy         | BS      | Adjunct          | Civil / Environ. Eng. | 0.17 | \$1,667  | Fall 2021 |
| R   | Wu, Xing               | PhD     | Assoc. Prof.     | Civil / Environ. Eng. | 0.25 | \$7,785  | POT 3     |
|     |                        |         |                  | 6                     |      |          |           |
| R   | Yao, Chun-Wei          | PhD     | Assist. Prof.    | Mechanical Eng.       | 0.25 | \$7,887  | POT 3     |
| R   | Yao, Chun-Wei          | PhD     | Assist. Prof.    | Mechanical Eng.       | 0.25 | \$7,887  | POT 3     |
| R   | Yentzen, Gary          | MS      | Instructor       | Industrial Eng.       | 0.25 | \$5,895  | POT 3     |
| CO  | LLEGE OF FINE ARTS & C | OMMUNIC |                  |                       |      |          |           |
| R   | Azios, Jamie           | PhD     | Assoc. Prof.     | Speech & Hearing      | 0.25 | \$7,500  | Sum 2021  |
| R   | Azios, Michael         | PhD     | Assist. Prof.    | Speech & Hearing      | 0.50 | \$13,334 | Sum 2021  |
|     |                        |         |                  | 1 0                   |      |          |           |
| R   | Benson, Jack           | MM      | Instructor       | Music                 | 0.25 | \$3,916  | Sum 2021  |
| Ν   | Bienvenu, Martina      | PhD     | Adjunct          | Deaf Studies & Edu.   | 0.20 | \$3,000  | Sum 2021  |
| Ν   | Brincks, Alan          | MFA     | Instructor       | Theatre /& Dance      | 1.00 | \$45,000 | FY 2022   |
| R   | Cathey, Kristyn        | MMC     | Adjunct          | Comm. & Media         | 0.20 | \$3,000  | Sum 2021  |
| R   | Clark, Mary            | PhD     | Chair / Prof.    | Deaf Studies & Edu.   | 0.25 | \$9,281  | Sum 2021  |
| R   | Cooper, Melonee        | MM      | Adjunct          | Music                 | 0.60 | \$9,000  | Fall 2021 |
|     |                        |         |                  |                       |      |          |           |
| Ν   | DeMars, Tony           | PhD     | Professor        | Comm. & Media         | 1.00 | \$83,000 | FY 2022   |
| R   | Dyrhaug, Kurt          | MFA     | Professor        | Art & Design          | 0.25 | \$6,495  | Sum 2021  |
| Ν   | Fedell, Lucas          | MFA     | Adjunct          | Theatre & Dance       | 0.20 | \$3,000  | Fall 2021 |
| R   | Felipe, Lilian         | PhD     | Assist. Prof.    | Speech & Hearing      | 0.50 | \$11,500 | Sum 2021  |
| R   | Fischer, Julia         | PhD     | Assoc. Prof.     | Art & Design          | 0.25 | \$6,172  | Sum 2021  |
| N   | Frugia, Shannon        | AuD     | Adjunct          | Speech & Hearing      | 0.20 | \$4,000  | Fall 2021 |
|     |                        |         | ,                |                       |      |          |           |
| Ν   | Goodwin, Maurice       | MS      | Adjunct          | Speech & Hearing      | 0.20 | \$3,000  | Fall 2021 |
| R   | Graham, Catherine      | MA      | Adjunct          | Comm. & Media         | 0.60 | \$9,000  | Fall 2021 |
| R   | Greene-Woods, Ashley   | MMC     | Instructor       | Deaf Studies & Edu.   | 0.25 | \$10,000 | Sum 2021  |
| R   | Grothe, Joel           | MFA     | Assoc. Prof.     | Theatre & Dance       | 0.25 | \$4,766  | Sum 2021  |
| R   | Harn, Monica           | PhD     | Chair / Prof.    | Speech & Hearing      | 0.25 | \$7,745  | Sum 2021  |
| R   | Harn, Monica           | PhD     | Adjunct          | Speech & Hearing      | 0.20 | \$4,000  | Fall 2021 |
| R   | Harn, William          | PhD     | Professor        | Speech & Hearing      | 0.25 | \$8,725  | Sum 2021  |
|     |                        |         |                  |                       |      |          |           |
| R   | Hauser, Eric           | PhD     | Adjunct          | Comm. & Media         | 0.20 | \$3,000  | Sum 2021  |
| R   | Hawa, Jeremy           | MA      | Instructor       | Comm. & Media         | 0.25 | \$3,491  | Sum 2021  |
| R   | Howard, Connie         | AuD     | Assoc. Prof.     | Speech & Hearing      | 0.50 | \$11,722 | Sum 2021  |
| R   | Hutchins, Amber        | PhD     | Adjunct          | Comm. & Media         | 0.20 | \$3,000  | Sum 2021  |
| Ν   | Kostic, Claire         | MM      | Adjunct          | Music                 | 0.17 | \$2,800  | Fall 2021 |
| R   | MacGlaughlin, Heidi    | EdD     | Assist. Prof.    | Deaf Studies & Edu.   | 0.25 | \$4,189  | Sum 2021  |
|     |                        |         |                  |                       |      |          |           |
| R   | Malick, Stephan        | MEd     | Instructor       | Comm. & Media         | 0.25 | \$3,583  | Sum 2021  |
| R   | Mann, Lyman            | MS      | Instructor       | Deaf Studies & Edu.   | 0.50 | \$7,284  | Sum 2021  |
| Ν   | Mazzu, Kenneth         | MFA     | Adjunct          | Art & Design          | 0.20 | \$3,000  | Fall 2021 |
| Ν   | McCluskey, Paul Eric   | DM      | Instructor       | Music                 | 1.00 | \$50,000 | FY 2022   |
| R   | Meeks, Donna           | MFA     | Professor        | Art & Design          | 0.25 | \$7,560  | Sum 2021  |
|     |                        | PhD     | Assoc. Prof.     | Comm. & Media         | 0.25 |          | Sum 2021  |
| R   | Michalski, Nicki       |         |                  |                       |      | \$5,825  |           |
| R   | Musyoka, Millicent     | PhD     | Assoc. Prof.     | Deaf Studies & Edu.   | 0.25 | \$11,152 | Sum 2021  |
| Ν   | Paulus, Maxwell        | MM      | Adjunct          | Music                 | 0.26 | \$4,600  | Fall 2021 |
| Ν   | Procter, Teresa        | MM      | Adjunct          | Speech & Hearing      | 0.20 | \$3,000  | Fall 2021 |
| R   | Radhakrishnan, Nandhu  | PhD     | Assoc. Prof.     | Speech & Hearing      | 0.25 | \$6,352  | Sum 2021  |
| N   | Rapstine, Philip       | MFA     | Adjunct          | Theatre & Dance       | 0.20 | \$3,000  | Fall 2021 |
| R   | Reading, Heather       | AuD     | Clinic Supv.     | Speech & Hearing      | 0.20 | \$11,878 | Sum 2021  |
| IX. |                        | AuD     | Sinne Supv.      | opecon a nearing      | 0.00 | ψ11,070  | Jun 2021  |
|     |                        |         |                  |                       |      |          |           |

| R        | Rissman, Maurice<br>Saldana, Sarah<br>Saleem, Awais<br>Salter, Jennifer<br>Scales, Alyssa<br>Smith, Amy E.<br>Smith, Zanthia<br>Springer, Sheila<br>Stanley, O'Brien<br>Stanley, Ruth<br>Thompson, Carmyn<br>Wagers, Stacey<br>Walthall, Travis | DMA<br>MA<br>PhD<br>MFA<br>MS<br>MFA<br>EdD<br>PhD<br>MFA<br>MA<br>MS<br>MA<br>MFA | Professor<br>Adjunct<br>Assist. Prof.<br>Adjunct<br>Clinic Instr.<br>Instructor<br>Assoc. Prof.<br>Instructor<br>Professor<br>Adjunct<br>Adjunct<br>Adjunct<br>Adjunct | Music<br>Speech & Hearing<br>Comm. & Media<br>Theatre & Dance<br>Speech & Hearing<br>Theatre & Dance<br>Deaf Studies & Edu.<br>Comm. & Media<br>Comm. & Media<br>Comm. & Media<br>Speech & Hearing<br>Comm. & Media<br>Art & Design | 0.33<br>0.40<br>0.50<br>0.20<br>0.25<br>0.25<br>1.00<br>0.50<br>0.40<br>0.45<br>0.20<br>0.84 | \$8,469<br>\$8,000<br>\$11,252<br>\$3,000<br>\$4,468<br>\$3,500<br>\$6,864<br>\$60,000<br>\$13,620<br>\$6,000<br>\$13,620<br>\$6,000<br>\$13,620<br>\$3,000<br>\$12,000 | Sum 2021<br>Fall 2021<br>Sum 2021<br>Sum 2021<br>Sum 2021<br>Sum 2021<br>FY 2022<br>Sum 2021<br>Sum 2021<br>Sum 2021<br>Sum 2021<br>Fall 2021 |
|----------|---|--|--|---|--|---|---|
| R<br>R   | Wells, Sherry<br>Whisenhunt Saar, Karen   | EdD<br>MS  | Adjunct<br>Clinic Instr.   | Comm. & Media<br>Speech & Hearing   | 0.20<br>1.00   | \$3,000<br>\$20,728   | Fall 2021<br>Sum 2021   |
| Ν        | Williams, Douglas   | MA   | Instructor   | Deaf Studies & Edu.   | 1.00   | \$65,000  | FY 2022   |
| R        | Wright, Golden  | PhD  | Chair / Prof.  | Theatre & Dance   | 0.25   | \$5,709<br>\$5,709  | Sum 2021  |
| R<br>LIB | Yao, Qingjiang  | PhD  | Assoc. Prof.   | Comm. & Media   | 0.25   | \$5,714   | Sum 2021  |
| R        | Gruizinga, Taylor   | MS   | Instructor   | Library Services  | 1.00   | \$50,000  | Fall 2021   |

### ADMINISTRATIVE AND UNCLASSIFIED PERSONNEL CHANGES

#### **SEPARATION**

1. Choudry, Abdul; Sr. Director Customer Support Services, IT Client Computing & Networking, effective May 31, 2021.

2. Craig, Tracie; Director Welcome Center, Enrollment Services, effective July 9, 2021.

- 3. Clouse, Laurie; Chief of Police, Police Department, effective July 11, 2021.
- 4. Espinal, Dana; Director of Project Management, Design & Construction, effective September 6, 2021.
- 5. Evans, Kenneth; President, Office of the President, effective July 11, 2021.
- 6. Latiolais, Paul; Director of LCICO & HERRP, Dean of Business, effective September 7, 2021.

#### LEAVE OF ABSENCE

1. Bellard, Norman; Assistant to President as Athletic Program Liaison & Community Relations, Office of the President, begin FMLA with pay, effective August 5, 2021.

#### PROMOTIONS

1. Tristan, Katherine; Director of Payroll, Payroll, at a 12-month rate of \$70,000, effective June 1, 2021.

#### ADDITIONS

1. Clouse, Laurie; Chief of Police, Police Department, at a 12-month rate of \$107,000, effective July 1, 2021.

2. Slaughter, Jody; Director School & Community Partnerships, Education & Human Development, at a 12month rate of \$110,000, effective July 1, 2021.

# FACULTY PERSONNEL CHANGES

#### RESIGNATIONS

- 1. Domitrovic, Brian, Professor, History, effective August 31, 2021.
- 2. Glisson, William, Associate Professor, Computer Science, effective August 31, 2021.
- 3. Mueller, Katherine, Associate Professor, Newton Gresham Library, effective August 6, 2021.
- 4. Tomes, Yuma, Professor and Department Chair, Psychology and Philosophy, effective September 15, 2021.

#### RETIREMENTS

- 1. Barker, Rosanne, Associate Professor, History, effective August 31, 2021.
- 2. Capps, III, Charles, Professor, Management, Marketing and Information Systems, effective August 31, 2021.
- 3. Morris, Janice, Associate Professor, Accounting, effective August 31, 2021.
- 4. Pavelock, Dwayne, Professor, Agricultural Sciences, effective July 31, 2021.
- 5. Robles-Pina, Rebecca, Professor, Counselor Education, effective August 31, 2021.
- 6. Smith, Kenneth, Professor, Mathematics and Statistics, effective July 31, 2021.
- 7. Watts, Richard, Distinguished Professor, Counselor Education, effective August 31, 2021.

#### DEATH

1. Lesesne, Teresa, Distinguished Professor, Library Science and Technology, effective August 31, 2021.

#### STATUS CHANGES

- 1. Barker, Maria, Associate Professor, World Languages and Cultures; to Associate Professor and Acting Chair, World Languages and Cultures, effective September 1, 2021.
- 2. Berg, Helen, Professor, Teaching and Learning; to Professor, Teaching and Learning and Assistant Dean, College of Education, effective September 1, 2021.
- 3. Cardinal, Christine, Assistant Professor, Population Health; to Assistant Professor, Population Health and Interim Assistant Dean, College of Health Sciences, effective September 1, 2021.
- 4. Crosby, James, Professor, Psychology and Philosophy and Associate Dean, College of Humanities and Social Sciences; to Professor and Acting Chair, Psychology and Philosophy and Associate Dean, College of Humanities and Social Sciences, effective September 15, 2021.
- 5. Didier, Jennifer, Professor, Kinesiology; to Professor and Acting Chair, Kinesiology, effective August 1, 2021.
- 6. French, Leif, Professor and Chair, World Languages and Cultures; to Senior Associate Dean, College of Humanities and Social Sciences, effective September 1, 2021.
- 7. Lord, Kevin, Associate Professor, Physiology and Pharmacology; to Associate Dean, College of Osteopathic Medicine, effective September 1, 2021.
- 8. Ray, Amy, Associate Professor, School of Teaching and Learning; to Assistant Professor, Mathematics and Statistics, effective September 1, 2021.
- 9. Roper, Emily, Professor and Chair, Kinesiology; to Professor, Kinesiology and Acting Dean, College of Health Sciences, effective August 1, 2021.

### LEAVE OF ABSENCE

1. Blackburne, Brian, Professor, English, effective September 1, 2021. **TENURE** 

1. Lord, Kevin, Associate Professor, Physiology and Pharmacology, effective September 1, 2021.

|        | NAME                 | DEG      | RANK        | DEPARTMENT | %FTE | SALARY | PERIOD |
|--------|----------------------|----------|-------------|------------|------|--------|--------|
|        |                      |          |             |            |      |        |        |
| СС     | LLEGE OF ARTS AND I  | MEDIA    |             |            |      |        |        |
| R      | Adams, Carris        | M.F.A.   | LectPool    | Art        | 0.66 | 15,848 | FY202  |
| R      | Backus, Joshua       | M.F.A.   | LectPool    | Art        | 1.00 | 24,012 | FY202  |
| Ν      | Batiste, Fredrick    | M.A.     | LectPool    | Mass Comm. | 0.25 | 3,002  | F202   |
| R      | Bodon, Theresa       | Ed.D.    | LectPool    | Mass Comm. | 0.75 | 9,005  | F202   |
| N      | Bolden, Krystal      | M.F.A.   | Cln.Asst.P. | Mass Comm. | 1.00 | 53,568 | FY202  |
| R      | Borse, Rasika        | M.F.A.   | LectPool    | Dance      | 1.00 | 12,006 | F202   |
| R      | Cascio, Christopher  | M.F.A.   | LectPool    | Art        | 1.00 | 24,012 | FY202  |
| R      | Clay, Lauren         | M.F.A.   | LectPool    | Art        | 1.00 | 24,012 | FY202  |
| R      | Crabtree, John       | D.M.A.   | LectPool    | Music      | 1.00 | 24,012 | FY202  |
| R      | Cummins, Melissa     | Ph.D.    | LectPool    | Music      | 1.00 | 24,012 | FY202  |
| R      | Davis, Colin         | Ph.D.    | LectPool    | Music      | 1.00 | 24,012 | FY202  |
| R      | Dunham, Deborah      | M.F.A.   | LectPool    | Music      | 0.25 | 6,003  | FY202  |
| R      | Eschenfelder, Cheryl | M.A.     | LectPool    | Mass Comm. | 0.25 | 3,002  | F202   |
| R      | Fincher, Russell     | M.M.     | LectPool    | Music      | 1.00 | 24,012 | FY202  |
| R      | Fooladi, Farima      | M.F.A.   | LectPool    | Art        | 0.50 | 6,003  | F202   |
| N      | Freeman, Fredric     | M.F., X. | LectPool    | Art        | 1.00 | 24,012 | FY202  |
| N      | Garrett, Erika       | M.F.A.   | LectPool    | Art        | 1.00 | 24,012 | FY202  |
| N      | Gaston, Martin       | M.Ed.    | LectPool    | Mass Comm. | 0.75 | 9,005  | F202   |
| ۹<br>R | Geist, Dain          | M.E.a.   | LectPool    | Theatre    | 1.00 | 12,006 | F202   |
| R      | Gjevre, Naomi        | D.M.     | LectPool    | Music      | 1.00 | 24,012 | FY202  |
| R<br>R | Graiser, Alaina      | D.M.A.   | LectPool    | Music      | 1.00 | 24,012 | FY202  |
| R<br>R |                      |          | LectPool    |            |      |        | FY202  |
|        | Graiser, Brian       | D.M.A.   |             | Music      | 1.00 | 24,012 |        |
| N      | Guidroz, Dana        | D.M.A.   | Vst.Asst.P. | Music      | 1.00 | 45,000 | FY202  |
| N      | Harris, Lisa         | M.F.A.   | LectPool    | Art        | 1.00 | 24,012 | FY202  |
| R      | Kerwick, Colette     | M.F.A.   | LectPool    | Dance      | 0.92 | 11,046 | F202   |
| R      | Knight, Nina         | M.M.     | LectPool    | Music      | 1.00 | 24,012 | FY202  |
| N      | Marasco, Ronald      | M.S.     | Cln.Asst.P. | Mass Comm. | 1.00 | 56,016 | FY202  |
| R      | Marcontell, Russell  | M.F.A.   | LectPool    | Art        | 1.00 | 24,012 | FY202  |
| N      | Martin, Heath        | M.M.     | LectPool    | Music      | 1.00 | 24,012 | FY202  |
| R      | Martinez, Aaron      | M.M.     | LectPool    | Music      | 1.00 | 24,012 | FY202  |
| R      | McCroskey, John      |          | LectSp.Fac. | Music      | 0.25 | 6,003  | FY202  |
| R      | Mitroi, Tudor        | M.F.A.   | LectPool    | Art        | 1.00 | 24,012 | FY202  |
| R      | Montiel, Alejandro   | D.M.A.   | LectPool    | Music      | 1.00 | 24,012 | FY202  |
| N      | Muns, Kelly          | M.F.A.   | Cln.Asst.P. | Mass Comm. | 1.00 | 56,016 | FY202  |
| 2      | Murthy, Divya        | M.F.A.   | LectPool    | Art        | 1.00 | 24,012 | FY202  |
| २      | Osborne, Robert      | M.M.     | LectPool    | Music      | 1.00 | 24,012 | FY202  |
| २      | Pepping, Amanda      | D.M.A.   | LectPool    | Music      | 1.00 | 24,012 | FY202  |
| २      | Ramsay, Patricia     | M.F.A.   | LectPool    | Art        | 1.00 | 24,012 | FY202  |
| २      | Rawlins, Debra       | M.M.Ed.  | LectPool    | Music      | 0.50 | 12,006 | FY202  |
| २      | Rees, Karen          | D.M.     | LectPool    | Theatre    | 1.00 | 12,006 | F202   |
| N      | Reilly, Jr., William | M.F.A.   | Cln.Asst.P. | Mass Comm. | 1.00 | 53,568 | FY202  |
| N      | Rios-Manual, Kiana   | M.F.A.   | LectPool    | Mass Comm. | 0.25 | 3,002  | F202   |
| R      | Robertson, Jamie     | M.F.A.   | LectPool    | Art        | 1.00 | 24,012 | FY202  |
| N      | Rosario, III, David  | B.S.     | Vst.Asst.P. | Art        | 1.00 | 60,012 | FY202  |

| R  | Sawyers, Donna        | M.M.      | LectSp.Fac. | Theatre             | 1.00 | 12,006  | F2021  |
|----|-----------------------|-----------|-------------|---------------------|------|---------|--------|
| N  | Sarvela, Kristin      | D.M.A.    | Asst. Prof. | Music               | 1.00 | 52,002  | FY2022 |
| R  | Schellberg, Brian     | M.M.      | LectPool    | Music               | 1.00 | 24,012  | FY2022 |
| Ν  | Stover, Wayman        | D.M.A.    | Asst. Prof. | Music               | 1.00 | 58,500  | FY2022 |
| R  | Swain, Amanda         | M.M.      | LectPool    | Music               | 0.50 | 12,006  | FY2022 |
| Ν  | Temple, Kayoko        | D.M.A.    | Asst. Prof. | Music               | 1.00 | 63,000  | FY2022 |
| R  | Thomas, Brittney      | M.F.A.    | LectPool    | Art                 | 1.00 | 24,012  | FY2022 |
| Ν  | Toh, Evelyn           | M.F.A.    | Vst.Asst.P. | Dance               | 1.00 | 52,002  | FY2022 |
| R  | Vatca, Mihai          | D.M.A.    | LectPool    | Music               | 1.00 | 24,012  | FY2022 |
| R  | Waites, Amanda        | M.F.A.    | LectPool    | Theatre             | 0.75 | 9,005   | F2021  |
| Ν  | Wang, Wan             | M.A.      | Vst.Asst.P. | Mass Comm.          | 1.00 | 52,002  | FY2022 |
| R  | Warkentin, Stephen    | M.M.      | LectSp.Fac. | Music               | 1.00 | 24,012  | FY2022 |
| Ν  | Weintraub, Michelle   | M.F.A.    | LectPool    | Art                 | 1.00 | 24,012  | FY2022 |
| Ν  | West, Clay            | M.A.      | LectPool    | Music               | 0.50 | 12,006  | FY2022 |
| R  | Wiggs, Amy            | M.M.      | LectPool    | Music               | 0.75 | 18,009  | FY2022 |
| R  | Williams, Willie      | M.F.A.    | LectPool    | Art                 | 1.00 | 60,012  | FY2022 |
| R  | Willis, Martha        | M.A.      | LectPool    | Art                 | 1.00 | 24,012  | FY2022 |
| Ν  | Wood, Jody            | M.F.A.    | Vst.Asst.P. | Art                 | 1.00 | 60,012  | FY2022 |
| СС |                       | ADMINISTR | ATION       |                     |      |         |        |
|    |                       |           |             |                     |      | 0 7 10  |        |
| R  | Allen, Paul           | M.B.A.    | LectPool    | Gen. Bus. & Fnce    | 0.25 | 3,749   | F2021  |
| R  | Baker, Jerrine        | M.B.A.    | LectPool    | Mngt., Mrkt. & Info | 0.50 | 14,004  | FY2022 |
| N  | Balasubramnian, Bhanu | Ph.D.     | Asst. Prof. | Gen. Bus. & Fnce    | 1.00 | 135,000 | FY2022 |
| N  | Britten, Heather      | J.D.      | Lecturer    | Gen. Bus. & Fnce    | 1.00 | 48,006  | FY2022 |
| R  | Collins, Jamie        | Ph.D.     | LectPool    | Mngt., Mrkt. & Info | 0.50 | 36,000  | FY2022 |
| R  | Durham, William       | J.D.      | LectPool    | Gen. Bus. & Fnce    | 0.25 | 4,273   | F2021  |
| R  | Jones, Kyle           | D.Engr.   | LectPool    | Eco. & Intl. Bus.   | 0.25 | 5,504   | F2021  |
| N  | Kim, Inhwa            | M.A.      | Vst.Asst.P. | Eco. & Intl. Bus.   | 1.00 | 78,120  | FY2022 |
| N  | Kryston, Kevin        | M.A.      | Asst. Prof. | Gen. Bus. & Fnce    | 1.00 | 63,504  | FY2022 |
| N  | Meacham, Jeramy       | Ph.D.     | LectPool    | Mngt., Mrkt. & Info | 0.75 | 42,012  | FY2022 |
| R  | Mehta, Gurinderjit    | Ph.D.     | LectPool    | Gen. Bus. & Fnce    | 1.00 | 23,499  | F2021  |
| Ν  | Wukich, Jacqueline    | Ph.D.     | Vst.Asst.P. | Accounting          | 1.00 | 132,012 | FY2022 |
| СС | DLLEGE OF CRIMINAL J  | USTICE    |             |                     |      |         |        |
| R  | Ackerman, George      | Ph.D.     | LectPool    | Criminal Justice    | 0.50 | 6,012   | F2021  |
| R  | Agins, Joseph         | M.S.      | LectPool    | Criminal Justice    | 0.25 | 3,006   | F2021  |
| R  | Albe, Lori            | M.S.      | LectPool    | Victim Studies      | 0.25 | 3,006   | F2021  |
| Ν  | Altikriti, Sultan     | Ph.D.     | PostDocFel  | Criminal Justice    | 1.00 | 55,008  | FY2022 |
| R  | Arican, Mehmet        | Ph.D.     | LectPool    | Criminal Justice    | 0.75 | 9,018   | F2021  |
| R  | Aspland, Michael      | M.A.      | LectPool    | Security Studies    | 0.50 | 6,012   | F2021  |
| R  | Barber, David         | M.S.      | LectPool    | Criminal Justice    | 0.50 | 6,012   | F2021  |
| R  | Barfield, Diana       | Ed.D.     | LectPool    | Criminal Justice    | 1.00 | 12,024  | F2021  |
| R  | Betts, Catherine      | M.S.      | LectPool    | Criminal Justice    | 0.25 | 3,006   | F2021  |
| Ν  | Blackburn, Christine  | Ph.D.     | Asst. Prof. | Security Studies    | 1.00 | 73,008  | FY2022 |
| R  | Blair, Chani          | M.S.      | LectPool    | Victim Studies      | 0.25 | 3,006   | F2021  |
| R  | Booker, James         | Ph.D.     | LectPool    | Victim Studies      | 0.50 | 6,012   | F2021  |
| Ν  | Boppre, Breanna       | Ph.D.     | Asst. Prof. | Victim Studies      | 1.00 | 76,518  | FY2022 |
| Ν  | Brack, Steven         | M.S.M.    | LectPool    | Security Studies    | 0.25 | 3,006   | F2021  |
| R  | Bull, Mark            | M.S.      | LectPool    | Criminal Justice    | 0.50 | 6,012   | F2021  |

| R   | Christensen, Laurie     | M.S.   | LectPool    | Security Studies | 0.25 | 3,006  | F2021             |
|-----|-------------------------|--------|-------------|------------------|------|--------|-------------------|
| R   | Cohen, Nigel            | J.D.   | LectPool    | Criminal Justice | 0.50 | 6,012  | F2021             |
| R   | Cox, GM                 | Ph.D.  | LectPool    | Criminal Justice | 0.50 | 6,012  | F2021             |
| R   | Denham, Mark            | M.S.   | LectPool    | Criminal Justice | 0.50 | 6,012  | F2021             |
| R   | Dunman, Jeremy          | J.D.   | LectPool    | Criminal Justice | 1.00 | 12,024 | F2021             |
| Ν   | Eckel, Eric             | M.S.M. | LectPool    | Security Studies | 0.25 | 3,006  | F2021             |
| Ν   | Eldridge, Aleta         | Ph.D.  | LectPool    | Victim Studies   | 0.50 | 6,012  | F2021             |
| R   | Ferguson, Michael       | M.S.   | LectPool    | Criminal Justice | 0.50 | 6,012  | F2021             |
| Ν   | Fremin, Greg            | M.S.   | Lecturer    | Criminal Justice | 1.00 | 66,006 | FY2022            |
| Ν   | Gonzalez, Cassandra     | M.A.   | Asst. Prof. | Criminal Justice | 1.00 | 73,242 | FY2022            |
| R   | Grannan, Donna          | M.A.   | LectPool    | Security Studies | 0.50 | 6,012  | F202              |
| Ν   | Griffin, Amber          | M.S.   | LectPool    | Criminal Justice | 0.75 | 9,018  | F202 <sup>2</sup> |
| Ν   | Hoppe, Susan            | M.A.   | LectPool    | Criminal Justice | 0.25 | 3,006  | F202              |
| R   | Humphrey, Billy         | M.S.   | LectPool    | Criminal Justice | 1.00 | 12,024 | F202              |
| R   | Hurst, Lane             | M.S.   | LectPool    | Criminal Justice | 0.50 | 6,012  | F202              |
| R   | Johnson, Michelle       | Ph.D.  | LectPool    | Victim Studies   | 0.50 | 6,012  | F202              |
| Ν   | Jurek, Alicia           | Ph.D.  | LectPool    | Criminal Justice | 0.75 | 9,018  | F202              |
| R   | Kawucha, Soraya         | Ph.D.  | LectPool    | Criminal Justice | 1.00 | 12,024 | F202              |
| R   | King, Darla             | M.S.   | LectPool    | Criminal Justice | 1.00 | 12,024 | F202              |
| R   | Krumpholz, Lindsey      | M.S.   | LectPool    | Criminal Justice | 0.50 | 6,012  | F202              |
| R   | Kukua, Diana            | M.S.   | LectPool    | Criminal Justice | 1.00 | 12,024 | F202              |
| R   | Lancaster, Linda        | Ph.D.  | LectPool    | Criminal Justice | 0.25 | 3,006  | F202              |
| R   | Lansana, Albert         | M.A.   | LectPool    | Criminal Justice | 0.75 | 9,018  | F202              |
| R   | Livingston, Jr., Rector | M.S.   | LectPool    | Criminal Justice | 0.75 | 9,018  | F202              |
| R   | Lovestock, lan          | M.S.   | LectPool    | Criminal Justice | 0.25 | 3,006  | F202              |
| R   | Lunsford, Kevin         | B.S.   | LectPool    | Criminal Justice | 0.50 | 6,012  | F202              |
| R   | Mabry, James            | M.A.   | LectPool    | Criminal Justice | 0.50 | 6,012  | F202              |
| R   | McMahon, Kathleen       | M.S.   | LectPool    | Victim Studies   | 0.75 | 9,018  | F202              |
| R   | Merritt, Melissa        | M.S.   | LectPool    | Victim Studies   | 0.50 | 6,012  | F202              |
| R   | Morrison, Stephen       | Ph.D.  | LectPool    | Criminal Justice | 0.75 | 9,018  | F202              |
| R   | Nodeland, Brooke        | Ph.D.  | LectPool    | Criminal Justice | 0.25 | 3,006  | F202              |
| R   | Noyes, Michael          | Ph.D.  | LectPool    | Criminal Justice | 0.25 | 3,006  | F202              |
| R   | Okutsu, Tara            | M.S.   | LectPool    | Victim Studies   | 0.25 | 3,006  | F202              |
| R   | Owens, Rissie           | M.A.   | LectPool    | Criminal Justice | 0.50 | 6,012  | F202              |
| R   | Perez, Anna             | M.A.   | LectPool    | Victim Studies   | 0.50 | 6,012  | F202              |
| R   | Price, Rebecca          | M.S.   | LectPool    | Criminal Justice | 1.00 | 12,024 | F202              |
| Ν   | Reid, Jonathan          | M.S.   | Asst. Prof. | Criminal Justice | 1.00 | 73,242 | FY2022            |
| R   | Root, Carl              | Ph.D.  | LectPool    | Criminal Justice | 0.50 | 6,012  | F202              |
| R   | Sanchez, Andrea         | M.S.W. | LectPool    | Criminal Justice | 1.00 | 12,024 | F202              |
| R   | Schiro, Bennie          | J.D.   | LectPool    | Criminal Justice | 0.50 | 6,012  | F202              |
| R   | Serna, Xavier           | Ph.D.  | LectPool    | Criminal Justice | 1.00 | 12,024 | F202              |
| R   | Sims, Barbara           | Ph.D.  | LectPool    | Victim Studies   | 0.75 | 9,018  | F202              |
| R   | Smithers, Paul          | M.S.   | LectPool    | Criminal Justice | 0.50 | 6,012  | F202              |
| R   | Stender, David          | M.C.J. | LectPool    | Security Studies | 0.50 | 6,012  | F202              |
| R   | Tumlinson, David        | M.S.   | LectPool    | Criminal Justice | 0.25 | 3,006  | F202              |
| R   | Warren, Thomas          | M.S.   | LectPool    | Criminal Justice | 1.00 | 12,024 | F202              |
| R   | Welch, Kristen          | Ph.D.  | LectPool    | Criminal Justice | 0.75 | 9,018  | F202              |
| R   | Wilson, Brent           | M.S.   | LectPool    | Criminal Justice | 0.25 | 3,006  | F202              |
| N   | Yager, Jan              | Ph.D.  | LectPool    | Victim Studies   | 0.50 | 6,012  | F202              |
| 1.1 |                         |        |             |                  |      | -,     |                   |

| R | Alves, Dan           | M.Ed.           | LectPool    | Teaching & Lrng     | 1.00 | 12,006 | F2021   |
|---|----------------------|-----------------|-------------|---------------------|------|--------|---------|
| Ν | Babino, Misti        | M.Ed.           | LectPool    | Teaching & Lrng     | 0.25 | 3,002  | F2021   |
| R | Bermea, Gabriel      | Ed.D.           | LectPool    | Ed. Leadership      | 0.25 | 3,002  | F2021   |
| R | Bodish, Megan        | M.Ed.           | LectPool    | Teaching & Lrng     | 0.50 | 6,003  | F2021   |
| R | Bohan, Susan         | M.Ed.           | LectPool    | Teaching & Lrng     | 0.50 | 6,003  | F2021   |
| R | Borg, Susan          | Ed.D.           | LectPool    | Ed. Leadership      | 0.50 | 13,518 | F2021   |
| R | Breen, Leonard       | Ed.D.           | LectPool    | Teaching & Lrng     | 0.25 | 3,002  | F2021   |
| R | Butler, Christine    | Ed.D.           | LectPool    | Ed. Leadership      | 0.50 | 6,003  | F2021   |
| R | Carter, Gloria       | M.Ed.           | LectPool    | Teaching & Lrng     | 0.50 | 6,003  | F2021   |
| R | Clark, Cindy         | M.S.            | LectPool    | Teaching & Lrng     | 0.29 | 2,855  | F2021   |
| R | Coleman, Wanda       | M.Ed.           | LectPool    | Teaching & Lrng     | 0.25 | 16,020 | FY2022  |
| R | Dalton, Kathleen     | M.Ed.           | LectPool    | Teaching & Lrng     | 0.50 | 12,006 | FY2022  |
| R | Domingue, Christi    | M.M.Ed.         | LectPool    | Teaching & Lrng     | 0.12 | 1,182  | F2021   |
| R | Ellis, Dustin        | Ph.D.           | LectPool    | Counselor Ed.       | 0.50 | 6,003  | F2021   |
| R | Fiaschetti, Carolyn  | Ed.D.           | LectPool    | Ed. Leadership      | 0.50 | 6,003  | F2021   |
| R | Fishburn, Catherine  | M.Ed.           | LectPool    | Teaching & Lrng     | 0.04 | 394    | F2021   |
| N | Fitzgerald, Evelyne  | Ph.D.           | Cln.Asst.P. | Counselor Ed.       | 1.00 | 54,486 | FY2022  |
| N | Godwin, Amber        | Ph.D.           | Asst. Prof. | Teaching & Lrng     | 1.00 | 58,518 | FY2022  |
| R | Graham, Kim          | M.Ed.           | LectPool    | Teaching & Lrng     | 0.25 | 16,020 | FY2022  |
| R | Gregg, Patricia      | Ph.D.           | LectPool    | Ed. Leadership      | 0.25 | 3,002  | F2021   |
| N | Gupta, Pooja         | Ed.D.           | LectPool    | Teaching & Lrng     | 0.50 | 6,003  | F2021   |
| N | Hall, Linda          | Ph.D.           | LectPool    | Teaching & Lrng     | 0.50 | 6,003  | F2021   |
| N | Harkrider, Timothy   | Ed.D.           | LectPool    | Ed. Leadership      | 0.25 | 3,002  | F2021   |
| R | Harris, La Tracy     | Ed.D.           | LectPool    | Ed. Leadership      | 0.50 | 6,003  | F2021   |
| R | Hastings, Robert     | M.A.            | LectPool    | Teaching & Lrng     | 0.20 | 1,969  | F2021   |
| R | Henderson, David     | Ed.D.           | LectPool    | Teaching & Lrng     | 0.25 | 3,002  | F2021   |
| N | Hickman, Desiree     | Ed.D.           | Asst. Prof. | Teaching & Lrng     | 1.00 | 57,024 | FY2022  |
| R | Hudson, Janice       | M.Ed.           | LectPool    | Teaching & Lrng     | 0.45 | 4,431  | F2021   |
| R | Jefferson, Patrick   | Ed.D.           | LectPool    | Ed. Leadership      | 0.25 | 3,002  | F2021   |
| R | Jett, Walter         | M.Ed.           | LectPool    | Teaching & Lrng     | 0.54 | 5,317  | F2021   |
| N | Kaminski, Allen      | M.S.            | LectPool    | Teaching & Lrng     | 0.20 | 1,969  | F2021   |
| R | Kamman, Eldred       | M.Ed.           | LectPool    | Teaching & Lrng     | 0.50 | 4,923  | F2021   |
| R | Kirby, Mallory       | M.Ed.           | LectPool    | Teaching & Lrng     | 0.25 | 3,002  | F2021   |
| N | Klammer, Elizabeth   | Ed.D.           | LectPool    | Ed. Leadership      | 0.50 | 6,003  | F2021   |
| R | Klawinsky, Leigh     | M.Ed.           | LectPool    | Teaching & Lrng     | 1.00 | 12,006 | F2021   |
| R | Kossie, Calvin       | M.Ed.           | LectPool    | Teaching & Lrng     | 0.25 | 2,462  | F2021   |
| R | Krchnak, Erin        | M.Ed.           | LectPool    | Teaching & Lrng     | 0.50 | 6,003  | F2021   |
| R | Lariviere, Mary      | Ed.D.           | LectPool    | Ed. Leadership      | 0.25 | 3,002  | F2021   |
| R | Lester, James        | M.S.            | LectPool    | Teaching & Lrng     | 0.37 | 3,643  | F2021   |
| R | Lewis, Shana         | Ph.D.           | LectPool    | Counselor Ed.       | 0.57 | 6,003  | F2021   |
| R | Llewellyn, Jennifer  | M.Ed.           | LectPool    | Teaching & Lrng     | 0.75 | 9,005  | F2021   |
| R | Lobo Guerrero, Clara | M.A.            | LectPool    | Teaching & Lrng     | 0.75 | 15,005 | F2021   |
| N | Love Watkins, Ginny  | Ed.D.           | LectPool    | Teaching & Lrng     | 0.75 | 3,002  | F2021   |
| R | Marsh, Michael       | M.Ed.           | LectPool    | Teaching & Ling     | 0.23 | 5,317  | F2021   |
| R | McMillan, Edna       | M.Lu.<br>M.S.   | LectPool    | Teaching & Lrng     | 0.34 | 3,643  | F2021   |
| R | Mijares, Betsy       | Ed.D.           | LectPool    | Ed. Leadership      | 0.37 | 3,043  | F2021   |
| N | Mirghassemi, Felicia | Ph.D.           | LectPool    | Counselor Ed.       | 1.00 | 12,002 | F2021   |
| R | Moore, Kimberly      | M.S.            | LectPool    | Teaching & Lrng     | 0.75 | 9,005  | F2021   |
| R | Morrow, Michael      | Ed.D.           | LectPool    | Library Sci. &Tech. | 0.75 | 6,003  | F2021   |
| R | Nardone, Albert      | Ph.D.           | LectPool    | Teaching & Lrng     | 0.30 | 3,643  | F2021   |
| 1 | Natuone, Albert      | т п. <b>D</b> . |             | reaching & Ling     | 0.57 | 5,045  | 1 202 1 |

| Ν  | Nasiri, Sekineh           | Ed.D.          | LectPool    | Teaching & Lrng      | 0.25 | 3,002  | F2021  |
|----|---------------------------|----------------|-------------|----------------------|------|--------|--------|
| R  | Neill, Rebecca            | Ph.D.          | LectPool    | Teaching & Lrng      | 0.50 | 6,003  | F2021  |
| R  | Pagels, Jill              | M.Ed.          | LectPool    | Teaching & Lrng      | 1.00 | 12,006 | F2021  |
| Ν  | Pariseau, Matthew         | Ed.D.          | LectPool    | Ed. Leadership       | 0.25 | 3,002  | F2021  |
| R  | Perzan-Wooderson, Melinda | Ed.D.          | LectPool    | Ed. Leadership       | 0.50 | 6,003  | F2021  |
| Ν  | Pierce, Shannon           | Ed.D.          | LectPool    | Library Sci. & Tech. | 0.25 | 3,002  | F2021  |
| Ν  | Pinto, Prasopsuk          | Ed.D.          | Cln.Assoc.P | Teaching & Lrng      | 1.00 | 61,560 | FY2022 |
| Ν  | Powell, Angela            | Ph.D.          | LectPool    | Counselor Ed.        | 0.25 | 3,002  | F2021  |
| R  | Readore, Rosa             | Ed.D.          | LectPool    | Teaching & Lrng      | 0.50 | 6,003  | F2021  |
| Ν  | Saphos, Melissa           | M.Ed.          | LectPool    | Teaching & Lrng      | 0.25 | 3,002  | F2021  |
| Ν  | Simon, Tiffany            | Ph.D.          | LectPool    | Counselor Ed.        | 0.75 | 9,005  | F2021  |
| R  | Simpson, Teresa           | Ed.D.          | LectPool    | Ed. Leadership       | 0.25 | 3,002  | F2021  |
| R  | Skeen, Christel           | M.Ed.          | LectPool    | Teaching & Lrng      | 0.50 | 6,003  | F2021  |
| Ν  | Smith, Casey              | M.Ed.          | LectPool    | Teaching & Lrng      | 0.25 | 3,002  | F2021  |
| R  | Smith-Edwards, Beverly    | Ph.D.          | LectPool    | Library Sci. & Tech. | 0.75 | 9,005  | F2021  |
| R  | Spencer, Dodie            | Ed.D.          | LectPool    | Teaching & Lrng      | 0.25 | 3,002  | F2021  |
| R  | Springer, Jeffrey         | Ed.D.          | LectPool    | Teaching & Lrng      | 0.25 | 16,020 | FY2022 |
| R  | Stevens, Donna            | M.Ed.          | LectPool    | Teaching & Lrng      | 0.08 | 788    | F2021  |
| R  | Taylor, Shannon           | Ed.D.          | LectPool    | Ed. Leadership       | 0.25 | 3,002  | F2021  |
| R  | Tisdel, Wendy             | M.Ed.          | LectPool    | Teaching & Lrng      | 0.50 | 6,003  | F2021  |
| R  | Trevino, Angelica         | M.Ed.          | LectPool    | Teaching & Lrng      | 0.75 | 9,005  | F2021  |
| R  | Webb, Michael             | Ph.D.          | LectPool    | Teaching & Lrng      | 0.75 | 9,005  | F2021  |
| Ν  | Wedgeworth, Tiffany       | M.Ed.          | LectPool    | Teaching & Lrng      | 0.25 | 3,002  | F2021  |
| R  | Williams, Shannon         | M.Ed.          | LectPool    | Teaching & Lrng      | 0.25 | 3,002  | F2021  |
| R  | Wilson, Laura             | Ph.D.          | LectPool    | Teaching & Lrng      | 0.33 | 3,249  | F2021  |
| R  | Wisenbaker, Mary          | Ed.D.          | LectPool    | Teaching & Lrng      | 0.50 | 6,003  | F2021  |
| R  | Worosello, Paul           | M.M.           | LectPool    | Teaching & Lrng      | 0.12 | 1,182  | F2021  |
| R  | Yancey, Gary              | M.Ed.          | LectPool    | Teaching & Lrng      | 0.16 | 1,575  | F2021  |
| Ν  | Zamudio, Ruby             | M.Ed.          | LectPool    | Teaching & Lrng      | 0.25 | 3,002  | F2021  |
| со | DLLEGE OF HEALTH SC       | IENCES         |             |                      |      |        |        |
| N  | Al-Kofahy, Lilibeth       | Ph.D.          | Cln. Prof.  | Nursing              | 1.00 | 89,262 | FY2022 |
| R  | Angelo, Michelle          | M.S.N.         | LectPool    | Nursing              | 0.66 | 16,335 | F2021  |
| R  | Bruce, Annterria          | M.S.           | LectPool    | Nursing              | 0.33 | 8,168  | F2021  |
| R  | Aoukar, Ryann             | M.S.           | Vst.Asst.P. | Fam. & Con. Sci.     | 1.00 | 62,010 | FY2022 |
| R  | Beatty, Lindsey           | M.S.N.         | LectPool    | Nursing              | 0.42 | 10,395 | F2021  |
| R  | Bickford, Justin          | D.P.T.         | LectPool    | Kinesiology          | 0.25 | 5,063  | F2021  |
| R  | Bone, Linda               | M.Ed.          | LectPool    | Fam. & Con. Sci.     | 0.25 | 3,938  | F2021  |
| N  | Briscoe, Kristy           | M.S.N.         | LectPool    | Nursing              | 0.83 | 20,543 | F2021  |
| R  | Brock, Shelby             | M.S.N.         | LectPool    | Fam. & Con. Sci.     | 1.00 | 12,006 | F2021  |
| N  | Bunn, Bryan               | M.S.<br>M.Ed.  | LectPool    | Kinesiology          | 0.63 | 9,923  | F2021  |
| N  | Clark, Mirannda           | M.F.A.         | LectPool    | Kinesiology          | 0.03 | 2,048  | F2021  |
| R  | Couch, Tonya              | M.F.A.<br>M.S. | LectPool    | Nursing              | 0.13 | 8,168  | F2021  |
| N  | Danney, Shaun             | M.S.           | LectPool    | Nursing              | 0.66 | 16,335 | F2021  |
| N  | Dotson, Amani             | M.S.<br>M.A.   | LectPool    | Kinesiology          | 0.50 | 6,750  | F2021  |
| R  | Douglass, Keith           | M.A.<br>M.N.   | LectPool    | Nursing              | 1.00 | 24,750 | F2021  |
| R  | Duckett, Vania            | M.N.<br>M.P.A. | LectPool    | Population Hlth      | 0.25 | 3,375  | F2021  |
| N  | Elegores, Gemma           | M.F.A.<br>M.S. | LectPool    | Nursing              | 0.25 | 8,168  | F2021  |
| R  | Gilroy, Heidi             | Ph.D.          | LectPool    | Nursing              | 0.33 | 6,750  | F2021  |
| R  | Gray, Tayler              | M.A.           | LectPool    | Kinesiology          | 0.25 | 8,505  | F2021  |
| 11 |                           | IVI.A.         | LCUF UUI    | Killesiology         | 0.05 | 0,000  | 1 2021 |

| R | Haubrich-Theriot, Judie | M.S.N.    | LectPool    | Nursing           | 0.43 | 10,643 | F2021  |
|---|-------------------------|-----------|-------------|-------------------|------|--------|--------|
| Ν | Hernandez, Ernesto      | Ph.D.     | LectPool    | Fam. & Con. Sci.  | 1.00 | 27,000 | F2021  |
| Ν | Hibbs, Sarah            | D.N.P.    | LectPool    | Nursing           | 0.17 | 4,208  | F2021  |
| Ν | Hill, Tara              | M.S.N.    | Cln.Asst.P. | Nursing           | 1.00 | 70,866 | FY2022 |
| Ν | Hirsch, Sarah           | Ph.D.     | LectPool    | Nursing           | 0.50 | 13,500 | F2021  |
| R | Hyman, William          | Ph.D.     | LectPool    | Population Hlth   | 0.50 | 10,125 | F2021  |
| Ν | James, Linda            | M.S.      | Cln.Assoc.P | Nursing           | 1.00 | 76,950 | FY2022 |
| R | Jarrell, Angela         | Ph.D.     | LectPool    | Nursing           | 0.25 | 6,750  | F2021  |
| R | Jarrell, Kimberly       | M.S.      | LectPool    | Population Hlth   | 0.25 | 3,375  | F2021  |
| Ν | Jordan, Magen           | M.P.H.    | LectPool    | Population Hlth   | 0.25 | 3,375  | F2021  |
| R | Joubert, Dustin         | Ph.D.     | LectPool    | Kinesiology       | 0.50 | 10,125 | F2021  |
| Ν | Kalich, Randi           | M.S.N.    | LectPool    | Nursing           | 0.50 | 12,375 | F2021  |
| R | Kosmala, Katherine      | M.B.A.    | LectPool    | Fam. & Con. Sci.  | 0.25 | 3,938  | F2021  |
| R | Langton, Diane          | D.N.P.    | LectPool    | Nursing           | 0.43 | 11,610 | F2021  |
| Ν | Levier-Whittaker, Betty | D.N.P.    | Vst.Asst.P. | Nursing           | 1.00 | 75,006 | FY2022 |
| Ν | Lopez, Tabbetha         | Ph.D.     | Cln.Asst.P. | Fam. & Con. Sci.  | 1.00 | 62,010 | FY2022 |
| Ν | McGee, Dannette         | M.S.      | LectPool    | Nursing           | 0.33 | 8,168  | F2021  |
| Ν | McQueen, Aprille        | M.S.N.    | LectPool    | Nursing           | 0.33 | 8,168  | F2021  |
| Ν | Merkley, Brett          | M.S.N.    | LectPool    | Nursing           | 0.92 | 22,770 | F2021  |
| R | Mobley, James           | M.D.      | LectPool    | Population Hlth   | 0.25 | 5,063  | F2021  |
| Ν | O'Connell, Caitlin      | Ph.D.     | LectPool    | Kinesiology       | 0.50 | 10,125 | F2021  |
| Ν | Reeves, Hope            | M.S.N.    | LectPool    | Nursing           | 0.50 | 12,375 | F2021  |
| R | Reeves, Jennifer        | M.S.N.    | LectPool    | Nursing           | 1.00 | 24,750 | F2021  |
| R | Roush, Jr., Robert      | Ed.D.     | LectPool    | Population HIth   | 0.33 | 6,683  | F2021  |
| R | Runyan, Jack            | Ph.D.     | LectPool    | Population HIth   | 0.75 | 15,188 | F2021  |
| R | Savoy, Rhonda           | M.S.      | LectPool    | Population Hlth   | 0.75 | 10,125 | F2021  |
| R | Silvera, Melissa        | M.S.N.    | LectPool    | Nursing           | 1.00 | 24,750 | F2021  |
| R | Smith, Dana             | Ph.D.     | Vst.Asst.P. | Fam. & Con. Sci.  | 1.00 | 63,504 | FY2022 |
| Ν | Spacek, Brooke          | M.S.N.    | LectPool    | Nursing           | 0.33 | 8,168  | F2021  |
| Ν | Spencer, Scharlotte     | D.N.P.    | LectPool    | Nursing           | 0.50 | 13,500 | F2021  |
| Ν | Stone, Susie            | M.A.      | Lecturer    | Population HIth   | 1.00 | 50,994 | FY2022 |
| Ν | Sultana, Mst Rasheda    | Ph.D.     | Cln.Asst.P. | Population Hlth   | 1.00 | 56,196 | FY2022 |
| R | Telidevara, Manga       | M.S.      | LectPool    | Nursing           | 1.00 | 24,750 | F2021  |
| Ν | Tyner, Keila            | Ph.D.     | Cln.Assoc.P | Fam. & Con. Sci.  | 1.00 | 78,750 | FY2022 |
| R | Vander Stucken, Melissa | M.S.N.    | LectPool    | Nursing           | 0.25 | 6,188  | F2021  |
| Ν | Wallace, Courtney       | M.A.      | Lecturer    | Population HIth   | 1.00 | 48,006 | FY2022 |
| Ν | Weaver, Vanessa         | D.N.P.    | LectPool    | Nursing           | 0.50 | 12,375 | F2021  |
| R | Weimer, Susan           | M.S.      | LectPool    | Nursing           | 0.50 | 12,375 | F2021  |
| Ν | Wilcox, Rachael         | Ed.D.     | Lecturer    | Kinesiology       | 1.00 | 51,246 | FY2022 |
| Ν | Zinn, Kelly             | Ph.D.     | Cln. Prof.  | Nursing           | 1.00 | 93,888 | FY2022 |
| R | Zuckero, Lance          | M.S.N.    | LectPool    | Nursing           | 0.50 | 12,375 | F2021  |
|   | DLLEGE OF HUMANITIES    | S AND SOC | IAL         |                   |      |        |        |
| R | Abernathy, Carlton      | M.A.      | LectPool    | Comm. Studies     | 1.00 | 12,006 | F2021  |
| N | Antonini, Jonathan      | M.A.      | Lecturer    | English           | 1.00 | 43,488 | FY2022 |
| R | Arensdorf, Nadia        | M.A.      | LectPool    | English           | 0.25 | 3,002  | F2021  |
| N | Bachman, Zachary        | Ph.D.     | Lecturer    | Psy. & Philosophy | 1.00 | 45,000 | FY2022 |
| N | Barnes, Kelli           | Psy.D.    | LectPool    | Psy. & Philosophy | 0.75 | 9,005  | F2021  |
|   |                         |           |             |                   | 0.10 | 2,000  |        |

| Bechtol, Harris       | Ph.D.   | LectPool   | Psy. & Philosophy  | 0.75   | 9,005  | F2021  |
|-----------------------|---|--|--|--|--|--|
| Bello, Richard        | Ph.D.   | LectPool   | Comm. Studies  | 0.25   | 3,002  | F2021  |
| Bilski-Arredondo, Amy | M.Ed.   | LectPool   | English  | 1.00   | 12,006   | F2021  |
| Boyle, Michael        | Ph.D.   | LectPool   | Psy. & Philosophy  | 0.25   | 3,002  | F2021  |
| Brown, Crystal        | M.A.  | LectPool   | Sociology  | 1.00   | 12,006   | F2021  |
| Buehler, Scottie      | Ph.D.   | Vst.Asst.P.  | History  | 1.00   | 45,000   | FY2022   |
| Bugge, Silke          | M.A.  | Lecturer   | Wrld Lang& Cultures  | 1.00   | 38,016   | FY2022   |
| Bush, Kari            | M.A.  | LectPool   | English  | 1.00   | 12,006   | F2021  |
| Cascio, Payal         | Ph.D.   | LectPool   | Comm. Studies  | 1.00   | 12,006   | F2021  |
| Chabot, Bruce         | Ph.D.   | LectPool   | English  | 1.00   | 12,006   | F2021  |
| Cooper, Chelsey       | M.A.  | LectPool   | Sociology  | 0.50   | 6,003  | F2021  |
| Cordova, Victoria     | M.A.  | LectPool   | Political Science  | 0.50   | 6,003  | F2021  |
| Cramer, Kathy         | M.Ed.   | LectPool   | English  | 1.00   | 12,006   | F2021  |
| Daniel, Sarah         | M.A.  | LectPool   | English  | 1.00   | 12,006   | F2021  |
|                       | Ph.D.   | Asst. Prof.  |  | 1.00   | 58,014   | FY2022   |
| Dulude, Jennifer      | M.A.  | LectPool   | Wrld Lang& Cultures  | 0.91   | 10,925   | F2021  |
|                       | Ph.D.   | Vst.Asst.P.  | •  |  |  | FY2022   |
|                       | Ph.D.   | LectPool   |  | 0.25   |  | F2021  |
| •                     |   | LectPool   |  | 0.66   |  | F2021  |
| -                     | M.A.  | LectPool   |  | 1.00   |  | F2021  |
| -                     | M.A.  |  |  |  |  | F2021  |
| • •                   |   |  | -  |  |  | F2021  |
|                       | Ph.D.   |  |  |  |  | F2021  |
|                       | M.A.  |  |  |  |  | F2021  |
|                       |   | LectPool   | •  | 1.00   |  | F2021  |
|                       |   | LectPool   |  | 0.50   |  | F2021  |
| -                     |   | Lecturer   |  | 1.00   |  | FY2022   |
|                       | Ph.D.   | Lecturer   | -  | 1.00   |  | FY2022   |
| -                     | Ph.D.   | LectPool   | -  | 0.33   |  | F2021  |
|                       | M.A.  | LectPool   |  | 0.75   |  | F2021  |
|                       |   | Lecturer   |  | 1.00   |  | FY2022   |
| •                     | M.A.  | Lecturer   | •  | 1.00   |  | FY2022   |
| •                     | M.A.  | LectPool   |  |  |  | F2021  |
|                       | Ph.D.   | Professor  |  | 1.00   |  | FY2022   |
|                       | Ph.D.   | LectPool   | -  | 1.00   |  | F2021  |
| Meagher, Thomas       | Ph.D.   | Asst. Prof.  |  | 1.00   | 54,000   | FY2022   |
|                       | M.A.  | LectPool   |  | 1.00   |  | F2021  |
| -                     | Ph.D.   |  | -  | 1.00   |  | F2021  |
| -                     |   |  | Comm. Studies  | 0.25   |  | F2021  |
| Norris, Jr., Ralph    | Ph.D.   | LectPool   | English  | 1.00   | 12,006   | F2021  |
| Orlando, Mary         | Ed.D.   | LectPool   | English  | 0.50   | 6,003  | F2021  |
| Owens, Lauren         | M.A.  | LectPool   | English  | 1.00   | 12,006   | F2021  |
| Pappas, Lee           | M.A.  | LectPool   | History  | 1.00   | 12,006   | F2021  |
| Pasierowska, Rachael  | Ph.D.   | LectPool   | History  | 1.00   | 12,006   | F2021  |
| Patel, Nilam          | M.A.  | LectPool   | Comm. Studies  | 1.00   | 12,006   | F2021  |
| Petty, Audrey         | M.A.  | LectPool   | Psy. & Philosophy  | 1.00   | 12,006   | F2021  |
| Pulling, David        | M.A.  | LectPool   | English  | 0.50   | 6,003  | F2021  |
| Pumroy, Erin          | Ph.D.   | LectPool   | English  | 1.00   | 12,006   | F2021  |
| Radford, Curtis       | Ed.D.   | LectPool   | Wrld Lang& Cultures  | 0.25   | 3,002  | F2021  |
| Ramirez, Nelson       | Ph.D.   | LectPool   | Psy. & Philosophy  | 1.00   | 12,006   | F2021  |
|                       | 1   |  |  |  | <i>i</i>   |  |
|                       | Bello, RichardBilski-Arredondo, AmyBoyle, MichaelBrown, CrystalBrown, CrystalBuehler, ScottieBugge, SilkeBush, KariCascio, PayalChabot, BruceCooper, ChelseyCordova, VictoriaCramer, KathyDaniel, SarahDuan, LeiDulude, JenniferEckstrand, NathanEglsaer, RichardFarago, FloraGarner, EmilyGaskamp, KatherineGurley, StuartHarris, PaigeHartman, LauraHenze, KristinHoneywell, SusanHubbard, KatieHyams, AaronJefferson, GretchenJohnson, KristiJones, PhilipKelly, MicheshaMathews, NicoMaynard, ChristopherMontz, ZacharyMosher, MarceleenNorris, Jr., RalphOrlando, MaryOwens, LaurenPappas, LeePasierowska, RachaelPatel, NilamPetty, AudreyPulling, DavidPumroy, ErinRadford, Curtis | Bello, RichardPh.D.Bilski-Arredondo, AmyM.Ed.Boyle, MichaelPh.D.Brown, CrystalM.A.Buehler, ScottiePh.D.Bugge, SilkeM.A.Bush, KariM.A.Cascio, PayalPh.D.Chabot, BrucePh.D.Cooper, ChelseyM.A.Cordova, VictoriaM.A.Daniel, SarahM.A.Duan, LeiPh.D.Dulude, JenniferM.A.Eglsaer, RichardPh.D.Eglsaer, RichardPh.D.Garner, EmilyM.A.Garner, KathyM.A.Garner, KatherineM.A.Gurley, StuartPh.D.Hartman, LauraM.A.Henze, KristinM.A.Honeywell, SusanM.A.Hubbard, KatieM.A.Johnson, KristiM.A.Johnson, KristiM.A.Jones, PhilipPh.D.Kelly, MicheshaM.A.Mathews, NicoM.A.Mathews, NicoM.A.Montz, ZacharyPh.D.Mosher, MarceleenM.A.Norris, Jr., RalphPh.D.Mosher, MarceleenM.A.Pasierowska, RachaelPh.D.Patel, NilamM.A.Patel, NilamM.A.Pulling, DavidM.A.Pulting, DavidM.A.Pulting, DavidM.A.Pulting, DavidM.A.Pulting, DavidM.A.Pulting, DavidM.A.Pulting, DavidM.A. | Bello, RichardPh.D.LectPoolBilski-Arredondo, AmyM.Ed.LectPoolBoyle, MichaelPh.D.LectPoolBrown, CrystalM.A.LectPoolBuehler, ScottiePh.D.Vst.Asst.P.Bugge, SilkeM.A.LecturerBush, KariM.A.LectPoolCascio, PayalPh.D.LectPoolCobot, BrucePh.D.LectPoolCordova, VictoriaM.A.LectPoolCordova, VictoriaM.A.LectPoolDaniel, SarahM.A.LectPoolDaniel, SarahM.A.LectPoolDulude, JenniferM.A.LectPoolEglsaer, RichardPh.D.Asst.Prof.Dulude, JenniferM.A.LectPoolGarner, EmilyM.A.LectPoolGarner, EmilyM.A.LectPoolGarkamp, KatherineM.A.LectPoolGarkamp, KatherineM.A.LectPoolGarkamp, KatherineM.A.LectPoolHarris, PaigePh.D.LectPoolHernze, KristinM.A.LectPoolHoneywell, SusanM.A.LectPoolJohnson, KristiM.A.Lect.PoolJohnson, KristiM.A.Lect.PoolJohnson, KristiM.A.Lect.PoolJohnson, KristiM.A.Lect.PoolJohnson, KristiM.A.Lect.PoolMathews, NicoM.A.Lect.PoolMathews, NicoM.A.Lect.PoolMontz, Zachary <t< td=""><td>Bello, RichardPh.D.LectPoolComm. StudiesBilski-Arredondo, AmyM.Ed.LectPoolEnglishBoyle, MichaelPh.D.LectPoolSociologyBuehler, ScottiePh.D.Vst.Asst.P.HistoryBugge, SilkeM.A.LectPoolEnglishCascio, PayalPh.D.LectPoolEnglishCascio, PayalPh.D.LectPoolEnglishCooper, ChelseyM.A.LectPoolEnglishCordova, VictoriaM.A.LectPoolEnglishDaniel, SarahM.A.LectPoolEnglishDuan, LeiPh.D.Asst. Prof.HistoryDulde, JenniferM.A.LectPoolEnglishDuan, LeiPh.D.Asst. Prof.HistoryDulde, JenniferM.A.LectPoolPsy. &amp; PhilosophyEckstrand, NathanPh.D.LectPoolPsy. &amp; PhilosophyGarner, EmilyM.A.LectPoolPsy. &amp; PhilosophyGarner, EmilyM.A.LectPoolPsy. &amp; PhilosophyGarner, StartM.A.LectPoolPsy. &amp; Philosophy<td>Bello, Richard         Ph.D.         Lect-Pool         Comm. Studies         0.25           Bilski-Arredondo, Amy         M.Ed.         Lect-Pool         English         1.00           Boyle, Michael         Ph.D.         Lect-Pool         Sociology         1.00           Bush, Kari         M.A.         Lect-Pool         English         1.00           Bush, Kari         M.A.         Lect-Pool         English         1.00           Cascio, Payal         Ph.D.         Lect-Pool         English         1.00           Cobot, Bruce         Ph.D.         Lect-Pool         English         1.00           Cooper, Chelsey         M.A.         Lect-Pool         English         1.00           Cordova, Victoria         M.A.         Lect-Pool         English         1.00           Duan, Lei         Ph.D.         Asst. Porf.         History         1.00           Dulude, Jennifer         M.A.         Lect-Pool         English         1.00           Dulude, Jennifer         M.A.         Lect-Pool         History         1.00           Dulude, Jennifer         M.A.         Lect-Pool         Psy. &amp; Philosophy         0.25           Farago, Flora         Ph.D.         Lect-Pool         Psy.</td><td>Bello, Richard         Ph.D.         LectPool         Comm. Studies         0.25         3,002           Bitski-Arredondo, Amy         M.Ed.         LectPool         English         1.00         12,006           Boyle, Michael         Ph.D.         LectPool         Sociology         1.00         45,000           Buegher, Scottie         Ph.D.         Vst.Asst.P.         History         1.00         45,000           Bugge, Silke         M.A.         LectPool         English         1.00         12,006           Cascio, Payal         Ph.D.         LectPool         English         1.00         12,006           Chabot, Bruce         Ph.D.         LectPool         Sociology         0.50         6.003           Corder, Cheisey         M.A.         LectPool         English         1.00         12,006           Daniel, Sarat         M.A.         LectPool         English         1.00         12,006           Daniel, Sarat         M.A.         LectPool         English         1.00         12,006           Daniel, Sarat         M.A.         LectPool         Psy. &amp; Philosophy         1.00         45,001           Duulde, Jennifer         M.A.         LectPool         Psy. &amp; Philosophy<!--</td--></td></td></t<> | Bello, RichardPh.D.LectPoolComm. StudiesBilski-Arredondo, AmyM.Ed.LectPoolEnglishBoyle, MichaelPh.D.LectPoolSociologyBuehler, ScottiePh.D.Vst.Asst.P.HistoryBugge, SilkeM.A.LectPoolEnglishCascio, PayalPh.D.LectPoolEnglishCascio, PayalPh.D.LectPoolEnglishCooper, ChelseyM.A.LectPoolEnglishCordova, VictoriaM.A.LectPoolEnglishDaniel, SarahM.A.LectPoolEnglishDuan, LeiPh.D.Asst. Prof.HistoryDulde, JenniferM.A.LectPoolEnglishDuan, LeiPh.D.Asst. Prof.HistoryDulde, JenniferM.A.LectPoolPsy. & PhilosophyEckstrand, NathanPh.D.LectPoolPsy. & PhilosophyGarner, EmilyM.A.LectPoolPsy. & PhilosophyGarner, EmilyM.A.LectPoolPsy. & PhilosophyGarner, StartM.A.LectPoolPsy. & Philosophy <td>Bello, Richard         Ph.D.         Lect-Pool         Comm. Studies         0.25           Bilski-Arredondo, Amy         M.Ed.         Lect-Pool         English         1.00           Boyle, Michael         Ph.D.         Lect-Pool         Sociology         1.00           Bush, Kari         M.A.         Lect-Pool         English         1.00           Bush, Kari         M.A.         Lect-Pool         English         1.00           Cascio, Payal         Ph.D.         Lect-Pool         English         1.00           Cobot, Bruce         Ph.D.         Lect-Pool         English         1.00           Cooper, Chelsey         M.A.         Lect-Pool         English         1.00           Cordova, Victoria         M.A.         Lect-Pool         English         1.00           Duan, Lei         Ph.D.         Asst. Porf.         History         1.00           Dulude, Jennifer         M.A.         Lect-Pool         English         1.00           Dulude, Jennifer         M.A.         Lect-Pool         History         1.00           Dulude, Jennifer         M.A.         Lect-Pool         Psy. &amp; Philosophy         0.25           Farago, Flora         Ph.D.         Lect-Pool         Psy.</td> <td>Bello, Richard         Ph.D.         LectPool         Comm. Studies         0.25         3,002           Bitski-Arredondo, Amy         M.Ed.         LectPool         English         1.00         12,006           Boyle, Michael         Ph.D.         LectPool         Sociology         1.00         45,000           Buegher, Scottie         Ph.D.         Vst.Asst.P.         History         1.00         45,000           Bugge, Silke         M.A.         LectPool         English         1.00         12,006           Cascio, Payal         Ph.D.         LectPool         English         1.00         12,006           Chabot, Bruce         Ph.D.         LectPool         Sociology         0.50         6.003           Corder, Cheisey         M.A.         LectPool         English         1.00         12,006           Daniel, Sarat         M.A.         LectPool         English         1.00         12,006           Daniel, Sarat         M.A.         LectPool         English         1.00         12,006           Daniel, Sarat         M.A.         LectPool         Psy. &amp; Philosophy         1.00         45,001           Duulde, Jennifer         M.A.         LectPool         Psy. &amp; Philosophy<!--</td--></td> | Bello, Richard         Ph.D.         Lect-Pool         Comm. Studies         0.25           Bilski-Arredondo, Amy         M.Ed.         Lect-Pool         English         1.00           Boyle, Michael         Ph.D.         Lect-Pool         Sociology         1.00           Bush, Kari         M.A.         Lect-Pool         English         1.00           Bush, Kari         M.A.         Lect-Pool         English         1.00           Cascio, Payal         Ph.D.         Lect-Pool         English         1.00           Cobot, Bruce         Ph.D.         Lect-Pool         English         1.00           Cooper, Chelsey         M.A.         Lect-Pool         English         1.00           Cordova, Victoria         M.A.         Lect-Pool         English         1.00           Duan, Lei         Ph.D.         Asst. Porf.         History         1.00           Dulude, Jennifer         M.A.         Lect-Pool         English         1.00           Dulude, Jennifer         M.A.         Lect-Pool         History         1.00           Dulude, Jennifer         M.A.         Lect-Pool         Psy. & Philosophy         0.25           Farago, Flora         Ph.D.         Lect-Pool         Psy. | Bello, Richard         Ph.D.         LectPool         Comm. Studies         0.25         3,002           Bitski-Arredondo, Amy         M.Ed.         LectPool         English         1.00         12,006           Boyle, Michael         Ph.D.         LectPool         Sociology         1.00         45,000           Buegher, Scottie         Ph.D.         Vst.Asst.P.         History         1.00         45,000           Bugge, Silke         M.A.         LectPool         English         1.00         12,006           Cascio, Payal         Ph.D.         LectPool         English         1.00         12,006           Chabot, Bruce         Ph.D.         LectPool         Sociology         0.50         6.003           Corder, Cheisey         M.A.         LectPool         English         1.00         12,006           Daniel, Sarat         M.A.         LectPool         English         1.00         12,006           Daniel, Sarat         M.A.         LectPool         English         1.00         12,006           Daniel, Sarat         M.A.         LectPool         Psy. & Philosophy         1.00         45,001           Duulde, Jennifer         M.A.         LectPool         Psy. & Philosophy </td |

| Ν  | Sellers, Margaret   | M.A.   | Lecturer    | English             | 1.00 | 40,014 | FY2022 |
|----|---------------------|--------|-------------|---------------------|------|--------|--------|
| R  | Shaffer, Angela     | M.A.   | LectPool    | English             | 1.00 | 12,006 | F2021  |
| R  | Shannon, Tannie     | M.A.   | LectPool    | English             | 0.50 | 6,003  | F2021  |
| R  | Shively, Elizabeth  | Ph.D.  | LectPool    | Sociology           | 0.25 | 3,002  | F2021  |
| Ν  | Sibley, Dione       | M.A.   | LectPool    | English             | 0.50 | 6,003  | F2021  |
| Ν  | Smith, David        | Ph.D.  | LectPool    | Political Science   | 0.25 | 3,002  | F2021  |
| Ν  | Smith, Treston      | B.S.   | LectPool    | Psy. & Philosophy   | 1.00 | 12,006 | F2021  |
| Ν  | Smithson, Anne      | Ph.D.  | Lecturer    | Comm. Studies       | 1.00 | 43,002 | FY2022 |
| Ν  | Thibodeaux, Terry   | Ph.D.  | LectPool    | Comm. Studies       | 0.25 | 3,002  | F2021  |
| R  | Thomas, Sharon      | Ph.D.  | LectPool    | Psy. & Philosophy   | 0.50 | 6,003  | F2021  |
| R  | Velasquez, Jose     | M.S.   | LectPool    | Wrld Lang& Cultures | 0.25 | 3,002  | F2021  |
| Ν  | Venable, Tabitha    | M.A.   | LectPool    | Wrld Lang& Cultures | 1.00 | 12,006 | F2021  |
| R  | Villarreal, Shelby  | M.A.   | LectPool    | Comm. Studies       | 0.50 | 6,003  | F2021  |
| R  | Watson, Penny       | M.A.   | LectPool    | Political Science   | 0.75 | 9,005  | F2021  |
| R  | Zimpfer, Mariah     | Ph.D.  | LectPool    | Sociology           | 1.00 | 12,006 | F2021  |
| ΤE | CHNOLOGY            |        |             |                     |      | 40.000 |        |
| N  | Aajul, Sheri        | M.S.   | LectPool    | Mth. & Statistics   | 1.00 | 12,006 | F2021  |
| R  | Addai, Emmanuel     | Ph.D.  | LectPool    | Engineering Tech.   | 0.25 | 3,002  | F2021  |
| N  | Assi, Sabrin        | Ph.D.  | LectPool    | Mth. & Statistics   | 1.00 | 12,006 | F2021  |
| N  | Barras, Dalgis      | Ph.D.  | Lecturer    | Phys. & Astron.     | 1.00 | 55,008 | FY2022 |
| N  | Bavier, Brandon     | Ph.D.  | Vst.Asst.P. | Mth. & Statistics   | 1.00 | 50,004 | FY2022 |
| R  | Brown-Wilson, Mary  | M.S.   | LectPool    | Ag. Sciences        | 0.25 | 3,002  | F2021  |
| R  | Bullion, Alisha     | M.S.   | LectPool    | Ag. Sciences        | 1.00 | 15,003 | F2021  |
| R  | Busby, Spurgeon     | M.S.   | LectPool    | Mth. & Statistics   | 1.00 | 12,006 | F2021  |
| R  | Casper, Samantha    | M.S.   | LectPool    | Mth. & Statistics   | 0.75 | 9,005  | F2021  |
| N  | Douglas, Jamal      | Ph.D.  | LectPool    | Mth. & Statistics   | 1.00 | 12,006 | F2021  |
| R  | Foreman, Mark       | M.S.   | LectPool    | Ag. Sciences        | 0.33 | 4,954  | F2021  |
| R  | Franks, Kristie     | M.S.   | LectPool    | Ag. Sciences        | 1.00 | 13,509 | F2021  |
| R  | Grant, Marsie       | M.A.T. | LectPool    | Mth. & Statistics   | 1.00 | 12,006 | F2021  |
| N  | Greenwood, Megan    | M.S.   | LectPool    | Ag. Sciences        | 1.00 | 12,006 | F2021  |
| N  | Hopkins, Kaitlin    | Ph.D.  | Asst. Prof. | Ag. Sciences        | 1.00 | 65,016 | FY2022 |
| N  | Johnson, Maya       | Ph.D.  | LectPool    | Mth. & Statistics   | 1.00 | 12,006 | F2021  |
| N  | Jones, Tiffany      | Ph.D.  | Asst. Prof. | Mth. & Statistics   | 1.00 | 67,014 | FY2022 |
| R  | Kitchens, Shirley   | M.A.   | LectPool    | Mth. & Statistics   | 1.00 | 12,006 | F2021  |
| N  | Knappen, Marilyn    | M.S.   | LectPool    | Mth. & Statistics   | 0.50 | 6,003  | F2021  |
| N  | Lemons, Derek       | M.S.   | LectPool    | Mth. & Statistics   | 1.00 | 12,006 | F2021  |
| N  | Liang, Fan          | Ph.D.  | Asst. Prof. | Computer Science    | 1.00 | 83,016 | FY2022 |
| N  | Mackey, Jonathan    | J.D.   | LectPool    | Mth. & Statistics   | 0.75 | 9,005  | F2021  |
| N  | Malik, Taha         | Ph.D.  | LectPool    | Phys. & Astron.     | 0.25 | 3,501  | F2021  |
| N  | Marquez, Julian     | B.S.   | LectPool    | Mth. & Statistics   | 0.42 | 5,043  | F2021  |
| R  | Mikishev, Alexander | Ph.D.  | LectPool    | Engineering Tech.   | 0.16 | 1,921  | F2021  |
| R  | Moore, Michael      | D.V.M. | LectPool    | Ag. Sciences        | 0.50 | 7,002  | F2021  |
| R  | Nicholson, Kristin  | Ph.D.  | LectPool    | Ag. Sciences        | 0.75 | 9,005  | F2021  |
| R  | Noorzahan, Farzana  | M.S.   | LectPool    | Mth. & Statistics   | 1.00 | 12,006 | F2021  |
| N  | Obeidat, Suleiman   | Ph.D.  | Asst. Prof. | Engineering Tech.   | 1.00 | 80,010 | FY2022 |
| N  | Pavelock, Dwayne    | Ed.D.  | LectPool    | Ag. Sciences        | 0.50 | 10,004 | F2021  |
| N  | Pham, Van Vung      | Ph.D.  | Asst. Prof. | Computer Science    | 1.00 | 83,016 | FY2022 |
| Ν  | Rabe, Christopher   | M.S.   | LectPool    | Engineering Tech.   | 1.00 | 21,501 | F2021  |

| R   | Reynolds, Chad       | M.S.   | LectPool    | Ag. Sciences               | 1.00 | 12,006 | F2021  |
|-----|----------------------|--------|-------------|----------------------------|------|--------|--------|
| Ν   | Rychlik, Kristal     | Ph.D.  | Vst.Asst.P. | <b>Biological Sciences</b> | 1.00 | 58,014 | FY2022 |
| Ν   | Ryman, Eugene        | M.S.   | LectPool    | Engineering Tech.          | 0.50 | 6,003  | F2021  |
| Ν   | Sahba, Amin          | M.S.   | Vst.Asst.P. | Computer Science           | 1.00 | 66,113 | FY2022 |
| Ν   | Sahba, Ramin         | M.S.   | Vst.Asst.P. | Computer Science           | 1.00 | 70,002 | FY2022 |
| R   | Scasta, Jennifer     | M.S.   | LectPool    | Ag. Sciences               | 0.25 | 3,002  | F2021  |
| Ν   | Shannon, Joseph      | Ph.D.  | LectPool    | Ag. Sciences               | 0.25 | 3,002  | F2021  |
| R   | Shelton, Mary        | M.A.   | LectPool    | Mth. & Statistics          | 1.00 | 12,006 | F2021  |
| Ν   | Smith, Ken           | Ph.D.  | LectPool    | Mth. & Statistics          | 0.25 | 13,444 | F2021  |
| R   | Stewart, Christopher | M.S.   | LectPool    | Ag. Sciences               | 0.50 | 6,003  | F2021  |
| R   | Taylor, Bart         | M.Ed.  | LectPool    | Engineering Tech.          | 0.25 | 3,501  | F2021  |
| Ν   | Teodorescu, Sorin    | Ph.D.  | LectPool    | Engineering Tech.          | 0.50 | 6,669  | F2021  |
| Ν   | Tubaishat, Rawya     | M.S.   | LectPool    | Mth. & Statistics          | 1.00 | 12,006 | F2021  |
| R   | Vogelsang, Stephen   | M.S.   | LectPool    | Ag. Sciences               | 0.25 | 3,002  | F2021  |
| R   | Waugh, Terrence      | Ph.D.  | LectPool    | Engineering Tech.          | 1.00 | 22,500 | F2021  |
| R   | WeHunt, John         | M.E.   | LectPool    | Engineering Tech.          | 1.00 | 12,006 | F2021  |
| Ν   | Weld, Ellen          | Ph.D.  | Asst. Prof. | Mth. & Statistics          | 1.00 | 65,016 | FY2022 |
| Ν   | Wijesinghe, Nelka    | Ph.D.  | Lecturer    | Phys. & Astron.            | 1.00 | 55,008 | FY2022 |
| Ν   | Williams, Kameryn    | Ph.D.  | Vst.Asst.P. | Mth. & Statistics          | 1.00 | 50,004 | FY2022 |
| R   | Wilson, Marsha       | M.B.A. | LectPool    | Ag. Sciences               | 1.00 | 13,509 | F2021  |
| R   | Young, Margaret      | M.Ed.  | LectPool    | Mth. & Statistics          | 0.75 | 9,005  | F2021  |
| Ν   | Zaidi, Abdulhamid    | Ph.D.  | Vst.Asst.P. | Engineering Tech.          | 1.00 | 60,012 | FY2022 |
| FIF | RST YEAR EXPERIENC   | E      |             |                            |      |        |        |
| N   | Laughlin, Pamela     | Ed.D.  | LectPool    | FYE                        | 0.25 | 3,002  | F2021  |

# Sul Ross State University

# FACULTY PERSONNEL CHANGES

## RESIGNATIONS

- 1. Bennack, Steven, Music Lecturer, Fine Arts and Communications, effective July 31, 2021
- 2. Coleman, Justin, Assistant Professor of Psychology, Natural and Behavioral Sciences, effective August 31, 2021
- 3. Gonzalez, Ilda, Lecturer, Languages and Literature, effective August 31, 2021
- 4. Leaver, David, Associate Professor of Chemistry, Biology Geology & Physical Sciences, effective August 31, 2021
- 5. Smith, Nathaniel, Lecturer of Counselor Education, Education, effective August 31, 2021
- 6. Spring, Susan, Lecturer of English, Languages and Literature, effective August 31, 2021
- 7. Davis, Christopher, Associate Professor and History, Humanities, effective August 31, 2021
- 8. Glenn, Thea, Lecturer, Criminal Justice, effective August 31, 2021
- 9. Ware, Liza, Chair and Lecturer, Criminal Justice, effective August 21, 2021
- 10. Standly, Stuart, Lecturer of Communication, Fine Arts and Communications, effective August 31, 2021
- 11. Meyer, Jeffery, Assistant Professor of Music and Band, Fine Arts and Communications, effective August 31, 2021
- 12. Hardison, Alex, Lecturer of Developmental Mathematics, Academic Center for Excellence, effective August 31, 2021
- 13. Kimball, Marina, Lecturer of Mathematics, Academic Center for Excellence, effective August 31, 2021
- 14. Graham, Sean, Associate Professor of Biology, Biology Geology, and Physical Sciences, effective August 31, 2021
- 15. Peña, Isela, Instructor of Education, Education, effective August 31, 2021
- 16. Gutierrez, Bibiana, Assistant Professor of Psychology, Behavioral and Social Sciences, effective August 31, 2021

# RETIREMENTS

1. None to report.

# LEAVE OF ABSENCE

1. None to report.

# NON-REAPPOINTMENTS

1. None to report.

# **CHANGES IN STATUS**

1. None to report.

# **PROMOTION TO ASSOCIATE PROFESSOR**

1. None to report.

# **PROMOTION TO PROFESSOR**

1. None to report.

# TENURE

1. None to report.

# **TERMINAL CONTRACTS**

1. None to report.

# FACULTY APPOINTMENTS, New (N) and Renewal (R)

|            | NAME                     | DEG     | RANK       | DEPARTMENT                | FTE | SALARY                | PERIOD     |
|------------|--------------------------|---------|------------|---------------------------|-----|-----------------------|------------|
| co         | LLEGE OF AGRICU          | JLTURE, | LIFE AND P |                           | 5   |                       |            |
| Б          | Olana Thee               |         | Leaturen   | Math & Comp               | 0   | ¢0.400                | Fall 2021  |
| R          | Glenn, Thea              | M.S.    | Lecturer   | Sci                       | .2  | \$2,130               |            |
| R          | Gonzalez-<br>Gonzalez    | Ph.D.   | Lecturer   | Natural<br>Resource Mgmt. | .2  | \$2,130               | Fall 2021  |
|            | 001120102                | TH.D.   | Leotarer   | Natural                   |     | ψ2,100                | Fall 2021  |
| Ν          | Lake, Nichole            |         | Lecturer   | Resource Mgmt.            | .4  | \$4,260               | 1 411 2021 |
| со         | LLEGE OF LITERA          | TURE, A | RTS & SOCI | U                         |     | . ,                   |            |
|            |                          | ,       |            | Biol., Geol. &            |     |                       | Fall 2021  |
| Ν          | Baulch, Clay             | Ed.D.   | Lecturer   | Phys. Science             | .2  | \$2,130               |            |
|            | Barrientes,              |         |            |                           |     |                       | Fall 2021  |
| R          | Benjamin                 | MA/JD   | Lecturer   | Behav & Soc Sci           | .2  | \$2,130               |            |
| R          | Curtain, Richard         | M.A.    | Lecturer   | FA/Comm                   | .6  | \$6,390               | Fall 2021  |
| R          | Gallego, Pete            | JD      | Lecturer   | Behav & Soc Sci           | .2  | \$2,130               | Fall 2021  |
|            |                          |         |            | Biol., Geol. &            |     |                       | Fall 2021  |
| Ν          | Gawloski, Joan           | M.S.    | Lecturer   | Phys. Science             | .13 | \$1,380               |            |
|            |                          |         |            | Biol., Geol. &            | 4.0 | <b>*</b> 4 <b>* *</b> | Fall 2021  |
| Ν          | Giles, Antony            | M.S.    | Lecturer   | Phys. Science             | .13 | \$1,380               |            |
| R          | Croon Julia              | B.A.    | Lecturer   | Biol., Geol. &            | .2  | ¢0 040                | Fall 2021  |
| К          | Green, Julia             | D.A.    | Assist.    | Phys. Science             | .2  | \$2,840               |            |
| R          | Gunes, Ismail            | Ph.D.   | Professor  | Behav & Soc Sci           | .2  | \$2,130               | Fall 2021  |
|            |                          | 11.0.   | 1 10100001 | Biol., Geol. &            |     | ψ2,100                | Fall 2021  |
| Ν          | Hilscher, Anne           | M.S.    | Lecturer   | Phys. Science             | 1   | \$41,000              |            |
|            | ,                        |         |            | Biol., Geol. &            |     |                       | Fall 2021  |
| Ν          | Keeling, Jeffrey         | B. S    | Lecturer   | Phys. Science             | 1   | \$35,000              |            |
|            |                          |         |            | Biol., Geol. &            |     |                       | Fall 2021  |
| R          | Kim, Keonho              | Ph.D.   | Lecturer   | Phys. Science             | .13 | \$1,380               |            |
| R          | Marsh, Matthew           | M.A.    | Lecturer   | Behav & Soc Sci           | .4  | \$4,260               | Fall 2021  |
| _          |                          |         | Ret Prof   |                           |     |                       |            |
| R          | Sager, Nelson            | Ph.D.   | Emeritus   | Lang & Lit                | 0.2 | \$1,065               | Fall 2021  |
| <b>N</b> 1 | Schenkman,               |         | Leaturen   | Biol., Geol. &            | 07  | <b>Ф770</b>           |            |
| N          | Melissa                  | B.A.    | Lecturer   | Phys. Science             | .07 | \$770<br>\$1.704      | Fall 2021  |
| R          | Schroeder, Bryon         | Ph.D.   | Lecturer   | Behav & Soc Sci           | .2  | \$1,704               | Fall 20221 |
| CO         |                          | HON AN  | D PROFESS  | IONAL STUDIES             |     |                       |            |
| R          | Alimboyoguen,<br>Leinora | M.Ed.   | Lecturer   | Education                 | .4  | \$4,260               | Fall 2021  |
| IX.        | Lemora                   | w.∟u.   | Lecturer   | Home. Sec. &              | .4  | φ <del>4</del> ,200   | Fall 2021  |
| R          | Atkinson, Arleene        | M.S.    | Lecturer   | Criminal Justice          | .4  | \$4,260               | Faii 2021  |
|            | Barrientes,              |         |            | Home. Sec. &              |     | ÷.,=00                | Fall 2021  |
| R          | Benjamin                 | MA/JD   | Lecturer   | Criminal Justice          | .2  | \$2,130               |            |
|            |                          |         |            | Home. Sec. &              |     |                       | Fall 2021  |
| R          | Barrett, Dustin          | M.S.    | Lecturer   | Criminal Justice          | .2  | \$2,130               |            |
|            |                          |         |            |                           |     |                       |            |

|     | Basibuyuk,              |          |                      | Home. Sec. &                     |            |                                | Fall 2021        |
|-----|-------------------------|----------|----------------------|----------------------------------|------------|--------------------------------|------------------|
| R   | Oguzhan                 | Ph.D.    | Professor            | Criminal Justice                 | .8         | \$8,520                        |                  |
| R   | Coleman, Shirley        | M.Ed.    | Lecturer             | Education                        | .07        | \$426                          | Fall 2021        |
| R   | Fox, Caroline           | M.Ed.    | Lecturer             | Education                        | .4         | \$4,260                        | Fall 2021        |
| R   | Garibay, Rebecca        | M.Ed.    | Lecturer             | Education                        | .4         | \$4,260                        | Fall 2021        |
| _   | o. –                    |          |                      | Home. Sec. &                     |            | <b>AA</b> ( <b>AA</b>          | Fall 2021        |
| R   | Glenn, Thea             | M.S.     | Lecturer             | Criminal Justice                 | .2         | \$2,130                        |                  |
| R   | Green, William          | Ph.D.    | Professor            | Business Admin.                  | .2         | \$2,130                        | Fall 2021        |
| Ν   | Guerra, Juanita         | Ed.D.    | Professor            | Education                        | .2         | \$2,130                        | Fall 2021        |
| R   | Gunes, Ismail           | Ph.D.    | Assist.<br>Professor | Home. Sec. &<br>Criminal Justice | .4         | \$4,260                        | Fall 2021        |
|     |                         |          | Assoc.               | Kines. & Human                   |            |                                | Fall 2021        |
| R   | Hector, James           | Ed.D.    | Professor            | Performance                      | .4         | \$4,260                        |                  |
| -   | Herrera,                |          | Assist.              | Kines. & Human                   |            | <b>\$5.040</b>                 | Fall 2021        |
| R   | Christopher             | MA       | Professor            | Performance                      | .4         | \$5,010                        | <b>F</b> II 0004 |
| R   | Laxton, Billy           | M.Ed.    | Lecturer             | Kines. & Human<br>Performance    | .4         | \$4,260                        | Fall 2021        |
| IX. | Laxion, Diny            | WI.LU.   | Lecturer             | Kines. & Human                   | .4         | φ <del>4</del> ,200            | Fall 2021        |
| R   | Maestas, Alonzo         | M.S.     | Lecturer             | Performance                      | .4         | \$4,260                        | Fall 2021        |
|     |                         |          | Assist.              |                                  |            | + -,                           | Fall 2021        |
| R   | Miller, Jennifer        | Ph.D.    | Professor            | Education                        | .4         | \$6,790                        |                  |
|     |                         |          | Assist.              | Kines. & Human                   |            |                                | Fall 2021        |
| Ν   | Moody, Shanna           | Ed.D.    | Professor            | Performance                      | .4         | \$5,260                        |                  |
|     | Pallares,               |          |                      |                                  | _          |                                | Fall 2021        |
| Ν   | Francisco               |          |                      | Business Admin.                  | .6         | \$8,390                        |                  |
| П   | Quibadaaux Liaa         |          | Locturor             | Home. Sec. & Criminal Justice    | .4         | ¢4.260                         | Fall 2021        |
| R   | Quibodeaux, Lisa        | Ph.D.    | Lecturer             |                                  | .4         | \$4,260                        | Fall 2021        |
| R   | Quintanella,<br>Brenda  | M.Ed.    | Lecturer             | Education                        | .2         | \$2,130                        | Fall 2021        |
|     | Dionad                  |          | 20010101             | Kines. & Human                   |            | <i><b>\$</b></i> <b>2</b> ,100 | Fall 2021        |
| R   | Ray, Billy              | M.S.     | Instructor           | Performance                      | .4         | \$5,260                        |                  |
| Ν   | Roll, Nancy             | M.Ed     | Lecturer             | Education                        | 0.2        | \$4,200                        | Fall 2021        |
| Ν   | Steele, Robert          | JD       | Lecturer             | Business Admin                   | .2         | \$2,130                        | Fall 2021        |
|     | Varlioglu,              |          |                      | Home. Sec. &                     |            |                                | Fall 2021        |
| R   | Muhammed                | M.S.     | Lecturer             | Criminal Justice                 | .2         | \$2,130                        |                  |
| Ν   | Wadley, Cynthia         | Ed.D.    | Lecturer             | Education                        | .2         | \$2,130                        | Fall 2021        |
| Ν   | Walker, Jeanne          | Ed.D.    | Lecturer             | Education                        | .07        | \$426                          | Fall 2021        |
| _   | Washington,             |          |                      | Kines & Human                    | <b>.</b> . |                                |                  |
| R   | Antuan                  | M.S.     | Lecturer             | Performance                      | 0.4        | \$4,260                        | Fall 2021        |
| NI  | Maanay Maliana          |          | Asst.<br>Professor   | Education                        | 1          | ¢50.000                        | Fall 2021        |
| Ν   | Wesney, Melissa         |          |                      | Education                        | 1          | \$50,000                       | Eall 2021        |
| Ν   | Xiong, Naixue<br>(Neal) |          | Assoc.<br>Professor  | Mathematics                      | 1          | \$80,000                       | Fall 2021        |
|     | L RIO, EAGLE PAS        | S. AND I |                      |                                  | •          | <i>400,000</i>                 |                  |
| R   | Aquino, Cynthia         | Ed.D.    | Lecturer             | Education                        | .2         | \$2,130                        | Fall 2021        |
|     |                         | _2.2.    |                      |                                  |            | <i>+_</i> ,                    |                  |

| R   | Davis, Richard   | M.S.           | Lecturer   | Nat. & Behav.<br>Sciences | .4  | \$4,260             | Fall 2021  |
|-----|--|----------------|------------|---------------------------|-----|---------------------|------------|
| IX. | Davis, Nichard   | WI.O.          | Lecturer   | Nat. & Behav.             |     | ψ <del>1</del> ,200 | Fall 2021  |
| R   | Gonzalez, Sergio   | J.D.           | Lecturer   | Sciences                  | .4  | \$4,260             | Fall 2021  |
| 1   | Guerrero-  | 0.0.           | Leotarer   | 00101003                  |     | ψ-,200              | Fall 2021  |
| R   | Rodriguez, Gloria  | M.Ed.          | Lecturer   | Education                 | .4  | \$4,260             | Faii 202 i |
|     | -  |                |            |                           |     |                     |            |
| R   | Gutierrez, Monica  | Ph.D.          | Professor  | Education                 | .5  | \$32,500            | Fall 2021  |
|     |  |                |            | Nat. & Behav.             |     |                     | Fall 2021  |
| R   | Kohut, Darren  | M.A.           | Lecturer   | Sciences                  | .4  | \$4,260             |            |
|     | Martinez,  |                |            |                           |     |                     | Fall 2021  |
| R   | Angelica   | M.S.N          | Lecturer   | Nursing                   | .53 | \$8,400             |            |
| Ν   | Nunley, Barbara  | M.S.           | Lecturer   | Business Admin            | .2  | \$2,130             | Fall 2021  |
|     | Rangel-Martinez,   |                |            |                           |     |                     | Fall 2021  |
| R   | Blanca   | M.Ed.          | Lecturer   | Education                 | .2  | \$2,130             |            |
| R   | Roethler, Jeremy   | Ph.D.          | Lecturer   | Humanities                | 0.4 | \$4,260             | Fall 2021  |
|     | -  |                |            | Nat. & Behav.             |     |                     | Fall 2021  |
| R   | Urbina, Martin   | Ph.D.          | Professor  | Sciences                  | .2  | \$2,130             |            |
|     |  |                |            | Nat. & Behav.             |     | . ,                 | Fall 2021  |
| R   | Young, Kevin   | Ph.D.          | Lecturer   | Sciences                  | .2  | \$2,130             | 1 411 2021 |
| -   | <b>3</b> , <b>1</b> |                |            | Nat. & Behav.             |     | · ,                 | Fall 2021  |
| R   | Wynne, Wesley  | Ph.D.          | Professor  | Sciences                  | .2  | \$2,130             | 1 411 2021 |
| IX. | wynne, wesiey  | ГП. <b>D</b> . | 1 10163301 | 001011003                 | .∠  | ψ2,130              |            |

# TEXAS STATE UNIVERSITY

# FACULTY PERSONNEL CHANGES

## <u>DEATH</u>

1. None to report.

## **CHANGE IN STATUS**

- Irvin, Jennifer A., from Associate Professor, Chemistry and Biochemistry and Director, Materials Science, Engineering, and Commercialization Program to Associate Professor, Chemistry and Biochemistry and Co-Director, Materials Applications Research Center, effective September 1, 2021.
- 2. Sellers, Christine S., from Director and Professor, Criminal Justice and Criminology to Professor, Criminal Justice and Criminology, effective August 1, 2021.
- 3. Thorne, Debbie M., from Associate Provost to Associate Provost and Interim Director, Faculty and Academic Resources, effective September 18, 2021.
- 4. Vasquez, Bob E., from Associate Professor, Criminal Justice and Criminology to Associate Professor, Criminal Justice and Criminology and Assistant Dean, College of Applied Arts, effective September 1, 2021.

# LEAVE OF ABSENCE

1. None to report.

# NON-REAPPOINTMENT

1. None to report.

### RESIGNATIONS

- 1. Dolan, Diana, Assistant Professor, St. David's School of Nursing, effective August 31, 2021.
- 2. Lee, Jin, Assistant Professor, Department of Counseling, Leadership, Adult Education, and School Psychology, effective August 31, 2021.
- 3. Mitchell, Star A., Assistant Professor, St. David's School of Nursing, effective August 20, 2021.
- 4. Myers, Natalie L., Assistant Professor, Department of Health and Human Performance, effective August 31, 2021.
- 5. Savelyev, Alexander, Assistant Professor, Department of Geography and Environmental Studies, effective August 11, 2021.
- 6. Schemmel, John J., Professor and Ingram Endowed Chair, Ingram School of Engineering, effective August 31, 2021.
- 7. Urquhart, Sarah, Assistant Professor, School of Family and Consumer Sciences, effective August 31, 2021.
- 8. Yang, Guowei, Associate Professor, Department of Computer Science, effective August 31, 2021.

# **RETIREMENTS**

- 1. Allsup, Rozane C., Associate Professor, Department of Curriculum and Instruction, effective August 31, 2021.
- 2. Chavkin, Allan R., Professor, Department of English, effective August 31, 2021.
- 3. Crixell, Sylvia L., Professor, School of Family and Consumer Sciences, effective July 15, 2021.
- 4. Durrett, H. John, Associate Professor, Department of Computer Science, effective August 31, 2021.
- 5. Evans-Palmer, Teri E., Associate Professor, School of Art and Design, effective January 15, 2022.
- 6. Hardy, Thomas B., Professor, Department of Biology, effective August 31, 2022.
- 7. Kens, Paul, Professor, Department of Political Science, effective May 31, 2022.
- 8. Lopez, Jr., John A., Professor, School of Music, effective August 31, 2021.
- 9. Luizzi, Vincent L., Professor, Department of Philosophy, effective May 31, 2022.
- 10. Peeler, William R., Professor, Department of Theatre and Dance, effective August 15, 2021.
- 11. Viswanathan, Vishu R., Professor, Ingram School of Engineering, effective January 15, 2022.
- 12. Werner, Patrice H., Associate Professor, Department of Curriculum and Instruction, effective August 31, 2021.

# APPOINTMENT WITH TENURE

- 1. Muci-Kuchler, Karim H., Professor of Engineering, effective January 1, 2022.
- 2. Wright, Maia J., Associate Professor of Art and Design, effective January 1, 2022.

# FACULTY APPOINTMENTS, New (N) and Renewal (R)

| NA     | ME                                      | DEG             | RANK                               | DEPARTMENT   | %FTE        | SALARY                 | PERIOD                 |  |  |  |  |  |  |
|--------|---|-----------------|------------------------------------|--|-------------|------------------------|------------------------|--|--|--|--|--|--|
| COL    | COLLEGE OF APPLIED ARTS                 |                 |                                    |  |             |                        |                        |  |  |  |  |  |  |
| R      | Ackerson, Carla J.                      | Ed.D.           | Clinical Lecturer                  | Social Work  | 1.00        | 59,368.78              | 2021-2022              |  |  |  |  |  |  |
| R      | Almeida, Alex D.                        | H.S.            | Assistant Professor                | Military Science   | 1.00        | 0.00                   | 2021-2022              |  |  |  |  |  |  |
|        |   |                 | of Practice                        |  |             |                        |                        |  |  |  |  |  |  |
| R      | Anderson, Lindsey                       | M.S.W.          | Lecturer                           | Social Work  | 1.00        | 53,000.00              | 2021-2022              |  |  |  |  |  |  |
| N      | Backstrom, Jesse                        | Ph.D.           | Assistant Professor                | Agricultural Sciences  | 1.00        | 78,888.90              | 2021-2022              |  |  |  |  |  |  |
| R      | Baker, Brian L.                         | J.D.            | Lecturer                           | Criminal Justice and Criminology                                 | .40         | 8,112.00               | Fall 2021              |  |  |  |  |  |  |
| R      | Barr, Geoffrey I.                       | J.D.            | Lecturer                           | Criminal Justice and Criminology                                 | .20         | 4,112.00               | Fall 2021              |  |  |  |  |  |  |
| R      | Blum, Peggy L.                          | M.B.A.          | Lecturer                           | Family and Consumer Sciences                                     | 1.00        | 51,666.90              | 2021-2022              |  |  |  |  |  |  |
| R      | Borges, Bradley D.                      | M.S.            | Senior Lecturer                    | Agricultural Sciences  | 1.00        | 51,500.04              | 2021-2022              |  |  |  |  |  |  |
| R      | Branham, Amber                          | B.S.F.C.S.      |                                    | Family and Consumer Sciences                                     | 1.00        | 58,349.55              | 2021-2022              |  |  |  |  |  |  |
| R      | Brasfield, Karen                        | M.S.            | Senior Lecturer                    | Family and Consumer Sciences                                     | 1.00        | 62,952.66              | 2021-2022              |  |  |  |  |  |  |
| R<br>N | Brooks, Richard S.                      | M.S.W.<br>M.Ed. | Lecturer                           | Social Work  | 1.00<br>.20 | 53,000.00<br>3,500.00  | 2021-2022<br>Fall 2021 |  |  |  |  |  |  |
|        | Browder, David B.                       |                 | Lecturer                           | Organization, Workforce, and Leadership Studies                  |             |                        |                        |  |  |  |  |  |  |
| R      | Bruner, Brian L.                        | M.B.A.          | Lecturer                           | Agricultural Sciences  | .75         | 36,315.87              | 2021-2022              |  |  |  |  |  |  |
| R      | Butler, Jennie L.                       | Ph.D.           | Lecturer                           | Family and Consumer Sciences                                     | .20         | 5,000.00               | Fall 2021              |  |  |  |  |  |  |
| R      | Campbell, Katie B.                      | M.A.            | Lecturer                           | Family and Consumer Sciences                                     | .20         | 5,000.00               | Fall 2021              |  |  |  |  |  |  |
| R      | Carreon, Jennifer                       | Ph.D.           | Lecturer                           | Criminal Justice and Criminology                                 | .20         | 4,000.00               | Fall 2021              |  |  |  |  |  |  |
| R<br>R | Cho, Hyojung<br>Clark, Thomas P.        | Ph.D.<br>J.D.   | Lecturer                           | Family and Consumer Sciences                                     | 1.00<br>.40 | 51,666.90<br>10,112.00 | 2021-2022<br>Fall 2021 |  |  |  |  |  |  |
| R      | •                                       | J.D.<br>М.А.    | Lecturer                           | Criminal Justice and Criminology<br>Family and Consumer Sciences | .40         | 5,000.00               | Fall 2021              |  |  |  |  |  |  |
| R      | Connelly, Chelsea<br>Crawford, Michelle | M.A.<br>M.Ed.   | Lecturer<br>Lecturer               | Family and Consumer Sciences                                     | .20         | 12,797.00              | Fall 2021              |  |  |  |  |  |  |
| R      | DeRuyter, Jacob                         | B.S.            | Assistant Professor<br>of Practice | Aerospace Studies  | 1.00        | 0.00                   | 2021-2022              |  |  |  |  |  |  |
| R      | DeVirgilio, Louis                       | M.S.I.S.        | Lecturer                           | Organization, Workforce, and                                     | .20         | 3,500.00               | Fall 2021              |  |  |  |  |  |  |
| R      | Downs, Alicia A.                        | M.S.            | Lecturer                           | Leadership Studies<br>Family and Consumer Sciences               | 1.00        | 46,920.24              | 2021-2022              |  |  |  |  |  |  |
| R      | Duke, Sandra E.                         | Ph.D.           | Assistant Professor                | Family and Consumer Sciences                                     | 1.00        | 40,920.24<br>62,167.77 | 2021-2022              |  |  |  |  |  |  |
|        |   |                 | of Practice                        |  |             |                        |                        |  |  |  |  |  |  |
| N      | Elliott, Michelle J.                    | M.S.W.          | Lecturer                           | Social Work  | .20         | 4,000.00               | Fall 2021              |  |  |  |  |  |  |
| R      | Elsass, H. Jaymi                        | Ph.D.           | Lecturer                           | Criminal Justice and Criminology                                 | 1.00        | 59,926.28              | 2021-2022              |  |  |  |  |  |  |
| N      | Fleck, Rickie L.                        | M.S.W.          | Lecturer                           | Social Work  | .20         | 4,000.00               | Fall 2021              |  |  |  |  |  |  |
| R      | Fontenot, Dienitha                      | M.Ed.           | Clinical Assistant<br>Professor    | Family and Consumer Sciences                                     | 1.00        | 90,947.97              | 2021-2022              |  |  |  |  |  |  |
| R      | Foster, Gary L.                         | M.A.            | Professor of Practice              | 1  | 1.00        | 0.00                   | 2021-2022              |  |  |  |  |  |  |
| R      | Fritz, Kathleen M.                      | M.I.D.          | Assistant Professor<br>of Practice | Family and Consumer Sciences                                     | 1.00        | 61,981.35              | 2021-2022              |  |  |  |  |  |  |
| R      | Fuller, Noel A.                         | M.S.I.S.        | Lecturer                           | Organization, Workforce, and<br>Leadership Studies               | .20         | 3,500.00               | Fall 2021              |  |  |  |  |  |  |
| Ν      | Gambrel, Robyn                          | M.S.W.          | Lecturer                           | Social Work  | .20         | 4,000.00               | Fall 2021              |  |  |  |  |  |  |
| R      | Guard, Jr., Ernest                      | M.A.            | Lecturer                           | Agricultural Sciences  | .75         | 39,457.01              | 2021-2022              |  |  |  |  |  |  |
| R      | Gottschall, Portia                      | M.Ed.           | Senior Lecturer                    | Organization, Workforce, and Leadership Studies                  | 1.00        | 55,881.41              | 2021-2022              |  |  |  |  |  |  |
| R      | Grams, Mary A.                          | Ed.D.           | Lecturer                           | Organization, Workforce, and Leadership Studies                  | .20         | 4,000.00               | Fall 2021              |  |  |  |  |  |  |
| R      | Gray, Christine R.                      | Ph.D.           | Senior Lecturer                    | Family and Consumer Sciences                                     | 1.00        | 56,434.74              | 2021-2022              |  |  |  |  |  |  |
| R      | Gray, Kaila P.                          | M.A.            | Lecturer                           | Organization, Workforce, and<br>Leadership Studies               | .20         | 3,500.00               | Fall 2021              |  |  |  |  |  |  |
| Ν      | Guajardo, April M.                      | M.S.W.          | Lecturer                           | Social Work  | .40         | 8,000.00               | Fall 2021              |  |  |  |  |  |  |
| R      | Gutierrez, Tozi A.                      | Ph.D.           | Clinical Assistant<br>Professor    | Social Work  | 1.00        | 67,435.54              | 2021-2022              |  |  |  |  |  |  |
| R      | Harkins, Betty L.                       | Ph.D.           | Lecturer                           | Organization, Workforce, and<br>Leadership Studies               | .20         | 4,000.00               | Fall 2021              |  |  |  |  |  |  |
| R      | Harrison, Robert                        | B.S.            | Assistant Professor<br>of Practice | Military Science   | 1.00        | 0.00                   | 2021-2022              |  |  |  |  |  |  |
| R      | Harvey,<br>Christopher                  | Ed.D.           | Lecturer                           | Organization, Workforce, and Leadership Studies                  | .20         | 4,000.00               | Fall 2021              |  |  |  |  |  |  |

|  |  |  |   |   | 50   | 00 004 00   | 0004 0000   |
|--|--|--|---|---|--|---|---|
| R  | Hill, Caroline C.  | M.S.   | Lecturer  | Family and Consumer Sciences  | .50  | 28,324.20   | 2021-2022   |
| R<br>N   | Horn, Ernest J.  | M.B.A.<br>M.I.D.   | Lecturer<br>Lecturer  | Family and Consumer Sciences<br>Family and Consumer Sciences  | .20<br>1.00  | 4,500.00<br>52,000.00   | Fall 2021<br>2021-2022  |
| R  | Huh, Boyoung<br>Hyden, Brittany  | Ph.D.  | Lecturer  | Organization, Workforce, and  | .20  | 4,000.00  | Fall 2021   |
| п  | Tryuen, brittariy  | FII.D.   | Lecturer  | Leadership Studies  | .20  | 4,000.00  | Faii 2021   |
| Ν  | Jackson, Angela  | M.S.W.   | Lecturer  | Social Work   | .40  | 8,000.00  | Fall 2021   |
| R  | Jackson, Clarissa  | M.S.W.   | Lecturer  | Social Work   | .20  | 4,000.00  | Fall 2021   |
| R  | Kaplan, Andrew L.  | M.F.A.   | Lecturer  | Family and Consumer Sciences  | .40  | 10,000.00   | Fall 2021   |
| R  | Karras, Cynthia  | Ph.D.  | Lecturer  | Family and Consumer Sciences  | .40  | 10,000.00   | Fall 2021   |
| R  | Kennedy, Mark D.   | J.D.   | Lecturer  | Criminal Justice and Criminology  | .20  | 4,112.00  | Fall 2021   |
| R  | Kernodle, David A.   | M.Arch.  | Lecturer  | Family and Consumer Sciences  | .20  | 5,000.00  | Fall 2021   |
| R  | Lee, Brett L.  | Ph.D.  | Lecturer  | Organization, Workforce, and  | .20  | 4,000.00  | Fall 2021   |
|  | ,  |  |   | Leadership Studies  |  | ,   |   |
| R  | Leverenz, Kevin T.   | Ph.D.  | Lecturer  | Criminal Justice and Criminology  | .20  | 4,000.00  | Fall 2021   |
| R  | Lines, Kristen A.  | M.S.   | Lecturer  | Family and Consumer Sciences  | .20  | 5,000.00  | Fall 2021   |
| Ν  | Lopez, Jesus   | M.A.Ed.  | Assistant Professor   | Aerospace Studies   | 1.00   | 0.00  | 2021-2022   |
|  | •  |  | of Practice   |   |  |   |   |
| R  | Martaindale,   | Ph.D.  | Lecturer  | Criminal Justice and Criminology  | .20  | 4,112.00  | Fall 2021   |
|  | Michael H.   |  |   |   |  |   |   |
| R  | Mayer, Deborah J.  | M.S.W.   | Lecturer  | Social Work   | .40  | 8,000.00  | Fall 2021   |
| R  | McGee, Stacie S.   | M.S.W.   | Lecturer  | Social Work   | 1.00   | 54,721.92   | 2021-2022   |
| R  | Medel, Ruben S.  | M.S.S.W.   | Clinical Senior   | Social Work   | 1.00   | 63,144.73   | 2021-2022   |
| _  |  |  | Lecturer  |   | 10   | 40.000.00   | <b>F H</b> 0004   |
| R  | Mele, Kencia   | M.A.Ed.  | Lecturer  | Family and Consumer Sciences  | .40  | 10,000.00   | Fall 2021   |
| R  | Menge, Lindsey D.  | M.S.   | Senior Lecturer   | Family and Consumer Sciences  | 1.00   | 51,500.04   | 2021-2022   |
| R  | Mondal, Sejuti   | Ph.D.  | Lecturer  | Agricultural Sciences   | 1.00   | 52,610.34   | 2021-2022   |
| R  | Moon, KeriAnne   | D.S.W.   | Lecturer  | Social Work   | 1.00   | 56,832.88   | 2021-2022   |
| R  | Mowrey, Kara R.  | Ed.D.  | Lecturer  | Organization, Workforce, and  | .20  | 4,000.00  | Fall 2021   |
| R  | Nava, Michael E.   | Ph.D.  | Lecturer  | Leadership Studies<br>Organization, Workforce, and  | .20  | 4,000.00  | Fall 2021   |
| п  |  | FII.D.   | Lecturer  | Leadership Studies  | .20  | 4,000.00  | Faii 2021   |
| R  | Nisenbaum,   | M.S.S.W.   | Lecturer  | Social Work   | .20  | 4,000.00  | Fall 2021   |
|  | Miriam L.  |  | Lootaron  |   | .20  | 1,000.00  | 1 411 2021  |
|  |  |  |   |   |  |   |   |
| Ν  |  | M.S.W.   | Lecturer  | Social Work   | .40  | 8.000.00  | Fall 2021   |
| Ν  | Nyamapfumba,<br>Rudo T.B.  | M.S.W.   | Lecturer  | Social Work   | .40  | 8,000.00  | Fall 2021   |
| N<br>N   | Nyamapfumba,   | M.S.W.<br>M.S.W.   | Lecturer  | Social Work<br>Social Work  | .40<br>.40   | 8,000.00<br>8,000.00  | Fall 2021<br>Fall 2021  |
|  | Nyamapfumba,<br>Rudo T.B.  |  |   |   |  |   |   |
| N<br>R   | Nyamapfumba,<br>Rudo T.B.<br>Padilla Cardenas,   |  |   |   |  |   |   |
| N<br>R<br>R  | Nyamapfumba,<br>Rudo T.B.<br>Padilla Cardenas,<br>Bobbie J.X.  | M.S.W.   | Lecturer  | Social Work   | .40  | 8,000.00  | Fall 2021<br>Fall 2021<br>Fall 2021   |
| N<br>R<br>R  | Nyamapfumba,<br>Rudo T.B.<br>Padilla Cardenas,<br>Bobbie J.X.<br>Phillips, Farya<br>Pierce, Sharon R.<br>Pierdolla, Eryn L.  | M.S.W.<br>Ph.D.<br>M.Ed.<br>M.S.   | Lecturer  | Social Work<br>Family and Consumer Sciences<br>Family and Consumer Sciences<br>Agricultural Sciences  | .40<br>.40<br>.20<br>1.00  | 8,000.00<br>10,000.00<br>5,000.00<br>53,560.02  | Fall 2021<br>Fall 2021<br>Fall 2021<br>2021-2022  |
| N<br>R R R<br>R  | Nyamapfumba,<br>Rudo T.B.<br>Padilla Cardenas,<br>Bobbie J.X.<br>Phillips, Farya<br>Pierce, Sharon R.  | M.S.W.<br>Ph.D.<br>M.Ed.<br>M.S.<br>M.S.C.J.   | Lecturer<br>Lecturer<br>Lecturer  | Social Work<br>Family and Consumer Sciences<br>Family and Consumer Sciences<br>Agricultural Sciences<br>Criminal Justice and Criminology  | .40<br>.20<br>1.00<br>.40  | 8,000.00<br>10,000.00<br>5,000.00   | Fall 2021<br>Fall 2021<br>Fall 2021<br>2021-2022<br>Fall 2021   |
| N<br>R<br>R  | Nyamapfumba,<br>Rudo T.B.<br>Padilla Cardenas,<br>Bobbie J.X.<br>Phillips, Farya<br>Pierce, Sharon R.<br>Pierdolla, Eryn L.  | M.S.W.<br>Ph.D.<br>M.Ed.<br>M.S.   | Lecturer<br>Lecturer<br>Lecturer<br>Lecturer<br>Lecturer<br>Clinical Assistant  | Social Work<br>Family and Consumer Sciences<br>Family and Consumer Sciences<br>Agricultural Sciences  | .40<br>.40<br>.20<br>1.00  | 8,000.00<br>10,000.00<br>5,000.00<br>53,560.02  | Fall 2021<br>Fall 2021<br>Fall 2021<br>2021-2022  |
| N<br>R<br>R<br>R<br>R<br>R                             | Nyamapfumba,<br>Rudo T.B.<br>Padilla Cardenas,<br>Bobbie J.X.<br>Phillips, Farya<br>Pierce, Sharon R.<br>Pierdolla, Eryn L.<br>Polk, Taylor C.<br>Pulliam, Rose M.   | M.S.W.<br>Ph.D.<br>M.Ed.<br>M.S.<br>M.S.C.J.<br>Ph.D.  | Lecturer<br>Lecturer<br>Lecturer<br>Lecturer<br>Clinical Assistant<br>Professor   | Social Work<br>Family and Consumer Sciences<br>Family and Consumer Sciences<br>Agricultural Sciences<br>Criminal Justice and Criminology<br>Social Work   | .40<br>.20<br>1.00<br>.40<br>1.00  | 8,000.00<br>10,000.00<br>5,000.00<br>53,560.02<br>6,612.00<br>66,756.42   | Fall 2021<br>Fall 2021<br>Fall 2021<br>2021-2022<br>Fall 2021<br>2021-2022  |
| N<br>RRRR<br>R   | Nyamapfumba,<br>Rudo T.B.<br>Padilla Cardenas,<br>Bobbie J.X.<br>Phillips, Farya<br>Pierce, Sharon R.<br>Pierdolla, Eryn L.<br>Polk, Taylor C.<br>Pulliam, Rose M.<br>Roberts, Sandra  | M.S.W.<br>Ph.D.<br>M.Ed.<br>M.S.<br>M.S.C.J.<br>Ph.D.<br>M.S.  | Lecturer<br>Lecturer<br>Lecturer<br>Lecturer<br>Clinical Assistant<br>Professor<br>Lecturer   | Social Work<br>Family and Consumer Sciences<br>Family and Consumer Sciences<br>Agricultural Sciences<br>Criminal Justice and Criminology<br>Social Work<br>Family and Consumer Sciences   | .40<br>.20<br>1.00<br>.40<br>1.00<br>.40   | 8,000.00<br>10,000.00<br>5,000.00<br>53,560.02<br>6,612.00<br>66,756.42<br>9,000.00   | Fall 2021<br>Fall 2021<br>Fall 2021<br>2021-2022<br>Fall 2021<br>2021-2022<br>Fall 2021   |
| N<br>RRRRR<br>RR                                       | Nyamapfumba,<br>Rudo T.B.<br>Padilla Cardenas,<br>Bobbie J.X.<br>Phillips, Farya<br>Pierce, Sharon R.<br>Pierdolla, Eryn L.<br>Polk, Taylor C.<br>Pulliam, Rose M.<br>Roberts, Sandra<br>Rogers, Lisa  | M.S.W.<br>Ph.D.<br>M.Ed.<br>M.S.<br>M.S.C.J.<br>Ph.D.<br>M.S.<br>M.S.S.W.  | Lecturer<br>Lecturer<br>Lecturer<br>Lecturer<br>Clinical Assistant<br>Professor<br>Lecturer<br>Lecturer   | Social Work<br>Family and Consumer Sciences<br>Family and Consumer Sciences<br>Agricultural Sciences<br>Criminal Justice and Criminology<br>Social Work<br>Family and Consumer Sciences<br>Social Work  | .40<br>.20<br>1.00<br>.40<br>1.00<br>.40<br>1.00                                       | 8,000.00<br>10,000.00<br>5,000.00<br>53,560.02<br>6,612.00<br>66,756.42<br>9,000.00<br>51,505.04  | Fall 2021<br>Fall 2021<br>Fall 2021<br>2021-2022<br>Fall 2021<br>2021-2022<br>Fall 2021<br>2021-2022  |
| N<br>RRRR<br>R   | Nyamapfumba,<br>Rudo T.B.<br>Padilla Cardenas,<br>Bobbie J.X.<br>Phillips, Farya<br>Pierce, Sharon R.<br>Pierdolla, Eryn L.<br>Polk, Taylor C.<br>Pulliam, Rose M.<br>Roberts, Sandra  | M.S.W.<br>Ph.D.<br>M.Ed.<br>M.S.<br>M.S.C.J.<br>Ph.D.<br>M.S.  | Lecturer<br>Lecturer<br>Lecturer<br>Lecturer<br>Clinical Assistant<br>Professor<br>Lecturer<br>Lecturer<br>Assistant Professor  | Social Work<br>Family and Consumer Sciences<br>Family and Consumer Sciences<br>Agricultural Sciences<br>Criminal Justice and Criminology<br>Social Work<br>Family and Consumer Sciences   | .40<br>.20<br>1.00<br>.40<br>1.00<br>.40   | 8,000.00<br>10,000.00<br>5,000.00<br>53,560.02<br>6,612.00<br>66,756.42<br>9,000.00   | Fall 2021<br>Fall 2021<br>Fall 2021<br>2021-2022<br>Fall 2021<br>2021-2022<br>Fall 2021   |
| N RRRRR RRR  | Nyamapfumba,<br>Rudo T.B.<br>Padilla Cardenas,<br>Bobbie J.X.<br>Phillips, Farya<br>Pierce, Sharon R.<br>Pierdolla, Eryn L.<br>Polk, Taylor C.<br>Pulliam, Rose M.<br>Roberts, Sandra<br>Rogers, Lisa<br>Romo, Katherine   | M.S.W.<br>Ph.D.<br>M.Ed.<br>M.S.<br>M.S.C.J.<br>Ph.D.<br>M.S.<br>M.S.S.W.<br>M.B.A.  | Lecturer<br>Lecturer<br>Lecturer<br>Lecturer<br>Clinical Assistant<br>Professor<br>Lecturer<br>Lecturer<br>Assistant Professor<br>of Practice   | Social Work<br>Family and Consumer Sciences<br>Family and Consumer Sciences<br>Agricultural Sciences<br>Criminal Justice and Criminology<br>Social Work<br>Family and Consumer Sciences<br>Social Work<br>Family and Consumer Sciences  | .40<br>.20<br>1.00<br>.40<br>1.00<br>.40<br>1.00<br>1.00                               | 8,000.00<br>10,000.00<br>53,560.02<br>6,612.00<br>66,756.42<br>9,000.00<br>51,505.04<br>67,998.87   | Fall 2021<br>Fall 2021<br>Fall 2021<br>2021-2022<br>Fall 2021<br>2021-2022<br>Fall 2021<br>2021-2022<br>2021-2022   |
| N<br>RRRRR<br>RR                                       | Nyamapfumba,<br>Rudo T.B.<br>Padilla Cardenas,<br>Bobbie J.X.<br>Phillips, Farya<br>Pierce, Sharon R.<br>Pierdolla, Eryn L.<br>Polk, Taylor C.<br>Pulliam, Rose M.<br>Roberts, Sandra<br>Rogers, Lisa  | M.S.W.<br>Ph.D.<br>M.Ed.<br>M.S.<br>M.S.C.J.<br>Ph.D.<br>M.S.<br>M.S.S.W.  | Lecturer<br>Lecturer<br>Lecturer<br>Lecturer<br>Clinical Assistant<br>Professor<br>Lecturer<br>Lecturer<br>Assistant Professor  | Social Work<br>Family and Consumer Sciences<br>Family and Consumer Sciences<br>Agricultural Sciences<br>Criminal Justice and Criminology<br>Social Work<br>Family and Consumer Sciences<br>Social Work<br>Family and Consumer Sciences<br>Organization, Workforce, and  | .40<br>.20<br>1.00<br>.40<br>1.00<br>.40<br>1.00                                       | 8,000.00<br>10,000.00<br>5,000.00<br>53,560.02<br>6,612.00<br>66,756.42<br>9,000.00<br>51,505.04  | Fall 2021<br>Fall 2021<br>Fall 2021<br>2021-2022<br>Fall 2021<br>2021-2022<br>Fall 2021<br>2021-2022  |
| N RRRRR RRR R  | Nyamapfumba,<br>Rudo T.B.<br>Padilla Cardenas,<br>Bobbie J.X.<br>Phillips, Farya<br>Pierce, Sharon R.<br>Pierdolla, Eryn L.<br>Polk, Taylor C.<br>Pulliam, Rose M.<br>Roberts, Sandra<br>Rogers, Lisa<br>Romo, Katherine<br>Rubanka, Hana I.   | M.S.W.<br>Ph.D.<br>M.Ed.<br>M.S.<br>M.S.C.J.<br>Ph.D.<br>M.S.<br>M.S.S.W.<br>M.B.A.<br>M.S.I.S.  | Lecturer<br>Lecturer<br>Lecturer<br>Lecturer<br>Clinical Assistant<br>Professor<br>Lecturer<br>Lecturer<br>Assistant Professor<br>of Practice<br>Lecturer   | Social Work<br>Family and Consumer Sciences<br>Family and Consumer Sciences<br>Agricultural Sciences<br>Criminal Justice and Criminology<br>Social Work<br>Family and Consumer Sciences<br>Social Work<br>Family and Consumer Sciences<br>Organization, Workforce, and<br>Leadership Studies  | .40<br>.20<br>1.00<br>.40<br>1.00<br>.40<br>1.00<br>1.00<br>1.00                       | 8,000.00<br>10,000.00<br>53,560.02<br>6,612.00<br>66,756.42<br>9,000.00<br>51,505.04<br>67,998.87<br>3,500.00   | Fall 2021<br>Fall 2021<br>Fall 2021<br>2021-2022<br>Fall 2021<br>2021-2022<br>Fall 2021<br>2021-2022<br>2021-2022<br>Fall 2021  |
| N RRRRR RRR  | Nyamapfumba,<br>Rudo T.B.<br>Padilla Cardenas,<br>Bobbie J.X.<br>Phillips, Farya<br>Pierce, Sharon R.<br>Pierdolla, Eryn L.<br>Polk, Taylor C.<br>Pulliam, Rose M.<br>Roberts, Sandra<br>Rogers, Lisa<br>Romo, Katherine   | M.S.W.<br>Ph.D.<br>M.Ed.<br>M.S.<br>M.S.C.J.<br>Ph.D.<br>M.S.<br>M.S.S.W.<br>M.B.A.  | Lecturer<br>Lecturer<br>Lecturer<br>Lecturer<br>Clinical Assistant<br>Professor<br>Lecturer<br>Lecturer<br>Assistant Professor<br>of Practice<br>Lecturer<br>Assistant Professor  | Social Work<br>Family and Consumer Sciences<br>Family and Consumer Sciences<br>Agricultural Sciences<br>Criminal Justice and Criminology<br>Social Work<br>Family and Consumer Sciences<br>Social Work<br>Family and Consumer Sciences<br>Organization, Workforce, and<br>Leadership Studies<br>Organization, Workforce, and  | .40<br>.20<br>1.00<br>.40<br>1.00<br>.40<br>1.00<br>1.00                               | 8,000.00<br>10,000.00<br>53,560.02<br>6,612.00<br>66,756.42<br>9,000.00<br>51,505.04<br>67,998.87   | Fall 2021<br>Fall 2021<br>Fall 2021<br>2021-2022<br>Fall 2021<br>2021-2022<br>Fall 2021<br>2021-2022<br>2021-2022   |
| N<br>RRRR<br>RRR<br>R<br>R<br>R<br>R                   | Nyamapfumba,<br>Rudo T.B.<br>Padilla Cardenas,<br>Bobbie J.X.<br>Phillips, Farya<br>Pierce, Sharon R.<br>Pierdolla, Eryn L.<br>Polk, Taylor C.<br>Pulliam, Rose M.<br>Roberts, Sandra<br>Rogers, Lisa<br>Romo, Katherine<br>Rubanka, Hana I.<br>Sherron, Todd  | M.S.W.<br>Ph.D.<br>M.Ed.<br>M.S.<br>M.S.C.J.<br>Ph.D.<br>M.S.<br>M.S.S.W.<br>M.B.A.<br>M.S.I.S.<br>Ph.D.   | Lecturer<br>Lecturer<br>Lecturer<br>Lecturer<br>Clinical Assistant<br>Professor<br>Lecturer<br>Assistant Professor<br>of Practice<br>Lecturer<br>Assistant Professor<br>of Practice   | Social Work<br>Family and Consumer Sciences<br>Family and Consumer Sciences<br>Agricultural Sciences<br>Criminal Justice and Criminology<br>Social Work<br>Family and Consumer Sciences<br>Social Work<br>Family and Consumer Sciences<br>Organization, Workforce, and<br>Leadership Studies<br>Organization, Workforce, and<br>Leadership Studies  | .40<br>.20<br>1.00<br>.40<br>1.00<br>.40<br>1.00<br>1.00<br>1.00<br>.20<br>1.00        | 8,000.00<br>10,000.00<br>53,560.02<br>6,612.00<br>66,756.42<br>9,000.00<br>51,505.04<br>67,998.87<br>3,500.00<br>65,362.12  | Fall 2021<br>Fall 2021<br>Fall 2021<br>2021-2022<br>Fall 2021<br>2021-2022<br>Fall 2021<br>2021-2022<br>Fall 2021<br>2021-2022<br>Fall 2021   |
| N<br>RRRR<br>R<br>R<br>R<br>R<br>R<br>R<br>R<br>R<br>R | Nyamapfumba,<br>Rudo T.B.<br>Padilla Cardenas,<br>Bobbie J.X.<br>Phillips, Farya<br>Pierce, Sharon R.<br>Pierdolla, Eryn L.<br>Polk, Taylor C.<br>Pulliam, Rose M.<br>Roberts, Sandra<br>Rogers, Lisa<br>Romo, Katherine<br>Rubanka, Hana I.<br>Sherron, Todd<br>Smith, Cassandra  | M.S.W.<br>Ph.D.<br>M.Ed.<br>M.S.<br>M.S.C.J.<br>Ph.D.<br>M.S.<br>M.S.S.W.<br>M.B.A.<br>M.S.I.S.<br>Ph.D.<br>M.S.W.   | Lecturer<br>Lecturer<br>Lecturer<br>Lecturer<br>Clinical Assistant<br>Professor<br>Lecturer<br>Assistant Professor<br>of Practice<br>Lecturer<br>Assistant Professor<br>of Practice<br>Lecturer                                     | Social Work<br>Family and Consumer Sciences<br>Family and Consumer Sciences<br>Agricultural Sciences<br>Criminal Justice and Criminology<br>Social Work<br>Family and Consumer Sciences<br>Social Work<br>Family and Consumer Sciences<br>Organization, Workforce, and<br>Leadership Studies<br>Organization, Workforce, and<br>Leadership Studies<br>Social Work   | .40<br>.20<br>1.00<br>.40<br>1.00<br>.40<br>1.00<br>1.00<br>.20<br>1.00<br>1.00        | 8,000.00<br>10,000.00<br>5,000.00<br>53,560.02<br>6,612.00<br>66,756.42<br>9,000.00<br>51,505.04<br>67,998.87<br>3,500.00<br>65,362.12<br>54,631.26                                 | Fall 2021<br>Fall 2021<br>Fall 2021<br>2021-2022<br>Fall 2021<br>2021-2022<br>Fall 2021<br>2021-2022<br>Fall 2021<br>2021-2022<br>2021-2022   |
| N<br>RRRR<br>RRR<br>R<br>R<br>R<br>R                   | Nyamapfumba,<br>Rudo T.B.<br>Padilla Cardenas,<br>Bobbie J.X.<br>Phillips, Farya<br>Pierce, Sharon R.<br>Pierdolla, Eryn L.<br>Polk, Taylor C.<br>Pulliam, Rose M.<br>Roberts, Sandra<br>Rogers, Lisa<br>Romo, Katherine<br>Rubanka, Hana I.<br>Sherron, Todd  | M.S.W.<br>Ph.D.<br>M.Ed.<br>M.S.<br>M.S.C.J.<br>Ph.D.<br>M.S.<br>M.S.S.W.<br>M.B.A.<br>M.S.I.S.<br>Ph.D.   | Lecturer<br>Lecturer<br>Lecturer<br>Lecturer<br>Clinical Assistant<br>Professor<br>Lecturer<br>Assistant Professor<br>of Practice<br>Lecturer<br>Assistant Professor<br>of Practice   | Social Work<br>Family and Consumer Sciences<br>Family and Consumer Sciences<br>Agricultural Sciences<br>Criminal Justice and Criminology<br>Social Work<br>Family and Consumer Sciences<br>Social Work<br>Family and Consumer Sciences<br>Organization, Workforce, and<br>Leadership Studies<br>Organization, Workforce, and<br>Leadership Studies  | .40<br>.20<br>1.00<br>.40<br>1.00<br>.40<br>1.00<br>1.00<br>1.00<br>.20<br>1.00        | 8,000.00<br>10,000.00<br>53,560.02<br>6,612.00<br>66,756.42<br>9,000.00<br>51,505.04<br>67,998.87<br>3,500.00<br>65,362.12  | Fall 2021<br>Fall 2021<br>Fall 2021<br>2021-2022<br>Fall 2021<br>2021-2022<br>Fall 2021<br>2021-2022<br>Fall 2021<br>2021-2022<br>Fall 2021   |
| N<br>RRRR<br>R<br>R<br>R<br>R<br>R<br>R<br>R<br>R<br>R | Nyamapfumba,<br>Rudo T.B.<br>Padilla Cardenas,<br>Bobbie J.X.<br>Phillips, Farya<br>Pierce, Sharon R.<br>Pierdolla, Eryn L.<br>Polk, Taylor C.<br>Pulliam, Rose M.<br>Roberts, Sandra<br>Rogers, Lisa<br>Romo, Katherine<br>Rubanka, Hana I.<br>Sherron, Todd<br>Smith, Cassandra  | M.S.W.<br>Ph.D.<br>M.Ed.<br>M.S.<br>M.S.C.J.<br>Ph.D.<br>M.S.<br>M.S.S.W.<br>M.B.A.<br>M.S.I.S.<br>Ph.D.<br>M.S.W.   | Lecturer<br>Lecturer<br>Lecturer<br>Lecturer<br>Clinical Assistant<br>Professor<br>Lecturer<br>Assistant Professor<br>of Practice<br>Lecturer<br>Assistant Professor<br>of Practice<br>Lecturer                                     | Social Work<br>Family and Consumer Sciences<br>Family and Consumer Sciences<br>Agricultural Sciences<br>Criminal Justice and Criminology<br>Social Work<br>Family and Consumer Sciences<br>Social Work<br>Family and Consumer Sciences<br>Organization, Workforce, and<br>Leadership Studies<br>Organization, Workforce, and<br>Leadership Studies<br>Social Work<br>Organization, Workforce, and<br>Leadership Studies<br>Social Work<br>Organization, Workforce, and<br>Leadership Studies<br>Organization, Workforce, and  | .40<br>.20<br>1.00<br>.40<br>1.00<br>.40<br>1.00<br>1.00<br>.20<br>1.00<br>1.00        | 8,000.00<br>10,000.00<br>5,000.00<br>53,560.02<br>6,612.00<br>66,756.42<br>9,000.00<br>51,505.04<br>67,998.87<br>3,500.00<br>65,362.12<br>54,631.26                                 | Fall 2021<br>Fall 2021<br>Fall 2021<br>2021-2022<br>Fall 2021<br>2021-2022<br>Fall 2021<br>2021-2022<br>Fall 2021<br>2021-2022<br>2021-2022   |
| N RRRR RRR R R RN R                                    | Nyamapfumba,<br>Rudo T.B.<br>Padilla Cardenas,<br>Bobbie J.X.<br>Phillips, Farya<br>Pierce, Sharon R.<br>Pierdolla, Eryn L.<br>Polk, Taylor C.<br>Pulliam, Rose M.<br>Roberts, Sandra<br>Rogers, Lisa<br>Romo, Katherine<br>Rubanka, Hana I.<br>Sherron, Todd<br>Smith, Cassandra<br>Smith, Tyrone D.<br>Springer, Gary J.   | M.S.W.<br>Ph.D.<br>M.Ed.<br>M.S.<br>M.S.C.J.<br>Ph.D.<br>M.S.<br>M.S.S.W.<br>M.B.A.<br>M.S.I.S.<br>Ph.D.<br>M.S.W.<br>Ed.D.<br>Ph.D.                           | Lecturer<br>Lecturer<br>Lecturer<br>Lecturer<br>Clinical Assistant<br>Professor<br>Lecturer<br>Assistant Professor<br>of Practice<br>Lecturer<br>Assistant Professor<br>of Practice<br>Lecturer<br>Lecturer<br>Lecturer             | Social Work<br>Family and Consumer Sciences<br>Family and Consumer Sciences<br>Agricultural Sciences<br>Criminal Justice and Criminology<br>Social Work<br>Family and Consumer Sciences<br>Social Work<br>Family and Consumer Sciences<br>Organization, Workforce, and<br>Leadership Studies<br>Organization, Workforce, and<br>Leadership Studies<br>Social Work<br>Organization, Workforce, and<br>Leadership Studies<br>Organization, Workforce, and<br>Leadership Studies<br>Organization, Workforce, and<br>Leadership Studies   | .40<br>.20<br>1.00<br>.40<br>1.00<br>1.00<br>1.00<br>1.00<br>1.00<br>1.00              | 8,000.00<br>10,000.00<br>5,000.00<br>53,560.02<br>6,612.00<br>66,756.42<br>9,000.00<br>51,505.04<br>67,998.87<br>3,500.00<br>65,362.12<br>54,631.26<br>8,000.00<br>4,000.00         | Fall 2021<br>Fall 2021<br>Fall 2021<br>2021-2022<br>Fall 2021<br>2021-2022<br>Fall 2021<br>2021-2022<br>Fall 2021<br>2021-2022<br>2021-2022<br>Fall 2021<br>Fall 2021<br>Fall 2021              |
| N RRRRR RRR R RN                                       | Nyamapfumba,<br>Rudo T.B.<br>Padilla Cardenas,<br>Bobbie J.X.<br>Phillips, Farya<br>Pierce, Sharon R.<br>Pierdolla, Eryn L.<br>Polk, Taylor C.<br>Pulliam, Rose M.<br>Roberts, Sandra<br>Rogers, Lisa<br>Romo, Katherine<br>Rubanka, Hana I.<br>Sherron, Todd<br>Smith, Cassandra<br>Smith, Tyrone D.  | M.S.W.<br>Ph.D.<br>M.Ed.<br>M.S.<br>M.S.C.J.<br>Ph.D.<br>M.S.<br>M.S.S.W.<br>M.B.A.<br>M.S.I.S.<br>Ph.D.<br>M.S.W.<br>Ed.D.                                    | Lecturer<br>Lecturer<br>Lecturer<br>Lecturer<br>Clinical Assistant<br>Professor<br>Lecturer<br>Lecturer<br>Assistant Professor<br>of Practice<br>Lecturer<br>Assistant Professor<br>of Practice<br>Lecturer<br>Lecturer             | Social Work<br>Family and Consumer Sciences<br>Family and Consumer Sciences<br>Agricultural Sciences<br>Criminal Justice and Criminology<br>Social Work<br>Family and Consumer Sciences<br>Social Work<br>Family and Consumer Sciences<br>Organization, Workforce, and<br>Leadership Studies<br>Organization, Workforce, and<br>Leadership Studies<br>Social Work<br>Organization, Workforce, and<br>Leadership Studies<br>Organization, Workforce, and<br>Leadership Studies<br>Organization, Workforce, and<br>Leadership Studies<br>Organization, Workforce, and<br>Leadership Studies<br>Organization, Workforce, and   | .40<br>.20<br>1.00<br>.40<br>1.00<br>.40<br>1.00<br>1.00<br>.20<br>1.00<br>1.00<br>.40 | 8,000.00<br>10,000.00<br>5,000.00<br>53,560.02<br>6,612.00<br>66,756.42<br>9,000.00<br>51,505.04<br>67,998.87<br>3,500.00<br>65,362.12<br>54,631.26<br>8,000.00                     | Fall 2021<br>Fall 2021<br>Fall 2021<br>2021-2022<br>Fall 2021<br>2021-2022<br>Fall 2021<br>2021-2022<br>Fall 2021<br>2021-2022<br>2021-2022<br>Fall 2021  |
| N RRRRR RRR R R RN R                                   | Nyamapfumba,<br>Rudo T.B.<br>Padilla Cardenas,<br>Bobbie J.X.<br>Phillips, Farya<br>Pierce, Sharon R.<br>Pierdolla, Eryn L.<br>Polk, Taylor C.<br>Pulliam, Rose M.<br>Roberts, Sandra<br>Rogers, Lisa<br>Romo, Katherine<br>Rubanka, Hana I.<br>Sherron, Todd<br>Smith, Cassandra<br>Smith, Tyrone D.<br>Springer, Gary J.<br>Stewart, Paul B.                       | M.S.W.<br>Ph.D.<br>M.Ed.<br>M.S.<br>M.S.C.J.<br>Ph.D.<br>M.S.<br>M.S.S.W.<br>M.B.A.<br>M.S.I.S.<br>Ph.D.<br>M.S.W.<br>Ed.D.<br>Ph.D.<br>Ph.D.                  | Lecturer<br>Lecturer<br>Lecturer<br>Lecturer<br>Clinical Assistant<br>Professor<br>Lecturer<br>Assistant Professor<br>of Practice<br>Lecturer<br>Assistant Professor<br>of Practice<br>Lecturer<br>Lecturer<br>Lecturer<br>Lecturer | Social Work<br>Family and Consumer Sciences<br>Family and Consumer Sciences<br>Agricultural Sciences<br>Criminal Justice and Criminology<br>Social Work<br>Family and Consumer Sciences<br>Social Work<br>Family and Consumer Sciences<br>Organization, Workforce, and<br>Leadership Studies<br>Organization, Workforce, and<br>Leadership Studies<br>Social Work<br>Organization, Workforce, and<br>Leadership Studies<br>Organization, Workforce, and<br>Leadership Studies<br>Organization, Workforce, and<br>Leadership Studies<br>Organization, Workforce, and<br>Leadership Studies<br>Organization, Workforce, and<br>Leadership Studies   | .40<br>.20<br>1.00<br>.40<br>1.00<br>1.00<br>1.00<br>1.00<br>1.00<br>1.00              | 8,000.00<br>10,000.00<br>5,000.00<br>53,560.02<br>6,612.00<br>66,756.42<br>9,000.00<br>51,505.04<br>67,998.87<br>3,500.00<br>65,362.12<br>54,631.26<br>8,000.00<br>4,000.00         | Fall 2021<br>Fall 2021<br>Fall 2021<br>2021-2022<br>Fall 2021<br>2021-2022<br>Fall 2021<br>2021-2022<br>Fall 2021<br>2021-2022<br>2021-2022<br>Fall 2021<br>Fall 2021<br>Fall 2021<br>Fall 2021 |
| N RRRR RRR R R RN R                                    | Nyamapfumba,<br>Rudo T.B.<br>Padilla Cardenas,<br>Bobbie J.X.<br>Phillips, Farya<br>Pierce, Sharon R.<br>Pierdolla, Eryn L.<br>Polk, Taylor C.<br>Pulliam, Rose M.<br>Roberts, Sandra<br>Rogers, Lisa<br>Romo, Katherine<br>Rubanka, Hana I.<br>Sherron, Todd<br>Smith, Cassandra<br>Smith, Tyrone D.<br>Springer, Gary J.   | M.S.W.<br>Ph.D.<br>M.Ed.<br>M.S.<br>M.S.C.J.<br>Ph.D.<br>M.S.<br>M.S.S.W.<br>M.B.A.<br>M.S.I.S.<br>Ph.D.<br>M.S.W.<br>Ed.D.<br>Ph.D.                           | Lecturer<br>Lecturer<br>Lecturer<br>Lecturer<br>Clinical Assistant<br>Professor<br>Lecturer<br>Assistant Professor<br>of Practice<br>Lecturer<br>Assistant Professor<br>of Practice<br>Lecturer<br>Lecturer<br>Lecturer             | Social Work<br>Family and Consumer Sciences<br>Family and Consumer Sciences<br>Agricultural Sciences<br>Criminal Justice and Criminology<br>Social Work<br>Family and Consumer Sciences<br>Social Work<br>Family and Consumer Sciences<br>Organization, Workforce, and<br>Leadership Studies<br>Organization, Workforce, and<br>Leadership Studies<br>Social Work<br>Organization, Workforce, and<br>Leadership Studies<br>Organization, Workforce, and<br>Leadership Studies<br>Organization, Workforce, and<br>Leadership Studies<br>Organization, Workforce, and<br>Leadership Studies<br>Organization, Workforce, and   | .40<br>.20<br>1.00<br>.40<br>1.00<br>1.00<br>1.00<br>1.00<br>1.00<br>1.00              | 8,000.00<br>10,000.00<br>5,000.00<br>53,560.02<br>6,612.00<br>66,756.42<br>9,000.00<br>51,505.04<br>67,998.87<br>3,500.00<br>65,362.12<br>54,631.26<br>8,000.00<br>4,000.00         | Fall 2021<br>Fall 2021<br>Fall 2021<br>2021-2022<br>Fall 2021<br>2021-2022<br>Fall 2021<br>2021-2022<br>Fall 2021<br>2021-2022<br>2021-2022<br>Fall 2021<br>Fall 2021<br>Fall 2021              |
| N RRRRR RRR R R RN R R N                               | Nyamapfumba,<br>Rudo T.B.<br>Padilla Cardenas,<br>Bobbie J.X.<br>Phillips, Farya<br>Pierce, Sharon R.<br>Pierdolla, Eryn L.<br>Polk, Taylor C.<br>Pulliam, Rose M.<br>Roberts, Sandra<br>Rogers, Lisa<br>Romo, Katherine<br>Rubanka, Hana I.<br>Sherron, Todd<br>Smith, Cassandra<br>Smith, Tyrone D.<br>Springer, Gary J.<br>Stewart, Paul B.<br>Stokes, Lakicia R. | M.S.W.<br>Ph.D.<br>M.Ed.<br>M.S.<br>M.S.C.J.<br>Ph.D.<br>M.S.<br>M.S.S.W.<br>M.B.A.<br>M.S.I.S.<br>Ph.D.<br>M.S.W.<br>Ed.D.<br>Ph.D.<br>Ph.D.<br>Ph.D.<br>M.S. | Lecturer<br>Lecturer<br>Lecturer<br>Lecturer<br>Clinical Assistant<br>Professor<br>Lecturer<br>Assistant Professor<br>of Practice<br>Lecturer<br>Lecturer<br>Lecturer<br>Lecturer<br>Lecturer<br>Lecturer<br>Professor of Practice  | Social Work<br>Family and Consumer Sciences<br>Family and Consumer Sciences<br>Agricultural Sciences<br>Criminal Justice and Criminology<br>Social Work<br>Family and Consumer Sciences<br>Social Work<br>Family and Consumer Sciences<br>Organization, Workforce, and<br>Leadership Studies<br>Organization, Workforce, and<br>Leadership Studies<br>Social Work<br>Organization, Workforce, and<br>Leadership Studies<br>Organization, Workforce, and<br>Leadership Studies<br>Military Science | .40<br>.20<br>1.00<br>.40<br>1.00<br>1.00<br>1.00<br>1.00<br>1.00<br>1.00              | 8,000.00<br>10,000.00<br>5,000.00<br>53,560.02<br>6,612.00<br>66,756.42<br>9,000.00<br>51,505.04<br>67,998.87<br>3,500.00<br>65,362.12<br>54,631.26<br>8,000.00<br>4,000.00<br>0.00 | Fall 2021<br>Fall 2021<br>Fall 2021<br>2021-2022<br>Fall 2021<br>2021-2022<br>Fall 2021<br>2021-2022<br>Co21-2022<br>Fall 2021<br>2021-2022<br>Fall 2021<br>Fall 2021<br>Fall 2021<br>Fall 2021 |
| N RRRRR RRR R R RN R                                   | Nyamapfumba,<br>Rudo T.B.<br>Padilla Cardenas,<br>Bobbie J.X.<br>Phillips, Farya<br>Pierce, Sharon R.<br>Pierdolla, Eryn L.<br>Polk, Taylor C.<br>Pulliam, Rose M.<br>Roberts, Sandra<br>Rogers, Lisa<br>Romo, Katherine<br>Rubanka, Hana I.<br>Sherron, Todd<br>Smith, Cassandra<br>Smith, Tyrone D.<br>Springer, Gary J.<br>Stewart, Paul B.                       | M.S.W.<br>Ph.D.<br>M.Ed.<br>M.S.<br>M.S.C.J.<br>Ph.D.<br>M.S.<br>M.S.S.W.<br>M.B.A.<br>M.S.I.S.<br>Ph.D.<br>M.S.W.<br>Ed.D.<br>Ph.D.<br>Ph.D.                  | Lecturer<br>Lecturer<br>Lecturer<br>Lecturer<br>Clinical Assistant<br>Professor<br>Lecturer<br>Assistant Professor<br>of Practice<br>Lecturer<br>Assistant Professor<br>of Practice<br>Lecturer<br>Lecturer<br>Lecturer<br>Lecturer | Social Work<br>Family and Consumer Sciences<br>Family and Consumer Sciences<br>Agricultural Sciences<br>Criminal Justice and Criminology<br>Social Work<br>Family and Consumer Sciences<br>Social Work<br>Family and Consumer Sciences<br>Organization, Workforce, and<br>Leadership Studies<br>Organization, Workforce, and<br>Leadership Studies<br>Social Work<br>Organization, Workforce, and<br>Leadership Studies<br>Organization, Workforce, and<br>Leadership Studies<br>Organization, Workforce, and<br>Leadership Studies<br>Organization, Workforce, and<br>Leadership Studies<br>Organization, Workforce, and<br>Leadership Studies   | .40<br>.20<br>1.00<br>.40<br>1.00<br>1.00<br>1.00<br>1.00<br>1.00<br>1.00              | 8,000.00<br>10,000.00<br>5,000.00<br>53,560.02<br>6,612.00<br>66,756.42<br>9,000.00<br>51,505.04<br>67,998.87<br>3,500.00<br>65,362.12<br>54,631.26<br>8,000.00<br>4,000.00         | Fall 2021<br>Fall 2021<br>Fall 2021<br>2021-2022<br>Fall 2021<br>2021-2022<br>Fall 2021<br>2021-2022<br>Fall 2021<br>2021-2022<br>2021-2022<br>Fall 2021<br>Fall 2021<br>Fall 2021<br>Fall 2021 |

| R   | Summerhill, Laura                     | Ph.D.            | Lecturer                           | Social Work  | 1.00 | 55,721.04  | 2021-2022 |
|-----|---------------------------------------|------------------|------------------------------------|--|------|------------|-----------|
| R   | Takahashi, Iwao                       | Ph.D.            | Lecturer                           | Family and Consumer Sciences                             | .40  | 10,000.00  | Fall 2021 |
| R   | Thornton, Hannah                      | M.S.             | Clinical Assistant<br>Professor    | Family and Consumer Sciences                             | 1.00 | 66,631.27  | 2021-2022 |
| R   | Tillotson, Stephen                    | Ph.D.            | Lecturer                           | Criminal Justice and Criminology                         | 1.00 | 59,375.74  | 2021-2022 |
| R   | Titus, Amber N.                       | M.A.             | Senior Lecturer                    | Family and Consumer Sciences                             | 1.00 | 45,575.58  | 2021-2022 |
|     |                                       |                  |                                    |  | 1.00 |            |           |
| R   | Underhill, Barry A.                   | M.F.A.           | Lecturer                           | Family and Consumer Sciences                             |      | 48,217.90  | 2021-2022 |
| R   | Vasquez, Jennifer                     | M.S.W.           | Lecturer                           | Social Work  | 1.00 | 55,047.39  | 2021-2022 |
| R   | Velez, Lea R.                         | D.S.W.           | Clinical Lecturer                  | Social Work  | 1.00 | 55,009.01  | 2021-2022 |
| Ν   | Washington,<br>Rosalva                | D.S.W.           | Lecturer                           | Social Work  | 1.00 | 53,000.00  | 2021-2022 |
| R   | White, Jeremy W.                      | Ph.D.            | Lecturer                           | Organization, Workforce, and<br>Leadership Studies       | .20  | 4,000.00   | Fall 2021 |
| R   | Whitworth, Clifford                   | Ph.D.            | Lecturer                           | Organization, Workforce, and<br>Leadership Studies       | .20  | 4,000.00   | Fall 2021 |
| NI  | Wiley In Disbard                      | M.S.W.           | Looturor                           |  | 20   | 4 000 00   |           |
| N   | Wiley, Jr., Richard                   |                  | Lecturer                           | Social Work  | .20  | 4,000.00   | Fall 2021 |
| R   | Williams, Howard                      | Ph.D.            | Lecturer                           | Criminal Justice and Criminology                         | 1.00 | 53,057.95  | 2021-2022 |
| R   | Wolff, Colin D.                       | B.S.             | Assistant Professor<br>of Practice | Aerospace Studies  | 1.00 | 0.00       | 2021-2022 |
| Ν   | Wooten, Chelsey                       | M.A.             | Lecturer                           | Social Work  | .20  | 4,000.00   | Fall 2021 |
| R   | Youens, Christina                     | M.S.             | Lecturer                           | Family and Consumer Sciences                             | 1.00 | 24,163.92  | Fall 2021 |
|     | -                                     |                  |                                    |  |      |            |           |
| R   | Young, Amanda R.                      | M.A.             | Lecturer                           | Organization, Workforce, and                             | .20  | 3,500.00   | Fall 2021 |
|     |                                       |                  |                                    | Leadership Studies                                       |      |            |           |
| R   | Youngberg, Emily                      | M.S.W.           | Lecturer                           | Social Work  | 1.00 | 55,047.39  | 2021-2022 |
|     |                                       |                  |                                    |  |      |            |           |
| MCC | OY COLLEGE OF BU                      | USINESS AD       | MINISTRATION                       |  |      |            |           |
| R   | Angelow, David E.                     | M.B.A.           | Lecturer                           | Computer Information Systems and                         | 1.00 | 72,440.69  | 2021-2022 |
|     | -                                     |                  | Lecturer                           | Quantitative Methods                                     |      |            |           |
| N   | Behrmann, Rachel                      | M.S.             | Lecturer                           | Finance and Economics                                    | 1.00 | 81,000.00  | 2021-2022 |
| R   | Brown, Laurie D.                      | M.Acy.           | Lecturer                           | Accounting   | 1.00 | 68,718.88  | 2021-2022 |
| R   | Cameron, David B.                     | Ph.D.            | Lecturer                           | Management   | 1.00 | 91,111.86  | 2021-2022 |
| R   | Conn, Carolyn                         | Ph.D.            | Clinical Assistant                 | Accounting   | 1.00 | 137,778.80 | 2021-2022 |
|     |                                       |                  | Professor                          | -  |      |            |           |
| R   | De Santis,<br>Massimiliano            | Ph.D.            | Lecturer                           | Finance and Economics                                    | 1.00 | 82,400.01  | 2021-2022 |
| R   | Draman, Rexford                       | Ph.D.            | Lecturer                           | Management   | 1.00 | 87,638.30  | 2021-2022 |
| R   | Estilaei,                             | Ph.D.            | Lecturer                           | Finance and Economics                                    | 1.00 | 103,000.08 | 2021-2022 |
|     | Mohammad R.                           |                  |                                    |  |      | ,          |           |
| Р   |                                       |                  | Looturor                           | Einanaa and Eaanamiaa                                    | 1 00 | 00 500 04  | 2021 2022 |
| R   | Fidia Farah, Quazi                    | Ph.D.            | Lecturer                           | Finance and Economics                                    | 1.00 | 88,580.04  | 2021-2022 |
| R   | Frei, Seth S.                         | Ph.D.            | Lecturer                           | Management   | 1.00 | 84,666.06  | 2021-2022 |
| R   | Gunter, Matari J.                     | Ph.D.            | Lecturer                           | Management   | 1.00 | 83,743.51  | 2021-2022 |
| R   | Hale, Janet                           | J.D.             | Senior Lecturer                    | Finance and Economics                                    | 1.00 | 99,079.70  | 2021-2022 |
| R   | Hamman, Bradley                       | M.S.             | Lecturer                           | Computer Information Systems and                         | 1.00 | 78,706.56  | 2021-2022 |
|     | · · · · · · · · · · · · · · · · · · · |                  |                                    | Quantitative Methods                                     |      | ,          |           |
| R   | Hampshire,                            | M.S.             | Lecturer                           | Accounting   | 1.00 | 71,312.25  | 2021-2022 |
| -   | Alexandra Z.                          | N 4 A            | Lasturan                           | Managamant   | 1 00 | 77 040 00  | 0004 0000 |
| R   | Haynes, Jeffrey M.                    | M.A.             | Lecturer                           | Management   | 1.00 | 77,249.96  | 2021-2022 |
| R   | Jacks, Laura J. R.                    | J.D.             | Lecturer                           | Finance and Economics                                    | 1.00 | 54,2,5.05  | 2021-2022 |
| R   | Jetton, Kevin J.                      | M.B.A.           | Senior Lecturer                    | Computer Information Systems and<br>Quantitative Methods | 1.00 | 85,125.11  | 2021-2022 |
| R   | Jillapalli, Ravi K.                   | Ph.D.            | Lecturer                           | Marketing  | 1.00 | 100,499.59 | 2021-2022 |
|     | Kebodeaux, Charles                    |                  |                                    |  |      |            | 2021-2022 |
| R   | -                                     |                  | Clinical Assistant                 | Accounting   | 1.00 | 124,608.91 | 2021-2022 |
| R   | Keith<br>Keefe, James F.              | J.D.<br>M.B.A.   | Professor<br>Senior Lecturer       | Computer Information Systems and                         | 1.00 | 75,852.24  | 2021-2022 |
| R   | Kelley, Zachary M.                    | M.S.             | Lecturer                           | Quantitative Methods<br>Computer Information Systems and | 1.00 | 77,852.24  | 2021-2022 |
| R   | Krou, Jennifer L.                     | M.A.             | Senior Lecturer                    | Quantitative Methods<br>Computer Information Systems and | 1.00 | 72,100.02  | 2021-2022 |
| R   | Krylova, Lyudmyla                     | M.P.A.           | Lecturer                           | Quantitative Methods<br>Accounting                       | 1.00 | 72,011.67  | 2021-2022 |
| R   |                                       | M.F.A.<br>M.B.A. |                                    |  | 1.00 | 83,843.07  | 2021-2022 |
| Л   | Lyman, Kevin H.                       | WI.D.A.          | Lecturer                           | Management   | 1.00 | 03,043.07  | 2021-2022 |

| -   |                          |               |                                    |   | 4 00 | 404 405 70 | 0004 0000 |
|-----|--------------------------|---------------|------------------------------------|---|------|------------|-----------|
| R   | McWilliams,<br>Jerome A. | Ph.D.         | Clinical Assistant<br>Professor    | Accounting  | 1.00 | 131,425.70 | 2021-2022 |
| R   | Mehta, Mayur R.          | Ph.D.         | Professor                          | Computer Information Systems and                                  | .50  | 85,534.47  | 2021-2022 |
| Б   | Moffitt Kathloon A       | MAav          | Locturor                           | Quantitative Methods<br>Accounting                                | 1.00 | 74,064.24  | 2021-2022 |
| R   | Moffitt, Kathleen A.     | M.Acy.        | Lecturer                           | 0   |      |            |           |
| R   | Moore, Bobbie J.         | M.B.A.        | Lecturer                           | Management  | 1.00 | 87,549.95  | 2021-2022 |
| R   | Moore, Christina J.      | M.S.          | Lecturer                           | Management  | 1.00 | 84,349.95  | 2021-2022 |
| R   | Murdock, Kenneth         | M.B.A.        | Senior Lecturer                    | Marketing   | 1.00 | 70,726.48  | 2021-2022 |
| R   | Noll, Arthur W.          | M.B.A.        | Senior Lecturer                    | Marketing   | 1.00 | 72,954.62  | 2021-2022 |
| R   | Painter, Matthew         | M.B.A.        | Senior Lecturer                    | McCoy College of Business<br>Administration                       | 1.00 | 70,998.18  | 2021-2022 |
| R   | Ponder, Elizabeth        | M.S.          | Lecturer                           | Accounting  | 1.00 | 71,030.26  | 2021-2022 |
| R   | Proschko,                | J.D.          | Lecturer                           | Accounting  | 1.00 | 73,230.31  | 2021-2022 |
| Р   | Christopher R.           | MC            | Drofosoor of Drostion              | Accounting  | 1 00 | 100 000 51 | 2024 2022 |
| R   | Puffer, Thomas M.        | M.S.          | Professor of Practice              | Accounting  | 1.00 | 109,092.51 | 2021-2022 |
| R   | Quinn, Floyd F.          | Ph.D.         | Assistant Professor<br>of Practice | Management  | 1.00 | 102,320.22 | 2021-2022 |
| R   | Toles, Holland           | Ph.D.         | Senior Lecturer                    | Finance and Economics   | 1.00 | 115,032.35 | 2021-2022 |
| R   |                          |               | Senior Lecturer                    |   | 1.00 |            | 2021-2022 |
|     | West, Vicki L.           | M.B.A.        |                                    | Marketing   |      | 90,254.01  |           |
| R   | Wright, Robert L.        | M.S.T.        | Lecturer                           | Computer Information Systems and Quantitative Methods             | 1.00 | 73,441.20  | 2021-2022 |
| R   | Zihagh, Fereshteh        | Ph.D.         | Lecturer                           | Marketing   | 1.00 | 92,700.00  | 2021-2022 |
|     |                          |               |                                    |   |      | 0_,        |           |
| COL | LEGE OF EDUCATIO         | <b>N</b>      |                                    |   |      |            |           |
| R   | Ahrens, Jennifer         | Ph.D.         | Clinical Associate<br>Professor    | Health and Human Performance                                      | 1.00 | 69,828.40  | 2021-2022 |
| R   | Antonie, Zenarae         | M.S.P.E.      | Lecturer                           | Health and Human Performance                                      | .20  | 0.00       | Fall 2021 |
| R   | Armentrout, Debra        | M.Ed.         | Lecturer                           | Curriculum and Instruction  | .20  | 2,400.00   | Fall 2021 |
| R   | Balcer, Mary K.          | M.Ed.         | Lecturer                           | Curriculum and Instruction  | .20  | 2,400.00   | Fall 2021 |
| R   | Bazan, Orphalinda        | M.Ed.         | Lecturer                           | Curriculum and Instruction  | .20  | 3,600.00   | Fall 2021 |
| R   | Bender, Stacey H.        | M.Ed.         | Senior Lecturer                    | Health and Human Performance                                      | 1.00 | 45,065.45  | 2021-2022 |
| R   | Berglund, Rose M.        | M.Ed.         | Lecturer                           | Health and Human Performance                                      | .50  | 19,890.08  | 2021-2022 |
| R   | Black, Victoria G.       | M.Ed.         | Lecturer                           | Counseling, Leadership, Adult                                     | .20  | 4,000.00   | Fall 2021 |
|     |                          |               |                                    | Education, and School Psychology                                  |      | ·          |           |
| R   | Breeden, Michele         | M.Ed.         | Senior Lecturer                    | Curriculum and Instruction  | 1.00 | 48,110.74  | 2021-2022 |
| N   | Bricker, Hannah          | M.Ed.         | Lecturer                           | Curriculum and Instruction  | .40  | 7,000.00   | Fall 2021 |
| R   | Brooks, Jodi M.          | M.Ed.         | Senior Lecturer                    | Curriculum and Instruction  | 1.00 | 48,457.25  | 2021-2022 |
| R   | Brown, Scott M.          | Ph.D.         | Lecturer                           | Counseling, Leadership, Adult                                     | .20  | 4,000.00   | Fall 2021 |
| -   | Durles lession           | MODIO         | 1 4                                | Education, and School Psychology                                  | 00   | 2 500 00   | E-11 0004 |
| R   | Burke, Jessica           | M.S.R.L.S.    | Lecturer                           | Health and Human Performance                                      | .20  | 3,500.00   | Fall 2021 |
| R   | Burns, Marla E.          | M.A.          | Lecturer                           | Health and Human Performance                                      | .20  | 1,750.00   | Fall 2021 |
| R   | Cade, Barbara            | Ed.D.         | Lecturer                           | Curriculum and Instruction  | .20  | 1,800.00   | Fall 2021 |
| R   | Calzada, Lucio           | Ed.D.         | Lecturer                           | Counseling, Leadership, Adult<br>Education, and School Psychology | .20  | 4,000.00   | Fall 2021 |
| N   | Carpenter, Blaine        | Ph.D.         | Lecturer                           | Counseling, Leadership, Adult<br>Education, and School Psychology | .40  | 8,000.00   | Fall 2021 |
| R   | Carter, Teri L.          | M.Ed.         | Lecturer                           | Health and Human Performance                                      | 1.00 | 41,178.91  | 2021-2022 |
| R   | Castillo, Alice V.       | M.A.          | Lecturer                           | Curriculum and Instruction  | .20  | 3,600.00   | Fall 2021 |
| R   | Cearly-Key, Terri        | M.Ed.         | Lecturer                           | Curriculum and Instruction  | .40  | 6,000.00   | Fall 2021 |
| R   | Chambers, Alexis         | M.S.          | Lecturer                           | Health and Human Performance                                      | 1.00 | 37,948.87  | 2021-2022 |
| R   | Chiles, Tracy K.         | Ph. D.        | Senior Lecturer                    | Counseling, Leadership, Adult<br>Education, and School Psychology | 1.00 | 57,350.43  | 2021-2022 |
| R   | Conner, Kathi            | B.A.          | Lecturer                           | Health and Human Performance                                      | .20  | 2,250.00   | Fall 2021 |
| R   | Crook, Dena M.           | Ed.D.         | Senior Lecturer                    | Curriculum and Instruction  | 1.00 | 50,834.73  | 2021-2022 |
| R   | Davenport, Katy          | M.Ed.         | Senior Lecturer                    | Curriculum and Instruction  | 1.00 | 57,063.33  | 2021-2022 |
| R   | Davis, Laura L.          | M.Ed.         | Senior Lecturer                    | Curriculum and Instruction  | 1.00 | 49,524.69  | 2021-2022 |
| N   | DeCraene, William        | M.S.          | Lecturer                           | Health and Human Performance                                      | .20  | 3,500.00   | Fall 2021 |
| R   | Demere, Stacey           | M.S.<br>M.Ed. | Lecturer                           | Curriculum and Instruction  | .20  | 3,600.00   | Fall 2021 |
| R   | Downey, Darcy L.         | Ed.D.         | Clinical Assistant                 | Health and Human Performance                                      | 1.00 | 69,826.27  | 2021-2022 |
| IX  | Downey, Daicy L.         |               | Professor                          |   | 1.00 | 00,020.27  | 2021-2022 |
| R   | Duchaine, Ellen L.       | Ph.D.         | Senior Lecturer                    | Curriculum and Instruction  | 1.00 | 52,119.92  | 2021-2022 |
| R   | Duhon, Laura L.          | Ed. D.        | Senior Lecturer                    | Curriculum and Instruction  | 1.00 | 53,030.51  | 2021-2022 |
|     |                          |               |                                    |   |      |            |           |

| R   | Dussler III, Marcus | Ph.D.           | Lecturer           | Curriculum and Instruction       | .20  | 3,500.00    | Fall 2021      |
|-----|---------------------|-----------------|--------------------|----------------------------------|------|-------------|----------------|
| Ν   | Edgel, Patricia A.  | M.A.            | Lecturer           | Curriculum and Instruction       | .40  | 7,000.00    | Fall 2021      |
| R   | Esmiol, Amy L.M.    | M.S.R.L.S.      | Lecturer           | Health and Human Performance     | 1.00 | 37,080.00   | 2021-2022      |
| R   | Everman, Daphne     | Ph.D.           | Lecturer           | Curriculum and Instruction       | 1.00 | 46,771.69   | 2021-2022      |
| R   | Faires, Carey W.    | B.S.Ed.         | Lecturer           | Health and Human Performance     | .625 | 11,250.00   | Fall 2021      |
| R   | Farrell, Caitlyn A. | M.S.            | Lecturer           | Health and Human Performance     | .75  | 27,810.00   | 2021-2022      |
| R   | Fisher, Diane C.    | Ed.D.           |                    |                                  | .20  | 4,000.00    | Fall 2021      |
| К   | FISHER, DIANE C.    | Eu.D.           | Lecturer           | Counseling, Leadership, Adult    | .20  | 4,000.00    | Fall 2021      |
| • • |                     |                 |                    | Education, and School Psychology |      | ~ = ~ ~ ~ ~ | <b>F H 000</b> |
| Ν   | Fitzpatrick, Dana   | Ph.D.           | Lecturer           | Curriculum and Instruction       | .20  | 3,500.00    | Fall 2021      |
| R   | Fletcher, Erika S.  | M.Ed.           | Lecturer           | Curriculum and Instruction       | .40  | 5,400.00    | Fall 2021      |
| R   | Flores, Selina E.   | B.S.Ed.         | Lecturer           | Health and Human Performance     | .20  | 0.00        | Fall 2021      |
| R   | Foster, Laura K.    | Ph.D.           | Lecturer           | Counseling, Leadership, Adult    | .40  | 8,000.00    | Fall 2021      |
|     |                     |                 |                    | Education, and School Psychology |      |             |                |
| R   | Fugate,             | Ph.D.           | Lecturer           | Curriculum and Instruction       | .40  | 7,100.00    | Fall 2021      |
|     | Margarette K.       |                 |                    |                                  |      | .,          |                |
| Ν   | Gomez, Belinda      | Ed.D.           | Lecturer           | Curriculum and Instruction       | .20  | 3,500.00    | Fall 2021      |
| R   | Goodwin, Patsy      | M.S.            | Lecturer           | Curriculum and Instruction       | .20  | 2,400.00    | Fall 2021      |
|     |                     |                 |                    |                                  |      |             |                |
| R   | Grimaldo, Leticia   | Ph.D.           | Lecturer           | Counseling, Leadership, Adult    | .40  | 8,000.00    | Fall 2021      |
| _   |                     |                 |                    | Education, and School Psychology |      |             |                |
| R   | Habermacher,        | M.Ed.           | Lecturer           | Curriculum and Instruction       | .20  | 3,000.00    | Fall 2021      |
|     | Sha-Lyn             |                 |                    |                                  |      |             |                |
| R   | Hall, Dorothy L.    | Ph.D.           | Lecturer           | Counseling, Leadership, Adult    | .20  | 4,000.00    | Fall 2021      |
|     |                     |                 |                    | Education, and School Psychology |      |             |                |
| R   | Hall, Susan P.      | Ph.D.           | Clinical Assistant | Counseling, Leadership, Adult    | 1.00 | 69,798.83   | 2021-2022      |
|     | ,                   |                 | Professor          | Education, and School Psychology |      | ,           |                |
| R   | Hallman, Victoria   | M.A.            | Lecturer           | Health and Human Performance     | .50  | 18,042.29   | 2021-2022      |
| R   |                     | Ed.D.           | Senior Lecturer    |                                  | .50  | 34,708.73   | 2021-2022      |
| К   | Harris, Bergeron    | Eu.D.           | Senior Lecturer    | Counseling, Leadership, Adult    | .50  | 34,700.73   | 2021-2022      |
| _   |                     |                 |                    | Education, and School Psychology |      |             | <b>F H 000</b> |
| R   | Hastings,           | Ph.D.           | Lecturer           | Counseling, Leadership, Adult    | .20  | 4,000.00    | Fall 2021      |
|     | Candace K.          |                 |                    | Education, and School Psychology |      |             |                |
| R   | Hawes, Cathy J.     | M.A.            | Lecturer           | Health and Human Performances    | .20  | 4,100.00    | Fall 2021      |
| R   | Haynes, Megan B.    | Ph.D.           | Senior Lecturer    | Health and Human Performance     | 1.00 | 49,551.57   | 2021-2022      |
| R   | Heath, Sandra E.    | M.Ed.           | Lecturer           | Health and Human Performance     | .20  | 4,000.00    | Fall 2021      |
| R   | Heffner, Carla J.   | Ph.D.           | Senior Lecturer    | Health and Human Performance     | 1.00 | 47,983.74   | 2021-2022      |
| R   | Hemenway,           | M.S.            | Lecturer           | Curriculum and Instruction       | 1.00 | 48,110.74   | 2021-2022      |
|     | Rebecca L.          |                 | Lootaloi           |                                  | 1.00 | 10,110.11   | 20212022       |
| R   | Hendrix, April N.   | Ph.D.           | Lecturer           | Counseling, Leadership, Adult    | .20  | 4,000.00    | Fall 2021      |
| IX. | nenunz, April N.    | т п. <b>D</b> . | Lecturer           |                                  | .20  | 4,000.00    | 1 411 2021     |
| -   |                     |                 | L a atuma a        | Education, and School Psychology | 00   | 4 000 00    |                |
| R   | Hill, Gregory T.    | Ph.D.           | Lecturer           | Counseling, Leadership, Adult    | .20  | 4,000.00    | Fall 2021      |
| _   |                     |                 | <b>.</b>           | Education, and School Psychology |      |             |                |
| R   | Holschuh,           | Ph.D.           | Senior Lecturer    | Curriculum and Instruction       | 1.00 | 67,950.02   | 2021-2022      |
|     | Douglas R.          |                 |                    |                                  |      |             |                |
| R   | Howell, Michael     | B.G.S.          | Lecturer           | Health and Human Performance     | .20  | 0.00        | Fall 2021      |
| R   | Huiet, Sean M.      | B.S.Ed.         | Lecturer           | Health and Human Performances    | .20  | 0.00        | Fall 2021      |
| R   | Humphrey,           | Ph.D.           | Lecturer           | Counseling, Leadership, Adult    | .20  | 4,000.00    | Fall 2021      |
|     | Whitney L.          |                 |                    | Education, and School Psychology |      | ,           |                |
| R   | Hutchison, Karen    | M.Ed.           | Lecturer           | Curriculum and Instruction       | .20  | 600.00      | Fall 2021      |
| N   | Illescas Glascock,  | Ph.D.           | Lecturer           | Curriculum and Instruction       | 1.00 | 50,500.00   | 2021-2022      |
| IN  |                     | FII.D.          | Lecturer           |                                  | 1.00 | 50,500.00   | 2021-2022      |
| -   | Maria L.            |                 | L a atuma a        | Occurrentian Lendership Adult    | 00   | 4 000 00    |                |
| R   | Ingwersen, Peter    | Ph.D.           | Lecturer           | Counseling, Leadership, Adult    | .20  | 4,000.00    | Fall 2021      |
| _   |                     |                 |                    | Education, and School Psychology |      |             |                |
| R   | Jacob, Cynthia C.   | M.Ed.           | Lecturer           | Curriculum and Instruction       | .40  | 5,400.00    | Fall 2021      |
| R   | Jansky, Katrina M.  | M.Ed.           | Senior Lecturer    | Curriculum and Instruction       | 1.00 | 47,626.47   | 2021-2022      |
| R   | Johnson, John K.    | M.S.            | Lecturer           | Health and Human Performance     | .20  | 3,000.00    | Fall 2021      |
| R   | Jones, Elaine B.    | M.Ed.           | Lecturer           | Curriculum and Instruction       | .20  | 3,600.00    | Fall 2021      |
| R   | Kim, Amber G.       | M.Ed.           | Lecturer           | Curriculum and Instruction       | .40  | 7,000.00    | Fall 2021      |
| R   | King, Jeffry T.     | Ph.D.           | Senior Lecturer    | Curriculum and Instruction       | 1.00 | 49,179.94   | 2021-2022      |
| R   | Koury, Cheryl L.    | M.Ed.           | Lecturer           | Curriculum and Instruction       | .20  | 3,000.00    | Fall 2021      |
| R   | Kuhn, Michelle T.   | Ph.D.           | Lecturer           | Curriculum and Instruction       | .20  | 4,000.00    | Fall 2021      |
| R   | Langerock, Nancy    | Ph.D.           | Senior Lecturer    | Curriculum and Instruction       | 1.00 | 50,318.48   | 2021-2022      |
|     |                     |                 |                    |                                  | .20  |             |                |
| R   | Lee, Allyson A.     | M.Ed.           | Lecturer           | Curriculum and Instruction       |      | 4,000.00    | Fall 2021      |
| R   | Leonard, Marty W.   | M.Ed.           | Senior Lecturer    | Health and Human Performance     | 1.00 | 46,231.71   | 2021-2022      |
|     |                     |                 |                    |                                  |      |             |                |

| R  | Lord, Michal A.       | Ph.D.      | Lecturer           | Health and Human Performance     | .20  | 4,000.00        | Fall 2021       |
|----|-----------------------|------------|--------------------|----------------------------------|------|-----------------|-----------------|
| R  | Loya, Blanca T.       | M.A.       | Senior Lecturer    | Curriculum and Instruction       | 1.00 | 46,493.31       | 2021-2022       |
| R  | Lunkin, Karen L.      | Ph.D.      | Lecturer           | Counseling, Leadership, Adult    | .40  | 8,000.00        | Fall 2021       |
|    |                       |            |                    | Education, and School Psychology |      |                 |                 |
| R  | Masterson, Lynn       | Ph.D.      | Lecturer           | Curriculum and Instruction       | .40  | 7,500.00        | Fall 2021       |
| R  | McClelland,           | M.Ed.      | Lecturer           | Curriculum and Instruction       | .20  | 3,500.00        | Fall 2021       |
|    | Amanda M.             |            |                    |                                  |      | -,              |                 |
| R  | Mcclendon,            | Ph.D.      | Lecturer           | Health and Human Performance     | .20  | 3,500.00        | Fall 2021       |
| 1  | Megan E.              | TH.D.      | Lecturer           | ricalar and riaman'r chormanec   | .20  | 0,000.00        | 1 011 202 1     |
| R  | McClune, Lindsay      | M.P.H.     | Lecturer           | Health and Human Performance     | 1.00 | 37,852.37       | 2021-2022       |
| R  | McDonald,             | Ph.D.      | Clinical Associate | Health and Human Performance     | 1.00 |                 | 2021-2022       |
| ĸ  | ,                     | PII.D.     |                    | Realth and Ruman Performance     | 1.00 | 77,375.48       | 2021-2022       |
| _  | Jacquelyn             |            | Professor          |                                  |      |                 | <b>F H</b> 0004 |
| R  | McGrew, Chaitra       | Ph.D.      | Lecturer           | Curriculum and Instruction       | .20  | 3,500.00        | Fall 2021       |
| R  | McMillen-Hudak,       | M.S.       | Lecturer           | Curriculum and Instruction       | .40  | 5,400.00        | Fall 2021       |
|    | Nancy A.              |            |                    |                                  |      |                 |                 |
| R  | Mencke, Paul D.       | Ph.D.      | Senior Lecturer    | Curriculum and Instruction       | 1.00 | 51,345.04       | 2021-2022       |
| R  | Meritt, Julia M.      | M.Ed.      | Senior Lecturer    | Curriculum and Instruction       | 1.00 | 49,590.88       | 2021-2022       |
| R  | Milk, Christopher     | Ph.D.      | Lecturer           | Curriculum and Instruction       | 1.00 | 48,137.34       | 2021-2022       |
| R  | Moede, Kurt E.        | M.M.       | Lecturer           | Curriculum and Instruction       | .50  | 25,234.97       | 2021-2022       |
| R  | Monforton,            | D.P.H.     | Lecturer           | Health and Human Performance     | .20  | 3,500.00        | Fall 2021       |
|    | Celeste A.            |            |                    |                                  |      | -,              |                 |
| R  | Murillo-Sutterby,     | Ph.D.      | Lecturer           | Curriculum and Instruction       | 1.00 | 50,551.81       | 2021-2022       |
|    | Sandra                | 111.0.     | Lootaron           | Sumoulant and motification       | 1.00 | 00,001.01       |                 |
| R  | Murphy, Caitlin B.    | M.Ed.      | Lecturer           | Curriculum and Instruction       | .20  | 4,000.00        | Fall 2021       |
| R  |                       |            |                    | Counseling, Leadership, Adult    |      | ,               |                 |
| ĸ  | Mutscher, Travis      | Ph.D.      | Lecturer           |                                  | .20  | 4,000.00        | Fall 2021       |
| _  |                       |            |                    | Education, and School Psychology |      | ~~ ~~ ~ ~ ~ ~ ~ |                 |
| R  | Newhouse-Bailey,      | M.Ed.      | Lecturer           | Health and Human Performance     | 1.00 | 38,620.95       | 2021-2022       |
|    | Megan E.              |            |                    |                                  |      |                 |                 |
| R  | Nelson, Angela M.     | Ed.D.      | Lecturer           | Curriculum and Instruction       | .20  | 3,000.00        | Fall 2021       |
| R  | Newman, Tara A.       | Ed.D.      | Senior Lecturer    | Curriculum and Instruction       | 1.00 | 52,927.15       | 2021-2022       |
| R  | O'Rourke, Patricia    | M.Ed.      | Lecturer           | Curriculum and Instruction       | .20  | 4,200.00        | Fall 2021       |
| R  | Oestreich, Jo B.      | Ph.D.      | Senior Lecturer    | Curriculum and Instruction       | 1.00 | 51,670.98       | 2021-2022       |
| N  | Onwujuba,             | Ph.D.      | Lecturer           | Curriculum and Instruction       | .20  | 3,500.00        | Fall 2021       |
| IN | Chinweokwn            | TH.D.      | Lecturer           |                                  | .20  | 5,500.00        | 1 411 202 1     |
| D  |                       | Ed.D.      | Professor Emeritus | Health and Human Performance     | .25  | 27,595.77       | 2021-2022       |
| R  | Pankey, Robert B.     |            |                    |                                  |      |                 |                 |
| R  | Patek, Kyle T.        | M.S.       | Senior Lecturer    | Health and Human Performance     | 1.00 | 45,292.66       | 2021-2022       |
| R  | Pavia-Martinez,       | Ph.D.      | Lecturer           | Counseling, Leadership, Adult    | .20  | 4,000.00        | Fall 2021       |
|    | Mary H.               |            |                    | Education, and School Psychology |      |                 |                 |
| R  | Perry, Jessica K.     | M.S.R.L.S. | Lecturer           | Health and Human Performance     | 1.00 | 41,200.05       | 2021-2022       |
| R  | Peterson, Katie E.    | Ph.D.      | Lecturer           | Curriculum and Instruction       | 1.00 | 52,927.15       | 2021-2022       |
| Ν  | Pharr, Sharrah K.     | Ph.D.      | Lecturer           | Counseling, Leadership, Adult    | .40  | 8,000.00        | Fall 2021       |
|    | ,                     |            |                    | Education, and School Psychology |      | ,               |                 |
| R  | Phinney, Andrew       | M.Ed.      | Lecturer           | Curriculum and Instruction       | .20  | 3,500.00        | Fall 2021       |
| R  | Pierce, Carolyn       | M.Ed.      | Lecturer           | Curriculum and Instruction       | .20  | 2,400.00        | Fall 2021       |
| R  | Plunkett, Tory A.     | B.B.A.     | Lecturer           | Health and Human Performance     | .20  | 0.00            | Fall 2021       |
|    |                       |            |                    |                                  |      |                 |                 |
| R  | Pool, Kimbroly A.     | Ed.D.      | Lecturer           | Curriculum and Instruction       | .40  | 6,600.00        | Fall 2021       |
| R  | Porterfield,          | Ph.D.      | Senior Lecturer    | Curriculum and Instruction       | 1.00 | 49,694.43       | 2021-2022       |
| _  | Jennifer A.           |            |                    |                                  |      |                 |                 |
| R  | Potter, Denise D.     | M.Ed.      | Lecturer           | Curriculum and Instruction       | .20  | 3,000.00        | Fall 2021       |
| Ν  | Prestage, Brenda      | M.A.       | Lecturer           | Curriculum and Instruction       | .20  | 1,800.00        | Fall 2021       |
| R  | Ramirez, Lucila       | Ph.D.      | Senior Lecturer    | Counseling, Leadership, Adult    | 1.00 | 61,125.08       | 2021-2022       |
|    |                       |            |                    | Education, and School Psychology |      |                 |                 |
| R  | Read, Michelle F.     | Ph.D.      | Lecturer           | Curriculum and Instruction       | .20  | 3,500.00        | Fall 2021       |
| R  | Reardon, Robert       | Ph.D.      | Lecturer           | Counseling, Leadership, Adult    | .20  | 4,000.00        | Fall 2021       |
|    |                       |            |                    | Education, and School Psychology |      | .,              |                 |
| R  | Riley, Jr., Philip M. | M.Ed.      | Lecturer           | Curriculum and Instruction       | .40  | 5,400.00        | Fall 2021       |
|    |                       | Ph.D.      |                    |                                  |      |                 |                 |
| R  | Robarts, Dawn M.      |            | Senior Lecturer    | Health and Human Performance     | 1.00 | 61,853.98       | 2021-2022       |
| R  | Robinson, Jessica     | M.L.I.S.   | Lecturer           | Curriculum and Instruction       | 1.00 | 50,469.95       | 2021-2022       |
| R  | Saladino,             | M.Ed.      | Lecturer           | Curriculum and Instruction       | .20  | 3,000.00        | Fall 2021       |
| _  | Rebecca F. K.         |            |                    |                                  |      | 0.000.00        | E               |
| R  | Schlosz, David J.     | Ph.D.      | Lecturer           | Counseling, Leadership, Adult    | .40  | 8,000.00        | Fall 2021       |
|    |                       |            |                    | Education, and School Psychology |      |                 |                 |
|    |                       |            |                    |                                  |      |                 |                 |

| R | Serrano Ramos,<br>Arlene F.  | Ph.D.    | Lecturer                           | Counseling, Leadership, Adult<br>Education, and School Psychology | .20  | 4,000.00  | Fall 2021 |
|---|------------------------------|----------|------------------------------------|---|------|-----------|-----------|
| R | Simmons, David               | Ed.D.    | Lecturer                           | Counseling, Leadership, Adult<br>Education, and School Psychology | .20  | 4,000.00  | Fall 2021 |
| Ν | Snider, Teresa S.            | M.S.     | Lecturer                           | Curriculum and Instruction  | .20  | 2.400.00  | Fall 2021 |
| R | Solis, Kelsey N.             | M.Ed.    | Lecturer                           | Health and Human Performance                                      | .20  | 0.00      | Fall 2021 |
|   |                              |          |                                    |   |      |           |           |
| R | Spear, Elizabeth             | M.Ed.    | Lecturer                           | Curriculum and Instruction  | .20  | 4,200.00  | Fall 2021 |
| R | Spencer, Jeanne              | Ed.D.    | Lecturer                           | Counseling, Leadership, Adult<br>Education, and School Psychology | .20  | 4,000.00  | Fall 2021 |
| R | Steen, Heather D.            | M.Ed.    | Lecturer                           | Curriculum and Instruction  | .20  | 2,400.00  | Fall 2021 |
| R | Stephens, Jocelyn            | B.A.     | Lecturer                           | Health and Human Performance                                      | .20  | 0.00      | Fall 2021 |
| R | Stroud, Laura Lee            | M.Ed.    | Lecturer                           | Curriculum and Instruction  | 1.00 | 52,387.27 | 2021-2022 |
| R | Summer, Marlyse              | M.Ed.    | Lecturer                           | Curriculum and Instruction  | .40  | 7,000.00  | Fall 2021 |
| R | Swearingen,<br>Carolyn C.    | M.Ed.    | Senior Lecturer                    | Health and Human Performance                                      | 1.00 | 49,553.89 | 2021-2022 |
| R | Thomas, Krista A.            | MSDIS    | Senior Lecturer                    | Health and Human Performance                                      | 1.00 | 52,886.83 | 2021-2022 |
|   |                              |          |                                    |   |      |           |           |
| R | Trout, Steven L.             | B.G.S.   | Lecturer                           | Health and Human Performance                                      | .20  | 0.00      | Fall 2021 |
| R | Valdez-Gainer,<br>Nancy      | M.Ed.    | Lecturer                           | Curriculum and Instruction  | 1.00 | 50,469.95 | 2021-2022 |
| N | Vanderlind,<br>Lauren R.     | Ph.D.    | Lecturer                           | Curriculum and Instruction  | .40  | 7,000.00  | Fall 2021 |
| R | Vesseliza, Jr.,<br>Robert R. | M.A.     | Lecturer                           | Health and Human Performance                                      | .20  | 0.00      | Fall 2021 |
| R | Villers, Lance C.            | Ph.D.    | Lecturer                           | Counseling, Leadership, Adult<br>Education, and School Psychology | .20  | 4,000.00  | Fall 2021 |
| R | Webb, Britney K.             | M.Ed.    | Senior Lecturer                    | Health and Human Performance                                      | 1.00 | 55,635.94 | 2021-2022 |
|   |                              |          |                                    |   |      | ,         |           |
| R | Weese, Jessica               | M.S.     | Lecturer                           | Health and Human Performance                                      | .20  | 3,000.00  | Fall 2021 |
| R | Werner, Patricia             | M.Ed.    | Lecturer                           | Health and Human Performance                                      | .20  | 3,500.00  | Fall 2021 |
| R | Williams, Deidre             | Ed.D.    | Lecturer                           | Curriculum and Instruction  | 1.00 | 46,350.00 | 2021-2022 |
| N | Willmann,<br>Amanda E.       | Ph.D.    | Lecturer                           | Curriculum and Instruction  | .40  | 7,000.00  | Fall 2021 |
| R | Woolery, Jason S.            | M.A.     | Senior Lecturer                    | Curriculum and Instruction  | 1.00 | 44,015.81 | 2021-2022 |
| R | Woodard, Richelle            | B.S.Ed.  | Lecturer                           | Health and Human Performance                                      | .20  | 0.00      | Fall 2021 |
| R | Young, Diana D.              | M.Ed.    | Lecturer                           | Curriculum and Instruction  | .20  | 2,400.00  | Fall 2021 |
|   | LEGE OF FINE ARTS            |          |                                    |   | .20  | 2,100.00  |           |
| - |                              |          |                                    | Musia   | 4 00 | 47.074.00 | 0004 0000 |
| R | Aamot, Craig A.              | M.M.     | Senior Lecturer                    | Music   | 1.00 | 47,071.02 | 2021-2022 |
| R | Andelkovic,<br>Jovana        | M.A.     | Lecturer                           | Communication Studies   | 1.00 | 20,000.03 | Fall 2021 |
| R | Bajackson, Robert            | M.A.     | Senior Lecturer                    | Journalism and Mass<br>Communication                              | 1.00 | 63,210.92 | 2021-2022 |
| R | Bannon, Susannah             | M.A.     | Lecturer                           | Communication Studies   | 1.00 | 48,925.02 | 2021-2022 |
| R | Bartz, Ezra J.               | D.M.A.   | Senior Lecturer                    | Music   | 1.00 | 48,553.01 | 2021-2022 |
| R | Bertling, Teresa S.          | M.A.     | Senior Lecturer                    | Journalism and Mass<br>Communication                              | 1.00 | 53,045.07 | 2021-2022 |
| R | Blackman, Natalie            | M.F.A.   | Lecturer                           | Theatre and Dance   | 1.00 | 44,557.83 | 2021-2022 |
|   |                              |          |                                    | Journalism and Mass   |      |           |           |
| R | Blasingame, Dale             | M.A.     | Assistant Professor<br>of Practice | Communication   | 1.00 | 62,294.40 | 2021-2022 |
| R | Bolin, Gregory B.            | D.M.A.   | Assistant Professor<br>of Practice | Theatre and Dance   | 1.00 | 58,195.02 | 2021-2022 |
| R | Bowers IV, Harry             | M.S.I.S. | Senior Lecturer                    | Journalism and Mass<br>Communication                              | 1.00 | 61,873.44 | 2021-2022 |
| R | Breining, Linda N.           | B.A.     | Lecturer                           | Theatre and Dance   | 1.00 | 45,320.01 | 2021-2022 |
| R | Brenek, Jr., Dennis          | M.F.A.   | Lecturer                           | Journalism and Mass   | 1.00 | 51,500.04 | 2021-2022 |
| П | Dienek, Ji., Dennis          | IVI.F.A. | Lecturer                           |   | 1.00 | 51,500.04 | 2021-2022 |
| R | Buck Tjarks,                 | M.F.A.   | Lecturer                           | Communication<br>Art and Design                                   | .75  | 16,875.50 | Fall 2021 |
| _ | Mikaela M.                   |          |                                    |   | _ =  |           |           |
| R | Buckley, Elizabeth           | B.F.A.   | Lecturer                           | Theatre and Dance   | .75  | 37,033.65 | 2021-2022 |
| R | Burns, Michael E.            | Ph.D.    | Senior Lecturer                    | Communication Studies   | 1.00 | 62,123.18 | 2021-2022 |
| R | Burns, Trad A.               | B.F.A.   | Lecturer                           | Theatre and Dance   | 1.00 | 58,710.06 | 2021-2022 |
| R | Busa, Susan B.               | M.F.A.   | Lecturer                           | Theatre and Dance   | 1.00 | 48,409.97 | 2021-2022 |
|   |                              |          |                                    |   |      |           |           |

| R   | Buschhorn,          | M.A.         | Associate Professor   | Journalism and Mass     | 1.00  | 72,074.17                               | 2021-2022  |
|-----|---------------------|--------------|-----------------------|-------------------------|-------|---|------------|
|     | Jennifer L.         |              | of Practice           | Communication           |       |   |            |
| Ν   | Byrne, Kevin J.     | Ph.D.        | Lecturer              | Theatre and Dance       | 1.00  | 55,000.00                               | 2021-2022  |
| R   | Canales, James      | M.F.A.       | Lecturer              | Art and Design          | 1.00  | 47,146.38                               | 2021-2022  |
| R   | Cannon, Robert V.   | D.M.A.       | Lecturer              | Music                   | .558  | 26,397.80                               | 2021-2022  |
| Ν   | Catchpole, David    | M.M.         | Lecturer              | Music                   | .75   | 33,750.00                               | 2021-2022  |
| R   | Chiecchi, Eraldo    | B.A.T.       | Associate Professor   | Journalism and Mass     | 1.00  | 70,100.00                               | 2021-2022  |
|     |                     |              | of Practice           | Communication           |       |   |            |
| R   | Chilton, Casey F.   | M.A.         | Senior Lecturer       | Communication Studies   | 1.00  | 57,335.13                               | 2021-2022  |
| R   | Collazo, Hannah     | M.A.         | Lecturer              | Communication Studies   | 1.00  | 20,000.03                               | Fall 2021  |
| R   | Cooper, Austin C.   | M.A.         | Lecturer              | Communication Studies   | 1.00  | 20,000.03                               | Fall 2021  |
| R   | Corey-Ekin,         | M.F.A.       | Lecturer              | Theatre and Dance       | .70   | 33,000.00                               | Fall 2021  |
| П   |                     | WI.F.A.      | Lecturer              | meatre and Dance        | .70   | 33,000.00                               | Fail 2021  |
| Б   | Bethany L.          |              | L o otunov            | Music                   | 4075  | 20 500 07                               | 0004 0000  |
| R   | Corley, Alton       | Ph.D.        | Lecturer              | Music                   | .4275 | 20,599.97                               | 2021-2022  |
| R   | Cruz, Mark A.       | M.M.         | Senior Lecturer       | Music                   | .755  | 38,514.99                               | 2021-2022  |
| R   | Dahlenburg,         | M.F.A.       | Lecturer              | Theatre and Dance       | 1.00  | 46,503.51                               | 2021-2022  |
|     | Michelle H.         |              |                       |                         |       |   |            |
| R   | Delbello, Thomas    | M.F.A.       | Lecturer              | Theatre and Dance       | 1.00  | 48,535.68                               | 2021-2022  |
| R   | DesChamps-          | M.F.A.       | Senior Lecturer       | Art and Design          | 1.00  | 54,206.60                               | 2021-2022  |
|     | Benke, Nicole       |              |                       |                         |       |   |            |
| R   | Dickens, Michelle   | M.A.         | Lecturer              | Journalism and Mass     | 1.00  | 51,500.04                               | 2021-2022  |
|     |                     |              |                       | Communication           |       |   |            |
| R   | Eaton, Rebecca      | Ph.D.        | Senior Lecturer       | Music                   | .75   | 38,263.30                               | 2021-2022  |
| R   | Edwin, Maya N.L.    | M.A.         | Lecturer              | Communication Studies   | 1.00  | 20,000.03                               | Fall 2021  |
| R   | Elliott, Barbara B. | M.M.         | Lecturer              | Music                   | 1.00  | 41,442.09                               | 2021-2022  |
| N   | Fairman, Lesley     | B.F.A.       | Senior Lecturer       | Theatre and Dance       | 1.00  | 60,000.00                               | 2021-2022  |
| R   | Faseler, Shannon    | M.F.A.       | Lecturer              | Art and Design          | 1.00  | 47,246.13                               | 2021-2022  |
| R   | Finister, Tanisha   | M.A.         | Lecturer              | Communication Studies   | 1.00  | 20,000.03                               | Fall 2021  |
| R   |                     | M.A.         | Professor of Practice | Journalism and Mass     | 1.00  | 20,000.03<br>84,827.91                  | 2021-2022  |
| К   | Fox, Kymberly J.    | IVI.A.       | FIDIESSOI DI FIACLICE |                         | 1.00  | 04,027.91                               | 2021-2022  |
| -   | Faul Oanah D        |              | 1 4                   | Communication           | 75    | 40.075.00                               |            |
| R   | Fox, Sarah R.       | M.F.A.       | Lecturer              | Art and Design          | .75   | 16,875.00                               | Fall 2021  |
| R   | Francis, Anthony    | M.F.A.       | Lecturer              | Art and Design          | .75   | 36,290.93                               | 2021-2022  |
| R   | Fraser, Leslee R.   | M.F.A.       | Lecturer              | Art and Design          | .50   | 22,705.38                               | 2021-2022  |
| R   | Galvan, Misti R.    | M.F.A.       | Lecturer              | Theatre and Dance       | .50   | 24,689.16                               | 2021-2022  |
| R   | Garza, Jr., Jose    | Ph.D.        | Senior Lecturer       | Music                   | 1.00  | 48,485.25                               | 2021-2022  |
| R   | Gates, Kevin T.     | M.A.         | Lecturer              | Theatre and Dance       | 1.00  | 49,637.38                               | 2021-2022  |
| R   | Gaultney, Ira B.    | M.A.I.S.     | Lecturer              | Journalism and Mass     | 1.00  | 38,625.03                               | 2021-2022  |
|     | <b>3</b> /          |              |                       | Communication           |       | ,                                       |            |
| R   | Gomez, Rita R.      | M.A.         | Lecturer              | Communication Studies   | 1.00  | 20,000.03                               | Fall 2021  |
| R   | Gonzalez,           | M.F.A.       | Lecturer              | Theatre and Dance       | .75   | 17,680.00                               | Fall 2021  |
|     | Brandon I.          | 101.11 .7 4. | Ecolulion             |                         | .10   | 17,000.00                               | 1 011 2021 |
| R   | Gonzalez, Rodolfo   | H.S.         | Lecturer of practice  | Journalism and Mass     | .75   | 38,625.03                               | 2021-2022  |
| П   |                     | 11.5.        | Lecturer of practice  |                         | .15   | 30,025.05                               | 2021-2022  |
| Б   |                     |              | L o otunov            | Communication           | 1 00  | 40 744 00                               | 0004 0000  |
| R   | Guzman, Jr.,        | H.S.         | Lecturer              | Music                   | 1.00  | 48,741.00                               | 2021-2022  |
| _   | Miguel S.           |              |                       | <b>T</b> I ( ) <b>D</b> |       | ~ |            |
| R   | Hadden, Shelby      | M.F.A.       | Lecturer              | Theatre and Dance       | .75   | 36,401.71                               | 2021-2022  |
| R   | Hale, Daris W.      | M.M.         | Senior Lecturer       | Music                   | 1.00  | 43,575.21                               | 2021-2022  |
| R   | Hall, Richard D.    | M.M.         | Senior Lecturer       | Music                   | 1.00  | 51,820.69                               | 2021-2022  |
| R   | Hamelin, Karla M.   | D.M.A.       | Senior Lecturer       | Music                   | 1.00  | 43,952.03                               | 2021-2022  |
| R   | Hamrick, Utah L.    | D.M.A.       | Senior Lecturer       | Music                   | 1.00  | 47,567.98                               | 2021-2022  |
| R   | Hartung-Ishii,      | M.F.A.       | Lecturer              | Theatre and Dance       | 1.00  | 58,007.39                               | 2021-2022  |
|     | Shay L.             |              |                       |                         |       |   |            |
| R   | Hehmsoth, Henry     | M.M.         | Associate Professor   | Music                   | 1.00  | 64,404.90                               | 2021-2022  |
|     | , - <b>,</b>        |              | of Practice           |                         |       | -,                                      |            |
| R   | Hendren, Claire A.  | M.A.         | Lecturer              | Art and Design          | 1.00  | 46,350.00                               | 2021-2022  |
| R   | Henrick, Katherine  | M.A.         | Lecturer              | Communication Studies   | 1.00  | 41,200.05                               | 2021-2022  |
| R   | Henry III, William  | B.M.         | Lecturer              | Music                   | 1.00  | 37,762.55                               | 2021-2022  |
| IX. |                     | U.IVI.       |                       | WIGH                    | 1.00  | 51,102.00                               | 2021-2022  |
| R   | Hickinbotham        | H.S.         | Lecturer              | Music                   | 1 00  | 57 179 95                               | 2021 2022  |
| К   | Hickinbotham,       | 11.3.        | Lecturer              | Music                   | 1.00  | 57,473.25                               | 2021-2022  |
| П   | Gary S.             | N# A         | Looturer              | Art and Dasian          | 1 00  | 47 046 40                               | 2024 2022  |
| R   | Hinojosa, Esteban   | M.A.         | Lecturer              | Art and Design          | 1.00  | 47,246.13                               | 2021-2022  |
| R   | Hirneisen, Sarah    | M.F.A.       | Lecturer              | Art and Design          | .75   | 33,750.00                               | 2021-2022  |
|     |                     |              |                       |                         |       |   |            |

| - |                    |        |                                 |                       |       |           |           |
|---|--------------------|--------|---------------------------------|-----------------------|-------|-----------|-----------|
| R | Holzner, Matthew   | M.M.   | Senior Lecturer                 | Music                 | 1.00  | 51,733.83 | 2021-2022 |
| R | Hopkins, Kaitlin   | H.S.   | Professor of Practice           | Theatre and Dance     | 1.00  | 88,915.52 | 2021-2022 |
| R | Hutchins, Jeremy   | M.A.   | Senior Lecturer                 | Communication Studies | 1.00  | 57,680.44 | 2021-2022 |
| R | James, Jessica L.  | M.A.   | Senior Lecturer                 | Journalism and Mass   | 1.00  | 50,864.58 | 2021-2022 |
| _ |                    |        |                                 | Communication         |       |           |           |
| R | Janiga, Laritza D. | M.F.A. | Lecturer                        | Art and Design        | 1.00  | 48,559.50 | 2021-2022 |
| R | Jenkins, Kevin C.  | Ph.D.  | Visiting Assistant              | Art and Design        | 1.00  | 50,000.00 | 2021-2022 |
| _ |                    |        | Professor                       |                       |       |           |           |
| R | Johnson, Brian     | M.F.A. | Senior Lecturer                 | Art and Design        | 1.00  | 46,831.66 | 2021-2022 |
| R | Johnson, Craig M.  | D.M.A. | Professor of Practice           | Music                 | 1.00  | 85,389.95 | 2021-2022 |
| R | Jones, Jules B.    | M.F.A. | Lecturer                        | Art and Design        | 1.00  | 47,868.79 | 2021-2022 |
| R | Kaufman, Charles   | M.S.   | Senior Lecturer                 | Journalism and Mass   | 1.00  | 57,355.06 | 2021-2022 |
| _ |                    |        |                                 | Communication         |       |           |           |
| R | Kehr, Erin         | M.F.A. | Lecturer                        | Theatre and Dance     | 1.00  | 57,679.97 | 2021-2022 |
| R | Kilday, Carolyn    | M.F.A. | Lecturer                        | Art and Design        | 1.00  | 48,887.47 | 2021-2022 |
| R | King, Daniel A.    | M.A.   | Senior Lecturer                 | Communication Studies | 1.00  | 43,702.76 | 2021-2022 |
| R | Klier, Kari        | M.M.   | Senior Lecturer                 | Music                 | 1.00  | 54,389.50 | 2021-2022 |
| R | Ko, Hong           | M.F.A. | Visiting Assistant<br>Professor | Art and Design        | 1.00  | 53,000.00 | 2021-2022 |
| R | Kraemer, Wayne     | M.A.   | Senior Lecturer                 | Communication Studies | 1.00  | 79,258.59 | 2021-2022 |
| R | Krantz, Laura E.   | M.A.   | Senior Lecturer                 | Journalism and Mass   | .25   | 16,608.78 | 2021-2022 |
|   | ,                  |        |                                 | Communication         |       | ,         |           |
| R | Lab, Lindsay J.    | H.S.   | Lecturer                        | Theatre and Dance     | 1.00  | 49,637.42 | 2021-2022 |
| Ν | Latin II, Arthur   | H.S.   | Lecturer                        | Music                 | .75   | 37,500.00 | 2021-2022 |
| R | Law, Huay-Bing     | M.F.A. | Lecturer                        | Theatre and Dance     | .75   | 37,033.74 | 2021-2022 |
| R | Laws, Kelly S.     | M.Ed.  | Lecturer                        | Music                 | 1.00  | 41,442.18 | 2021-2022 |
| R | Lawson, Nicholas   | M.F.A. | Lecturer                        | Theatre and Dance     | 1.00  | 47,379.98 | 2021-2022 |
| R | LeClair,           | Ph.D.  | Senior Lecturer                 | Communication Studies | 1.00  | 53,024.40 | 2021-2022 |
|   | Cassandra F.       |        |                                 |                       |       |           |           |
| Ν | Lindquist, Cheryl  | D.M.   | Lecturer                        | Music                 | 1.00  | 48,741.00 | 2021-2022 |
| R | Lopez, Robert A.   | M.M.   | Senior Lecturer                 | Music                 | .9825 | 47,791.57 | 2021-2022 |
| R | Mallonee, Laura    | M.A.   | Lecturer                        | Communication Studies | 1.00  | 41,612.19 | 2021-2022 |
| R | Maresca, Marqui    | B.A.   | Lecturer                        | Theatre and Dance     | 1.00  | 48,217.90 | 2021-2022 |
| R | Maresca, Richard   | H.S.   | Lecturer                        | Theatre and Dance     | 1.00  | 60,307.09 | 2021-2022 |
| R | Martinez, Gilbert  | J.D.   | Senior Lecturer                 | Journalism and Mass   | 1.00  | 59,726.79 | 2021-2022 |
|   |                    |        |                                 | Communication         |       |           |           |
| R | May, Thomas L.     | M.F.A. | Lecturer                        | Art and Design        | 1.00  | 46,351.01 | 2021-2022 |
| R | Mazak, Andrew G.   | B.M.   | Senior Lecturer                 | Music                 | .75   | 37,607.64 | 2021-2022 |
| R | McCorkle, Amanda   | M.F.A. | Lecturer                        | Theatre and Dance     | 1.00  | 47,052.20 | 2021-2022 |
| R | McMeeking, Anne    | M.F.A. | Lecturer                        | Theatre and Dance     | 1.00  | 57,466.21 | 2021-2022 |
| R | McShane-Bolton,    | M.F.A. | Lecturer                        | Art and Design        | .75   | 36,382.52 | 2021-2022 |
|   | Kathleen M.        |        |                                 |                       |       |           |           |
| R | Miller, Ann B.     | M.F.A. | Lecturer                        | Art and Design        | .75   | 34,762.50 | 2021-2022 |
| R | Minor, Tobie S.    | B.A.   | Lecturer                        | Theatre and Dance     | 1.00  | 45,643.25 | 2021-2022 |
| R | Mooney, Kevin E.   | Ph.D.  | Senior Lecturer                 | Music                 | 1.00  | 64,135.42 | 2021-2022 |
| R | Morris, Matthew B. | M.A.   | Lecturer                        | Communication Studies | 1.00  | 41,612.10 | 2021-2022 |
| R | Nine, Carlos       | M.F.A. | Lecturer                        | Theatre and Dance     | 1.00  | 47,133.00 | 2021-2022 |
| R | Ninov, Dimitar N.  | Ph.D.  | Senior Lecturer                 | Music                 | 1.00  | 43,575.21 | 2021-2022 |
| R | Nolan, David S.    | Ph.D.  | Regent's Teacher                | Journalism and Mass   | 1.00  | 83,681.40 | 2021-2022 |
|   |                    |        | and Professor<br>of Practice    | Communication         |       |           |           |
| Ν | Norton, Devi G.    | M.F.A. | Lecturer                        | Art and Design        | 1.00  | 22,500.00 | Fall 2021 |
| N | O'Brien, Timothy   | D.M.A. | Lecturer                        | Music                 | .50   | 24,370.50 | 2021-2022 |
| R | Oliver, Christa J. | M.A.   | Assistant Professor             | Theatre and Dance     | 1.00  | 56,135.04 | 2021-2022 |
|   |                    |        | of Practice                     |                       |       |           |           |
| R | Owen, Phillip D.   | M.F.A. | Lecturer                        | Theatre and Dance     | 1.00  | 58,548.39 | 2021-2022 |
| R | Owens, Andronica   | M.A.   | Lecturer                        | Communication Studies | 1.00  | 20,000.03 | Fall 2021 |
| R | Pardo, Brian E.    | D.M.A. | Lecturer                        | Music                 | 1.00  | 48,485.06 | 2021-2022 |
| R | Parrish, Cheryl    | M.M.   | Senior Lecturer                 | Music                 | 1.00  | 55,839.42 | 2021-2022 |
| R | Passino, Morgan    | M.A.   | Lecturer                        | Communication Studies | 1.00  | 20,000.03 | Fall 2021 |
| R | Paz II, Mark A.    | M.A.   | Senior Lecturer                 | Communication Studies | 1.00  | 43,871.75 | 2021-2022 |
| R | Perrin, Elvia      | M.F.A. | Lecturer                        | Art and Design        | 1.00  | 45,000.37 | 2021-2022 |
|   |                    |        |                                 |                       |       |           |           |

| R        | Pierucci, Caprice   | M.F.A.   | Senior Lecturer     | Art and Design                | .75  | 35,175.10   | 2021-2022   |
|----------|---------------------|----------|---------------------|-------------------------------|------|-------------|-------------|
| R        | Poyser, Bryan K.    | B.S.     | Lecturer            | Theatre and Dance             | .75  | 37,033.65   | 2021-2022   |
| R        | Price, Debra M.     | M.A.     | Senior Lecturer     | Journalism and Mass           | 1.00 | 53,045.07   | 2021-2022   |
| _        |                     |          |                     | Communication                 |      | ~~ ~~ ~~ ~~ |             |
| R        | Quintero, Michelle  | M.M.     | Lecturer            | Music                         | .502 | 20,682.48   | 2021-2022   |
| R        | Radics, Aimee C.    | M.M.     | Lecturer            | Theatre and Dance             | .25  | 14,162.52   | 2021-2022   |
| R        | Remmler, Soomin     | M.F.A.   | Lecturer            | Art and Design                | 1.00 | 47,713.33   | 2021-2022   |
| R        | Richey, Shannon     | H.S.     | Lecturer            | Theatre and Dance             | 1.00 | 54,348.15   | 2021-2022   |
| R        | Rosaly, Juan R.     | M.M.     | Lecturer            | Music                         | .100 | 48,741.00   | 2021-2022   |
| R        | Salem, Philip J.    | Ph.D.    | Distinguished       | Communication Studies         | .50  | 53,632.69   | 2021-2022   |
|          | ealenn, r ninp e.   | 111.01   | Professor Emeritus  |                               | .00  | 00,002.00   | 2021 2022   |
| R        | Scharlach, Jennifer | M.A.     | Assistant Professor | Journalism and Mass           | 1.00 | 64,478.04   | 2021-2022   |
|          |                     |          | of Practice         | Communication                 |      | - ,         |             |
| R        | Schumacher,         | M.A.     | Senior Lecturer     | Journalism and Mass           | .25  | 16,391.12   | 2021-2022   |
|          | Daniel W.           | WI.A.    |                     | Communication                 | .20  | 10,001.12   | 2021-2022   |
| R        | Seed, Daniel F.     | M.A.     | Assistant Professor | Journalism and Mass           | 1.00 | 59,740.05   | 2021-2022   |
| П        | Seeu, Daniel F.     | IVI.A.   |                     |                               | 1.00 | 59,740.05   | 2021-2022   |
| -        |                     |          | of Practice         | Communication                 | 4.00 | 50 740 05   | 0004 0000   |
| R        | Shay, Colin T.      | M.F.A.   | Lecturer            | Theatre and Dance             | 1.00 | 59,740.05   | 2021-2022   |
| R        | Shields, Sara M.    | M.A.     | Lecturer            | Journalism and Mass           | 1.00 | 49,440.06   | 2021-2022   |
| _        |                     |          |                     | Communication                 |      |             |             |
| R        | Silhavy, Vlasta L.  | M.Ed.    | Senior Lecturer     | Theatre and Dance             | 1.00 | 59,775.83   | 2021-2022   |
| R        | Solis Rivero,       | M.F.A.   | Lecturer            | Art and Design                | 1.00 | 53,290.00   | 2021-2022   |
|          | Genaro              |          |                     |                               |      |             |             |
| R        | Sparks, Aaron F.    | M.F.A.   | Lecturer            | Theatre and Dance             | 1.00 | 23,566.50   | 2021-2021   |
| R        | Stern, Jordan C.    | M.M.     | Lecturer            | Music                         | 1.00 | 42,097.20   | 2021-2022   |
| R        | Stewart, Neil P.    | M.F.A.   | Assistant Professor | Theatre and Dance             | 1.00 | 62,147.56   | 2021-2022   |
|          | ,                   |          | of Practice         |                               |      | ,           |             |
| R        | Turnage, Caitlin    | M.F.A.   | Lecturer            | Theatre and Dance             | 1.00 | 49,378.23   | 2021-2022   |
| R        | Turner, Laura B.    | M.F.A.   | Lecturer            | Art and Design                | .75  | 35,359.85   | 2021-2022   |
| R        | Vandenberg, Scott   | M.F.A.   | Lecturer            | Theatre and Dance             | 1.00 | 56,789.96   | 2021-2022   |
| R        | Vassian, Myra A.    | M.A.     | Senior Lecturer     | Music                         | 1.00 | 51,072.60   | 2021-2022   |
| R        |                     |          |                     |                               |      |             |             |
| ĸ        | Villagran, Paul D.  | M.A.     | Assistant Professor | Journalism and Mass           | 1.00 | 64,375.05   | 2021-2022   |
| <b>D</b> | Villama al Miaha al |          | of Practice         | Communication                 | 4 00 | 45 000 00   | 0004 0000   |
| R        | Villarreal, Michael | M.F.A.   | Lecturer            | Art and Design                | 1.00 | 45,000.00   | 2021-2022   |
| R        | Waldrep, Lana R.    | M.F.A.   | Lecturer            | Art and Design                | 1.00 | 48,356.67   | 2021-2022   |
| R        | Weill, Susan        | Ph.D.    | Associate Professor | Journalism and Mass           | .50  | 38,502.00   | 2021-2022   |
|          |                     |          | Emeritus            | Communication                 |      |             |             |
| R        | Wilds, Jackson S.   | M.M.     | Lecturer            | Music                         | 1.00 | 34,371.02   | 2021-2022   |
| R        | Wilkins, Ronald E.  | M.M.     | Lecturer            | Music                         | .611 | 22,660.05   | 2021-2022   |
| R        | Wissler, Holly L.   | Ph.D.    | Lecturer            | Music                         | .75  | 34,762.50   | 2021-2022   |
| Ν        | Wright, Maia J.     | M.F.A.   | Associate Professor | Art and Design                | 1.00 | 47,777.78   | Spring 2022 |
| R        | Zmikly, Jonathan    | M.A.     | Senior Lecturer     | Journalism and Mass           | 1.00 | 56,649.98   | 2021-2022   |
|          | <b>j</b> ,          |          |                     | Communication                 |      | ,           |             |
|          |                     |          |                     |                               |      |             |             |
| COL      | LEGE OF HEALTH P    | ROFESSIO | NS                  |                               |      |             |             |
| R        | Alcala, Sylvia G.   | M.A.     | Lecturer            | Health Information Management | .40  | 8,000.00    | Fall 2021   |
| R        | Baylor, Debbie A.   | M.Ed.    | Senior Lecturer     | Physical Therapy              | .50  | 37,262.43   | 2021-2022   |
| R        | Beauvais, Bradley   | Ph.D.    | Associate Professor | Health Administration         | 1.00 | 86,520.06   | 2021-2022   |
|          | Douaraio, Dradioy   | 111.0.   | of Practice         |                               | 1.00 | 00,020.00   | 2021 2022   |
| R        | Belcik, Kimberly    | Ph.D.    | Clinical Associate  | St. David's School of Nursing | 1.00 | 82,387.21   | 2021-2022   |
|          | Defeit, Rinberry    | TH.D.    | Professor           | or. David 3 Ochool of Natsing | 1.00 | 02,007.21   | 2021-2022   |
| D        | Ponitoz Sulvia      | M.H.I.M. |                     | Health Information Management | 40   | 9 112 00    | Eall 2021   |
| R        | Benitez, Sylvia     |          | Lecturer            |                               | .40  | 8,112.00    | Fall 2021   |
| R        | Biggan, Elizabeth   | M.S.N.   | Lecturer            | St. David's School of Nursing | .20  | 8,500.00    | Fall 2021   |
| R        | Bowers, Jessica     | M.S.     | Lecturer            | Communication Disorders       | 1.00 | 57,501.53   | 2021-2022   |
| R        | Boyd, Shawn L.      | M.S.N.   | Lecturer            | St. David's School of Nursing | .20  | 8,000.00    | Fall 2021   |
| R        | Boysen, Sara D.     | M.H.I.M. | Lecturer            | Health Information Management | .20  | 4,000.00    | Fall 2021   |
| R        | Brooks, Lisa L.     | M.S.A.   | Lecturer            | Health Administration         | .50  | 30,900.06   | 2021-2022   |
| R        | Burke, Amanda       | M.S.N.   | Lecturer            | St. David's School of Nursing | .20  | 6,000.00    | Fall 2021   |
| Ν        | Cariker,            | D.P.T.   | Lecturer            | Physical Therapy              | .50  | 20,000.00   | Fall 2021   |
|          | Gwendolun K.        |          |                     |                               |      |             |             |
| Ν        | Chacon, Isabel      | M.S.R.C. | Clinical Lecturer   | Respiratory Care              | .20  | 1,750.00    | Fall 2021   |
|          |                     |          |                     | -                             |      |             |             |

| R   | Covington,<br>Barbara G.   | Ph.D.         | Associate Professor                          | St. David's School of Nursing | .50  | 51,868.06 | 2021-2022 |
|-----|----------------------------|---------------|--|-------------------------------|------|-----------|-----------|
| R   | Cropley, Stacey            | D.N.P.        | Clinical Assistant                           | St. David's School of Nursing | 1.00 | 79,845.66 | 2021-2022 |
| R   | Ellis, Joanna H.           | M.S.          | Professor<br>Clinical Associate<br>Professor | Clinical Laboratory Science   | 1.00 | 83,607.42 | 2021-2022 |
| R   | Farmer, Timothy            | M.S.          | Clinical Lecturer                            | Respiratory Care              | .20  | 4,000.00  | Fall 2021 |
| R   | Finney, Mary-<br>Margaret  | M.S.N.        | Clinical Associate<br>Professor              | St. David's School of Nursing | 1.00 | 86,755.70 | 2021-2022 |
| R   | Galemore, Emilie           | Au.D.         | Clinical Lecturer                            | Communication Disorders       | 1.00 | 53,004.37 | 2021-2022 |
| R   | Galles, Michelle           | M.S.N.        | Lecturer                                     | St. David's School of Nursing | .20  | 6,500.00  | Fall 2021 |
| N   | Garcia, Theresa J.         | Ph.D.         | Associate Professor                          | St. David's School of Nursing | 1.00 | 95,000.00 | 2021-2022 |
|     |                            |               |  |                               |      |           |           |
| R   | Garza, Jacob L.            | D.P.T.        | Clinical Lecturer                            | Physical Therapy              | 1.00 | 73,498.67 | 2021-2022 |
| R   | Greene, Lloyd              | Ed.D.         | Senior Lecturer                              | Health Administration         | .75  | 57,309.55 | 2021-2022 |
| R   | Guevara, Henry             | Ph.D.         | Lecturer                                     | St. David's School of Nursing | .20  | 6,000.00  | Fall 2021 |
| R   | Harkins, Lynda T.          | Ph.D.         | Clinical Associate                           | Respiratory Care              | .25  | 20,092.63 | 2021-2022 |
|     | , <b>j</b>                 |               | Professor                                    |                               | -    | -,        |           |
| R   | Hayes, Kathryn             | M.A.          | Clinical Lecturer                            | Communication Disorders       | 1.00 | 52,916.21 | 2021-2022 |
| R   | Henry, Courtney            | B.S.R.C.      | Clinical Lecturer                            | Respiratory Care              | .40  | 7,000.00  | Fall 2021 |
| R   | Hess, Cathy M.             | B.S.M.R.A.    |  | Health Information Management | .40  | 8,000.00  | Fall 2021 |
|     |                            |               | Lecturer                                     |                               |      |           |           |
| R   | Hogan, Brendon             | Pharm.D.      | Lecturer                                     | St. David's School of Nursing | .20  | 5,000.00  | Fall 2021 |
| R   | Hughes, Monica             | M.S.N.        | Clinical Assistant<br>Professor              | St. David's School of Nursing | 1.00 | 78,795.09 | 2021-2022 |
| R   | John, Jayesh               | M.S.R.C.      | Clinical Assistant<br>Professor              | Respiratory Care              | 1.00 | 71,802.36 | 2021-2022 |
| R   | Johnson, Carrie            | D.N.P.        | Clinical Associate<br>Professor              | St. David's School of Nursing | .50  | 18,000.00 | Fall 2021 |
| R   | Johnson, Jennifer          | M.S.C.D.      | Clinical Lecturer                            | Communication Disorders       | 1.00 | 56,233.85 | 2021-2022 |
| R   | Johnson, Linda E.          | M.Ed.         | Lecturer                                     | Communication Disorders       | 1.00 | 28,355.59 | Fall 2021 |
|     |                            |               |  |                               |      |           |           |
| Ν   | Kokou-Abi, Komi            | D.N.P.        | Clinical Lecturer                            | St. David's School of Nursing | 1.00 | 90,000.00 | 2021-2022 |
| R   | Kosicek, Carmen            | M.S.N.        | Lecturer                                     | St. David's School of Nursing | .20  | 6,000.00  | Fall 2021 |
| R   | Lane, Tatum A.             | B.S.R.C.      | Clinical Lecturer                            | Respiratory Care              | .20  | 3,500.00  | Fall 2021 |
| Ν   | Lee, Wendy J.              | D.N.P.        | Lecturer                                     | St. David's School of Nursing | .20  | 8,000.00  | Fall 2021 |
| R   | Leonard, Tiffany           | B.S.          | Clinical Lecturer                            | Respiratory Care              | .40  | 7,000.00  | Fall 2021 |
|     |                            |               |  |                               |      | ,         |           |
| R   | Livsey, Mark W.            | M.S.N.        | Clinical Associate<br>Professor              | St. David's School of Nursing | 1.00 | 84,460.08 | 2021-2022 |
| R   | Lorenz, James G.           | D.P.T.        | Lecturer                                     | Physical Therapy              | .20  | 1,500.00  | Fall 2021 |
| R   | Lowry, Wendy W.            | M.S.N.        | Lecturer                                     | St. David's School of Nursing | .20  | 6,000.00  | Fall 2021 |
| R   | MacKenzie, Todd            | M.S.          | Clinical Assistant                           | Health Administration         | .50  | 35,068.41 | 2021-2022 |
| R   | McClanahan,                | D.N.P.        | Professor<br>Clinical Assistant              | St. David's School of Nursing | 1.00 | 77,719.68 | 2021-2022 |
| Γ   | Christopher T.             | D.N.F.        | Professor                                    | St. David's School of Nursing | 1.00 | 11,119.00 | 2021-2022 |
| R   | McDonald, Dana             | M.S.N.        | Lecturer                                     | St. David's School of Nursing | .20  | 4,800.00  | Fall 2021 |
| R   | McDowell, Debra            | Ph.D.         | Clinical Assistant<br>Professor              | Physical Therapy              | 1.00 | 87,689.23 | 2021-2022 |
| R   | McMahon, Shannon           | M.S.N.        | Lecturer                                     | St. David's School of Nursing | .20  | 6.000.00  | Fall 2021 |
| R   | McManus, Mildred           | Ph.D.         | Lecturer                                     | St. David's School of Nursing | .20  | 6,000.00  | Fall 2021 |
|     |                            |               |  |                               |      |           |           |
| R   | Messinger,<br>Catherine J. | D.N.P.        | Lecturer                                     | St. David's School of Nursing | .40  | 11,000.00 | Fall 2021 |
| R   | Murphy-Abdouch,<br>Kim M.  | M.P.H.        | Clinical Associate<br>Professor              | Health Information Management | 1.00 | 79,176.83 | 2021-2022 |
| R   | Myers, Danette L.          | M.B.A.        | Clinical Assistant<br>Professor              | Health Information Management | 1.00 | 70,679.20 | 2021-2022 |
| Ν   | Nguyen, Khoa A.            | B.S.R.C.      | Lecturer                                     | Respiratory Care              | .20  | 3,500.00  | Fall 2021 |
| R   | Okere, Suzanna             | Ph.D.         | Clinical Associate                           | Physical Therapy              | 1.00 | 88,839.04 | 2021-2022 |
| IX. | Oncie, Suzallia            | н. <b>.</b> . | Professor                                    | i nysicai merapy              | 1.00 | 00,003.04 | 2021-2022 |
| R   | Orr, Prudence L.           | Ph.D.         | Lecturer                                     | St. David's School of Nursing | .20  | 6,000.00  | Fall 2021 |
| R   | Page, Tracey L.            | D.N.P.        | Clinical Associate                           | St. David's School of Nursing | 1.00 | 91,000.00 | 2021-2022 |
| R   | Paladino, Andrea           | M.S.N.        | Professor<br>Clinical Assistant              | St. David's School of Nursing | 1.00 | 76,164.91 | 2021-2022 |
| -   | -,                         |               | Professor                                    |                               |      | ,         |           |

| Р   | Derker Men /               |                | Oliniaal Associate              | Dhusiagl Therepu                | 1 00 |            | 2024 2022       |
|-----|----------------------------|----------------|---------------------------------|---------------------------------|------|------------|-----------------|
| R   | Parker, Mary E.            | Ph.D.          | Clinical Associate<br>Professor | Physical Therapy                | 1.00 | 81,455.58  | 2021-2022       |
| R   | Patel, Stephanie           | M.S.N.         | Clinical Assistant<br>Professor | St. David's School of Nursing   | 1.00 | 81,237.18  | 2021-2022       |
| R   | Perez, Cecilia T.          | M.S.C.D.       | Clinical Lecturer               | Communication Disorders         | 1.00 | 53,690.35  | 2021-2022       |
| R   | Petroff, Peter A.          | M.D.           | Clinical Professor              | Respiratory Care                | .20  | 3,500.00   | Fall 2021       |
| R   | Rasoulian, Leeda           | D.P.T.         | Clinical Lecturer               | Physical Therapy                | .75  | 64,000.00  | 2021-2022       |
| R   | Rich, Angela J.            | S.C.D.         | Clinical Associate              | Physical Therapy                | 1.00 | 89,702.73  | 2021-2022       |
| IX. | Rich, Angela 5.            | 0.0.D.         | Professor                       |                                 |      | 03,702.75  | 2021-2022       |
| Ν   | Roberts, Elesha R.         | Ph.D.          | Assistant Professor             | St. David's School of Nursing   | 1.00 | 83,000.00  | 2021-2022       |
| R   | Rodriguez, Damian          | D.P.T.         | Clinical Assistant<br>Professor | Physical Therapy                | 1.00 | 71,357.94  | 2021-2022       |
| R   | Rosenbaum,                 | M.S.N.         | Clinical Assistant              | St. David's School of Nursing   | 1.00 | 78,280.05  | 2021-2022       |
| Б   | Kimberly A.                |                | Professor                       | Despiratory Care                | 20   | 2 500 00   |                 |
| R   | Russell, Stephen           | A.A.S.         | Clinical Lecturer               | Respiratory Care                | .20  | 3,500.00   | Fall 2021       |
| R   | Smith, Jessica L.          | M.P.H.         | Clinical Assistant              | Radiation Therapy               | 1.00 | 65,698.62  | 2021-2022       |
| _   | 0 · · · · · · ·            |                | Professor                       |                                 | ~~   |            | <b>F U</b> 0004 |
| R   | Snider, Ashley N.          | M.S.N.         | Lecturer                        | St. David's School of Nursing   | .20  | 6,000.00   | Fall 2021       |
| R   | Soubra, Said H.            | M.D.           | Clinical Associate              | Respiratory Care                | .25  | 12,734.38  | 2021-2022       |
| _   |                            |                | Professor                       |                                 |      |            |                 |
| R   | Spivey, Steven             | D.P.T.         | Clinical Associate              | Physical Therapy                | 1.00 | 84,879.82  | 2021-2022       |
|     |                            |                | Professor                       |                                 |      |            |                 |
| R   | Stratton, Eric N.          | M.S.N.         | Lecturer                        | St. David's School of Nursing   | .40  | 7,800.00   | Fall 2021       |
| R   | Stiritz, Lori L.           | M.A.           | Clinical Assistant              | Communication Disorders         | 1.00 | 75,109.80  | 2021-2022       |
|     |                            |                | Professor                       |                                 |      |            |                 |
| R   | Stokelin, Geoffery         | M.S.C.P.M.     | Clinical Lecturer               | Respiratory Care                | .20  | 3,500.00   | Fall 2021       |
| Ν   | Taylor, Anne M.            | M.B.A.         | Lecturer                        | Radiation Therapy               | .40  | 9,000.00   | Fall 2021       |
| R   | Teal, Jennifer L.          | Ed.D.          | Lecturer                        | Health Information Management   | .40  | 8,000.00   | Fall 2021       |
| R   | Terry, Nicole H.           | D.N.P.         | Lecturer                        | St. David's School of Nursing   | .20  | 6,000.00   | Fall 2021       |
| R   | Tipps, Jason D.            | M.S.C.D.       | Clinical Lecturer               | Communication Disorders         | 1.00 | 54,609.38  | 2021-2022       |
| Ν   | To, Huy                    | B.S.           | Lecturer                        | Respiratory Care                | .20  | 3,500.00   | Fall 2021       |
| R   | Topinka, Joseph            | L.L.M.         | Assistant Professor             | Health Administration           | 1.00 | 84,020.32  | 2021-2022       |
|     | - I , I.                   |                | of Practice                     |                                 |      | · ,        |                 |
| Ν   | Tran, Annie H.             | B.S.R.C.       | Lecturer                        | Respiratory Care                | .20  | 3,500.00   | Fall 2021       |
| N   | Valdez, Lenora E.          | M.S.N.         | Clinical Assistant              | St. David's School of Nursing   | 1.00 | 80,000.00  | 2021-2022       |
|     |                            |                | Professor                       | 0. 2 a                          |      |            |                 |
| R   | Vela, Autumn M.            | M.S.H.A.       | Lecturer                        | Clinical Laboratory Science     | .20  | 5,000.00   | Fall 2021       |
| Ν   | Wagner, Amanda             | D.N.P.         | Clinical Lecturer               | St. David's School of Nursing   | 1.00 | 79,000.00  | 2021-2022       |
| R   | Walston-Sanchez,           | M.H.I.M.       | Lecturer                        | Health Information Management   | 1.00 | 53,911.72  | 2021-2022       |
|     | Melissa E.                 |                |                                 |                                 |      | ,          |                 |
| R   | Wendel, Renee              | M.S.           | Senior Lecturer                 | Communication Disorders         | 1.00 | 62,075.25  | 2021-2022       |
| R   | Williams, Michael          | M.S.N.         | Lecturer                        | St. David's School of Nursing   | .20  | 6,500.00   | Fall 2021       |
| R   | Williams, Shannon          | D.P.T.         | Clinical Lecturer               | Physical Therapy                | 1.00 | 64,184.18  | 2021-2022       |
| R   | Wilson, Devyn M.           | B.S.R.C.       | Clinical Lecturer               | Respiratory Care                | .20  | 3,500.00   | Fall 2021       |
| R   | Wuolett, Brandy            | M.S.N.         | Lecturer                        | St. David's School of Nursing   | .40  | 7,800.00   | Fall 2021       |
|     | Wablett, Brandy            | M.O.N.         | Lootaron                        | et. Bavia e concer er rareing   | .10  | 7,000.00   | 1 411 2021      |
| COI | LEGE OF LIBERAL            | ARTS           |                                 |                                 |      |            |                 |
| R   | Abshire, Roger P.          | Ph.D.          | Lecturer                        | Political Science               | 1.00 | 46,350.00  | 2021-2022       |
| R   | Adams, Laura L.            | Ph.D.          | Lecturer                        | Psychology                      | 1.00 | 43,259.93  | 2021-2022       |
| R   | Adams, Mindy H.            | M.F.A.         | Senior Lecturer                 | English                         | 1.00 | 42,000.03  | 2021-2022       |
| R   | Ahlman, Todd M.            | Ph.D.          | Associate Professor             | Anthropology                    | 1.00 | 143,591.64 | 2021-2022       |
| _   |                            |                | of Practice                     |                                 |      |            |                 |
| R   | Alfau, Antonio de<br>Jesus | M.A.           | Lecturer                        | World Languages and Literatures | .50  | 24,806.98  | 2021-2022       |
| R   | Angulo, Juan R.            | M.S.           | Lecturer                        | Psychology                      | 1.00 | 41,907.63  | 2021-2022       |
| R   | Angulo, Sarah K.           | Ph.D.          | Senior Lecturer                 | Psychology                      | 1.00 | 49,403.63  | 2021-2022       |
| R   | Arnold, Charles B.         | M.A.           | Senior Lecturer                 | Political Science               | 1.00 | 60,900.56  | 2021-2022       |
| R   | Bagnulo, Vince A.          | Ph.D.          | Lecturer                        | Political Science               | 1.00 | 48,310.04  | 2021-2022       |
| R   | Bajraktarevic, Tea         | M.F.A.         | Professor                       | English                         | 1.00 | 128,750.01 | 2021-2022       |
| R   | Barton, Andrew C.          | M.F.A.<br>M.A. | Lecturer                        | English                         | 1.00 | 16,261.14  | Fall 2021       |
| R   | Benedikt, Amelie           | Ph.D.          | Senior Lecturer                 | Philosophy                      | 0.00 | 0.00       | Fall 2021       |
| R   | Bennett, David E.          | M.F.A.         | Lecturer                        | Philosophy                      | 1.00 | 23,895.00  | Fall 2021       |
| 13  |                            | W.1 .A.        |                                 | посорну                         | 1.00 | 20,000.00  |                 |

| _ |                     |        | o · · · ·             |                                 | 4 0 0 |            |           |
|---|---------------------|--------|-----------------------|---------------------------------|-------|------------|-----------|
| R | Bernstein, Beth A.  | Ph.D.  | Senior Lecturer       | World Languages and Literatures | 1.00  | 44,371.22  | 2021-2022 |
| R | Bitney, Catherine   | Ph.D.  | Senior Lecturer       | Psychology                      | 1.00  | 45,068.70  | 2021-2022 |
| R | Bonazzo             | Ph.D.  | Lecturer              | Sociology                       | 1.00  | 50,263.97  | 2021-2022 |
| Б | Romaguera, Claude   |        | O a mia m L a attance |                                 | 4 00  | 40 700 04  | 0004 0000 |
| R | Bouzard, Gayle G.   | M.Ed.  | Senior Lecturer       | Sociology                       | 1.00  | 48,766.04  | 2021-2022 |
| R | Bower, Matthew E.   | Ph.D.  | Senior Lecturer       | Philosophy                      | 1.00  | 43,588.09  | 2021-2022 |
| R | Boyd, Carolyn E.    | Ph.D.  | Associate Research    | Anthropology                    | 1.00  | 87,863.84  | 2021-2022 |
|   |                     |        | Professor             |                                 |       | 44.050.00  | E         |
| Ν | Brickner-Wood,      | M.A.   | Lecturer              | English                         | .75   | 11,250.00  | Fall 2021 |
|   | Brady W.C.          |        | 1                     |                                 | 4 00  | 40.000.00  | 0004 0000 |
| N | Bruning, Allison L. | M.A.   | Lecturer              | Psychology                      | 1.00  | 40,000.00  | 2021-2022 |
| R | Carson, Jo Ann      | Ph.D.  | Senior Lecturer       | Philosophy                      | .50   | 31,705.06  | 2021-2022 |
| R | Chevaillier, Flore  | Ph.D.  | Senior Lecturer       | English                         | 1.00  | 43,598.29  | 2021-2022 |
| R | Citko-DuPlantis,    | Ph.D.  | Lecturer              | World Languages and Literatures | .50   | 21,500.00  | 2021-2022 |
| _ | Malgorzata          |        | o · · · ·             |                                 | 4 0 0 |            |           |
| R | Coates, Jason R.    | M.F.A. | Senior Lecturer       | English                         | 1.00  | 46,347.96  | 2021-2022 |
| R | Collins, Joanna K.  | Ph.D.  | Senior Lecturer       | English                         | 1.00  | 44,483.67  | 2021-2022 |
| R | Conner, Matthew     | Ph.D.  | Senior Lecturer       | World Languages and Literatures | 1.00  | 53,629.82  | 2021-2022 |
| R | Cooper, Brian J.    | Ph.D.  | Senior Lecturer       | Geography and Environmental     | 1.00  | 60,178.42  | 2021-2022 |
| _ |                     |        | <b>.</b>              | Studies                         |       |            |           |
| R | Cordaro, Mildred    | Ph.D.  | Senior Lecturer       | Psychology                      | 1.00  | 52,860.87  | 2021-2022 |
| R | Crisp, Carrie B.    | J.D.   | Lecturer              | Philosophy                      | 1.00  | 43,863.87  | 2021-2022 |
| R | Cross, Anthony      | Ph.D.  | Senior Lecturer       | Philosophy                      | 1.00  | 43,774.38  | 2021-2022 |
| R | Cruz, Jr., Jesus    | M.A.   | Lecturer              | English                         | 1.00  | 15,500.00  | Fall 2021 |
| R | Cunningham,         | Ph.D.  | Senior Lecturer       | Anthropology                    | 1.00  | 55,687.30  | 2021-2022 |
|   | Deborah L.          |        |                       |                                 |       |            |           |
| R | Davio, Rebecca L.   | Ph.D.  | Associate Professor   | Geography and Environmental     | 1.00  | 141,739.28 | 2021-2022 |
|   |                     |        | of Practice           | Studies                         |       |            |           |
| R | Davis, John M.      | Ph.D.  | Professor             | Psychology                      | .50   | 50,201.03  | 2021-2022 |
| R | DiMauro-Jackson,    | Ph.D.  | Senior Lecturer       | World Languages and Literatures | 1.00  | 52,514.64  | 2021-2022 |
|   | Moira M.            |        |                       |                                 |       |            |           |
| R | Diocares, Maria A.  | M.A.   | Senior Lecturer       | World Languages and Literatures | 1.00  | 48,146.43  | 2021-2022 |
| R | Duffy, Shannon E.   | Ph.D.  | Senior Lecturer       | History                         | 1.00  | 49,515.42  | 2021-2022 |
| R | Dunaway, Margaret   | Ph.D.  | Senior Lecturer       | World Languages and Literatures | 1.00  | 48,146.80  | 2021-2022 |
| R | Easton, Judith A.   | Ph.D.  | Lecturer              | Psychology                      | 1.00  | 48,078.39  | 2021-2022 |
| R | Elliott, Rachel J.  | M.A.   | Lecturer              | English                         | .75   | 23,174.97  | 2021-2022 |
| R | Ellis-Lai, Laura    | Ph.D.  | Senior Lecturer       | English                         | 1.00  | 43,288.95  | 2021-2022 |
| R | Etienne, Trace M.   | M.A.   | Senior Lecturer       | History                         | 1.00  | 51,718,53  | 2021-2022 |
| R | Farrar, Blake R.    | M.A.   | Lecturer              | Political Science               | 1.00  | 43,804.08  | 2021-2022 |
| R | Feeler, William R.  | M.F.A. | Lecturer              | English                         | .75   | 25,086.21  | 2021-2022 |
| R | Fitzgerald, Keri L. | M.A.   | Senior Lecturer       | English                         | 1.00  | 43,897.34  | 2021-2022 |
| R | Fry, Logan J.       | M.F.A. | Lecturer              | English                         | .75   | 25,086.21  | 2021-2022 |
| Ν | Gessas, William J.  | Ph.D.  | Lecturer              | Philosophy                      | 1.00  | 47,790.00  | 2021-2022 |
| R | Gilbertson, Eric N. | Ph.D.  | Assistant Professor   | Philosophy                      | 1.00  | 64,000.00  | 2021-2022 |
| R | Glass, Bryan S.     | Ph.D.  | Senior Lecturer       | History                         | 1.00  | 45,239.45  | 2021-2022 |
| R | Gomez Ramirez,      | Ph.D.  | Senior Lecturer       | World Languages and Literatures | 1.00  | 45,789.35  | 2021-2022 |
|   | Maria L.            |        |                       |                                 |       |            |           |
| Ν | Guerrero, Laurie    | M.F.A. | Lecturer              | English                         | .25   | 25,000.00  | 2021-2022 |
|   | Ann                 |        |                       | 5                               |       |            |           |
| R | Hadder, Neill       | Ph.D.  | Senior Lecturer       | Anthropology                    | 1.00  | 55,959.39  | 2021-2022 |
| R | Hammett, Chad A.    | M.F.A. | Senior Lecturer       | English                         | 1.00  | 50,786.80  | 2021-2022 |
| Ν | Hernandez, Mark M.  |        | Lecturer              | English                         | 1.00  | 15,000.00  | Fall 2021 |
| Ν | Hicks, Macy M.      | M.A.   | Lecturer              | Psychology                      | 1.00  | 40,000.00  | 2021-2022 |
| R | Hill, Kayla Á.      | M.A.   | Lecturer              | World Languages and Literatures | 1.00  | 45,380.35  | 2021-2022 |
| R | llersich, Margaret  | M.F.A. | Lecturer              | English                         | .75   | 24,391.66  | 2021-2022 |
| R | Jensen, William     | M.F.A. | Senior Lecturer       | English                         | 1.00  | 43,336.32  | 2021-2022 |
| R | Johnson,            | Ph.D.  | Clinical Professor    | Sociology                       | 1.00  | 84,716.58  | 2021-2022 |
| - | Christopher J.      |        |                       | 07                              |       | - , ·····• |           |
| R | Johnson, Vanessa    | M.F.A. | Lecturer              | English                         | 1.00  | 16,911.76  | Fall 2021 |
| R | Kanon, Elizabeth    | Ph.D.  | Lecturer              | Philosophy                      | 1.00  | 44,139.47  | 2021-2022 |
| R | Karr, Jeffrey G.    | M.F.A. | Lecturer              | English                         | .75   | 24,391.68  | Fall 2021 |
| N | Killoren, David J.  | Ph.D.  | Lecturer              | Philosophy                      | 1.00  | 47,790.00  | 2021-2022 |
|   |                     |        |                       |                                 |       | ,          |           |

| _      |                                       |                | <b>o</b> · · · ·                   |  | 1.00        | 10 505 00              |                        |
|--------|---------------------------------------|----------------|------------------------------------|--|-------------|------------------------|------------------------|
| R<br>R | Kosmitis, Lindy M.<br>Kucera, Neil W. | M.A.<br>J.D.   | Senior Lecturer<br>Lecturer        | English<br>Geography and Environmental     | 1.00<br>.25 | 48,565.32<br>11,091.74 | 2021-2022<br>2021-2022 |
| П      |                                       | J.D.           | Leciulei                           | Studies                                    | .20         | 11,091.74              | 2021-2022              |
| R      | Kucera, Neil W.                       | J.D.           | Lecturer                           | Political Science                          | .25         | 5,954.42               | Fall 2021              |
| R      | Lamb Webber,                          | M.S.           | Senior Lecturer                    | Sociology                                  | 1.00        | 47,123.21              | 2021-2022              |
|        | Lisa A.                               |                |                                    | 0,   |             | ,                      |                        |
| R      | Lamm, Jennifer E.                     | Ph.D.          | Lecturer                           | Political Science                          | 1.00        | 46,813.50              | 2021-2022              |
| R      | Lannon, Deirdre                       | M.A.           | Senior Lecturer                    | History                                    | 1.00        | 42,212.52              | 2021-2022              |
| R      | Law, Debra A.                         | Ph.D.          | Senior Lecturer                    | History                                    | 1.00        | 39,275.41              | 2021-2022              |
| R      | Limage Montesinos,                    | Ph.D.          | Senior Lecturer                    | World Languages and Literatures            | 1.00        | 51,940.82              | 2021-2022              |
| R      | Lupita<br>Linville, Emiko M.          | M.A.           | Lecturer                           | World Languages and Literatures            | .50         | 22,245.58              | 2021-2022              |
| R      | Lopez, Joshua C.                      | M.A.<br>M.F.A. | Lecturer                           | World Languages and Literatures<br>English | .30<br>.75  | 22,245.56              | 2021-2022              |
| R      | Lupo, Amber K.                        | Ph.D.          | Senior Lecturer                    | Psychology                                 | 1.00        | 47,793.70              | 2021-2022              |
| R      | Mace, Robert E.                       | Ph.D.          | Professor of Practice              | Geography and Environmental                | .25         | 29,837.81              | 2021-2022              |
| IX.    |                                       | T 11.D.        |                                    | Studies                                    | .20         | 20,007.01              | 20212022               |
| R      | Mann, Bryan N.                        | Ph.D.          | Senior Lecturer                    | History                                    | 1.00        | 47,078.99              | 2021-2022              |
| R      | Margrave,                             | M.F.A.         | Senior Lecturer                    | English                                    | 1.00        | 43,288.95              | 2021-2022              |
|        | Christopher K.                        |                |                                    | 0  |             | ,                      |                        |
| R      | Martinez, Jessica                     | M.F.A.         | Lecturer                           | English                                    | 1.00        | 15,000.00              | Fall 2021              |
| R      | Mauck, Jeffrey                        | Ph.D.          | Senior Lecturer                    | History                                    | 1.00        | 59,057.59              | 2021-2022              |
| R      | May, Whitney S.                       | M.A.           | Lecturer                           | English                                    | 1.00        | 19,338.72              | Fall 2021              |
| R      | Mayberry,                             | Ph.D.          | Senior Lecturer                    | Psychology                                 | .75         | 36,113.78              | 2021-2022              |
|        | Azucena R.                            |                |                                    | <b>—</b>                                   |             |                        |                        |
| Ν      | McKeating,                            | M.A.           | Lecturer                           | English                                    | 1.00        | 15,000.00              | Fall 2021              |
| R      | Hannah M.<br>McKelvain, William       | Ph.D.          | Senior Lecturer                    | Psychology                                 | 1.00        | 47,380.08              | 2021-2022              |
| R      | McKeown, Ashley                       | Ph.D.          | Senior Lecturer                    | Anthropology                               | 1.00        | 61,712.70              | 2021-2022              |
| R      | McMahan, Jr.,                         | J.D.           | Professor of Practice              | Political Science                          | .50         | 53,560.02              | 2021-2022              |
|        | Thomas V.                             | 0.0.           |                                    |  | .00         | 00,000.02              | 2021 2022              |
| R      | McWilliams,                           | Ph.D.          | Professor of Practice              | History                                    | 1.00        | 86,388.79              | 2021-2022              |
|        | James                                 |                |                                    |  |             |                        |                        |
| R      | Meador, Robert P.                     | M.F.A.         | Lecturer                           | English                                    | 1.00        | 24,391.66              | 2021-2022              |
| R      | Meeks, Amy M.                         | Ph.D.          | Senior Lecturer                    | Psychology                                 | 1.00        | 54,291.14              | 2021-2022              |
| R      | Mehrinfar, Kamron                     | M.F.A.         | Lecturer                           | English                                    | 1.00        | 25,086.28              | 2021-2022              |
| R      | Mehta, Binita V.                      | Ph.D.          | Senior Lecturer                    | Philosophy                                 | 1.00        | 51,087.06              | 2021-2022              |
| R      | Melgar, Alba E.                       | M.A.           | Senior Lecturer                    | World Languages and Literatures            | 1.00        | 47,831.71              | 2021-2022              |
| R      | Mellard, Jason D.                     | Ph.D.          | Assistant Professor<br>of Practice | History                                    | 1.00        | 60,139.03              | 2021-2022              |
| R      | Mikles, Nataha L.                     | Ph.D.          | Assistant Professor                | Philosophy                                 | 1.00        | 64,000.00              | 2021-2022              |
| R      | Mixon, Amanda J.                      | Ph.D.          | Lecturer                           | English                                    | .25         | 3,834.37               | Fall 2021              |
| R      | Moore, Jacob W.                       | M.F.A.         | Lecturer                           | English                                    | 1.00        | 15,500.00              | Fall 2021              |
| R      | Mora, Sherri L.                       | Ph.D.          | Senior Lecturer                    | Political Science                          | 1.00        | 79,464.47              | 2021-2022              |
| R      | Moriuchi, Mayumi                      | Ph.D.          | Senior Lecturer and                | World Languages and Literatures            | 1.00        | 55,573.65              |                        |
|        |                                       |                | Regents' Teacher                   | 0 0  |             |                        |                        |
| R      | Mosel-Talavera,                       | M.A.           | Senior Lecturer                    | Sociology                                  | 1.00        | 50,426.57              | 2021-2022              |
|        | Kelly M.                              |                |                                    |  |             |                        |                        |
| R      | Moses, Russell G.                     | Ph.D.          | Senior Lecturer                    | Philosophy                                 | 1.00        | 46,231.15              | 2021-2022              |
| R      | Needham, Keith A.                     | M.A.           | Senior Lecturer                    | English                                    | 1.00        | 55,748.38              | 2021-2022              |
| R      | Newcomer, Lara T.                     | M.A.           | Lecturer                           | History                                    | 1.00        | 39,275.41              | 2021-2022              |
| R      | Newling, Kay M.                       | M.A.           | Senior Lecturer                    | Sociology                                  | 1.00        | 48,452.80              | 2021-2022              |
| R      | North, Amanda K.                      | M.F.A.         | Lecturer                           | English                                    | 1.00        | 25,086.21              | 2021-2022              |
| R      | O'Connor, Robert                      | Ph.D.          | Lecturer                           | Philosophy                                 | 1.00        | 43,863.87              | 2021-2022              |
| R      | Oram, Ruby G.                         | Ph.D.          | Assistant Professor of             | History                                    | 1.00        | 61,800.03              | 2021-2022              |
| R      | Ozturk, Burkay T.                     | Ph.D.          | Practice<br>Senior Lecturer        | Philosophy                                 | 1.00        | 43,283.20              | 2021-2022              |
| R      | Paddison, Joshua                      | Ph.D.          | Senior Lecturer                    | History                                    | 1.00        | 38,486.35              | 2021-2022              |
| R      | Parrish, Claire M.                    | Ph.D.          | Lecturer                           | World Languages and Literatures            | 1.00        | 44,290.02              | 2021-2022              |
| R      | Perna, Maryann                        | M.F.A.         | Lecturer                           | English                                    | 1.00        | 16,237.02              | Fall 2021              |
| R      | Peters, Danny W.                      | M.F.A.         | Lecturer                           | English                                    | .75         | 24,964.55              | 2021-2022              |
| R      | Pierson, Colin R.                     | M.S.           | Senior Lecturer                    | Sociology                                  | 1.00        | 45,925.24              | 2021-2022              |
| R      | Pilkington, Francine                  | M.F.A.         | Lecturer                           | English                                    | 1.00        | 42,277.50              | 2021-2022              |
|        | <b>U</b> , <b>E E E</b>               |                |                                    | 5  |             |                        |                        |

| R | Pisak, Gyongyi                   | Ph.D.  | Senior Lecturer                 | World Languages and Literatures        | 1.00 | 44,650.34 | 2021-2022 |
|---|----------------------------------|--------|---------------------------------|--|------|-----------|-----------|
| R | Pommerening, Amy                 | Ph.D.  | Senior Lecturer                 | Philosophy                             | 1.00 | 43,774.33 | 2021-2022 |
| R | Powell, Paige E.                 | M.F.A. | Lecturer                        | English                                | 1.00 | 15,500.00 | Fall 2021 |
| R | Price, Daniel J.                 | M.A.   | Senior Lecturer                 | English                                | 1.00 | 46,789.30 | 2021-2022 |
| R |                                  | Ph.D.  | Senior Lecturer                 | -                                      | 1.00 |           | 2021-2022 |
|   | Price, Robert                    |        |                                 | Sociology                              |      | 58,149.59 |           |
| R | Prince, Benjamin                 | Ph.D.  | Lecturer                        | Geography and Environmental<br>Studies | 1.00 | 51,500.04 | 2021-2022 |
| Ν | Ptak, Thomas W.                  | Ph.D.  | Assistant Professor             | Geography and Environmental<br>Studies | 1.00 | 71,500.00 | 2021-2022 |
| Ν | Radoman-Shaw,<br>Brandon G.      | Ph.D.  | Lecturer                        | Geography and Environmental Studies    | 1.00 | 25,000.00 | Fall 2021 |
| R | Rainey, Tiffany D.               | M.A.   | Lecturer                        | English                                | .75  | 23,174.97 | 2021-2022 |
| R | Ray, Rosalie S.                  | Ph.D.  | Assistant Professor             | Geography and Environmental            | 1.00 | 66,000.00 | 2021-2022 |
|   |                                  |        |                                 | Studies                                |      |           |           |
| R | Reed, Benjamin A.                | M.F.A. | Senior Lecturer                 | English                                | 1.00 | 43,288.86 | 2021-2022 |
| R | Reesor, Nevitt D.                | Ph.D.  | Senior Lecturer                 | Philosophy                             | 1.00 | 46,231.15 | 2021-2022 |
| R | Riegel, Jennifer A.              | M.F.A. | Lecturer                        | English                                | .75  | 11,250.00 | Fall 2021 |
| R | Rivkin, Stanislav                | M.F.A. | Senior Lecturer                 | English                                | 1.00 | 43,546.47 | 2021-2022 |
| R |                                  | Ph.D.  | Senior Lecturer                 | Psychology                             | 1.00 | 48,808.49 | 2021-2022 |
|   | Roberts, Andrew                  |        |                                 |  |      |           |           |
| R | Robertson, Richard               | M.F.A. | Lecturer                        | English                                | .75  | 25,087.12 | 2021-2022 |
| R | Robinson, Allison L.             |        | Lecturer                        | History                                | 1.00 | 37,907.44 | 2021-2022 |
| R | Rogers, Robyn R.                 | M.Ed.  | Senior Lecturer                 | Psychology                             | 1.00 | 69,439.62 | 2021-2022 |
| R | Rose, Sean G.                    | M.F.A. | Senior Lecturer                 | English                                | 1.00 | 43,288.95 | 2021-2022 |
| R | Ross, Rebekah J.                 | M.A.   | Senior Lecturer                 | Philosophy                             | 1.00 | 49,522.12 | 2021-2022 |
| R | Rybarski, Emily T.               | M.A.   | Lecturer                        | English                                | .75  | 24,391.66 | 2021-2022 |
| R | Salzmann, Alicia                 | M.F.A. | Lecturer                        | English                                | 1.00 | 25,116.32 | 2021-2022 |
|   | ,                                |        |                                 | -                                      |      |           |           |
| R | Schaefer, Edward                 | M.A.   | Senior Lecturer                 | English                                | 1.00 | 43,288.95 | 2021-2022 |
| R | Scott, Amanda E.                 | M.A.   | Senior Lecturer                 | English                                | 1.00 | 45,077.50 | 2021-2022 |
| R | Seay, Ollie J.                   | Ph.D.  | Clinical Assistant<br>Professor | Psychology                             | 1.00 | 66,813.24 | 2021-2022 |
| R | Shaw, Shannon S.                 | M.A.   | Lecturer                        | English                                | .75  | 24,350.08 | 2021-2022 |
| Ν | Sidi, Sandra J.                  | M.F.A. | Lecturer                        | English                                | .50  | 7,500.00  | Fall 2021 |
| R | Sims, Laura                      | M.A.   | Senior Lecturer                 | English                                | 1.00 | 43,581.79 | 2021-2022 |
| R | Siwak, Ewa                       | Ph.D.  | Senior Lecturer                 | World Languages and Literatures        | 1.00 | 47,380.36 | 2021-2022 |
|   |                                  |        |                                 |  |      |           |           |
| R | Smith, David A.                  | J.D.   | Senior Lecturer                 | Political Science                      | 1.00 | 49,150.83 | 2021-2022 |
| R | Smith, Jon M.                    | M.F.A. | Senior Lecturer                 | English                                | 1.00 | 50,958.02 | 2021-2022 |
| R | Stansell, Ellen B.               | Ph.D.  | Lecturer                        | Philosophy                             | 1.00 | 43,863.78 | 2021-2021 |
| R | Stern, Mark J.                   | M.A.   | Lecturer                        | Psychology                             | 1.00 | 40,000.00 | 2021-2022 |
| R | Stigler-Granados,<br>Paula S.    | Ph.D.  | Lecturer                        | Health Administration                  | .20  | 5,000.00  | Fall 2021 |
| R | Stingley, Katherine              | M.F.A. | Lecturer                        | English                                | .75  | 24,391.68 | 2021-2022 |
| R | Surovell, Jonathan               | Ph.D.  | Lecturer                        | Philosophy                             | 1.00 | 43,283.20 | 2021-2022 |
|   |                                  |        |                                 |  |      |           |           |
| R | Synnestvedt, Cedric              |        | Lecturer                        | English                                | .75  | 25,086.21 | 2021-2022 |
| Ν | Thompson, Seth A.                | Ph.D.  | Lecturer                        | Philosophy                             | 1.00 | 47,790.00 | 2021-2022 |
| R | Thomson, James                   | M.F.A. | Lecturer                        | English                                | 1.00 | 15,913.50 | Fall 2021 |
| R | Townsend, Christi                | Ph.D.  | Senior Lecturer                 | Geography and Environmental<br>Studies | 1.00 | 54,590.00 | 2021-2022 |
| R | van der Kolk,<br>Dolores A.      | Ph.D.  | Senior Lecturer                 | Geography and Environmental<br>Studies | 1.00 | 51,669.31 | 2021-2022 |
| Ν | VandenBroek,<br>Angela K.        | Ph.D.  | Assistant Professor             | Anthropology                           | 1.00 | 70,125.00 | 2021-2022 |
| R | VanderLind, Blake                | M.A.   | Lecturer                        | English                                | 1.00 | 15,000.00 | Fall 2021 |
| R | Varacalli, Thomas                | Ph.D.  | Senior Lecturer                 | Political Science                      | 1.00 | 51,081.50 | 2021-2022 |
| R | Velasquez, Gloria                | M.A.   | Senior Lecturer                 | World Languages and Literatures        | 1.00 | 48,146.43 | 2021-2022 |
|   |                                  |        |                                 |  |      |           |           |
| R | Villanueva-Eguia-<br>Lis, Susana | Ph.D.  | Senior Lecturer                 | World Languages and Literatures        | 1.00 | 45,003.43 | 2021-2022 |
| R | Villarreal, Tina                 | M.S.   | Senior Lecturer                 | Sociology                              | 1.00 | 45,925.24 | 2021-2022 |
| _ |                                  |        | Associate Professor             | Political Science                      |      |           |           |
| R | Wallace, Marc A.                 | Ph.D.  | of Practice                     |  | 1.00 | 72,356.52 | 2021-2022 |
| R | Wallenstein, Eric                | Ph.D.  | Lecturer                        | English                                | .75  | 25,086.28 | 2021-2022 |
| R | Watson, Lorena C.                | M.Ed.  | Lecturer                        | Psychology                             | 1.00 | 41,865.45 | 2021-2022 |
|   |                                  |        |                                 |  |      |           |           |

| Ν   | Wernette, Shelly J.        | Ph.D.           | Senior Lecturer        | Geography and Environmental Studies | 1.00 | 51,500.00  | 2021-2022 |
|-----|----------------------------|-----------------|------------------------|-------------------------------------|------|------------|-----------|
| Ν   | Wheatland, Casey           | M.A.            | Lecturer               | Political Science                   | 1.00 | 45,000.00  | 2021-2022 |
| R   | Whitehawk, Michael         | M.A.            | Senior Lecturer        | Sociology                           | 1.00 | 45,388.23  | 2021-2022 |
| R   | Wiegman, Isaac T.          | Ph.D.           | Lecturer               | Philosophy                          | 1.00 | 43,577.71  | 2021-2022 |
| R   | Williams, Justin W.        | Ph.D.           | Senior Lecturer        | Philosophy                          | 1.00 | 48,310.04  | 2021-2022 |
| R   | Williams, Luann E.         | M.A.            | Lecturer               | World Languages and Literatures     | 1.00 | 43,259.93  | 2021-2022 |
| R   |                            | M.A.            |                        |                                     | 1.00 |            | 2021-2022 |
|     | Wilson, Carolina           |                 | Senior Lecturer        | World Languages and Literatures     |      | 46,731.73  |           |
| R   | Wilson, Connor P.          | M.A.            |                        | English                             | 1.00 | 15,500.00  | Fall 2021 |
| R   | Wilson, Paul A.            | M.A.            | Senior Lecturer        | Philosophy                          | 1.00 | 49,522.19  | 2021-2022 |
| R   | Winchell, Anne E.          | M.F.A.          | Lecturer               | English                             | .75  | 26,291.64  | 2021-2022 |
| R   | Wivagg, Jonathan           | Ph.D.           | Senior Lecturer        | Sociology                           | .25  | 11,920.66  | 2021-2022 |
| COL | LEGE OF SCIENCE            | AND ENGIN       | IEERING                |                                     |      |            |           |
| R   | Abel, Michael G.           | Ph.D.           | Senior Lecturer        | Biology                             | 1.00 | 54,474.32  | 2021-2022 |
| R   | Ahlbach, Connor            | Ph.D.           | Lecturer               | Mathematics                         | 1.00 | 49,916.91  | 2021-2022 |
| R   | Allison, Jeffry C.         | Ph.D.           | Lecturer               | Chemistry and Biochemistry          | .75  | 41,233.33  | 2021-2022 |
| R   | Al-Tameemi,                | Ph.D.           | Lecturer               | Mathematics                         | 1.00 | 50,416.10  | 2021-2022 |
| IX. | Weam M.                    | т п. <b>D</b> . |                        | Mathematics                         | 1.00 | 50,410.10  | 2021-2022 |
| R   | Aspbury, Andrea            | Ph.D.           | Senior Lecturer        | Biology                             | 1.00 | 63,620.28  | 2021-2022 |
| R   | Balmer, Elizabeth          | Ph.D.           | Lecturer               | Mathematics                         | 1.00 | 44,756.85  | 2021-2022 |
| R   | Banta, Marilyn R.          | Ph.D.           | Senior Lecturer        | Biology                             | 1.00 | 60,823.99  | 2021-2022 |
| R   | Barrera III,               | Ph.D.           | Senior Lecturer        | Mathematics                         | 1.00 | 49,989.40  | 2021-2022 |
| R   | Roberto                    | FII.D.          |                        | Mathematics                         | 1.00 | 49,909.40  | 2021-2022 |
| R   | Barringer, Daniel          | M.S.            | Lecturer               | Physics                             | 1.00 | 51,669.40  | 2021-2022 |
| R   | Bergh, Joel J.             | Ph.D.           | Senior Lecturer        | Biology                             | 1.00 | 55,459.99  | 2021-2022 |
| R   | Betros, Glynda B.          | M.S.            | Senior Lecturer        | Mathematics                         | 1.00 | 50,775.59  | 2021-2022 |
| R   | Beverly, Harlan T.         | Ph.D.           | Lecturer               | Materials Science, Engineering,     | .50  | 51,500.04  | 2021-2022 |
| IX. | Deveny, Hanan T.           | TH.D.           | Leclurer               | and Commercialization               | .50  | 51,500.04  | 2021-2022 |
| R   | Bhattacharyya,<br>Sonalee  | Ph.D.           | Lecturer               | Mathematics                         | 1.00 | 49,916.91  | 2021-2022 |
| R   | Cabra, Henry               | Ph.D.           | Lecturer               | Ingram School of Engineering        | .75  | 43,316.29  | 2021-2022 |
| R   | Casey, Michael L.          | Ph.D.           | Senior Lecturer        | Ingram School of Engineering        | 1.00 | 67,776.39  | 2021-2022 |
| R   | Casstevens, John           | B.S.            | Professor of Practice  | Engineering Technology              | 1.00 | 115,360.05 | 2021-2022 |
|     |                            |                 |                        | <b>v v</b>                          |      |            |           |
| R   | Chakraborty,<br>Pritha     | Ph.D.           | Lecturer               | Mathematics                         | 1.00 | 48,966.27  | 2021-2022 |
| R   | Chase, Timothy M.          | Ph.D.           | Senior Lecturer        | Mathematics                         | 1.00 | 49,157.97  | 2021-2022 |
| R   | Compeau, Jr.,              | Ph.D.           | Professor of Practice  | Ingram School of Engineering        | 1.00 | 79,930.48  | 2021-2022 |
|     | Cecil Richard              |                 |                        |                                     |      |            |           |
| R   | Corrigan, Sean J.          | Ph.D.           | Senior Lecturer        | Mathematics                         | 1.00 | 49,989.40  | 2021-2022 |
| R   | Couvillion, Ellen B.       | M.S.            | Senior Lecturer        | Mathematics                         | 1.00 | 47,512.64  | 2021-2022 |
| R   | Crawford, Michele          | Ph.D.           | Lecturer               | Biology                             | 1.00 | 51,500.04  | 2021-2022 |
| R   | Dabbaghianamiri,<br>Maedeh | Ph.D.           | Lecturer               | Engineering Technology              | 1.00 | 55,528.41  | 2021-2022 |
| R   | Damin, Craig A.            | Ph.D.           | Lecturer               | Chemistry and Biochemistry          | 1.00 | 48,968.96  | 2021-2022 |
| R   | Davenport, Rachel          | Ph.D.           | Senior Lecturer        | Biology                             | 1.00 | 58,894.90  | 2021-2022 |
| R   | David, Wendi M.            | Ph.D.           | Senior Lecturer        | Chemistry and Biochemistry          | 1.00 | 61,201,46  | 2021-2022 |
| R   |                            | Ph.D.           |                        |                                     |      |            |           |
|     | Davidson, James            |                 | Lecturer               | Ingram School of Engineering        | .75  | 20,643.50  | Fall 2021 |
| R   | Dharmasiri,<br>Sunethra    | Ph.D.           | Senior Lecturer        | Biology                             | 1.00 | 55,305.09  | 2021-2022 |
| R   | Dorman, Walter A.          | M.S.            | Senior Lecturer        | Mathematics                         | 1.00 | 53,007.52  | 2021-2022 |
| R   | Edwards-Bruner,            | Ph.D.           | Lecturer               | Physics                             | 1.00 | 51,110.23  | 2021-2022 |
| IX. | Christopher R.             | TH.D.           | Ecclurer               | T Trysics                           | 1.00 | 51,110.25  | 2021-2022 |
| R   | Eslami,                    | Ph.D.           | Associate Professor of | Engineering                         | 1.00 | 94,760.07  | 2021-2022 |
| П   |                            | FII.D.          |                        | Engineering                         | 1.00 | 94,700.07  | 2021-2022 |
| Б   | Mohammadreza               |                 | Practice               | Mathematica                         | 1 00 | 50 440 40  | 0004 0000 |
| R   | Farnsworth,                | Ph.D.           | Senior Lecturer        | Mathematics                         | 1.00 | 50,146.10  | 2021-2022 |
| -   | Cameron L.                 | MO              | Operation Local        |                                     | 4 00 | 47 047 74  | 0004 0000 |
| R   | Gerlofs, Maureen           | M.S.            | Senior Lecturer        | Mathematics                         | 1.00 | 47,917.74  | 2021-2022 |
| R   | Gholoom, Husain            | M.S.            | Senior Lecturer        | Computer Science                    | 1.00 | 57,591.26  | 2021-2022 |
| R   | Godinez Salomon,           | Ph.D.           | Lecturer               | Chemistry and Biochemistry          | .25  | 12,617.58  | 2021-2022 |
| -   | Jose Fernando              |                 | - · ·                  |                                     |      |            |           |
| R   | Gray, Joel W.              | Ph.D.           | Senior Lecturer        | Chemistry and Biochemistry          | 1.00 | 58,000.00  | 2021-2022 |
|     |                            |                 |                        |                                     |      |            |           |

| R   | Gronberg, Sharon    | Ph.D.  | Senior Lecturer       | Mathematics                  | 1.00 | 71,601.01  | 2021-2022   |
|-----|---------------------|--------|-----------------------|------------------------------|------|------------|-------------|
| R   | Gutt-Lehr, Joanna   | M.S.   | Senior Lecturer       | Mathematics                  | 1.00 | 42,593.05  | 2021-2022   |
| R   | Hatipkarasulu,      | Ph.D.  | Senior Lecturer       | Engineering Technology       | 1.00 | 63,860.01  | 2021-2022   |
|     | Guntulu S.          |        |                       |                              |      | ,          |             |
| R   | Healey, Vivian O.   | Ph.D.  | Lecturer              | Mathematics                  | 1.00 | 56.650.08  | 2021-2022   |
|     |                     |        |                       |                              |      | ,          |             |
| R   | Hinkle, Lee B.      | M.S.   | Lecturer              | Computer Science             | .20  | 6,193.15   | Fall 2021   |
| R   | Hinkle, Lee B.      | M.S.   | Lecturer              | Ingram School of Engineering | .75  | 45,280.55  | 2021-2022   |
| R   | Holder, Floyd W.    | M.B.A. | Professor of Practice | Engineering Technology       | 1.00 | 115,360.05 | 2021-2022   |
| R   | Holland, Cory L.    | Ph.D.  | Senior Lecturer       | Chemistry and Biochemistry   | .75  | 37,829.24  | 2021-2022   |
| R   | Holtz, Susan L.     | Ph.D.  | Senior Lecturer       | Physics                      | 1.00 | 54,941.43  | 2021-2022   |
|     |                     |        |                       |                              |      | ,          |             |
| R   | Hussain, Chetak     | Ph.D.  | Lecturer              | Mathematics                  | 1.00 | 49,817.99  | 2021-2022   |
| R   | Hussain,            | Ph.D.  | Lecturer              | Physics                      | 1.00 | 53,560.02  | 2021-2022   |
|     | Mozammel            |        |                       |                              |      |            |             |
| R   | loudina, Vera       | Ph.D.  | Senior Lecturer       | Mathematics                  | 1.00 | 46,157.46  | 2021-2022   |
| R   | Irvin, David J.     | Ph.D.  | Lecturer              | Chemistry and Biochemistry   | 1.00 | 57,680.07  | 2021-2022   |
| R   | Jaracz, Jaroslaw    | Ph.D.  | Lecturer              | Mathematics                  | 1.00 | 49,916.91  | 2021-2022   |
|     | •                   |        |                       |                              |      |            |             |
| R   | Johnson, David R.   | Ph.D.  | Lecturer              | Biology                      | 1.00 | 53,336.52  | 2021-2022   |
| R   | Jones, Theresa L.   | Ph.D.  | Senior Lecturer       | Mathematics                  | 1.00 | 46.386.33  | 2021-2022   |
| R   | Kakirde, Kavita S.  | Ph.D.  | Senior Lecturer       | Biology                      | 1.00 | 59,369.25  | 2021-2022   |
| R   | Kim, Yong Je        | Ph.D.  | Senior Lecturer       | Engineering Technology       | 1.00 | 66,950.07  | 2021-2022   |
| R   | King, Hailey R.     | M.S.   | Lecturer              | Mathematics                  | 1.00 | 46,986.20  | 2021-2022   |
|     |                     |        |                       |                              |      |            |             |
| R   | King, Harold W.     | Ph.D.  | Lecturer              | Mathematics                  | 1.00 | 49,919.91  | 2021-2022   |
| R   | Knittel, Jarred L.  | M.S.   | Senior Lecturer       | Mathematics                  | 1.00 | 43,766.91  | 2021-2022   |
| R   | Koh, Lee-Song       | Ph.D.  | Senior Lecturer       | Computer Science             | 1.00 | 65,369.81  | 2021-2022   |
| R   | Kumar, Manish       | Ph.D.  | Senior Lecturer       | Biology                      | 1.00 | 54,464.03  | 2021-2022   |
| R   | Lancaster, Kelly V. | Ph.D.  | Lecturer              | Chemistry and Biochemistry   | .75  | 40,500.00  | 2021-2022   |
| R   | Lee, Anica D.       | Ph.D.  | Lecturer              | Biology                      | 1.00 | 53,869.82  | 2021-2022   |
|     |                     |        |                       |                              |      |            |             |
| R   | Lek, Devanda R.     | Ph.D.  | Lecturer              | Engineering Technology       | 1.00 | 55,528.41  | 2021-2022   |
| R   | Lemke, Maureen      | M.A.   | Senior Lecturer       | Biology                      | 1.00 | 58,878.77  | 2021-2022   |
| R   | Li, Liang           | Ph.D.  | Lecturer              | Engineering                  | .75  | 19,364.70  | 2021-2022   |
| R   | Limmer, Douglas     | Ph.D.  | Lecturer              | Mathematics                  | 1.00 | 42,571.64  | 2021-2022   |
| R   | Lokhande, Krushi    | M.S.   | Lecturer              | Engineering Technology       | 1.00 | 55,528.41  | 2021-2022   |
| R   | Londa, Michelle     | Ph.D.  | Associate Professor   | Ingram School of Engineering | 1.00 | 70,685.32  | 2021-2022   |
| Г   | Londa, Michelle     | FII.D. |                       | Ingram School of Engineering | 1.00 | 70,005.52  | 2021-2022   |
| _   |                     |        | of Practice           | •• •• ••                     |      |            |             |
| R   | Lowe, Shane A.      | M.Ed.  | Senior Lecturer       | Mathematics                  | 1.00 | 43,557.87  | 2021-2022   |
| R   | Lunk, Brandon R.    | Ph.D.  | Lecturer              | Physics                      | 1.00 | 53,420.50  | 2021-2022   |
| R   | Mahato, Dip N.      | Ph.D.  | Lecturer              | Physics                      | 1.00 | 53,560.02  | 2021-2022   |
| R   | Mastroleo, Ricardo  | Ph.D.  | Lecturer              | Physics                      | 1.00 | 53,553.34  | 2021-2022   |
| R   | Mazumder, Mithil    | Ph.D.  | Lecturer              | Engineering Technology       | 1.00 | 55,528.41  | 2021-2022   |
|     |                     |        |                       | <b>U U</b>                   |      |            |             |
| R   | McCabe, Glenn A.    | M.S.   | Lecturer              | Mathematics                  | 1.00 | 42,079.77  | 2021-2022   |
| R   | McVey III, William  | M.S.   | Senior Lecturer       | Chemistry and Biochemistry   | 1.00 | 50,471.72  | 2021-2022   |
| Ν   | Muci-Kuchler,       | Ph.D.  | Professor             | Ingram School of Engineering | 1.00 | 78,888.89  | Spring 2022 |
|     | Karim               |        |                       |                              |      |            |             |
| Ν   | Nassar, Omneya      | Ph.D.  | Lecturer              | Chemistry and Biochemistry   | 1.00 | 48,000.00  | 2021-2022   |
| R   | Nie, Bikai          | Ed.D.  | Senior Lecturer       | Mathematics                  | 1.00 | 43,678.47  | 2021-2022   |
|     |                     |        |                       |                              |      |            |             |
| R   | Nierth, Erica N.    | Ph.D.  | Senior Lecturer       | Biology                      | 1.00 | 57,983.29  | 2021-2022   |
| R   | Ojeda-Ruiz, Ivan    | Ph.D.  | Senior Lecturer       | Mathematics                  | 1.00 | 49,892.43  | 2021-2022   |
| R   | Omar, Mohamed       | Ph.D.  | Senior Lecturer       | Mathematics                  | 1.00 | 54,979.35  | 2021-2022   |
| R   | Palacios, Joaquin   | Ph.D.  | Senior Lecturer       | Computer Science             | 1.00 | 66,493.71  | 2021-2022   |
| R   | Palomino, Jennifer  | Ph.D.  | Senior Lecturer       | Physics                      | 1.00 | 54,731.56  | 2021-2022   |
| R   | Patterson, Donald   | Ph.D.  | Senior Lecturer       | Chemistry and Biochemistry   | 1.00 | 57,274.23  | 2021-2022   |
|     |                     |        |                       |                              |      |            |             |
| R   | Patterson, Mary J.  | Ph.D.  | Senior Lecturer       | Chemistry and Biochemistry   | 1.00 | 58,414.81  | 2021-2022   |
| R   | Pedrozo, Hugo A.    | Ph.D.  | Lecturer              | Biology                      | 1.00 | 53,336.52  | 2021-2022   |
| R   | Pesthy, Carolyn     | Ph.D.  | Senior Lecturer       | Biology                      | 1.00 | 60,434.37  | 2021-2022   |
| R   | Peterson, Michael   | M.Ed.  | Senior Lecturer       | Mathematics                  | 1.00 | 45,769.14  | 2021-2022   |
| R   | Pool, William R.    | M.S.T. | Senior Lecturer       | Engineering Technology       | 1.00 | 60,175.92  | 2021-2022   |
| R   | Puente, Philip C.   | Ph.D.  | Lecturer              | Mathematics                  | 1.00 | 50,416.10  | 2021-2022   |
|     |                     |        |                       |                              |      |            |             |
| Ν   | Quintino,           | M.S.   | Lecturer              | Mathematics                  | 1.00 | 49,384.00  | 2021-2022   |
|     | Fernando            |        |                       |                              |      |            |             |
| R   | Rastogi, Shiva K.   | Ph.D.  | Lecturer              | Chemistry and Biochemistry   | 1.00 | 49,440.06  | 2021-2022   |
| Ν   | Ray, Amy E.         | M.S.   | Lecturer              | Physics                      | 1.00 | 51,903.00  | 2021-2022   |
| R   | Ray, Stephen P.     | Ph.D.  | Lecturer              | Physics                      | 1.00 | 51,419.76  | 2021-2022   |
| ••• |                     |        |                       | ,                            |      | 2.,        |             |
|     |                     |        |                       |                              |      |            |             |

| N   | Rebrovich, Jackson     |          | Lecturer                           | Mathematics                     | 1.00 | 49,384.00 | 2021-2022 |
|-----|------------------------|----------|------------------------------------|---------------------------------|------|-----------|-----------|
| R   | Rosas-Vega,            | Ph.D.    | Senior Lecturer                    | Ingram School of Engineering    | 1.00 | 58,589.45 | 2021-2022 |
| _   | Rosario                |          |                                    |                                 |      |           |           |
| R   | Rosenwasser,           | M.S.     | Lecturer                           | Mathematics                     | 1.00 | 46,226.43 | 2021-2022 |
| _   | Alana                  |          |                                    |                                 |      |           |           |
| R   | Scolfaro, Luisa M.     | Ph.D.    | Senior Lecturer                    | Physics                         | 1.00 | 66,849.02 | 2021-2022 |
| R   | Seaman, Jill M.        | Ph.D.    | Senior Lecturer                    | Computer Science                | 1.00 | 68,502.88 | 2021-2022 |
| R   | Shahin,                | M.S.     | Lecturer                           | Ingram School of Engineering    | 1.00 | 54,784.03 | 2021-2022 |
|     | Mohammad               |          |                                    |                                 |      |           |           |
| R   | Sharma, Vatsalya       | M.S.     | Lecturer                           | Engineering Technology          | 1.00 | 55,528.31 | 2021-2022 |
| R   | Shroff, Piyush R.      | Ph.D.    | Senior Lecturer                    | Mathematics                     | 1.00 | 50,684.18 | 2021-2022 |
| R   | Shroyer, Leslie A.     | M.S.     | Senior Lecturer                    | Mathematics                     | 1.00 | 45,547.21 | 2021-2022 |
| R   | Smith, Daniel A.       | M.S.     | Senior Lecturer                    | Biology                         | 1.00 | 54,484.05 | 2021-2022 |
| R   | Spencer, Bobbi J.      | Ph.D.    | Assistant Professor<br>of Practice | Engineering Technology          | 1.00 | 66,127.54 | 2021-2022 |
| R   | Summers, Mark T.       | M.S.T.   | Lecturer                           | Ingram School of Engineering    | 1.00 | 58,371.05 | 2021-2022 |
| R   | Swartz, Craig H.       | Ph.D.    | Research Assistant                 | Materials Science, Engineering, | 1.00 | 40,978.59 | 2021-2022 |
|     |                        |          | Professor                          | and Commercialization           |      | -,        |           |
| R   | Talley, Austin B.      | Ph.D.    | Assistant Professor                | Ingram School of Engineering    | 1.00 | 67,382.42 | 2021-2022 |
|     | <b>,</b>               |          | of Practice                        | 5 5 5                           |      |           |           |
| R   | Taylor, Sunni J.       | Ph.D.    | Lecturer                           | Biology                         | .50  | 25,792.47 | 2021-2022 |
| R   | Train, Abby M.         | D.Ed.    | Senior Lecturer                    | Mathematics                     | 1.00 | 51,239.73 | 2021-2022 |
| R   | Vargas, Micaela        | Ph.D.    | Lecturer                           | Biology                         | 1.00 | 53,045.07 | 2021-2022 |
| R   | Vinciguerra,           | Ph.D.    | Lecturer                           | Chemistry and Biochemistry      | 1.00 | 48,319.50 | 2021-2022 |
|     | Brittany M.            |          |                                    |                                 |      |           |           |
| R   | Viswanathan,           | Ph.D.    | Ingram Professor                   | Ingram School of Engineering    | .50  | 34,399.99 | 2021-2022 |
|     | Vishu R.               |          |                                    |                                 |      |           |           |
| R   | Walker, Amanda N.      | M.S.     | Senior Lecturer                    | Mathematics                     | 1.00 | 42,237.64 | 2021-2022 |
| R   | Walter, Scott T.       | Ph.D.    | Senior Lecturer                    | Biology                         | 1.00 | 54,387.64 | 2021-2022 |
| R   | Walters, Jerel B.      | M.B.A.   | Lecturer                           | Ingram School of Engineering    | 1.00 | 55,600.06 | 2021-2022 |
| R   | Webre, Whitney A.      | Ph.D.    | Lecturer                           | Chemistry and Biochemistry      | 1.00 | 49,440.06 | 2021-2022 |
| R   | Welker, Mark W.        | M.S.Eng. | Lecturer                           | Ingram School of Engineering    | 1.00 | 59,487.62 | 2021-2022 |
| R   | Westbrook, Thersa      | Ph.D.    | Senior Lecturer                    | Mathematics                     | 1.00 | 56,390.05 | 2021-2022 |
| Ν   | Willoughby, Duke       | M.S.     | Lecturer                           | Chemistry and Biochemistry      | 1.00 | 54,000.00 | 2021-2022 |
| R   | Winek, Gary J.         | Ph.D.    | Professor Emeritus                 | Engineering Technology          | 1.00 | 53,338.68 | Fall 2021 |
| R   | Woytek, Kelly J.       | Ph.D.    | Senior Lecturer                    | Biology                         | 1.00 | 53,368.96 | 2021-2022 |
| R   | Xiao, Bin              | Ph.D.    | Lecturer                           | Engineering Technology          | 1.00 | 60,392.38 | 2021-2022 |
| R   | Xiao, Jun              | D.Sc.    | Lecturer                           | Physics                         | 1.00 | 51,110.23 | 2021-2022 |
| Ν   | Yeon, Jung Heum        | Ph.D.    | Assistant Professor                | Ingram School of Engineering    | 1.00 | 90,000.00 | 2021-2022 |
|     | ý <b>U</b>             |          |                                    | 5 5 5                           |      | ,         |           |
| HON | ORS COLLEGE            |          |                                    |                                 |      |           |           |
| R   | Haas, Ronny M.         | Ph.D.    | Senior Lecturer                    | Honors College                  | 1.00 | 51,946.85 | 2021-2022 |
| R   | Morille, Jordan W.     | M.F.A.   | Lecturer                           | Honors College                  | 1.00 | 48,700.13 | 2021-2022 |
| R   | Roehl, Emily A.        | Ph.D.    | Lecturer                           | Honors College                  | 1.00 | 49,439.96 | 2021-2022 |
| R   | Tschirhart, Peter      | Ph.D.    | Senior Lecturer                    | Honors College                  | 1.00 | 84,872.04 | 2021-2022 |
|     |                        |          |                                    | -                               |      |           |           |
|     | <b>/ERSITY COLLEGE</b> |          |                                    |                                 |      |           |           |
| R   | Chrans, Lisa J.        | M.A.     | Senior Lecturer                    | University College              | 1.00 | 56,748.80 | 2021-2022 |
| R   | Guel, Autumn B.        | M.S.I.S. | Senior Lecturer                    | University College              | 1.00 | 50,700.22 | 2021-2022 |
| R   | Nielson Vargas,        | Ph.D.    | Senior Lecturer                    | University College              | 1.00 | 56,731.50 | 2021-2022 |
|     | Erika K.               |          |                                    |                                 |      |           |           |
| R   | Roethler, Jeremy       | Ph.D.    | Senior Lecturer                    | University College              | 1.00 | 57,963.91 | 2021-2022 |
|     |                        |          |                                    |                                 |      |           |           |

### LAMAR INSTITUTE OF TECHNOLOGY November 2021

### FACULTY PERSONNEL CHANGES

### ADDITIONS

- 1. Swope, Margaret, M.Ed., Department Chair, General Education/Developmental Studies, effective 8/1/2021
- 2. Hill, Royace, A.A.S., Instructor I, Technology, effective 9/1/2021
- 3. Menn-Williams, Antonio, A.A.S., Instructor I, Technology, effective 9/1/2021
- 4. Sams, Christopher, M.S., Instructor I, General Education/Developmental Studies, effective 9/1/2021
- 5. Tanner, Shannon, M.A., Instructor I, General Education/Developmental Studies, effective 9/1/2021

### RESIGNATIONS

- 1. Lanoue, Stephanie, M.A., Instructor III, effective 10/05/2021
- 2. Noble, Margaret, A.A.S., Instructor I, effective 9/29/2021

### RETIREMENTS

1. None To Report

### LEAVE OF ABSENCE

- 1. Harrell, Lisa, B.S., Instructor III, went on leave effective 8/23/2021, returned from leave effective 8/23/2021
- 2. Cobb, Tena, A.A.S., Instructor II, went on leave effective 9/28/2021, returned from leave effective 9/28/2021
- 3. DeMoss, Michelle, B.S., Instructor I, will go on leave effective 10/12/2021, will return effective 10/16/2021

### **NON-REAPPOINTMENTS**

1. None to report

### CHANGES IN STATUS/TITLE

1. None to report

### WITH TENURE

1. None to report

#### PROMOTION

- 1. Mitchell, Nicole, M.S., Instructor II to Department Chair Public Service and Safety (PBSS), effective 8/16/2021
- 2. Mason, Kenneth, M.S., Associate Dean of Academics, effective 8/16/2021
- 3. Hughes, Sharon, A.A.S., Emergency Medical Coordinator, Public Service and Safety (PBSS), effective 8/17/2021
- 4. Monse-Thompson, Jolene, B.A.A.S., Director Emergency Medical Services, Public Service and Safety (PBSS), 8/17/2021

### OTHER

1. Swope, Margaret, M.Ed. transferred from Lamar University to LIT, General Education/Developmental Studies department as the Department Chair.

# RECOMMENDATION FOR RE-EMPLOYMENT OF FULL-TIME FACULTY FOR 2021-2022:

|                                     | TITLE          | DEGREE           | TENURE | YEARS    |
|-------------------------------------|----------------|------------------|--------|----------|
| Allied Health & Science:            | Instructor II  |                  | No     | 15       |
| Welch, Allen (Chair)                | Instructor II  | B.A.A.S.<br>D.C. | Yes    | 15<br>13 |
| Barron, Bryan<br>Barrow, Brenda     | Instructor IV  | M.Ed.            | Yes    | 30       |
| Boland, Deena                       | Instructor I   | B.S.             | No     | 1        |
|                                     | Instructor IV  | ы.з.<br>M.S.     | Yes    | 21       |
| Brown, Deborah<br>Cobb, Tena        | Instructor II  | A.A.S.           | Yes    | 11       |
| DeMoss, Michelle                    | Instructor I   | M.S.             | Yes    | 5        |
| Deranieri, Dianne                   | Instructor II  | A.A.S.           | Yes    | 15       |
| Flynn, Casey                        | instructor I   | A.A.S.<br>A.A.S. | No     | 0        |
| Green, Samantha                     | Instructor II  | M.P.H.           | Yes    | 12       |
| Harrell, Lisa                       | Instructor III | B.S.             | Yes    | 12       |
| Lanoue, Stephanie                   | Instructor III | М.А.             | Yes    | 15       |
| Lewis, Shunetta                     | Instructor I   | B.G.S.           | Yes    | 8        |
| Mann, Melissa                       | Instructor II  | A.A.S.           | Yes    | 8        |
| McKinley, Cynthia                   | Instructor IV  | B.A.A.S.         | Yes    | 24       |
| McMahon, Gina                       | Instructor III | A.A.S.           | Yes    | 17       |
| Mendoza, Kristina                   | Instructor I   | D.D.S.           | Yes    | 4        |
| Nance, Sheryl                       | Instructor IV  | B.A.A.S.         | Yes    | 27       |
| Neal, Bryan                         | Instructor I   | B.S.             | Yes    | 4        |
| Newby, Vicki                        | Instructor IV  | B.S.             | Yes    | 24       |
| Rashall, Stacee                     | Instructor I   | A.A.S.           | No     | 2        |
| Rogers, Lori                        | Instructor II  | B.S.             | Yes    | 12       |
| Sandusky, Renee                     | Instructor I   | B.S.             | Yes    | 7        |
| Smith, April                        | Instructor II  | A.A.S.           | Yes    | 8        |
| Stinebrickner, Lacey                | Instructor II  | A.A.S.           | Yes    | 11       |
| Taylor, Stacy                       | Instructor III | A.A.S.           | Yes    | 11       |
| Thornton, Griselda                  | Instructor I   | A.A.S.           | No     | 0        |
| Tuguta, Fadhili                     | Instructor I   | M.S.             | Yes    | 4<br>4   |
| Waldrep, Staci                      | Instructor IV  | M.S.             | Yes    | 21       |
| Whittaker, Reginald                 | Instructor I   | M.H.S.           | Yes    | 5        |
| Williams, Gail                      | Instructor IV  | M.S.             | Yes    | 29       |
|                                     |                | mer              | 100    | 20       |
| Business Technologies:              |                |                  |        |          |
| Arnold-Calder, Lauri (Chair)        | Instructor III | M.Ed.            | Yes    | 17       |
| Carson, Sharon                      | Instructor III | M.Ed.            | Yes    | 17       |
| Cobb, Bonnie                        | Instructor I   | B.S.             | No     | 4        |
| Hudnall, Stephen                    | Instructor II  | A.A.S.           | Yes    | 8        |
| Joiner, Steven                      | Instructor I   | M.B.A.           | No     | 3        |
| Jones, Tamalla                      | Instructor I   | M.B.A.           | No     | 3        |
| Perkins, Gary                       | Instructor I   | A.A.S.           | No     | 0        |
| Stanley, Cheri                      | Instructor I   | M.S.             | No     | 0        |
| Storbeck, Tim                       | Instructor II  | B.A.A.S.         | Yes    | 19       |
| Wilsker, Ira                        | Instructor IV  | M.B.A.           | Yes    | 44       |
| General Education & Developmental S | <u>tudies</u>  |                  |        |          |
| Swope, Margaret (Chair)             | Instructor     | M.Ed.            | No     | 0        |
| Abedelwahab, Widad                  | Instructor II  | M.Ed.            | Yes    | 8        |

| Brown, Cheylen<br>Burnside, Donna<br>Celeste, Renee<br>Cobb, Joshua<br>De la Rosa, Alfred<br>Garza, Andrew<br>Henry, Bradd<br>Marshall, Vicki<br>McClelland, Rita<br>Mires, Nicholas<br>Partain, Trudie<br>Rawls, James<br>Ridley, Sarah<br>Rueda, Emily<br>Sams, Christopher<br>Sizemore, William<br>Spencer, Tracy<br>Tanner, Shannon                             | Instructor I<br>Instructor II<br>Instructor II<br>Instructor II<br>Instructor II<br>Instructor II                  | M.A.<br>M.A.<br>M.A.<br>M.S.<br>M.S.<br>M.S.<br>M.Ed.<br>Ed.D.<br>M.A.<br>M.A.<br>M.A.<br>M.A.<br>M.S.<br>M.S.<br>M.A.<br>Ph.D.<br>M.A.                          | No<br>No<br>Yes<br>Yes<br>Yes<br>Yes<br>No<br>Yes<br>No<br>Yes<br>No<br>Yes<br>No   | 0<br>3<br>3<br>17<br>6<br>8<br>4<br>21<br>2<br>6<br>3<br>0<br>19<br>0<br>12<br>24<br>0 |
|---|--|--|---|--|
| Mitchell, Nicole (Chair)<br>White, Dennis   | Instructor II<br>Instructor III  | M.S.<br>M.S.   | Yes<br>Yes  | 7<br>17  |
| Technology:<br>W. Parker, Tiffany (Chair)<br>Campbell, Brent<br>Day, Thomas<br>Grissom, Darrell<br>Hargrave, Minus<br>Harris, Leslie<br>Hill, Royce<br>Hoke, Chelsea<br>Jacobs, Weldon<br>Liedy, Michael<br>Menn-Williams, Antonio<br>Matak III, Pete<br>Neely, Edgar<br>Noble, Margaret<br>Parrack, Brian<br>Pousson, Johnny<br>Spooner, Stanley<br>Worry, Valerie | Instructor I<br>Instructor IV<br>Instructor I<br>Instructor I<br>Instructor I<br>Instructor I<br>Instructor I<br>Instructor I<br>Instructor I<br>Instructor II<br>Instructor II<br>Instructor II<br>Instructor II<br>Instructor II | B.A.A.S.<br>M.S.<br>B.S.<br>A.A.S.<br>A.A.S.<br>N/A<br>A.A.S.<br>B.S.<br>B.A.A.S.<br>B.A.A.S.<br>A.A.S.<br>A.A.S.<br>A.A.S.<br>A.A.S.<br>A.A.S.<br>B.S.<br>Ed.D. | Yes<br>Yes<br>No<br>Yes<br>No<br>Yes<br>No<br>Yes<br>Yes<br>No<br>Yes<br>Yes<br>Yes | 7<br>4<br>21<br>34<br>3<br>0<br>6<br>23<br>0<br>0<br>43<br>21<br>3<br>4<br>8<br>6<br>9 |

# SPRING 2021 FACULTY NOT REPORTED PREVIOUSLY FACULTY APPOINTMENTS, New (N) and Renewal (R)

|    |                           |        |           |                | %FT |          |           |  |  |  |
|----|---------------------------|--------|-----------|----------------|-----|----------|-----------|--|--|--|
|    | Name                      | Degree | Rank      | Program        | Е   | Salary   | Period    |  |  |  |
|    |                           |        |           |                |     |          |           |  |  |  |
| AL | ALLIED HEALTH AND SCIENCE |        |           |                |     |          |           |  |  |  |
| R  | Adams, Mark               | A.A.S. | Adjunct   | Sonography     | .35 | \$10,080 | Fall 2021 |  |  |  |
| R  | Alford, Nathaniel         | MD.med | Adjunct   | Respiratory    | .14 | \$3,000  | Fall 2021 |  |  |  |
| R  | Armstrong, Harriet        | D.M.D. | Adjunct   | Dental Hygiene | .03 | \$1,440  | Fall 2021 |  |  |  |
| R  | Barron, Bryan             | D.C.   | Instr. II | Biology        | .20 | \$2,160  | Fall 2021 |  |  |  |
| R  | Bland, Lisa               | A.A.S. | Adjunct   | Radiology      | .28 | \$8,190  | Fall 2021 |  |  |  |

| R  | Browning, Tami       | A.A.S.           | Adjunct    | Dental Hygiene          | .18         | \$4,020            | Fall 2021              |
|----|----------------------|------------------|------------|-------------------------|-------------|--------------------|------------------------|
| R  | Burke, Shannon       | D.C.             | Adjunct    | Biology                 | .25         | \$6,480            | Fall 2021              |
| R  | Cobb, Tena           | A.A.S.           | Instr. II  | Health Info Tech        | 1.00        | \$1,440            | Fall 2021              |
| R  | Cross, Deborah       | B.S.             | Adjunct    | Health Info Tech        | .30         | \$4,680            | Fall 2021              |
| R  | Cruz, Tiffanie       | A.A.S.           | Adjunct    | Child Care Dev          | .30         | \$4,320            | Fall 2021              |
| R  | Daleo, Melanie       | M.S.             | Adjunct    | Biology                 | .25         | \$6,480            | Fall 2021              |
| Ν  | Davis, Danielle      | A.A.S.           | Adjunct    | Dental Hygiene          | .14         | \$3,120            | Fall 2021              |
| R  | Dinh, Tuyet          | B.S.             | Adjunct    | Dental Hygiene          | .06         | \$1,320            | Fall 2021              |
| R  | Dupuis, Nichole      | A.A.S.           | Adjunct    | Radiology               | .43         | \$12,285           | Fall 2021              |
| R  | Ebarb, Rebecca       | A.A.S.           | Adjunct    | Dental Hygiene          | .14         | \$3,120            | Fall 2021              |
| R  | Falcone, Della       | A.A.S.           | Adjunct    | Radiology               | .43         | \$12,285           | Fall 2021              |
| R  | Ferguson, Katherine  | B.S.             | Adjunct    | Dental Hygiene          | .20         | \$4,290            | Fall 2021              |
| R  | Garrett, Coya        | M.Ed.            | Adjunct    | Pharm Tech              | .15         | \$2,700            | Fall 2021              |
| R  | German, Terri        | D.D.S.           | Adjunct    | Dental Hygiene          | .03         | \$1,440            | Fall 2021              |
| R  | Grass, Connie        | D.C.             | Visit.Fac. | Biology                 | .20         | \$2,160            | Fall 2021              |
| R  | Gregory, Larry       | B.S.             | Adjunct    | Chemistry               | .25         | \$6,480            | Fall 2021              |
| Ν  | Gross, Katelin       | A.A.S.           | Instr.I    | Biology                 | .28         | \$8,190            | Fall 2021              |
| Ν  | Guo, Zhifo           | Ph.D.            | Adjunct    | Chemistry               | .15         | \$4,320            | Fall 2021              |
| R  | Lanoue, Stephanie    | M.A.             | Instr.II   | Respiratory             | .30         | \$3,240            | Fall 2021              |
| R  | Mirsa, Sukirti       | B.S.             | Adjunct    | Dental Hygiene          | .07         | \$1,680            | Fall 2021              |
| R  | Morgan, Harry        | B.A.             | Adjunct    | Biology                 | .25         | \$6,480            | Fall 2021              |
| R  | Nantz, William       | D.D.S.           | Adjunct    | Dental Hygiene          | .07         | \$3,120            | Fall 2021              |
| R  | Neal, Bryan          | B.A              | Instr. I   | Chemistry               | .50         | \$5,400            | Fall 2021              |
| R  | Newby, Vicki         | B.A.             | Instr. III | Chemistry               | .25         | \$2,700            | Fall 2021              |
| R  | Porter, Jackson      | D.D.S.           | Adjunct    | Dental Hygiene          | .04         | \$1,680            | Fall 2021              |
| R  | Rayner, Rose         | B.S.             | Instr. II  | Dental Hygiene          | .13         | \$2,850            | Fall 2021              |
| R  | Porter, Jackson      | D.D.S.           | Adjunct    | Dental Hygiene          | .04         | \$1,680            | Fall 2021              |
| R  | Stimson, Olivia      | A.A.S.           | Adjunct    | Respiratory             | .49         | \$8,820            | Fall 2021              |
| R  | Thornton, Griselda   | A.A.S.           | Adjunct    | Radiology               | .07         | \$1,215            | Fall 2021              |
| R  | Tuguta, Fadhili      | M.S.             | Instr. I   | Biology                 | .10         | \$1,080            | Fall 2021              |
| R  | Waldrep, Staci       | M.S.             | Adjunct    | Health Info Tech        | 1.32        | \$14,220           | 8 Week                 |
| R  | Whittaker, Reginald  | M.S.             | Instr.I    | OSHT                    | .02         | \$180              | Fall 2021              |
| R  | Wiggins, Robert      | D.D.S.           | Adjunct    | Dental Hygiene          | .11         | \$4,800            | Fall 2021              |
| R  | Williams, Peggy      | B.A.             | Adjunct    | OSHT                    | .25         | \$2,700            | Fall 2021              |
| R  | Williams, Roland     | D.D.S.           | Adjunct    | Dental Hygiene          | .07         | \$3,120            | Fall 2021              |
| DI | ISINESS TECHNOLOGIES |                  |            |                         |             |                    |                        |
| R  | Arnold-Calder, Lauri | M.Ed.            | Instr. III | Comp Network            | 1.67        | \$7,200            | Fall 2021              |
| R  | Arriaga, Megan       | M.Lu.<br>M.S.    | Adjunct    | Real Estate             | .15         | \$7,200<br>\$4,320 | 12-Week                |
| R  | Booth, Kara          | M.S.<br>M.B.A.   | Adjunct    | Economics               | .15         | \$4,320<br>\$4,320 | Fall 2021              |
| R  | Clayton, Adrienne    | м.в.а.<br>А.А.S. | Adjunct    | Culinary                | .15         | \$4,320<br>\$0     | Fall 2021              |
|    | -                    | А.А.S.<br>B.S.   | Instr. I   | Comp Network            | .30<br>1.73 |                    | Fall 2021<br>Fall 2021 |
| R  | Cobb, Bonnie         | в.з.<br>М.А.     |            | •                       |             | \$7,920<br>\$4,320 |                        |
| R  | Garib, Fran          |                  | Adjunct    | Economics               | .15         | \$4,320<br>\$0     | Fall 2021              |
| R  | Goolsbee, Shelia     | A.A.S.           | Adjunct    | Culinary<br>Roal Estate | .30<br>1 4  | \$0<br>\$4 320     | Fall 2021              |
| R  | Hudnall, Stephen     | A.A.S.           | Instr. II  | Real Estate             | 1.4         | \$4,320            | 8 Week                 |

| R | Jacobs, Sharon       | M. Ed.   | Instr. II  | Bus Comp Info   | 1.47 | \$5,040            | Fall 2021              |
|---|----------------------|----------|------------|-----------------|------|--------------------|------------------------|
| R | Joiner, Steven       | M.B.A.   | Instr. I   | Comp Network    | 1.67 | \$7,200            | Fall 2021              |
| R | Joiner, Susan        | B.B.A.   | Adjunct    | Comp Network    | .23  | \$6,480            | Fall 2021              |
| R | Jones, Tamalla       | M.B.A.   | Instr. I   | Accounting      | 1.47 | \$5,040            | Fall 2021              |
| R | Jordan, Joseph       | B.S.     | Adjunct    | Bus Comp Info   | .10  | \$5,040            | Fall 2021              |
| R | Kicak, Michael       | B.S.     | Adjunct    | Graphic Design  | .45  | \$10,800           | Fall 2021              |
| R | Meadows, Reese       | A.A.S.   | Adjunct    | Cosmetology     | .65  | \$0                | Fall 2021              |
| R | Papapavlou, Maria    | M.A.     | Adjunct    | Economics       | .08  | \$2,160            | Fall 2021              |
| R | Ritter, Andrea       | B.F.A.   | Adjunct    | Graphic Design  | .90  | \$0                | Fall 2021              |
| R | Siau, Tina           | M.B.A.   | Adjunct    | Bus Comp Info   | .15  | \$4,320            | Fall 2021              |
| R | Stanley, Cheri       | M.S.     | Instr. I   | Comp. Network   | 1.80 | \$8,640            | Fall 2021              |
| R | Stewart, Sean        | B.B.A.   | Adjunct    | Comp. Network   | .30  | \$7,200            | Fall 2021              |
| R | Storbeck, Timothy    | B.A.A.S. | Instr. II  | Comp. Network   | 1.67 | \$7,200            | Fall 2021              |
| R | Timana, Edson        | M.A.     | Adjunct    | Economics       | .08  | \$2,160            | Fall 2021              |
| R | Veron, Steven        | A.A.S.   | Adjunct    | Bus Comp Info   | .30  | \$7,200            | Fall 2021              |
| R | Year, Greg           | M.S.     | Adjunct    | Bus Comp Info   | .13  | \$3,240            | Fall 2021              |
|   |                      |          |            |                 |      |                    |                        |
|   | NERAL EDUCATION & D  | EVELOPME | ENT        |                 |      |                    |                        |
| R | Abedelwahab, Widad   | M.Ed.    | Instr. I   | Mathematics     | .53  | \$5,760            | Fall 2021              |
| R | Allen, Karol         | M.A.     | Adjunct    | College Success | .10  | \$2,880            | 8-Week                 |
| R | Allen, Karol         | M.A.     | Adjunct    | College Success | .05  | \$1,440            | 12-Week                |
| R | Bates, Christopher   | M.P.A.   | Adjunct    | Government      | .00  | \$4,320            | Fall 2021              |
| R | Bernhardt, Mona      | M.A.     | Adjunct    | Speech          | .15  | \$4,320            | Fall 2021              |
| R | Blain, Joyce         | M.A.     | Adjunct    | English         | .15  | \$2,160            | 12-Week                |
| R | Blain, Joyce         | M.A.     | Adjunct    | English         | .30  | \$4,320            | Fall 2021              |
| R | Calder, Kandi        | B.A.     | Adjunct    | College Success | .10  | \$2,880            | Fall 2021              |
| R | Cantu, Joseph        | M.Ed.    | Adjunct    | Dev. Math       | .10  | \$2,880            | Fall 2021              |
| R | Cathey, Kristyn      | M.A.     | Adjunct    | Speech          | .23  | \$6,480            | Fall 2021              |
| R | Celeste, Renee       | M.A.     | Instr. I   | History         | .60  | \$6,480            | Fall 2021              |
| R | Cobb, Joshua         | M.A.     | Instr. I   | Speech          | .40  | \$4,320            | Fall 2021              |
| R | Comer, Stephen       | B.S.     | Adjunct    | Dev. Math       | .20  | \$5,760            | Fall 2021              |
| R | Corbin, Bryan        | Ed.D.    | Adjunct    | Speech          | .08  | \$2,160            | Fall 2021              |
| R | Corbin, Bryan        | Ed.D.    | Adjunct    | Speech          | .08  | \$2,160            | 12-Week                |
| R | Courmier, Sharon     | M.A.     | Adjunct    | History         | .38  | \$10,800           | Fall 2021              |
| R | Courmier, Sharon     | M.A.     | Adjunct    | History         | .00  | \$2,160            | 12-Week                |
| R | Culbertson, Patricia | B.A.A.S. | Adjunct    | Dev Writing     | .20  | \$5,760            | Fall 2021              |
| R | Culbertson, Robert   | D.M.A.   | Adjunct    | Humanities      | .23  | \$6,480            | Fall 2021              |
| R | De La Rosa, Alfred   | M.S.     | Instr. III | Mathematics     | .47  | \$5,040            | Fall 2021              |
| R | De La Rosa, Alfred   | M.S.     | Instr. III | Mathematics     | .20  | \$2,160            | 12-Week                |
| N | Elhoubi, Ashraf      | Ph.D.    | Adjunct    | Dev. Math       | .10  | \$2,880            | Fall 2021              |
| N | Elhoubi, Ashraf      | Ph.D.    | Adjunct    | Mathematics     | .08  | \$2,160            | 12-Weeks               |
| R | Elliott, Christopher | M.A.     | Adjunct    | Speech          | .08  | \$2,100<br>\$4,320 | Fall 2021              |
| R | Flosi, Alicen        | Ph.D.    | Adjunct    | College Success | .15  | \$4,320<br>\$4,320 | Fall 2021<br>Fall 2021 |
|   |                      | M.S.     | -          | -               |      |                    |                        |
| R | Garza, Andrew        | IVI.3.   | Instr. I   | Psychology      | .20  | \$2,160            | Fall2021               |

| R | Garza, Andrew     | M.S.           | Instr. I   | Psychology         | .20       | \$2,160                     | 12-Week   |
|---|-------------------|----------------|------------|--------------------|-----------|-----------------------------|-----------|
| N | Greer, Brandon    | M.A.           | Visit. Fac | English            | .40       | \$4,320                     | Fall 2021 |
| R | Henry, Bradd      | M.Ed.          | Instr. I   | Mathematics        | .40       | \$3,780                     | Fall 2021 |
| R | Henry, Bradd      | M.Ed.          | Instr. I   | Mathematics        | .15       | \$1,440                     | 8 Week    |
| R | Henry, Bradd      | M.Ed.          | Instr. I   | Mathematics        | .20       | \$2,160                     | 12-Week   |
| R | Herrera, Kimberly | M.S.           | Adjunct    | Mathematics        | .15       | \$0                         | Fall 2021 |
| N | Ikegulu, Nelson   | Ed.D.          | Adjunct    | Dev. Math          | .10       | \$2,880                     | Fall 2021 |
| R | Jung, David       | M.A.           | Adjunct    | Sociology          | .15       | \$4,320                     | Fall 2021 |
| R | Killiam, George   | M.A.           | Adjunct    | History            | .08       | φ <del>-</del> ,320<br>\$0  | Fall 2021 |
| R | Knox, Donald      | Ph.D.          | Adjunct    | Psychology         | .00       | <del>پ</del> 0<br>\$6,480   | Fall 2021 |
| N | Le, Tri Minh      | M.A.           | Adjunct    | Mathematics        | .23       | \$0, <del>4</del> 80<br>\$0 | Fall 2021 |
| R | Lozano, Homero    | M.A.           | Adjunct    | College Success    | .00       | <del>پ</del> 0<br>\$1,440   | Fall 2021 |
| R | Marshall, Vicki   | Ed.D.          | Instr. I   | -                  | .05       | \$1,440<br>\$4,320          | Fall 2021 |
|   |                   | Ed.D.<br>Ed.D. | Instr. I   | English<br>English | .40       |                             | 12-Week   |
| R | Marshall, Vicki   |                |            | English            |           | \$2,160                     |           |
| R | Martin, Allison   | B.S.           | Adjunct    | College Success    | .10       | \$2,880                     | Fall 2021 |
| R | McClelland, Rita  | Ed.D.          | Instr. III | English            | .60       | \$6,480                     | Fall 2021 |
| R | McCelland, Rita   | Ed.D.          | Instr. III | English            | .20       | \$2,160                     | 12-Week   |
| R | Miller, Victor    | M.Ed.          | Adjunct    | Education          | .03       | \$0                         | Fall 2021 |
| R | Mires, Nicholas   | M.A.           | Instr. I   | College Success    | .26       | \$2,880                     | Fall 2021 |
| R | Molina, Joseph    | M.A.           | Adjunct    | Government         | .08       | \$0                         | Fall 2021 |
| R | Moulton, Irma     | M.Ed.          | Adjunct    | Mathematics        | .15       | \$4,320                     | Fall 2021 |
| R | Odom, Brenda      | M.Ed.          | Adjunct    | Education          | .23       | \$6,480                     | Fall 2021 |
| Ν | Perkinz, Tiffany  | M.A.           | Adjunct    | Humanities         | .15       | \$4,320                     | 12-Week   |
| R | Rawls, James      | M.F.A.         | Instr. I   | Humanities         | .60       | \$5,760                     | Fall 2021 |
| R | Rawls, James      | M.F.A.         | Instr. I   | Humanities         | .20       | \$2,160                     | 12-Week   |
| R | Ray, Tanya        | M.A.           | Adjunct    | Sociology          | .08       | \$2,160                     | Fall 2021 |
| R | Ray, Tanya        | M.A.           | Adjunct    | Sociology          | .08       | \$2,160                     | 12-Week   |
| R | Ridley, Sarah     | M.A.           | Instr. I   | English            | .20       | \$1,620                     | 12-Week   |
| R | Rueda, Emily      | M.S.           | Instr. IV  | Mathematics        | .67       | \$7,200                     | Fall 2021 |
| R | Sams, Christopher | M.S.           | Visit. Fac | Mathematics        | .47       | \$5,040                     | Fall 2021 |
| R | Simon, Chere      | M.S.           | Adjunct    | History            | .30       | \$0                         | Fall 2021 |
| R | Simpson, Ebony    | B.B.A.         | Adjunct    | College Success    | .05       | \$1,440                     | Fall 2021 |
| R | Sizemore, Mary    | Ph.D.          | Adjunct    | English            | .15       | \$4,320                     | Fall 2021 |
| R | Sizemore, Mary    | Ph.D.          | Adjunct    | English            | .08       | \$2,160                     | 12-Week   |
| R | Sizemore, William | M.A.           | Instr. II  | English            | .40       | \$4,320                     | Fall 2021 |
| R | Sizemore, William | M.A.           | Instr. I   | Arts               | .20       | \$2,160                     | 12-Week   |
| R | Sparks, Monica    | B.B.A.         | Adjunct    | College Success    | .05       | \$1,440                     | Fall 2021 |
| R | Sparks, Monica    | B.B.A.         | Adjunct    | College Success    | .05       | \$1,440                     | 12-Week   |
| R | Spencer, Tracy    | Ph.D.          | Instr. II  | English            | .00       | \$4,320                     | Fall 2021 |
| N | Standley, Carrie  | M.A.           | Adjunct    | -                  | .40       | \$0                         | Fall 2021 |
|   |                   |                | -          | English<br>English |           | -                           |           |
| R | Tanner, Thomas    | M.A.           | Adjunct    | English            | .08<br>22 | \$2,160<br>\$6,480          | Fall 2021 |
| R | Tiefenwerth, Jana | M.S.           | Adjunct    | Sociology          | .23       | \$6,480                     | Fall 2021 |
| R | Tiefenwerth, Jana | M.S.           | Adjunct    | Sociology          | .15       | \$4,320                     | 8-Week    |
| R | Tiefenwerth, Jana | M.S.           | Adjunct    | Sociology          | .08       | \$2,160                     | 8-Week    |
| R | Toups, Melanie    | M.Ed.          | Adjunct    | Dev. Reading       | .10       | \$2,880                     | Fall 2021 |

| R  | Wallace, Sarah         | M.P.A.   | Adjunct    | Government       | .30 | \$8,640  | Fall 2021 |
|----|------------------------|----------|------------|------------------|-----|----------|-----------|
| R  | White, Dennis          | M.S.     | Instr. III | Sociology        | .20 | \$2,160  | Fall 2021 |
| R  | White, Shante          | M.A.     | Adjunct    | College Success  | .05 | \$1,440  | 8-Week    |
| R  | White, Shante          | M.A.     | Adjunct    | College Success  | .05 | \$1,440  | 12-Week   |
| R  | Whiting, Carolyn       | J.D.     | Adjunct    | Government       | .15 | \$4,320  | Fall 2021 |
| R  | Wilson, Robert         | M.S.     | Adjunct    | Government       | .30 | \$2,160  | Fall 2021 |
| R  | Wilson, Theresa        | M.Ed.    | Adjunct    | Psychology       | .15 | \$4,320  | Fall 2021 |
| R  | Zani, Steven           | Ph.D.    | Adjunct    | Philosophy       | .38 | \$10,800 | Fall 2021 |
| R  | Zani, Steven           | Ph.D.    | Adjunct    | Philosophy       | .08 | \$2,160  | 12-Week   |
| PL | IBLIC SERVICE AND SAFE | ΞTY      |            |                  |     |          |           |
| Ν  | Clark, Gregory         | M.S.     | Adjunct    | Criminal Justice | .08 | \$2,160  | Fall 2021 |
| Ν  | Clark, Gregory         | M.S.     | Adjunct    | Criminal Justice | .08 | \$2,160  | 12-Week   |
| R  | Clay, Vernon           | M.S.     | Adjunct    | Criminal Justice | .08 | \$2,160  | Fall 2021 |
| R  | Clay, Vernon           | M.S.     | Adjunct    | Criminal Justice | .08 | \$2,160  | 12-Week   |
| R  | Davis, Anthony         | B.A.     | Adjunct    | Homeland Sec.    | .15 | \$4,320  | Fall 2021 |
| R  | Dearing, Misti         | A.A.S.   | Adjunct    | Emergency Med    | .15 | \$4,050  | Fall 2021 |
| Ν  | Denton, Steven         | N/A      | Adjunct    | Criminal Justice | .0  | \$0      | Fall 2021 |
| R  | Gremmel, Charles       | EMSC     | Adjunct    | Emergency Med    | .28 | \$7,200  | Fall 2021 |
| Ν  | Laird, Samuel          | N/A      | Adjunct    | Criminal Justice | .0  | \$0      | Fall 2021 |
| R  | Mason, Kenneth         | M.S.     | Instr. II  | Criminal Justice | .23 | \$3,600  | Fall 2021 |
| R  | Mitchell, Nicole       | M.S.     | Instr. II  | Criminal Justice | .15 | \$4,320  | Fall 2021 |
| R  | Ocnaschek, Timothy     | M.P.A.   | Adjunct    | Emergency Med    | .18 | \$5,740  | Fall 2021 |
| R  | Randall, John          | B.A.A.S. | Lead Fac   | Fire Academy     | .08 | \$2,160  | Fall 2021 |
| N  | Prevost, Rashawn       | M.S.     | Adjunct    | Criminal Justice | .08 | \$2,160  | Fall 2021 |
|    |                        |          |            |                  |     | <i> </i> |           |
| ΤE | CHNOLOGY               |          |            |                  |     |          |           |
| R  | Bonds, Thomas          | B.S.     | Adjunct    | Instrumentation  | .23 | \$3,600  | Fall 2021 |
| Ν  | Broussard, Ricky       | N/A      | Adjunct    | Instrumentation  | .18 | \$2,880  | Fall 2021 |
| R  | Burnett, Troy          | A.A.S.   | Adjunct    | Adv. Engine      | .25 | \$9,360  | Fall 2021 |
| R  | Campbell, Brent        | M.S.     | Instr. I   | Drafting         | .07 | \$720    | Fall 2021 |
| R  | Campbell, Brent        | M.S.     | Instr. I   | Drafting         | .33 | \$3,600  | 8-Week    |
| R  | Campbell, Brent        | M.S.     | Instr. I   | Drafting         | .27 | \$2,880  | 8-Week    |
| R  | Carmon, Kevin          | A.A.S.   | Adjunct    | Process Operate  | .30 | \$3,240  | Fall 2021 |
| R  | Carmon, Kevin          | A.A.S.   | Adjunct    | Process Operate  | .13 | \$2,160  | 8-Week    |
| R  | Champagne, Steve       | A.A.S.   | Adjunct    | Instrumentation  | .23 | \$7,200  | Fall 2021 |
| R  | Clary, Shawn           | B.S.I.T. | Adjunct    | Comp. Drafting   | .50 | \$0      | Fall 2021 |
| R  | Culp, Thomas           | A.A.S.   | Adjunct    | Instrumentation  | .40 | \$7,200  | Fall 2021 |
| R  | Day, Thomas            | B.S.     | Instr. I   | Process Operate  | .30 | \$3,240  | Fall 2021 |
| R  | Fancher, Robert        | A.A.S.   | Adjunct    | Welding          | .05 | \$0      | Fall 2021 |
| R  | Fillyaw, Sean          | A.A.S.   | Adjunct    | Welding          | .45 | \$7,200  | Fall 2021 |
| R  | Gauthia, Erick         | B.A.     | Adjunct    | Collision Repair | .45 | \$0      | Fall 2021 |
| R  | Grissom, Darrell       | B.S.     | Instr. III | Heat, Vent, Air  | .27 | \$10,800 | 12-Week   |
| R  | Grissom, Darrell       | B.S.     | Instr. III | Heat, Vent, Air  | .33 | \$3,600  | 8-Week    |
| R  | Hadnot, David          | Cert.    | Adjunct    | Welding          | .05 | \$0      | Fall 2021 |
|    |                        |          |            |                  |     |          |           |

| NI | Hoiro limmy              | Cort     |                 | Litility Line Tech | 10   | ¢4 690             | Fall 2024 |
|----|--------------------------|----------|-----------------|--------------------|------|--------------------|-----------|
| N  | Haire, Jimmy             | Cert.    | Visit. Fac      | Utility Line Tech  | .43  | \$4,680<br>\$2,600 | Fall 2021 |
| R  | Hargrave, Minus          | A.A.S.   | Instr. I        | Instrumentation    | .33  | \$3,600<br>\$4,600 | Fall 2021 |
| R  | Harris, Leslie           | Cert.    | Instr. I        | Utility Line Tech  | .43  | \$4,680            | Fall 2021 |
| R  | Hickman, Marlon          | B.S.     | Adjunct         | Process Operate    | .47  | \$5,040            | Fall 2021 |
| R  | Hickman, Marlon          | B.S.     | Adjunct         | Process Operate    | .20  | \$3,240            | 8-Week    |
| R  | Hill, Royce              | A.A.S.   | Instr. I        | Heat, Vent, Air    | .33  | \$3,600            | Fall 2021 |
| R  | Hoke, Chelsea            | M.Ed.    | Instr. I        | Instrumentation    | .20  | \$2,160            | Fall 2021 |
| R  | Hoke, Chelsea            | M.Ed.    | Instr. I        | Instrumentation    | .40  | \$4,320            | 12-Week   |
| R  | Jacobs, Weldon           | B.A.A.S. | Instr. II       | Instrumentation    | .67  | \$7,200            | Fall 2021 |
| R  | Joines, James            | B.S.     | Adjunct         | Instrumentation    | .23  | \$3,600            | Fall 2021 |
| R  | Landry, Gregory          | B.S.     | Adjunct         | Process Operate    | .05  | \$7,200            | Fall 2021 |
| R  | Lewis, Alex              | A.A.S.   | Adjunct         | Welding            | .85  | \$7,200            | Fall 2021 |
| R  | Liedy, Michael           | M.S.     | Adjunct         | Industrial Mech.   | .07  | \$720              | Fall 2021 |
| R  | Matak III, Pete          | A.A.S.   | Instr. IV       | Adv. Engine        | .33  | \$3,600            | 8-Week    |
| R  | McAnally, Richard        | A.A.S.   | Adjunct         | Welding            | .05  | \$0                | Fall 2021 |
| R  | McKeehan, John           | A.A.S.   | Adjunct         | Welding            | .05  | \$0                | Fall 2021 |
| R  | Menn Williams, Antonio   | A.A.S.   | Instr. I        | Welding            | .53  | \$5,760            | Fall 2021 |
| Ν  | Mitchell, Paula          | B.S.     | Adjunct         | Comp. Drafting     | .35  | \$5,760            | Fall 2021 |
| R  | Neely, Edgar             | A.A.S.   | Instr. II       | Instrumentation    | .33  | \$3,600            | 8-Week    |
| Ν  | Ney, Luke                | A.A.S.   | Adjunct         | Auto Collision     | .05  | \$0                | Fall 2021 |
| R  | Noble, Margaret          | A.A.S.   | Instr. I        | Welding            | 1.00 | \$10,800           | Fall 2021 |
| Ν  | Odom, Daniel             | B.S.     | Adjunct         | Welding            | .45  | \$0                | Fall 2021 |
| R  | Parrack, Brian           | A.A.S.   | Instr. I        | Process Operate    | .30  | \$3,240            | Fall 2021 |
| R  | Pousson, Johnny          | A.A.S.   | Instr. I        | Comp. Drafting     | .07  | \$720              | Fall 2021 |
| R  | Pousson, Johnny          | A.A.S.   | Instr. I        | Comp. Drafting     | .13  | \$1,440            | 8-Week    |
| Ν  | Pyle, George             | A.A.S.   | Adjunct         | Welding            | .05  | \$0                | Fall 2021 |
| Ν  | Reindel, Patrick         | A.A.S.   | Adjunct         | Instrumentation    | .13  | \$2,160            | Fall 2021 |
| R  | Rich, Kyle               | B.S.     | Adjunct         | Welding            | .05  | \$0                | Fall 2021 |
| R  | Robinson, James          | N/A      | Adjunct         | Process Operate    | .50  | \$10,080           | Fall 2021 |
| R  | Smith, Adam              | N/A      | Adjunct         | Industrial Maint.  | .25  | \$3,600            | Fall 2021 |
| R  | Sweeney, Robert          | N/A      | ,<br>Visit Fac. | Process Operate    | 1.00 | \$44,525           | Fall 2021 |
| R  | Williams, Lloyd          | N/A      | Adjunct         | Process Operate    | .30  | \$7,200            | Fall 2021 |
| R  | Williams-Parker, Tiffany | B.A.A.S. | Instr. I        | Process Operate    | .60  | \$6,480            | Fall 2021 |
| R  | Williams-Parker, Tiffany | B.A.A.S. | Instr. I        | Process Operate    | .13  | \$2,160            | 8-Week    |
| R  | Worry, Valerie           | Ed.D.    | Instr. II       | Process Operate    | .43  | \$4,680            | Fall 2021 |
|    |                          | LG.D.    |                 |                    |      | ψ1,000             |           |

#### SALARY STIPEND

| Name           | Department               | Amount of stipend   | Period    |
|----------------|--------------------------|---|-----------|
| Barrow, Brenda | Allied Health & Sciences | Received \$4,000 for Program Director of<br>Radiology Technology Duties | 2021-2022 |
| Boland, Deena  | Allied Health & Sciences | Received \$4,000 for Program Director<br>for Sonography Duties          | 2021-2022 |

| Brown, Deborah          | Allied Health & Sciences                      | Received \$4,000 for Program Director of<br>Dental Hygiene Duties                                   | 2021-2022 |
|-------------------------|---|---|-----------|
| Grass, Connie           | Allied Health & Sciences                      | Received \$2,500 for Lead Faculty Duties  | 2021-2022 |
| Green, Samantha         | Allied Health & Sciences                      | Received \$4,000 for Program Director of<br>Allied Health and Sciences Pre-<br>Programs             | 2021-2022 |
| Lewis, Shunetta         | Allied Health & Sciences                      | Received \$4,000 for Program Director of<br>Pharmacy Technician Duties                              | 2021-2022 |
| Mendoza, Kristina       | Allied Health & Sciences                      | Received \$2,500 for Lead Faculty for<br>Dental Hygiene Duties                                      | 2021-2022 |
| Newby, Vicki            | Allied Health & Sciences                      | Received \$2,500 for Lead Faculty for<br>Physical Sciences Duties                                   | 2021-2022 |
| Taylor, Stacy           | Allied Health & Sciences                      | Received \$4,000 for Program Director of<br>Respiratory Care Duties                                 | 2021-2022 |
| Waldrep, Staci          | Allied Health & Sciences                      | Received \$4,000 for Program Director of<br>Health Information Technology Duties                    | 2021-2022 |
| Whittaker,<br>Reginald  | Allied Health & Sciences                      | Received \$2,500 for Lead Faculty of<br>Occupational Safety and Health Duties                       | 2021-2022 |
| Williams, Gail          | Allied Health & Sciences                      | Received \$2,500 for Lead Faculty of<br>Child Care and Development Duties                           | 2021-2022 |
| Welch, James            | Allied Health & Sciences                      | Received \$9,000 for Department Chair<br>of Allied Health and Sciences Duties                       | 2021-2022 |
| Arnold-Calder,<br>Lauri | Business Technology                           | Received \$9,000 for Department Chair<br>of Business Technology Duties                              | 2021-2022 |
| Hudnall, Stephen        | Business Technology                           | Received \$2,500 for Lead Faculty of<br>Real Estate Duties  | 2021-2022 |
| Jones, Tamalla          | Business Technology                           | Received \$2,500 for Lead Faculty of<br>Accounting Duties   | 2021-2022 |
| Perkins, Gary           | Business Technology                           | Received \$2,500 for Lead Faculty of<br>Computer Networking   | 2021-2022 |
| Stanley, Cherie         | Business Technology                           | Received \$4,000 for Program Director of<br>Computer Networking and<br>Troubleshooting Technology   | 2021-2022 |
| Abedelwahab,<br>Widad   | General<br>Education/Developmental<br>Studies | Received \$2,500 for Lead Faculty of<br>Mathematics Duties  | 2021-2022 |
| Celeste, Renee          | General<br>Education/Developmental<br>Studies | Received \$4,000 for Program<br>Coordinator of Social Sciences and<br>College Success Skills Duties | 2021-2022 |
| Ridley, Sarah           | General<br>Education/Developmental<br>Studies | Received \$2,500 for Lead Faculty of<br>English Duties  | 2021-2022 |
| Swope, Margaret         | General<br>Education/Developmental<br>Studies | Received \$6,000 for Department Chair<br>of General Education/Developmental<br>Studies Duties       | 2021-2022 |

| Sizemore, William             | General<br>Education/Developmental<br>Studies | Received \$2,500 for Lead Faculty of Arts and Humanities  | 2021-2022 |
|-------------------------------|---|---|-----------|
| Bush, Gerald                  | Public Service & Safety                       | Received \$4,000 for Program Director of the Police Academy   | 2021-2022 |
| Hughes, Sharon                | Public Service & Safety                       | Received \$2,500 for Lead Faculty of<br>Emergency Medical Services Duties                           | 2021-2022 |
| Mitchell, Nicole              | Public Service & Safety                       | Received \$6,000 for Department Chair<br>of Public Service and Safety Duties                        | 2021-2022 |
| Monse-<br>Thompson,<br>Jolene | Public Service & Safety                       | Received \$6,000 Program Director of<br>Emergency Medical Services                                  | 2021-2022 |
| Nixon, Michael                | Public Service & Safety                       | Received \$4,000 for Program Director of the Police Academy   |           |
| Randall, John                 | Public Service & Safety                       | Received \$2,500 for Lead Faculty of Fire<br>Academy Duties   | 2021-2022 |
| Thompson,<br>Jeffrey          | Public Service & Safety                       | Received \$5,000 Medical Director<br>Duties   | 2021-2022 |
| Grissom, Darrell              | Technology                                    | Received \$2,500 Lead Faculty of<br>Heating, Ventilation, and Air<br>Conditioning Technology Duties | 2021-2022 |
| Harris, Leslie                | Technology                                    | Received \$4,000 for Program Director of Utility Line Technology Duties                             | 2021-2022 |
| Hoke, Chelsea                 | Technology                                    | Received \$4,000 for Program Director of<br>Instrumentation Technology Duties                       | 2021-2022 |
| Matak, Pete                   | Technology                                    | Received \$4,000 for Program Director of<br>Advanced Engine Technology Duties                       | 2021-2022 |
| Noble, Margaret               | Technology                                    | Received \$4,000 for Program Duties of<br>Tommy Williams Building Duties                            | 2021-2022 |
| Parrack, Brian                | Technology                                    | Received \$4,000 for Program Director of<br>Process Operating Technology Duties                     | 2021-2022 |
| Spooner, Stan                 | Technology                                    | Received \$4,000 for Program Director of<br>Computer Drafting Technology Duties                     | 2021-2022 |
| Williams-Parker,<br>Tiffany   | Technology                                    | Received \$9,000 for Department Chair<br>of Technology Duties                                       | 2021-2022 |

#### Lamar State College Orange FACULTY PERSONNEL CHANGES – FALL 2021

## ADDITIONS

1. Jacqueline Singleton, Instructor, effective 9/1/2021 at a salary of \$57,436

## RETIREMENTS

- 1. Earl Geis, effective 8/31/2021
- 2. Lorrie Leblanc, effective 8/31/2021
- 3. Denise Lumpkin, effective 8/31/2021
- 4. Charlene Paulk, effective 8/31/2021
- 5. Wilma Smith, effective 8/31/2021

# PROMOTIONS

- 1. Elizabeth Carter, from adjunct to Instructor, effective 9/1/2021 at a salary of \$60,887
- 2. Caitlin Chavez, from adjunct to Instructor, effective 9/1/2021 at a salary of \$47,027
- 3. Jessica Montgomery, from adjunct to Instructor, effective 9/1/2021 at a salary of \$56,592
- 4. Brandee Turner, from adjunct to Instructor, effective 9/1/2021 at a salary of \$60,796
- 5. Amanda Smith, Assistant Professor, effective 9/1/2021
- 6. Gwendolyn Whitehead, Professor, effective 9/1/2021

# LEAVE OF ABSENSE

1. None to report

# TERMINATIONS

1. April Henderson, death, effective September 22, 2021

# NON-REAPPOINTMENTS

1. None to report.

# RESIGNATIONS

- 1. Tonia Kingham, adjunct, effective 8/31/2021
- 2. Robert, Peebles, Professor Emeritus, effective 9/22/2021

# **CHANGES IN STATUS**

- 1. Cheryl January, from staff to Instructor/Program Director, effective 9/1/2021
- 2. Leah McGee, from staff to Assistant Professor, effective 8/19/2021
- 3. Mandee Tucker, from Instructor to Staff, effective 8/19/2021

# WITH TENURE

- 1. Leah Busby, effective 9/1/2021
- 2. George Scarborough, effective 9/1/2021

# FACULTY APPOINTMENTS, New (N) and Renewal (R)

|  | NAME                   | DEG    | RANK       | DEPARTMENT          | %FTE | SALARY    | PERIOD       |  |  |  |
|--|------------------------|--------|------------|---------------------|------|-----------|--------------|--|--|--|
| HEALTH SCIENCES AND WORKFORCE TECHNOLOGY |                        |        |            |                     |      |           |              |  |  |  |
| FULL-TIME OVERLOAD AND ADJUNCT FACULTY   |                        |        |            |                     |      |           |              |  |  |  |
| R  | Baker, Colleen         | CERT.  | Instructor | Dental<br>Assisting | 1.15 | 1,808.00  | Fall<br>2021 |  |  |  |
| R  | Baker,<br>Suzanne      | A.A.S. | Instructor | Vocational Nur      | 1.72 | 8,640.00  | Fall<br>2021 |  |  |  |
| R  | Carter,<br>Elizabeth   | B.S.N  | Instructor | Upward Mobility     | 1.48 | 5,792.00  | Fall<br>2021 |  |  |  |
| R  | Cole, Angela           | B.S.N. | Instructor | Vocational Nur      | 1.47 | 5,512.00  | Fall<br>2021 |  |  |  |
| R  | Colley, Camie          | CERT.  | Adjunct    | Dental<br>Assisting | 0.64 | 7,760.00  | Fall<br>2021 |  |  |  |
| R  | Davis, Tammy           | B.S.N. | Adjunct    | Vocational Nur      | 1.44 | 17,336.00 | Fall<br>2021 |  |  |  |
| R  | Demontmollin,<br>Stacy | CERT   | Adjunct    | Dental<br>Assisting | 0.70 | 8,328.00  | Fall<br>2021 |  |  |  |
| R  | Foreman,<br>Sherri     | B.S.   | Instructor | Vocational Nur      | 1.47 | 5,680.00  | Fall<br>2021 |  |  |  |
| R  | Harris, Susan          | A.A.S. | Instructor | Vocational Nur      | 1.49 | 5,792.00  | Fall<br>2021 |  |  |  |
| R  | LaGrone, Toni          | A.A.S. | Instructor | Vocational Nur      | 1.42 | 4,992.00  | Fall<br>2021 |  |  |  |
| R  | Land, Richard          | CERT.  | Instructor | Emergency           | 1.0  | 0.00      | Fall<br>2021 |  |  |  |
| R  | LeBlanc,<br>Lorrie     | B.S.N. | Adjunct    | Vocational Nur      | 0.67 | 8,048.00  | Fall<br>2021 |  |  |  |
| R  | Lemons, Janet          | M.S.N. | Asst Prof  | Upward Mobility     | 1.38 | 4,544.00  | Fall<br>2021 |  |  |  |
| R  | McGee, Leah<br>Anne    | M.S.N. | Asst Prof  | Upward Mobility     | 1.05 | 560.00    | Fall<br>2021 |  |  |  |
| R  | Montgomery,<br>Jessica | CERT.  | Instructor | Vocational Nur      | 1.41 | 4,880.00  | Fall<br>2021 |  |  |  |
| R  | Nguyen, Loan           | CERT.  | Instructor | Pharmacy Tech       | 2.19 | 14,144.00 | Fall<br>2021 |  |  |  |
| R  | Ralston,<br>Magic      | CERT.  | Adjunct    | Vocational Nur      | 0.32 | 3,880.00  | Fall<br>2021 |  |  |  |
| R  | Ramsey,<br>Brenda      | A.A.S. | Instructor | Vocational Nur      | 1.36 | 4,200.00  | Fall<br>2021 |  |  |  |
| R  | Sanchez,<br>Cristina   | B.S.N  | Adjunct    | Vocational Nur      | 1.18 | 14,136.00 | Fall<br>2021 |  |  |  |

| R  | Simar, Gina                 | M.Ed.    | Adjunct    | Vocational<br>Nur/Upward<br>Mobility | 1.15 | 14,000.00 | Fall<br>2021 |
|----|-----------------------------|----------|------------|--------------------------------------|------|-----------|--------------|
| Ν  | Singleton,<br>Jacqueline    | A.A.S    | Instructor | Vocational Nur                       | 1.41 | 4,872.00  | Fall<br>2021 |
| R  | Smith, Wilma<br>'Katherine' | M.S.N.   | Adjunct    | Upward Mobility                      | 0.42 | 5,024.00  | Fall<br>2021 |
| R  | Trotter,<br>Jennifer        | M.S.N.   | Instructor | Upward Mobility                      | 1.53 | 6,368.00  | Fall<br>2021 |
| R  | Tucker,<br>Mandee           | M.S.N    | Adjunct    | Upward Mobility                      | 1.28 | 3,312.00  | Fall<br>2021 |
| R  | Turner,<br>Brandee          | A.A.S    | Instructor | Vocational Nur                       | 1.27 | 3,168.00  | Fall<br>2021 |
| R  | Vincent,<br>Cammie          | CERT     | Adjunct    | Emergency                            | 0.80 | 9,584.00  | Fall<br>2021 |
| BL | ISINESS AND TE              |          | GY         |                                      |      |           |              |
| Ν  | Bramblett,<br>Tony          | DIPL     | Adjunct    | Process Tech                         | 0.50 | 5,961.60  | Fall<br>2021 |
| R  | Bryant, Christy             | M.S.     | Instructor | Information<br>Tech                  | 1.58 | 6,896.00  | Fall<br>2021 |
| R  | Bryant,<br>Jennifer         | M.B.A.   | Instructor | Business Mgt                         | 1.20 | 2,400.00  | Fall<br>2021 |
| R  | Busby, Leah                 | M.B.A.   | Asst Prof  | Business Mgt                         | 1.47 | 5,624.00  | Fall<br>2021 |
| R  | Culp, Thomas                | A.A.S    | Adjunct    | Process Tech                         | 0.51 | 6,139.20  | Fall<br>2021 |
| R  | Dimas,<br>Jerome            | M.S.     | Adjunct    | Process Tech                         | 0.70 | 8,336.00  | Fall<br>2021 |
| R  | Dotson, Diane               | M.Ed.    | Instructor | Information<br>Tech                  | 1.50 | 5,952.00  | Fall<br>2021 |
| R  | Ferrell, Dennis             | M.S.     | Adjunct    | Process Tech                         | 1.06 | 12,672.00 | Fall<br>2021 |
| R  | Geis, Earl                  | B.S.     | Adjunct    | Process Tech                         | 0.69 | 8,328.00  | Fall<br>2021 |
| R  | Kirk, Charles               | B.S.     | Adjunct    | Process Tech                         | 0.84 | 10,048.00 | Fall<br>2021 |
| R  | Lundquist,<br>Gary          | Ph.D.    | Adjunct    | Process Tech                         | 0.30 | 3,640.00  | Fall<br>2021 |
| R  | Malouf, Kevin               | M.B.A.   | Instructor | Business<br>Management               | 1.14 | 1,680.00  | Fall<br>2021 |
| R  | McKinney,<br>Billy          | M.S.     | Adjunct    | Process Tech                         | 0.53 | 6,372.00  | Fall<br>2021 |
| R  | McLendon,<br>Gary           | B.A.A.S. | Instructor | Welding                              | 1.02 | 265.60    | Fall<br>2021 |

| R  | Ramsey,<br>Henry     | B.S.   | Adjunct    | Process Tech | 0.71 | 8,475.20 | Fall<br>2021 |
|----|----------------------|--------|------------|--------------|------|----------|--------------|
| R  | Reeder, Mike         | B.S.   | Instructor | Process Tech | 1.13 | 1,564.80 | Fall<br>2021 |
| Ν  | Sells, James         | A.A    | Adjunct    | Process Tech | 0.31 | 3,768.00 | Fall<br>2021 |
| SC |                      |        |            |              |      |          |              |
| R  | Barker,<br>Charlotte | Ph.D.  | Asst Prof  | Biology      | 1.32 | 3,856.00 | Fall<br>2021 |
| R  | Keeney,<br>Hunter    | Ed.D.  | Adjunct    | Biology      | 0.28 | 3,312.00 | Fall<br>2021 |
| R  | Lundquist,<br>Gary   | Ph.D.  | Adjunct    | Chemistry    | 0.27 | 3,220.80 | Fall<br>2021 |
| R  | Marshall,<br>Donald  | P.h.D. | Adjunct    | Chemistry    | 0.28 | 3,312.00 | Fall<br>2021 |
| R  | McClure, Matt        | Ph.D.  | Professor  | Biology      | 1.50 | 7,248.00 | Fall<br>2021 |
| R  | Sanford, Jerry       | D.C.   | Asst Prof  | Biology      | 1.53 | 8,284.00 | Fall<br>2021 |
| R  | Song, Ni             | Ph.D.  | Assoc Prof | Biology      | 1.48 | 5,712.00 | Fall<br>2021 |
| R  | Stelly, Karen        | M.S.   | Adjunct    | Geology      | 0.83 | 9,936.00 | Fall<br>2021 |
| R  | VanDevender,<br>Chad | Ph.D.  | Adjunct    | Biology      | 0.50 | 5,961.60 | Fall<br>2021 |

# EDUCATION AND MATHEMATICS (Including DEVELOPMENTAL) FULL-TIME OVERLOAD AND ADJUNCT FACULTY

| Crew, Amy            | M.Ed  | Adjunct   | Education   | 0.20   | 2,400.00  | Fall<br>2021   |
|----------------------|---|---|---|--|---|--|
| Crockett,<br>Suzonne | Ed.D.   | Adjunct   | Education/Math  | 1.53   | 6,900.00  | Fall<br>2021   |
| Daniel,<br>Chelsie   | M.Ed  | Adjunct   | Mathematics   | 0.53   | 6,400.00  | Fall<br>2021   |
| Jureidini, Elias     | M.S.  | Asst Prof   | Mathematics   | 1.80   | 10,300.00   | Fall<br>2021   |
| Keeney,<br>Hunter    | Ed.D.   | Adjunct   | Education   | 0.80   | 10,500.00   | Fall<br>2021   |
| Kim, Jongchul        | Ph.D.   | Asst Prof   | Mathematics   | 1.80   | 10,000.00   | Fall<br>2021   |
| Melton, Dinah        | Ed.D.   | Adjunct   | Education/Math  | 1.28   | 15,312.00   | Fall<br>2021   |
| Moore,<br>Andrew     | B.S.  | Instructor  | Mathematics   | 1.00   | 0.00  | Fall<br>2021   |
|                      | Crockett,<br>Suzonne<br>Daniel,<br>Chelsie<br>Jureidini, Elias<br>Keeney,<br>Hunter<br>Kim, Jongchul<br>Melton, Dinah<br>Moore, | Crockett,<br>SuzonneEd.D.Daniel,<br>ChelsieM.EdJureidini, EliasM.S.Keeney,<br>HunterEd.D.Kim, JongchulPh.D.Melton, DinahEd.D.Moore,B.S. | Crockett,<br>SuzonneEd.D.AdjunctDaniel,<br>ChelsieM.EdAdjunctJureidini, EliasM.S.Asst ProfKeeney,<br>HunterEd.D.AdjunctKim, JongchulPh.D.Asst ProfMelton, DinahEd.D.AdjunctMoore,B.S.Instructor | Crockett,<br>SuzonneEd.D.AdjunctEducation/MathDaniel,<br>ChelsieM.EdAdjunctMathematicsJureidini, EliasM.S.Asst ProfMathematicsKeeney,<br>HunterEd.D.AdjunctEducationKim, JongchulPh.D.Asst ProfMathematicsMelton, DinahEd.D.AdjunctEducation/MathMoore,B.S.InstructorMathematics | Crockett,<br>SuzonneEd.D.AdjunctEducation/Math1.53Daniel,<br>ChelsieM.EdAdjunctMathematics0.53Jureidini, EliasM.S.Asst ProfMathematics1.80Keeney,<br>HunterEd.D.AdjunctEducation0.80Kim, JongchulPh.D.Asst ProfMathematics1.80Melton, DinahEd.D.AdjunctEducation0.80Moore,B.S.InstructorMathematics1.00 | Crockett,<br>SuzonneEd.D.AdjunctEducation/Math1.536,900.00Daniel,<br>ChelsieM.EdAdjunctMathematics0.536,400.00Jureidini, EliasM.S.Asst ProfMathematics1.8010,300.00Keeney,<br>HunterEd.D.AdjunctEducation0.8010,500.00Kim, JongchulPh.D.Asst ProfMathematics1.8010,000.00Melton, DinahEd.D.AdjunctEducation/Math1.2815,312.00Moore,B.S.InstructorMathematics1.000.00 |

| R | Ryan, Ricky            | M.Ed  | Adjunct   | Mathematics     | 0.39 | 5,040.00  | Fall<br>2021 |
|---|------------------------|-------|-----------|-----------------|------|-----------|--------------|
| R | Scarborough,<br>George | M.S.  | Asst Prof | Mathematics     | 2.00 | 12,400.00 | Fall<br>2021 |
| R | Sethna, Bishar         | Ed.D. | Adjunct   | Mathematics     | 0.47 | 5,600.00  | Fall<br>2021 |
| R | Smith, Shawn           | M.A.  | Adjunct   | Reading/Writing | 1.33 | 16,100.00 | Fall<br>2021 |

# ARTS, HUMANITIES, AND SOCIAL SCIENCES FULL-TIME OVERLOAD AND ADJUNCT FACULTY

| ΓU | FULL-TIME OVERLOAD AND ADJUNCT FACULTY |       |            |                  |      |           |              |  |  |  |
|----|--|-------|------------|------------------|------|-----------|--------------|--|--|--|
| R  | Ball, Don                              | Ph.D. | Adjunct    | Music            | 0.40 | 4,800.00  | Fall<br>2021 |  |  |  |
| R  | Bernhardt,<br>Mona                     | M.S.  | Adjunct    | Speech           | 0.60 | 7,200.00  | Fall<br>2021 |  |  |  |
| R  | Chavez,<br>Caitlin                     | M.A.  | Instructor | Arts             | 1.80 | 8,100.00  | Fall<br>2021 |  |  |  |
| R  | Clanahan,<br>Lisette                   | M.A.  | Instructor | Psychology       | 1.00 | 0.00      | Fall<br>2021 |  |  |  |
| R  | Dando, Carla                           | M.A.  | Adjunct    | English          | 0.20 | 2,400.00  | Fall<br>2021 |  |  |  |
| R  | Davis, Charlie                         | M.A.  | Adjunct    | History          | 0.60 | 7,200.00  | Fall<br>2021 |  |  |  |
| R  | Doss, Kevin                            | M.A.  | Instructor | Speech           | 1.78 | 9,360.00  | Fall<br>2021 |  |  |  |
| R  | Ewer, Audrey                           | M.A.  | Adjunct    | Sociology        | 1.40 | 16,800.00 | Fall<br>2021 |  |  |  |
| R  | Hargrave,<br>Joseph                    | DIPL  | Adjunct    | Criminal Justice | 0.12 | 1,459.20  | Fall<br>2021 |  |  |  |
| R  | Holmes,<br>Bradley                     | M.A.  | Adjunct    | Music            | 0.07 | 600.00    | Fall<br>2021 |  |  |  |
| R  | Kibbe, Tina                            | Ph.D. | Adjunct    | History          | 0.40 | 5,700.00  | Fall<br>2021 |  |  |  |
| R  | Lacy, Anna                             | M.A.  | Adjunct    | Drama            | 0.40 | 4,800.00  | Fall<br>2021 |  |  |  |
| R  | Lindsey,<br>Richard                    | M.A.  | Instructor | Government       | 1.60 | 7,200.00  | Fall<br>2021 |  |  |  |
| R  | Little, Meredith                       | M.A.  | Adjunct    | History/Govt.    | 1.40 | 16,900.00 | Fall<br>2021 |  |  |  |
| R  | Lumpkin,<br>Byron                      | M.A.  | Instructor | English          | 1.00 | 0.00      | Fall<br>2021 |  |  |  |
| R  | Moreau,<br>Dallas                      | M.A.  | Instructor | Psychology       | 1.00 | 900.00    | Fall<br>2021 |  |  |  |
| R  | Owens, Eric                            | M.A.  | Asst Prof  | History          | 1.6  | 7,700.00  | Fall<br>2021 |  |  |  |
|    |  |       |            |                  |      |           |              |  |  |  |

| Ν | Robinson,<br>Angela  | M.A.   | Adjunct   | History          | 0.20 | 2,400.00  | Fall<br>2021 |
|---|----------------------|--------|-----------|------------------|------|-----------|--------------|
| R | Runnels,<br>Shana    | M.S.   | Adjunct   | Criminal Justice | 0.40 | 4,800.00  | Fall<br>2021 |
| R | Sizemore,<br>Mary    |        | Adjunct   | English          | 0.40 | 5,500.00  | Fall<br>2021 |
| R | Smith,<br>Amanda     | M.F.A. | Asst Prof | English          | 1.10 | 2,000.00  | Fall<br>2021 |
| R | Smithers, Paul       | M.S.   | Adjunct   | Criminal Justice | 0.40 | 4,800.00  | Fall<br>2021 |
| R | Whitehead,<br>Gwen   | Ph.D.  | Professor | English          | 1.10 | 7,600.00  | Fall<br>2021 |
| R | Williams,<br>Jessica | M.A.   | Adjunct   | English          | 0.80 | 10,500.00 | Fall<br>2021 |

### Lamar State College – Port Arthur

### FACULTY PERSONNEL CHANGES

#### NEW HIRES (As of September, 2021)

1. Kimberly Arrington, M.Ed., Instructor I and Program Coordinator for Substance Abuse Counseling (Drug, Alcohol Abuse, and Counseling Program), Allied Health Department, on a 9-month contract, full-time tenure track, effective September 1, 2021.

2. Zachary Dailey, Ph.D. and M.A., Instructor/Theatre Director, for Commercial Music, Visual and Performing Arts Department, on a 9-month contract, full-time tenure track, effective September 1, 2021.

3. Matthew Johnson, M.S., Instructor for Economics, Business and Industrial Technology Department, on a 9-month contract, full-time tenure track, effective September 1, 2021.

4. Nathaniel Crosby, Ph.D., Instructor for Government for General Education and Developmental Studies Department, on a 9-month contract, full-time tenure track, effective September 1, 2021.

5. Martin Mantz, M.S. and M.B.A., Instructor for Chemistry for the General Education and Developmental Studies Department, on a 9-month contract, full-time tenure track, effective September 1, 2021.

6. Yecenia Rangel, B.S.N. Instructor for Vocational Nursing for the Allied Health Department, on a 12-month contract, full-time tenure track.

#### RESIGNATIONS

1. None.

#### RETIREMENTS

1. None.

#### NON-REAPPOINTMENTS

1. None.

#### **CHANGES IN STATUS**

1. None.

#### WITH TENURE

1. None.

#### FACULTY APPOINTMENTS, New (N) and Renewal (R)

|    | NAME                  | DEG    | RANK          | DEPARTMENT      | %FTE | SALARY | PERIOD    |  |  |
|----|-----------------------|--------|---------------|-----------------|------|--------|-----------|--|--|
| AL | LIED HEALTH           |        |               |                 |      |        |           |  |  |
| R  | Allen, Shalanda       | LVN    | Instructor I  | Nurses Aid      | .40  | 4,393  | Fall 2021 |  |  |
| R  | Clark, Kristi         | M.S.W. | Adjunct       | Drug/Alcohol    | .20  | 2,200  | Fall 2021 |  |  |
| R  | MacNeill, Shirley     | M.S.N. | Instructor    | Reg. Nursing    | .15  | 1,569  | Fall 2021 |  |  |
| R  | White, Linda          | M.A.   | Adjunct       | Drug/Alcohol    | .42  | 5,024  | Fall 2021 |  |  |
| R  | White, Robert         | M.S.   | Adjunct       | Drug/Alcohol    | .20  | 2,200  | Fall 2021 |  |  |
|    |                       |        |               |                 |      |        |           |  |  |
| BU | BUSINESS & TECHNOLOGY |        |               |                 |      |        |           |  |  |
| R  | Ballou, Kenneth       |        | Adjunct       | Instrumentation | 1.25 | 13,839 | Fall 2021 |  |  |
| R  | Beckcom, Donean       | J.D.   | Instructor II | Paralegal       | .14  | 1,503  | Fall 2021 |  |  |

| R R R R R R R R R R R R R R R R R R R | Bohn, George<br>Booth, Kara<br>Chaddick, Morgan<br>Champagne, Adria<br>Chavez, Javier<br>Guillot, Sheila<br>Harbert-Tanya<br>Janise, Thomas<br>Johnson, Matthew<br>Jones, Tamalla<br>McGee, Troy<br>McPherson, Miche<br>Medhekar, Sarita<br>Odom, Leanna<br>Peters, Emily<br>Powell, James<br>Richmond, Sheri<br>Seastrunk, Daledri<br>Smith, Amanda<br>Sparrow, Michael<br>Sweat, Raymond | B.S.<br>M.B.A.<br>A.A.S.<br>B.A.A.S.<br>M.Ed.<br>A.A.S.<br><br>M.S.<br>B.S.<br>B.S.<br>J.D.<br>M.S.<br>M.B.A.<br>M.L.P.D.<br><br>Cer Cos<br>B.S.<br>A.A.S.<br><br>B.S.A. | Instructor<br>Adjunct<br>Instructor<br>Instructor<br>Instructor<br>Instructor I<br>Adjunct<br>Adjunct<br>Adjunct<br>Adjunct<br>Instructor I<br>Adjunct<br>Instructor I<br>Adjunct<br>Instructor I<br>Adjunct<br>Instructor I<br>Adjunct<br>Instructor I<br>Adjunct<br>Instructor I<br>Adjunct<br>Instructor I<br>Adjunct | Instrumentation<br>Economics<br>Air Conditioning<br>Office Admin<br>Air Conditioning<br>Medical Office<br>Med Office Adm<br>Process Tech<br>Economics<br>Accounting<br>Instrumentation<br>Paralegal<br>Game Design<br>Accounting<br>Business Mgmt<br>Process Tech<br>Cosmetology<br>Instrumentation<br>Cosmetology<br>Process Tech<br>Computer Infor. | .65<br>.60<br>.48<br>.31<br>.30<br>.24<br>.17<br>.96<br>.18<br>1.11<br>.66<br>.20<br>.12<br>.20<br>.20<br>.19<br>.69<br>.42<br>.44<br>.52<br>.75 | 7,603<br>6,600<br>5,965<br>3,415<br>3,311<br>2,619<br>1,885<br>10,581<br>1,980<br>12,256<br>7,288<br>2,200<br>2,200<br>2,200<br>2,200<br>2,200<br>2,096<br>7,648<br>4,610<br>4,925<br>5,763<br>8,307 | Fall 2021<br>Fall 2021 |
|---------------------------------------|--|--|--|---|--|--|--|
| N                                     | Taylor, Ashley   | A.A.S.   | Instructor   | Culinary Arts   | .28  | 3,142  | Fall 2021  |
| R                                     | Vela, Hayden   | A.A.S.   | Adjunct  | Air Conditioning  | .29  | 3,143  | Fall 2021  |
| R                                     | MMERCIAL MUSIC,<br>Abelman, Maurice  | VISUAL, &<br>M.A.<br>D.M.A.  | Instructor I   | Graphic Design  | .14  | 1,498  | Fall 2021<br>Fall 2021   |
| R<br>N                                | Canedo, Blas<br>Bullock, Donald  | D.IVI.A.<br>M.A.   | Assist Prof<br>Adjunct   | Music/Voice<br>Art Appreciation   | .51<br>.40   | 5,736<br>4,400   | Fall 2021  |
| N                                     | Dailey, Zachary  | Ph.D.  | Instructor   | Drama   | .12  | 1,326  | Fall 2021  |
| R                                     | Duerler, Caitlin   | M.A.   | Adjunct  | Art   | .20  | 2,200  | Fall 2021  |
| R                                     | Faggard, Albert  | M.A.F.A.   | Instructor   | Art   | .29  | 3,143  | Fall 2021  |
| R                                     | Fontenot, Caleb  | B.M.   | Adjunct  | Piano   | .96  | 10,580   | Fall 2021  |
| Ν                                     | Hoffpauir, Garrett   | A.A.S.   | Adjuncts   | Sound Engineer  | .43  | 4,714  | Fall 2021  |
| R                                     | Reho, Joseph   | M.A.F.A.   | Adjunct  | Live Sound  | .40  | 4,400  | Fall 2021  |
| R                                     | Richardson, Carl   | B.A.   | Instructor   | Music/Guitar  | .40  | 4,462  | Fall 2021  |
| R                                     | Roe, Matthew   | A.A.S.   | Instructor   | Audio Engineer  | .31  | 3,509  | Fall 2021  |
| N<br>R                                | Rogers, James  | M.M.Ed.  | Adjunct  | Music   | .20  | 2,200  | Fall 2021<br>Fall 2021   |
| К                                     | Turner, Kenneth  |  | Adjunct  | Recording Tech  | .47  | 4,830  | 1 all 2021   |
| GE                                    | NERAL EDUCATION  | & DEVELO   | OPMENTAL S   | TUDIES  |  |  |  |
| R                                     | Alsibaa, Leah  | M.S.   | Instructor   | Biology   | .02  | 315  | Fall 2021  |
| R                                     | Askew, Michelle  | M.S.   | InstructorIII  | Math  | .21  | 2,347  | Fall 2021  |
| R                                     | Barbay, Carol  | Ph.D.  | Professor  | Psychology  | .40  | 4,180  | Fall 2021  |
| R                                     | Brisco, Sonya  | M.A.   | Adjunct  | Psychology  | .20  | 2,200  | Fall 2021  |
| R                                     | Cammack, James   | M.B.A.   | Instructor   | Busi.Computers  | .43  | 4,715  | Fall 2021  |
| R                                     | Clark, Amber   | M.Ed.  | Adjunct  | Education   | .13  | 1,467  | Fall 2021  |
| R                                     | Clark, Gregory W.  | M.S.   | Adjunct  | Criminal Justice  | .20  | 1,980  | Fall 2021  |
| R                                     | Clark, Kristi  | M.S.W.   | Adjunct  | Sociology   | .20  | 1,320  | Fall 2021  |
| R                                     | Davis, Michelle  | Ed.D.  | Adjunct  | Speech  | .20  | 2,200  | Fall 2021  |
| R                                     | De La Rosa, Alfre  | M.S.   | Adjunct  | Math  | .20  | 2,200  | Fall 2021  |
| R                                     | Dubois, Mary R   | M.A.   | Adjunct  | Speech  | .80  | 8,800  | Fall 2021  |

| R<br>R | Galloway, Chelsey<br>Garcia, Maria | M.A.<br>M.A.  | Adjunct<br>Adjunct     | English<br>Sociology        | .80<br>.20 | 8,800<br>2,200 | Fall 2021<br>Fall 2021 |
|--------|------------------------------------|---------------|------------------------|-----------------------------|------------|----------------|------------------------|
| R      | Hay, Paul                          | M.S.          | Instructor             | Math                        | .19        | 713            | Fall 2021              |
| R      | Hernandez, Eric                    | M.A.          | Instructor             | Psychology                  | .20        | 1,100          | Fall 2021              |
| R      | Hicks, Ronald                      | M.A.          | Adjunct                | Math                        | .20        | 2,200          | Fall 2021<br>Fall 2021 |
| R<br>R | Jehlen, Charles                    | M.A.<br>Ph.D. | Adjunct<br>Assoc.Prof. | History                     | .60<br>.18 | 6,600<br>1,980 | Fall 2021<br>Fall 2021 |
| R      | Jordan, Percy<br>Jordan, Sue       | M.Ed.         | Adjunct                | Biology<br>Chemistry        | .18        | 3,876          | Fall 2021              |
| R      | Kibbe, Tina                        | Dh.D.         | Adjunct                | History                     | .40        | 4,400          | Fall 2021              |
| N      | Lavergne, Jackqu                   | M.Ed.         | Adjunct                | LearnFramewor               | .20        | 2,200          | Fall 2021              |
| R      | Leckich, Diane                     | M.Ed.         | Adjunct                | Education                   | .19        | 2,200          | Fall 2021              |
| R      | Longlet, Nancy                     | Ph.D.         | Asst. Prof.            | Biology                     | .15        | 1,153          | Fall 2021              |
| R      | Marcantel, Laurie                  | M.Ed.         | Adjunct                | Education                   | .20        | 2,200          | Fall 2021              |
| R      | Ned, Kayla                         | M.S.          | Adjunct                | Busi. Computer              | .29        | 3,143          | Fall 2021              |
| R      | Neeb, Amy                          | M.S.          | Adjunct                | Education                   | .48        | 5,237          | Fall 2021              |
| R      | Offord, Roszella                   | M.Ed.         | Adjunct                | Education                   | .47        | 5,133          | Fall 2021              |
| R      | Pounaki, Behrouz                   | M.S.          | Instructor             | Physics                     | .37        | 4,085          | Fall 2021              |
| R      | Rekieta, Casi                      | M.A.          | Instructor             | Speech                      | .20        | 2,200          | Fall 2021              |
| R      | Rudholm, Anne-C                    | M.A.F.A.      | Adjunct                | English                     | .60        | 6,600          | Fall 2021              |
| R<br>R | Stelly, Karen<br>Stelly, Trazarra  | M.S.<br>M.S.  | Adjunct                | Geology<br>Criminal Justice | .83<br>.60 | 8,895<br>6,600 | Fall 2021<br>Fall 2021 |
| N      | Tate, Regina                       | M.S.<br>M.Ed. | Adjunct<br>Adjunct     | Psychology                  | .00        | 4,400          | Fall 2021              |
| R      | Thigpen, Albert                    | Ph.D.         | Adjunct                | Government                  | .40        | 2,200          | Fall 2021              |
| R      | Wells, Wayne                       | M.Ed.         | Adjunct                | Education                   | .20        | 2,200          | Fall 2021              |
| R      | Woodard, Amber                     | M.S.          | Adjunct                | Nutrition                   | .40        | 4,400          | Fall 2021              |
| R      | Yates, Ragayle                     | B.S.          | Instructor             | Deve Math                   | .13        | 1,467          | Fall 2021              |
|        |                                    |               |                        |                             |            |                |                        |
| HE     | ALTH, FITNESS, & S                 | PORTS         |                        |                             |            |                |                        |
| R      | Anjima, Kento                      | M.S.          | Adjunct                | Kinesiology                 | .20        | 2,200          | Fall 2021              |
| R      | Kish, Charles                      | Ed.D.         | Adjunct                | Kinesiology                 | .40        | 4,400          | Fall 2021              |
|        |                                    |               | -                      |                             |            |                |                        |
| INN    | ATE EDUCATION                      |               |                        |                             |            |                |                        |
| R      | Alexander, Joyce                   | M.Ed.         | Adjunct                | Math                        | .20        | 2,200          | Fall 2021              |
| R      | Briscoe, Sonya                     | M.A.          | Adjunct                | Sociology                   | .60        | 6,600          | Fall 2021              |
| R      | Doiron, Jesse                      | M.B.A.        | Adjunct                | English                     | .14        | 1,540          | Fall 2021              |
| R      | Kibbe, Tina                        | Dh.D.         | Adjunct                | History                     | .20        | 2,200          | Fall 2021              |
| R      | Lowe, Zeb                          | M.A.          | Adjunct                | English                     | .20        | 2,200          | Fall 2021              |
| R      | Thigpen, Albert                    | Ph.D.         | Adjunct                | Government                  | .80        | 8,800          | Fall 2021              |
| R      | Thomas, Angela                     | Ed.D.         | Adjunct                | Business                    | .60        | 6,600          | Fall 2021              |
| R      | Trevey, Diane                      | M.A.          | Adjunct                | History                     | .36        | 3,960          | Fall 2021              |
| R      | Vandewalker, Rich                  | M.M.          | Adjunct                | Music                       | .20        | 2,200          | Fall 2021<br>Fall 2021 |
| R<br>R | Weatherly Roderic                  | M.A.<br>M.Ed. | Adjunct<br>Adjunct     | Speech<br>Education         | .36<br>.13 | 3.960<br>1,245 | Fall 2021<br>Fall 2021 |
| R      | Wells, Wayne<br>Woodard, Amber     | M.Eu.<br>M.S. | Adjunct                | Nutrition                   | .13        | 2,200          | Fall 2021              |
| R      | Zani, Steven                       | Ph.D.         | Adjunct                | Philosophy                  | .20        | 2,200          | Fall 2021              |
|        |                                    |               | , lajanot              | i mooopiry                  | .20        | 2,200          |                        |

### Texas State University System Miscellaneous

### 10. Miscellaneous

10.A. SRSU: Naming of the Randy Jackson Field House
10.B. TSUS: Conferring of Regents' Professor Award (SHSU: Helena Halmari)
10.C. TSUS: Conferring of Regents' Professor Award (TXST: Susan Morrison)
10.D. TSUS: Conferring of Regents' Professor Award (TXST: Rodney Rohde)
10.E. TSUS: Conferring of Regents' Student Scholar Award (LU: Taliah Belcher)
10.F. TSUS: Conferring of Regents' Student Scholar Award (SHSU: Carolyn Jess)
10.G. TSUS: Conferring of Regents' Student Scholar Award (SRSU: Gabriela Olivas)
10.H. TSUS: Conferring of Regents' Student Scholar Award (TXST: Lauren Green)
10.I. TSUS: CONSENT: Gift Report

### SRSU: Naming of the Randy Jackson Field House

Upon motion of Regent \_\_\_\_\_\_, seconded by Regent \_\_\_\_\_, it was ordered that:

Sul Ross State University be authorized to name the field house at Jackson Field as the Randy Jackson Lobo Field House.

### Explanation

Randy Jackson is an avid promoter and supporter of Sul Ross. Originally from Monahans, Texas, Randy arrived at Sul Ross as a student in the spring of 1966. He earned his bachelor's degree in government in 1968 - but didn't want to leave. He then earned a master's degree in education from Sul Ross in 1970. Randy later became one of Sul Ross' original recruiters who traveled around the state convincing, cajoling, and pulling students into the Sul Ross Lobo family.

When Randy finally left Sul Ross, he found success in the country music scene in Nashville, Tennessee. He worked with, befriended or represented many of the A-List country stars of the day, including Charlie Pride, Freddy Fender, Mac Davis and others. To this day, Randy continues to work with and produce shows at musical venues that bring in both experienced and well known artists as well as younger artists working to break through.

Over the years, Randy's commitment to and passion for Sul Ross has only continued to grow. Upon retirement, he chose to relocate to Alpine, Texas, and continue to do the job that he so loved - recruiting for Sul Ross. As a volunteer, Randy has called more parents and recruited more students to Sul Ross than nearly anyone else on the Sul Ross campus.

Randy's support for Sul Ross students and their families doesn't stop when the student arrives. Prior to the pandemic, for example, Randy and his wife had only missed one of the previous 80 football games, including out-of-town games. He and his wife have used their own resources to lead efforts to purchase jerseys, equipment, banners, and championship rings in recent years. He is regularly seen volunteering across athletic events and makes himself available to students and parents to ensure they are treated like family while in Alpine.

When the prior football field house at Jackson Field had hit about its 80th birthday, Randy decided it was time for a new one. He contacted potential donors, lobbied ex-students, and worked over anyone who might be of help to his newest project. It is important to note that the new field house was not a proposal initiated by Sul Ross; it was initiated by Randy Jackson. Randy's efforts convinced the Texas State University System Foundation to invest in the project and bring it over the goal line.

Randy still maintains a newsletter known as "From the Hill" that goes out to "the Boomers" and many others in his network to keep them appraised of goings on at Sul Ross. This year, the university named him as its first-ever "Mr. Sul Ross" during its 2021 Homecoming festivities in gratitude for his many efforts and his many years of service and dedication. Arguably, no one knows more about or loves Sul Ross more than Randy Jackson, the proudest Lobo alumni of them all.





### TSUS: Conferring of Regents' Professor Award (Helena Halmari)

Upon motion of Regent \_\_\_\_\_\_, seconded by Regent \_\_\_\_\_, upon the recommendation of the Board of Directors of the Texas State University System Foundation and nomination by the university president, it was ordered that:

- 1. The Regents' Professor Award be conferred, in perpetuity, upon Helena Halmari, Ph.D.
- 2. The Regents' Professor medallion be presented to her; that she have the right to wear such medallion at appropriate events; and that she be recognized as having received this award; and,
- 3. The attached resolution be adopted; presented to her; and forever recorded and preserved in the minutes of this Board of Regents.

Board of Regents The Texas State University System Resolution designating Helena Halmari, Ph.D. as Regents' Professor

Whereas, the Board of Regents of the Texas State University System has determined that it would advance the cause of higher education in the State of Texas and contribute to the public good of the state to create the Office of Regents' Professor; and,

Whereas, the purpose of the Office is to recognize exceptional and outstanding members of the professoriate who have achieved excellence in teaching, research, publication, and community service; demonstrating in performance of their duties, an unwavering dedication to their students, universities, and communities; and,

Whereas, the Office of Regents' Professor is a lifetime designation bestowed by the Board of Regents upon tenured faculty members who have been acknowledged by their peers and students as exceptional, and recommended by the Texas State University System Foundation Board of Directors, the Chancellor, and the University President; and,

Whereas, Helena Halmari, Ph.D., Distinguished Professor in the Department of English, joined the faculty of Sam Houston State University in 1995; and earned Master of Arts and Master of Social Sciences degrees (equivalents) at University of Tampere in Finland, a Master of Arts in English Composition from California State University, San Bernardino, a Master of Arts in Linguistics from University of Southern California, and a Ph.D. in Linguistics from University of Southern California; and,

Whereas, Dr. Halmari has written nearly 50 peer-reviewed publications, 45 articles and book chapters, and three books; served for the past 10 years as editor of the Journal of Finnish Studies, the leading journal in her field; presented more than 70 papers at national and international conferences; and received more than 20 internal and external grants; and,

Whereas, Dr. Halmari has been widely praised as a selfless advocate for students, faculty, and her discipline; served as chair of the Department of English, where she steered the creation of new programs, including the Master of Fine Arts in Creative Writing, Editing, and Publishing; and was recently honored with the title of Distinguished Professor; and,

Whereas, Dr. Halmari, by her qualities of service and character, has brought great honor to Sam Houston State University, the Texas State University System, and the great State of Texas;

Now, Therefore Be It Resolved on this 19th day of November 2021, that Helena Halmari, Ph.D., be designated a Regents' Professor and forever hold said title, including all honors, rights, and privileges pertaining thereto.

### TSUS: Conferring of Regents' Professor Award (Susan Morrison)

Upon motion of Regent \_\_\_\_\_\_, seconded by Regent \_\_\_\_\_, upon the recommendation of the Board of Directors of the Texas State University System Foundation and nomination by the university president, it was ordered that:

- 1. The Regents' Professor Award be conferred, in perpetuity, upon Susan Morrison, Ph.D.
- 2. The Regents' Professor medallion be presented to her; that she have the right to wear such medallion at appropriate events; and that she be recognized as having received this award; and,
- 3. The attached resolution be adopted; presented to her; and forever recorded and preserved in the minutes of this Board of Regents.

Board of Regents The Texas State University System Resolution designating Susan Morrison, Ph.D. as Regents' Professor

Whereas, the Board of Regents of the Texas State University System has determined that it would advance the cause of higher education in the State of Texas and contribute to the public good of the state to create the Office of Regents' Professor; and,

Whereas, the purpose of the Office is to recognize exceptional and outstanding members of the professoriate who have achieved excellence in teaching, research, publication, and community service; demonstrating in performance of their duties, an unwavering dedication to their students, universities, and communities; and,

Whereas, the Office of Regents' Professor is a lifetime designation bestowed by the Board of Regents upon tenured faculty members who have been acknowledged by their peers and students as exceptional, and recommended by the Texas State University System Foundation Board of Directors, the Chancellor, and the University President; and,

Whereas, Susan Morrison, Ph.D., University Distinguished Professor of English, joined the faculty of Texas State University in 1993, having previously served on the faculty of California State University, Fullerton; earned an A.B. degree with high honors from Swarthmore College, and a master's degree and Ph.D. in Comparative Literature from Brown University; and,

Whereas, Dr. Morrison, an internationally respected scholar, has published four books and monographs, and more than 45 journal articles and book chapters; published her award-winning creative writing as a novel, two edited books, and several poems; and received numerous awards for her scholarly and creative work, including two Words on Wings Young Adult Book Awards and gold medals in College Nonfiction and Historical Young Adult publishing; and,

Whereas, Dr. Morrison has served the university by introducing more than 25 new courses to the curriculum; led study abroad programs in the United Kingdom and an exchange program in Germany; chaired or served on more than 40 master's thesis committees; and has been recognized with three Sigma Tau Delta (the English Honor Society) Professor of the Year awards and four Alpha Chi Favorite Professor awards; and

Whereas, Dr. Morrison, by her qualities of service and character, has brought great honor to Texas State University, the Texas State University System, and the great State of Texas;

Now, Therefore Be It Resolved on this 19th day of November 2021, that Susan Morrison, Ph.D., be designated a Regents' Professor and forever hold said title, including all honors, rights, and privileges pertaining thereto.

## TSUS: Conferring of Regents' Professor Award (Rodney E. Rohde)

Upon motion of Regent \_\_\_\_\_\_, seconded by Regent \_\_\_\_\_, upon the recommendation of the Board of Directors of the Texas State University System Foundation and nomination by the university president, it was ordered that:

- 1. The Regents' Professor Award be conferred, in perpetuity, upon Rodney E. Rohde, Ph.D.
- 2. The Regents' Professor medallion be presented to him; that he have the right to wear such medallion at appropriate events; and that he be recognized as having received this award; and,
- 3. The attached resolution be adopted; presented to him; and forever recorded and preserved in the minutes of this Board of Regents.

Board of Regents The Texas State University System Resolution designating Rodney E. Rohde, Ph.D. as Regents' Professor

Whereas, the Board of Regents of the Texas State University System has determined that it would advance the cause of higher education in the State of Texas and contribute to the public good of the state to create the Office of Regents' Professor; and,

Whereas, the purpose of the Office is to recognize exceptional and outstanding members of the professoriate who have achieved excellence in teaching, research, publication, and community service; demonstrating in performance of their duties, an unwavering dedication to their students, universities, and communities; and,

Whereas, the Office of Regents' Professor is a lifetime designation bestowed by the Board of Regents upon tenured faculty members who have been acknowledged by their peers and students as exceptional, and recommended by the Texas State University System Foundation Board of Directors, the Chancellor, and the University President; and,

Whereas, Rodney E. Rohde, Ph.D., University Distinguished Professor of Clinical Laboratory Science, joined the faculty of Texas State University in 2002, having previously served as a laboratory scientist for the Centers for Disease Control and the Texas Department of State Health Services; earned a bachelor of science in Microbiology, a master of science in Biology, and a Ph.D. in Education from Texas State University; and is an American Society of Clinical Pathologists board-certified Specialist in Virology, Microbiology and Molecular Biology; and,

Whereas, Dr. Rohde, has authored two books, 16 book chapters, and more than 100 peer-reviewed articles; received more than \$800,000 in external funding; presented more than 120 refereed conference papers and 100 invited talks; served on three editorial review boards; and has received numerous awards for his expertise, including being named to the 2020 Pathologist's Power List and given the J.V. Irons Award for Scientific Excellence in recognition of the elimination of canine rabies from Texas; and,

Whereas, Dr. Rohde integrates his research and teaching to provide a rich learning experience for his students; has taught a wide range of courses; supervised more than 150 undergraduate capstone projects; served on six dissertation committees and seven master's committees; and has received an array of national, state, and local teaching and mentoring awards; and,

Whereas, Dr. Rohde, by his qualities of service and character, has brought great honor to Texas State University, the Texas State University System, and the great State of Texas;

Now, Therefore Be It Resolved on this 19th day of November 2021, that Rodney E. Rohde, Ph.D., be designated a Regents' Professor and forever hold said title, including all honors, rights, and privileges pertaining thereto.

## TSUS: Conferring of Regents' Student Scholar Award (Taliah Belcher)

Upon motion of Regent \_\_\_\_\_\_, seconded by Regent \_\_\_\_\_, upon the recommendation of the Board of Directors of the Texas State University System Foundation and nomination by the university president, it was ordered that:

- 1. The Regents' Student Scholar Award be conferred upon Taliah Belcher; and,
- 2. The Regents' Student Scholar medallion be presented to her; that she have the right to wear such medallion at appropriate events; and that she be recognized as having received this award; and,
- 3. The attached resolution be adopted; presented to her; and forever recorded and preserved in the minutes of this Board of Regents.

Board of Regents The Texas State University System Resolution designating Taliah Belcher as Regents' Student Scholar

Whereas, the Board of Regents of the Texas State University System has established the Regents' Student Scholar Award to recognize exceptional students for their outstanding academic achievement, leadership abilities, and contributions to their institutions and communities; and,

Whereas, Taliah Belcher has excelled at the highest academic levels at Lamar University, achieving a perfect 4.0 grade point average as a double major in Accounting and Finance; earning President's and Dean's List status every semester at Lamar University; and receiving several academic awards and honors, including the Lamar University Presidential Scholarship; and,

Whereas, Ms. Belcher has exhibited commendable campus involvement, having served as a member of the Lamar Ambassadors program, president of the College of Business Student Advisory Council, student director of the Office of Community Relations, and secretary/treasurer of the Student Government Association; and,

Whereas, Ms. Belcher has given back to her community by volunteering for the Students Occupationally and Academically Ready (SOAR) program, Southeast Texas Food Bank, Lamar University Community Garden, and campus sustainability efforts; and is an active member of honor societies and professional organizations including Beta Gamma Sigma Honor Society, Beta Alpha Psi Honor Society, and National Association of Black Accountants; and,

Whereas, Ms. Belcher has earned the respect of her fellow students and professors, who have described her as "dependable," "honest," "conscientious," and "kind."

Now, Therefore Be It Resolved on this 19th day of November 2021, that Taliah Belcher be hereby designated and forever hold the title of Regents' Student Scholar, for her exceptional academic achievements and her dedication to the service of others.

## TSUS: Conferring of Regents' Student Scholar Award (Carolyn Jess)

Upon motion of Regent \_\_\_\_\_\_, seconded by Regent \_\_\_\_\_, upon the recommendation of the Board of Directors of the Texas State University System Foundation and nomination by the university president, it was ordered that:

- 1. The Regents' Student Scholar Award be conferred upon Carolyn Jess; and,
- 2. The Regents' Student Scholar medallion be presented to her; that she have the right to wear such medallion at appropriate events; and that she be recognized as having received this award; and,
- 3. The attached resolution be adopted; presented to her; and forever recorded and preserved in the minutes of this Board of Regents.

Board of Regents The Texas State University System Resolution designating Carolyn Jess as Regents' Student Scholar

Whereas, the Board of Regents of the Texas State University System has established the Regents' Student Scholar Award to recognize exceptional students for their outstanding academic achievement, leadership abilities, and contributions to their institutions and communities; and,

Whereas, Carolyn Jess has excelled at the highest academic levels at Sam Houston State University, maintaining a 3.85 grade point average as an Environmental Science major; earning Dean's List status four semesters and President's List one semester at Sam Houston; and participating in several honors societies and organizations, including Alpha Lambda Delta, Chi Alpha, National Society of Collegiate Scholars, Alpha Omicron Pi Sorority, National Society of Leadership, and Success Honor Society; and,

Whereas, Ms. Jess has received numerous awards recognizing her academic achievement and potential, including G. Scott & Mary S. McCarley Environmental Science Endowed Scholarship, Houston Alumnae Panhellenic Association Scholarship, Greater Houston Lumber Association Scholarship; and having been named a 2021 Raven Scholar; and,

Whereas, Ms. Jess has given back to her community by volunteering for the Houston Arthritis Foundation Pandapalooza 5K, Gulf Coast Regional Blood Drive, Dream Center Brazoria County, and serving as a tutor for Brazoswood High School students; and,

Whereas, Ms. Jess has been lauded as a natural leader, mentor, and stand-out student who possesses a high degree of internal motivation, self-discipline, leadership, and passion for service.

Now, Therefore Be It Resolved on this 19th day of November 2021, that Carolyn Jess be hereby designated and forever hold the title of Regents' Student Scholar, for her exceptional academic achievements and her dedication to the service of others.

## TSUS: Conferring of Regents' Student Scholar Award (Gabriela Olivas)

Upon motion of Regent \_\_\_\_\_\_, seconded by Regent \_\_\_\_\_, upon the recommendation of the Board of Directors of the Texas State University System Foundation and nomination by the university president, it was ordered that:

- 1. The Regents' Student Scholar Award be conferred upon Gabriela Olivas; and,
- 2. The Regents' Student Scholar medallion be presented to her; that she have the right to wear such medallion at appropriate events; and that she be recognized as having received this award; and,
- 3. The attached resolution be adopted; presented to her; and forever recorded and preserved in the minutes of this Board of Regents.

Board of Regents The Texas State University System Resolution designating Gabriela Olivas as Regents' Student Scholar

Whereas, the Board of Regents of the Texas State University System has established the Regents' Student Scholar Award to recognize exceptional students for their outstanding academic achievement, leadership abilities, and contributions to their institutions and communities; and,

Whereas, Gabriela Olivas has excelled at the highest academic levels at Sul Ross State University, maintaining a 3.87 grade point average as an English major; earning Dean's List status every semester at Sul Ross; participating in the McNair Scholars Program; and receiving several academic awards and honors, including the Freshman Leadership Scholarship, Strauser Seales Scholarship, Ira Blanton Folklore Scholarship, and Promise Scholarship; and

Whereas, Ms. Olivas has demonstrated exceptional campus involvement, having participated in the Freshman Leadership Program; serving as president and vice president of Sigma Tau Delta, the international English honor society; and working as culture reporter for The Skyline, Sul Ross' student newspaper; and,

Whereas, Ms. Olivas has given back to her community by volunteering for the Presidio Fine Arts Festival, Highway Cleanup initiative, and creating a poetry contest for Sul Ross students; and,

Whereas, Ms. Olivas has earned the respect of faculty and peers at Sul Ross, recognized as a leader among English majors in part because she encourages others to take the initiative and lead.

Now, Therefore Be It Resolved on this 19th day of November 2021, that Gabriela Olivas be hereby designated and forever hold the title of Regents' Student Scholar, for her exceptional academic achievements and her dedication to the service of others.

## TSUS: Conferring of Regents' Student Scholar Award (Lauren Green)

Upon motion of Regent \_\_\_\_\_\_, seconded by Regent \_\_\_\_\_, upon the recommendation of the Board of Directors of the Texas State University System Foundation and nomination by the university president, it was ordered that:

- 1. The Regents' Student Scholar Award be conferred upon Lauren Green; and,
- 2. The Regents' Student Scholar medallion be presented to her; that she have the right to wear such medallion at appropriate events; and that she be recognized as having received this award; and,
- 3. The attached resolution be adopted; presented to her; and forever recorded and preserved in the minutes of this Board of Regents.

Board of Regents The Texas State University System Resolution designating Lauren Green as Regents' Student Scholar

Whereas, the Board of Regents of the Texas State University System has established the Regents' Student Scholar Award to recognize exceptional students for their outstanding academic achievement, leadership abilities, and contributions to their institutions and communities; and,

Whereas, Lauren Green has excelled at the highest academic levels at Texas State University, maintaining a 3.88 grade point average as a Theatre major; earning Dean's List status every semester since 2019; and receiving several academic awards and honors, including the BOKO Awards Innovative Program of the Year, 2021 Student Employee of the Year, and Healthy Cats Peer Educators Best New Member Award; and,

Whereas, Ms. Green has demonstrated exceptional campus involvement, having served as an officer for Healthy Cats Peer Education program, member of the Jeremy Torres Lab Theatre Board, member of the Women of Color Forum, and member of the theatre service fraternity Alpha Psi Omega; and,

Whereas, Ms. Green has given back to her community by volunteering for the Great Texas River Clean Up, Hays Caldwell Women's Center, Texas State IMPACT biblical fellowship program, and children's ministry program at her home church in San Marcos; and,

Whereas, Ms. Green has earned the respect of faculty and peers at Texas State, lauded as "one of the most mature, perceptive, imaginative" students ever encountered in the Theatre program.

Now, Therefore Be It Resolved on this 19th day of November 2021, that Lauren Green be hereby designated and forever hold the title of Regents' Student Scholar, for her exceptional academic achievements and her dedication to the service of others.

### TSUS: Acknowledgement of Gifts and Gifts-in-Kind

#### Recommendation

The Board of Regents acknowledges and approves receipt of the gifts and gifts-in-kind received by the Texas State University System components.

#### Background

In accordance with the System Rules and Regulations, Chapter III, Section 1.(12) Gift Acceptance, Subsection 1.(12)3 The President of each Component will report all gifts with a value of at least \$5,000 (including cash, personal property, and intellectual property) to the Chancellor for reporting publicly to the Board. Upon written request of the donor, the Board report and minutes shall not state the donor's name and/or the gift's value.

## Lamar University

## The following gifts of \$5,000 or more were made payable to Lamar University.

| DATE      | DONOR                                     | AMOUNT      | BENEFICIARY(IES)  |
|-----------|---|-------------|---|
| 6/10/2021 | Mr. and Mrs. Roger D. McCurry             | \$15,000.00 | Innovative Learning Labs  |
| 6/14/2021 | Chartwells                                | \$34,000.00 | Chartwells Scholarship in Dietetics;<br>Chartwells Scholarship in Hospitality<br>Administration; and Chartwells<br>Scholarship in Marketing                                   |
| 6/14/2021 | Estate of Dr. Bob Rogan                   | \$9,323.10  | College of Fine Arts and Communication<br>– Friends of the Arts   |
| 6/21/2021 | The Hargrove Foundation                   | \$10,000.00 | Hargrove Foundation Scholarship Fund  |
| 6/28/2021 | Southeast Texas Food Bank                 | \$15,000.00 | Innovative Learning Labs  |
| 7/1/2021  | TOTAL Petrochemicals USA, Inc.            | \$5,000.00  | College of Engineering - Marketing  |
| 7/2/2021  | Enterprise Holdings Foundation            | \$5,000.00  | Center for Career and Professional<br>Development   |
| 7/2/2021  | Juanita Parker Corbin Charitable<br>Trust | \$6,000.00  | Department of Athletics – Women's<br>Softball   |
| 7/9/2021  | Donald T. Boumans Foundation              | \$10,000.00 | Donald T. Boumans Memorial<br>Scholarship   |
| 7/13/2021 | Education First Federal Credit<br>Union   | \$15,000.00 | Innovative Learning Labs  |
| 7/16/2021 | Capital One N.A.                          | \$10,000.00 | Division of Global Diversity and Inclusion<br>Excellence – African American Male<br>Professionals (Men of Excellence) and<br>Mi Socio (Unidad Scholars) Mentoring<br>Programs |
| 7/28/2021 | Mr. John J. McManus, Jr.                  | \$5,000.00  | John J. McManus, Jr. Scholarship in<br>Engineering  |

| 8/4/2021  | Mobiloil Credit Union                   | \$7,845.00  | Department of Athletics – Corporate<br>Sponsorship                    |
|-----------|---|-------------|---|
| 8/5/2021  | CommunityBank of Texas, N.A.            | \$21,240.00 | Department of Athletics – Football Suite                              |
| 8/5/2021  | Mr. Mike Coy                            | \$5,000.00  | Department of Athletics – Men's<br>Baseball                           |
| 8/5/2021  | DuPont Goodrich Federal Credit<br>Union | \$11,868.00 | Department of Athletics – Corporate Sponsorship                       |
| 8/5/2021  | The Echo Group, Ltd.                    | \$21,240.00 | Department of Athletics – Football Suite                              |
| 8/5/2021  | FivePoint Credit Union                  | \$19,470.00 | Department of Athletics – Corporate<br>Sponsorship                    |
| 8/5/2021  | Market Basket Stores                    | \$5,000.00  | Department of Athletics – Corporate<br>Sponsorship                    |
| 8/5/2021  | Neches Federal Credit Union             | \$8,064.00  | Department of Athletics – Corporate<br>Sponsorship                    |
| 8/5/2021  | Provost Umphrey Law Firm,<br>L.L.P.     | \$14,500.00 | Department of Athletics – Corporate<br>Sponsorship                    |
| 8/5/2021  | Trans-Global Solutions, Inc.            | \$21,240.00 | Department of Athletics – Football Suite                              |
| 8/12/2021 | Baptist Hospitals of Southeast<br>Texas | \$8,000.00  | College of Arts and Science – JoAnne<br>Gay Dishman School of Nursing |
| 8/13/2021 | Goodyear Tire and Rubber<br>Company     | \$5,000.00  | KVLU National Public Radio  |
| 8/16/2021 | International Society for<br>Automation | \$6,000.00  | Southeast Texas Section of ISA<br>Scholarship in Engineering          |
| 8/31/2021 | Anonymous                               | \$28,444.87 | Scholarship Fund for Graduate Students<br>in Mathematics              |

Total: \$337,234.97

## The following Gifts-in-Kind valued at \$5,000 or more were given to the Lamar University.

| DATE      | DONOR               | AMOUNT      | BENEFICIARY(IES)                                  |
|-----------|---------------------|-------------|---|
| 7/28/2021 | Houston Grand Opera | \$15,000.00 | College of Fine Arts and Communication (Lighting) |

Total: \$15,000.00

## Lamar University Foundation

## The following gifts of \$5,000 or more were made payable to Lamar University Foundation.

| DATE      | DONOR   | AMOUNT       | BENEFICIARY(IES)   |
|-----------|---|--------------|--|
| 6/10/2021 | Estate of Maxine H. Blankfield  | \$34,205.26  | Lamar University Blankfield Student<br>Scholarship Fund                                |
| 6/10/2021 | Drs. Lisa and Charles Gongre  | \$30,000.00  | Dr. Charles Gongre Scholarship in<br>English   |
| 6/10/2021 | The Jerry C. Dearing Family<br>Foundation   | \$350,000.00 | Department of Athletics – Athletic Director<br>Discretionary Fund and Men's Basketball |
| 6/10/2021 | Mr. and Mrs. Roger D. McCurry   | \$150,000.00 | Department of Athletics – Women's<br>Basketball  |
| 6/10/2021 | Mr. and Mrs. Michael P. Roebuck,<br>Sr.   | \$20,000.00  | Department of Athletics – Athletic Director<br>Discretionary Fund                      |
| 6/10/2021 | Mr. and Mrs. Ronnie L. Smith  | \$50,000.00  | Ronnie Smith Family Scholarship  |
| 6/10/2021 | Ms. Judith A. Johnston and Dr. J.<br>Donald Warren, Jr.                                     | \$10,000.00  | School of Accounting and Information Systems Fund Honoring H. A. Barlow                |
| 6/11/2021 | Mrs. Geraldine W. Edwards   | \$10,000.00  | Catherine Edwards and Lum C. Edwards<br>III Memorial Scholarship                       |
| 6/11/2021 | The T. Rowe Price Program for<br>Charitable Giving, on behalf of<br>Mr. and Mrs. Ron Robins | \$5,000.00   | Robins Award for Academic Excellence   |
| 6/14/2021 | Mr. and Mrs. Larry D. Norwood   | \$5,000.00   | Dr. Kenneth R. Evans Distinguished<br>Faculty Fellowship Endowment                     |

| 6/23/2021 | Southwest Chemical Association   | \$14,378.55  | Southwest Chemical Association<br>Scholarship in Chemical Engineering                          |
|-----------|--|--------------|--|
| 6/28/2021 | Ms. Maxine Johnston  | \$110,000.00 | Mary and John Gray Library Special<br>Collections  |
| 6/30/2021 | The Edward and Helen<br>Oppenheimer Foundation   | \$15,000.00  | Catherine Edwards and Lum C. Edwards<br>III Memorial Scholarship                               |
| 7/1/2021  | Enterprise Holdings Foundation   | \$5,000.00   | Department of Athletics – Athletic Director<br>Discretionary Fund                              |
| 7/2/2021  | Juanita Parker Corbin Charitable<br>Trust  | \$10,000.00  | Cynthia Booker West Memorial<br>Scholarship in Art; Merle Merritt Booker<br>Scholarship in Art |
| 7/2/2021  | Mr. and Mrs. Michael S. Rogers   | \$30,000.00  | Mary and Michael Rogers Presidential<br>Innovation Fund  |
| 7/8/2021  | Estate of Maxine H. Blankfield   | \$34,225.72  | Lamar University Blankfield Student<br>Scholarship Fund  |
| 7/14/2021 | Mr. and Mrs. Thomas Eveland  | \$7,500.00   | Dr. H. E. and Doris J. Eveland Memorial<br>Regents Scholarship in Geology                      |
| 8/2/2021  | Mr. and Mrs. Todd Hoffman  | \$10,000.00  | School of Accounting and Information<br>Systems Fund Honoring H. A. Barlow                     |
| 8/9/2021  | Estate of Maxine H. Blankfield   | \$36,415.41  | Lamar University Blankfield Student<br>Scholarship Fund  |
| 8/10/2021 | Estate of Dr. Kendrick Aung  | \$25,000.00  | Dr. Kendrick Aung Memorial Scholarship<br>and Design Award in Mechanical<br>Engineering        |
| 8/16/2021 | Helen Caldwell Locke & Curtis<br>Blakey Locke Charitable Trust, on<br>behalf of Mr. and Mrs. Charles B.<br>Locke | \$50,000.00  | Locke Family Regents Scholarship   |
| 8/16/2021 | Ms. Linda Gonzalez and Mr.<br>Roland X. Rodriguez  | \$10,000.00  | Roland Rodriguez Endowment for the College of Business   |

Total: \$1,040,015.79

## The following Gifts-in-Kind valued at \$5,000 or more were given to the Lamar University Foundation.

| DATE     | DONOR       |        | AMOUNT      | BENEFICIARY(IES)   |
|----------|-------------|--------|-------------|--|
| 7/2/2021 | Apple, Inc. |        | \$18,290.85 | College of Education and Human<br>Development – Apple Community<br>Education Initiatives |
|          |             | Total: | \$18,290.85 |  |

## Explanations

## The following gifts of \$5,000 or more were made to Lamar University.

- Mr. and Mrs. Roger D. McCurry gave a restricted gift of \$15,000.00 to implement the N.E.S.T. Innovative Learning Lab at BISD's Regina Howell Elementary School.
- Chartwells gave \$34,000.00 to add to the Chartwells Scholarship in Dietetics; Chartwells Scholarship in Hospitality Administration; and the Chartwells Scholarship in Marketing.
- The Estate of Dr. Bob Rogan gave a bequest of \$9,323.10 to the College of Fine Arts and Communication for Friends of the Arts.
- The Hargrove Foundation gave \$10,000.00 to add to The Hargrove Foundation Scholarship Fund.
- Southeast Texas Food Bank gave a restricted gift of \$15,000.00 to implement the N.E.S.T. Innovative Learning Lab at BISD's Homer Drive Elementary School.
- TOTAL Petrochemicals USA, Inc. gave \$5,000.00 to the College of Engineering Marketing for LITE, the Lamar Introduction to Engineering summer camp program.
- Enterprise Holdings Foundation gave \$5,000.00 to the Center for Career and Professional Development for Employer Relations and Future Leaders Program.
- Juanita Parker Corbin Charitable Trust gave \$6,000.00 to the Department of Athletics for the Women's Softball Program.
- Donald T. Boumans Foundation gave \$10,000.00 to add to the Donald T. Boumans Memorial Scholarship.
- Education First Federal Credit Union gave a restricted gift of \$15,000.00 to implement the N.E.S.T Innovative Learning Lab at BISD Guess Elementary School.
- Capital One N.A. gave \$10,000.00 to the Division of Global Diversity and Inclusive Excellence for the African American Male Professionals (Men of Excellence) and Mi Socio (Unidad Scholars) mentoring programs.
- Mr. John J. McManus, Jr. gave \$5,000.00 to help establish the John J. McManus, Jr. Scholarship in Engineering.
- Mobiloil Credit Union gave \$7,845.00 to the Department of Athletics for a 2020-2021 Corporate Sponsorship.
- CommunityBank of Texas, N. A. gave \$21,240.00 to the Department of Athletics for a 2021-2022 Football Suite.
- Mr. Mike L. Coy pledged \$5,000.00 to the Department of Athletics for the Men's Baseball Program.

- Dupont Goodrich Federal Credit Union gave \$11,868.00 to the Department of Athletics for a 2020-2021 Corporate Sponsorship.
- The Echo Group, LTD gave \$21,240.00 to the Department of Athletics for a 2021-2022 Football Suite.
- FivePoint Credit Union gave \$19,470.00 to the Department of Athletics for a 2020-2021 Corporate Sponsorship.
- Market Basket Stores gave \$5,000.00 to the Department of Athletics for a 2020-2021 Corporate Sponsorship.
- Neches Federal Credit Union gave \$8,064.00 to the Department of Athletics for a 2020-2021 Corporate Sponsorship.
- Provost Umphrey Law Firm, L.L.P. gave \$14,500.00 to the Department of Athletics for a 2020-2021 Corporate Sponsorship.
- Trans-Global Solutions, Inc. gave \$21,240.00 to the Department of Athletics for a 2021-2022 Football Suite.
- Baptist Hospitals of Southeast Texas gave \$8,000.00 to the College of Arts and Sciences for the JoAnne Gay Dishman School of Nursing for sponsorship of the 2021-2022 Nursing Awards Ceremony.
- Goodyear Tire and Rubber Company gave \$5,000.00 to KVLU, the university's national public radio station.
- International Society for Automation (ISA) gave \$6,000.00 to add to the Southeast Texas Section of ISA Scholarship in Engineering.
- An Anonymous Donor gave securities that we valued for our internal purposes at \$28,444.87 to add to the Scholarship Fund for Graduate Students in Mathematics.

## The following Gifts-in-Kind valued at \$5,000 or more was given to the Lamar University.

• Houston Grand Opera gave 22 ETC Source Four Lighting Instruments to the College of Fine Arts and Communication for stage presentations.

## The following gifts of \$5,000 or more were made to the Lamar University Foundation.

- The Estate of Maxine H. Blankfield gave a bequest of \$34,205.26 to add to the Lamar University Blankfield Scholarship Fund.
- Drs. Lisa and Charles Gongre gave an IRA distribution of \$30,000.00 to establish the Dr. Charles Gongre Scholarship in English.
- The Jerry C. Dearing Family Foundation gave \$350,000.00 to the Department of Athletics for the Athletic Director Discretionary Fund and the Men's Basketball Program.
- Mr. and Mrs. Roger D. McCurry pledged \$150,000.00 to the Department of Athletics for the Women's Basketball Program.
- Mr. and Mrs. Michael P. Roebuck, Sr. gave \$20,000.00 to the Department of Athletics for the Athletic Director Discretionary Fund.
- Mr. and Mrs. Ronnie L. Smith gave \$50,000.00 to establish the Ronnie Smith Family Scholarship.
- Ms. Judith A. Johnston and Dr. J. Donald Warren, Jr. gave \$10,000.00 to add to the School of Accounting and Information Systems Fund Honoring H. A. Barlow.
- Mrs. Geraldine W. Edwards gave \$10,000.00 to add to the Catherine Edwards and Lum C. Edwards III Memorial Scholarship.

- The T. Rowe Price Program for Charitable Giving, upon advisement of Mr. and Mrs. Ron Robins, gave \$5,000.00 to add to the Robins Award for Academic Excellence.
- Mr. and Mrs. Larry D. Norwood gave a restricted gift of \$5,000.00 to the Dr. Kenneth R. Evans Distinguished Faculty Fellowship Endowment.
- Southwest Chemical Association gave \$14,378.55 to add to the Southwest Chemical Association Scholarship in Chemical Engineering.
- Ms. Maxine Johnston gave \$110,000.00 to the Mary and John Gray Library Special Collections.
- The Edward and Helen Oppenheimer Foundation gave \$15,000.00 to add to the Catherine Edwards and Lum C. Edwards III Memorial Scholarship.
- Enterprise Holdings Foundation gave \$5,000.00 to the Department of Athletics for the Athletic Director Discretionary Fund.
- Juanita Parker Corbin Charitable Trust gave \$10,000.00 to the Merle Merritt Booker Scholarship in Art and the Cynthia Booker West Memorial Scholarship in Art.
- Mr. and Mrs. Michael S. Rogers gave an IRA distribution of \$30,000.00 to establish the Mary and Michael Rogers Presidential Innovation Fund.
- The Estate of Maxine H. Blankfield gave a bequest of \$34,225.72 to add to the Lamar University Blankfield Scholarship Fund.
- Mr. and Mrs. Tom Eveland gave \$7,500.00 to add to the Dr. H. E. and Doris J. Eveland Memorial Regents Scholarship in Geology.
- Mr. and Mrs. Todd Hoffman gave \$10,000.00 to add to the School of Accounting and Information Systems Fund Honoring H. A. Barlow.
- The Estate of Maxine H. Blankfield gave a bequest of \$36,415.41 to add to the Lamar University Blankfield Scholarship Fund.
- The Estate of Dr. Kendrick Aung gave a bequest of \$25,000.00 to establish the Dr. Kendrick Aung Memorial Scholarship and Design Award in Mechanical Engineering.
- Helen Caldwell Locke and Curtis Blakey Locke Charitable Trust, on behalf of Mr. and Mrs. Charles B. Locke, gave \$50,000.00 to the Locke Family Regents Scholarship.
- Ms. Linda Gonzalez and Mr. Roland X. Rodriguez gave \$10,000.00 to add to the Roland Rodriguez Endowment for the College of Business.

# The following Gifts-in-Kind valued at \$5,000 or more were given to the Lamar University Foundation.

• Apple Inc. gave one hundred eighty-three Logitech Slim Folio Cases with Integrated Bluetooth Keyboards for iPads to the Lamar University Foundation for the College of Education and Human Development for the Apple Community Education Initiatives Program.

## Sam Houston State University

| DATE      | AMOUNT       | BENEFICIARY(IES)  |
|-----------|--------------|---|
| 6/22/2021 | \$5,000.00   | Men's Basketball Enrichment   |
| 7/7/2021  | \$5,000.00   | COBA Enrichment   |
| 7/9/2021  | \$10,000.00  | Sonny Sikes Rodeo and the Sikes Family Scholarship Endowment                  |
| 7/12/2021 | \$445,000.00 | Smith-Hutson Endowed Scholarship Program                                      |
| 7/13/2021 | \$5,000.00   | Alumni Enrichment   |
| 7/13/2021 | \$366,000.00 | Smith-Hutson Endowed Scholarship Program                                      |
| 7/13/2021 | \$99,229.05  | Janet E. Piper Scholarship Endowment  |
| 7/13/2021 | \$5,000.00   | Alumni Enrichment   |
| 7/15/2021 | \$6,500.00   | Pollard Family Scholarship Endowment; Alumni<br>Enrichment                    |
| 7/16/2021 | \$5,000.00   | Alumni Life Member Endowment  |
| 7/21/2021 | \$350,000.00 | Friends of Physics  |
| 7/21/2021 | \$10,000.00  | Everett Family Biology Scholarship Endowment                                  |
| 7/21/2021 | \$5,000.00   | Everett Family Biology Endowed Scholarship                                    |
| 7/22/2021 | \$5,000.00   | Pollard Family Scholarship Endowment  |
| 7/23/2021 | \$12,500.00  | San Antonio Livestock Expositions, Inc. Scholarship                           |
| 7/28/2021 | \$5,000.00   | Michelle A. Edwards Memorial Scholarship                                      |
| 7/29/2021 | \$5,000.00   | Alumni Enrichment   |
| 7/29/2021 | \$5,000.00   | Alumni Enrichment   |
| 8/2/2021  | \$5,000.00   | Alumni Enrichment   |
| 8/3/2021  | \$5,000.00   | Donna Kadlubar Carnahan Scholarship Endowment                                 |
| 8/4/2021  | \$10,000.00  | Nathan Scott Peschke Memorial Scholarship                                     |
| 8/9/2021  | \$5,000.00   | Sheriff Rand M. Henderson and Christina B.<br>Henderson Scholarship Endowment |
| 8/11/2021 | \$326,150.00 | Terry Foundation Scholarship  |

| 8/11/2021           | \$5,000.00     | David Warren-Hammack Memorial Scholarship<br>Endowment  |
|---------------------|----------------|---|
| 8/11/2021           | \$5,000.00     | COBA Enrichment   |
| 8/11/2021           | \$5,000.00     | NCAA Academic Advisor Account   |
| 8/11/2021           | \$5,000.00     | Alumni Enrichment   |
| 8/17/2021           | \$28,500.00    | San Antonio Livestock Expositions, Inc. Scholarship   |
| 8/17/2021           | \$21,000.00    | Golf Enrichment; Alumni Enrichment  |
| 8/18/2021           | \$14,000.00    | Beth R. Smith Glasshoff `15 Criminal Justice Scholarship Endowment                              |
| 8/25/2021           | \$250,000.00   | Jennie M. Hollis Scholarship Endowment  |
| 8/30/2021           | \$10,000.00    | William Paul "Bill" Thomas, Jr. Music Enrichment<br>Endowment                                   |
| 8/30/2021           | \$16,470.00    | Robert L. and Toni C. Bruner Scholarship Endowment;<br>Miscellaneous                            |
| 8/31/2021           | \$8,000.00     | Jennie M. Hollis Endowed Scholarship  |
| 8/31/2021           | \$34,680.00    | Friends of Agricultural Sciences  |
| 8/31/2021           | \$50,000.00    | Athletic Construction Fund-HTCF   |
| 8/31/2021           | \$5,271.33     | Friends of Engineering Technology   |
| 8/31/2021           | \$100,000.00   | Steve and Ursel Billings Scholarship Endowment;<br>Steve and Ursel Billings Endowed Scholarship |
| 9/9/2021            | \$5,000.00     | Golf Unspecified  |
| 9/10/2021           | \$100,000.00   | Video Scoreboard  |
| 9/15/2021           | \$7,500.00     | COBA Enrichment; Friends of Music   |
| 9/16/2021           | \$20,000.00    | Golf Enrichment   |
| TOTAL               | \$2,390,800.38 |   |
| Gifts-In-Kind       |                |   |
| 8/19/2021           | \$5,684.98     | GIK-Tripod Thrift   |
| TOTAL GIFTS-IN-KIND | \$5,684.98     |   |

## **University and Foundation Endowments**

Sul Ross State University's endowment had a market value of \$26,412,737.85 through August 2021. Additionally Sul Ross State University Foundation had a balance of \$1,440,793.67 between endowments and current use funds.

## **Advancement and Donor Relations**

Sul Ross and its foundations received 203 gifts from July 1<sup>st</sup> to September 30<sup>th</sup> 2021 totaling \$341,289.46. Advancement is working with departments across campus to set up their own individual donation pages where they can direct donors and friends to support their area. The Library, Archives, Football and Alumni have been completed. In addition Advancement is working with a new email system, Campaign Monitor, that has helped to highlight issues with our email list and past processes to maintaining it.

## Alumni Relations

Alumni Relations currently has 294 lifetime alumni memberships and 261 annual alumni memberships. Alumni attended the Alumni ANRS Rodeo Exes reunion in July and had a membership drive at the event. Additionally in September Alumni, Advancement and the President's office hosted Rodeo alumni at the collegiate rodeo for all three days.

| Mr. Wayne Thorp                                      | 8/10/2021 | 50,000.00 | Jackson Field Turf Project Fund            |
|--|-----------|-----------|--|
| Texas Parks and Wildlife<br>Foundation               | 9/29/2021 | 50,000.00 | BRI TPWF Black Bear Project                |
| The William H. Pitt Foundation,<br>Inc.              | 9/29/2021 | 15,000.00 | Museum of the Big Bend<br>Advancement Fund |
| Wild Sheep Foundation                                | 9/29/2021 | 10,000.00 | BRI WSF BAM                                |
| Mr. Jay H. Floyd                                     | 8/10/2021 | 10,000.00 | BRI Stewardship Program                    |
| The Yarborough Foundation                            | 8/10/2021 | 10,000.00 | BRI Stewardship Program                    |
| The William H. Pitt Foundation,<br>Inc.              | 9/29/2021 | 10,000.00 | President's Support Group                  |
| Mr. John R. Weisman                                  | 8/10/2021 | 10,000.00 | Trappings of Texas                         |
| Fidelity Charitable Gift Fund                        | 8/10/2021 | 5,000.00  | Trans-Pecos Archaeological<br>Program      |
| Safari Club International West                       | 9/29/2021 | 5,000.00  | BRI Big Game Telomere                      |
| Texas Chapter Inc.                                   |           |           | Research                                   |
| Safari Club International West<br>Texas Chapter Inc. | 9/29/2021 | 5,000.00  | BRI BAM Diet                               |

## Sul Ross State University

## Sul Ross State University Foundation

| Mr. Robert Wagnon    | 8/17/2021 | 5,000.00 | SRSU Foundation |
|----------------------|-----------|----------|-----------------|
| Mr. Rick D. Stephens | 7/13/2021 | 5,000.00 | SRSU Foundation |

## Friends of the Center for Big Bend Studies

| Ms. Anne S. Calaway | 9/9/2021 | 10,000.00 | Friends of the Center for Big Bend |
|---------------------|----------|-----------|------------------------------------|
|                     |          |           | Studies                            |

## Explanation

Mr. Wayne Thorp donated \$50,000 to the Jackson Field Turf Fund to pay for the football field.

Texas Parks and Wildlife Foundation donated \$50,000 towards a Black Bear project with BRI.

The William H. Pitt Foundation donated \$15,000 to the Museum of the Big Bend Advancement Fund.

The Wild Sheep Foundation donated \$10,000 to BRI for a sheep research project.

Mr. Jay Floyd donated \$10,000 to the BRI Stewardship Program.

The Yarborough Foundation donated \$10,000 to the BRI Stewardship Program.

The William H. Pitt Foundation donated \$10,000 to the President's Support Group.

Mr. John Weisman donated \$10,000 the Museum of the Big Bend's Trappings of Texas event.

An anonymous donation came from the Fidelity Charitable Gift Fund for the Center for Big Bend Studies Trans-Pecos Archaeological Program.

Safari Club International West Texas Chapter donated \$5,000 to the BRI Big Game Telomere Research project.

Safari Club International West Texas Chapter donated \$5,000 to the BRI BAM Diet research project.

Mr. Robert Wagnon donated \$5,000 to the Sul Ross State University Foundation's general fund.

Mr. Rick Stephens donated \$5,000 to the Sul Ross State University Foundation's general fund.

Ms. Anne Calaway donated \$10,000 to the Center for Big Bend Studies.

## Texas State University

## The following gifts of \$5,000 or more were made payable to Texas State University.

| Date(s) of Gift | Gift Amount | Beneficiary(ies)   |
|-----------------|-------------|--|
| 04/02/2021      | \$6,000     | College of Fine Arts and Communication – Sound Recording Technology Scholarship                      |
| 04/05/2021      | \$10,000    | College of Fine Arts and Communication – Musical<br>Theatre Excellence Fund                          |
| 04/05/2021      | \$30,000    | College of Fine Arts and Communication – Musical Theatre Excellence Fund                             |
| 04/07/2021      | \$10,000    | McCoy College of Business Administration –<br>Professional Selling Partners' Program                 |
| 04/12/2021      | \$10,000    | McCoy College of Business Administration –<br>Professional Selling Partners' Program                 |
| 04/13/2021      | \$5,000     | McCoy College of Business Administration –<br>Professional Selling Partners' Program                 |
| 04/19/2021      | \$5,000     | Department of Athletics – Men's Golf Birdie Club<br>Non-Membership                                   |
| 04/22/2021      | \$25,000    | Department of Athletics – Football Locker Room and<br>End Zone Project Donations                     |
| 04/23/2021      | \$5,000     | McCoy College of Business Administration –<br>Professional Selling Partners' Program                 |
| 04/26/2021      | \$10,000    | McCoy College of Business Administration –<br>Professional Selling Partners' Program                 |
| 04/26/2021      | \$10,000    | College of Fine Arts and Communication – College of<br>Fine Arts and Communication Excellence Fund   |
| 04/28/2021      | \$35,000    | Office of the Provost and Vice President of Academic Affairs – Chartwell's Undergraduate Scholarship |
| 04/28/2021      | \$5,000     | Department of Athletics – Women's Golf Birdie Club<br>Non-Membership                                 |
| 04/28/2021      | \$5,000     | College of Science and Engineering – Manufacturing<br>Research Senior Design Fund                    |
| 04/29/2021      | \$130,000   | College of Health Professions – Long Term Care<br>Administration Certificate Program                 |

| 05/18/2021 | \$60,000  | Office of the Provost and Vice President of Academic Affairs – Crankstart Re-entry Scholarship Program               |  |  |  |
|------------|-----------|--|--|--|--|
| 05/18/2021 | \$5,000   | College of Education – Empress Y Zedler<br>Endowment   |  |  |  |
| 05/18/2021 | \$15,000  | Department of Athletics – Athletic Suite Donations   |  |  |  |
| 05/18/2021 | \$5,420   | Department of Athletics – Athletic Club Seat<br>Donations, Athletic Club Seat Obligation, Bobcat<br>Club Annual Fund |  |  |  |
| 05/21/2021 | \$75,000  | College of Liberal Arts – Katherine A. Porter<br>Operating   |  |  |  |
| 05/21/2021 | \$5,000   | Division of University Advancement – Alumni<br>Association Priority Fund   |  |  |  |
| 05/26/2021 | \$17,710  | College of Liberal Arts – Department of Geography  |  |  |  |
| 05/27/2021 | \$8,000   | Department of Athletics – Bobcat Seat Obligation,<br>Athletic Club Seat Donations                                    |  |  |  |
| 05/28/2021 | \$65,000  | College of Science and Engineering – Chemistry and Biochemistry  |  |  |  |
| 06/01/2021 | \$5,000   | Division of Information Technology – Wittliff<br>Collections Support Fund  |  |  |  |
| 06/02/2021 | \$15,000  | Department of Athletics – Bobcat Club Outright Gifts   |  |  |  |
| 06/03/2021 | \$10,000  | Department of Athletics – Football Locker Room and<br>End Zone Project Donations                                     |  |  |  |
| 06/04/2021 | \$52,000  | Division of Student Affairs – Fencing Sport Club   |  |  |  |
| 06/07/2021 | \$30,000  | Department of Athletics – Athletic Suite Donations   |  |  |  |
| 06/07/2021 | \$5,000   | Division of Information Technology – Wittliff<br>Collections Renovations   |  |  |  |
| 06/09/2021 | \$8,000   | Department of Athletics – Bobcat Club Seat<br>Obligation, Athletic Club Seat Donations                               |  |  |  |
| 06/09/2021 | \$10,000  | College of Fine Arts and Communication – Spencer Lockett Music Scholarship Fund                                      |  |  |  |
| 06/10/2021 | \$100,000 | College of Liberal Arts – Department of Psychology   |  |  |  |
| 06/10/2021 | \$110,000 | College of Health Professions – St. David's<br>Foundation Scholarship  |  |  |  |

| 06/11/2021 | \$5,000            | Department of Athletics – Bobcat Club Seat<br>Obligation, Bobcat Club Annual Fund, Athletic Club<br>Seat Donations |  |
|------------|--------------------|--|--|
| 06/11/2021 | \$25,000           | College of Science and Engineering – Industry<br>Support Scholarship Fund (ISSF)                                   |  |
| 06/11/2021 | \$10,500           | Department of Athletics – Bobcat Club Seat<br>Obligation, Athletic Club seat Donations                             |  |
| 06/11/2021 | \$5,000            | Division of Information Technology – Wittliff<br>Collections Renovations   |  |
| 06/11/2021 | \$7,000            | Department of Athletics – Bobcat Club Seat<br>Obligation, Athletic Club Seat Donations                             |  |
| 06/16/2021 | \$25,000           | Office of the Provost and Vice President of Academic<br>Affairs – Meadows Center Headwaters Fund                   |  |
| 06/17/2021 | \$10,000           | McCoy College of Business Administration –<br>Professional Selling Partners' Program                               |  |
| 06/17/2021 | \$21,000           | Department of Athletics – Bobcat Club Seat<br>Obligation, Bobcat Club Annual Fund, Athletic Club<br>Seat Donations |  |
| 06/17/2021 | \$10,000           | College of Fine arts and Communication – The<br>Patrick Webb Price Award   |  |
| 06/18/2021 | \$5,000            | College of Liberal Arts – Carol Whitcraft Fredericks<br>Excellence Fund in International Studies                   |  |
| 06/18/2021 | \$9,000            | Department of Athletics – Athletic Club Seat<br>Donations  |  |
| 06/21/2021 | \$10,000           | College of Fine Arts and Communication – Carol<br>Whitcraft Fredricks Excellence Fund in International<br>Studies  |  |
| 06/23/2021 | \$20,000           | College of Fine Arts and Communication – Herman<br>Casey Memorial Fund in Sculpture                                |  |
| 06/23/2021 | \$15,000           | Department of Athletics – Athletic Suite Donations   |  |
| 06/25/2021 | \$16,000           | Department of Athletics – Athletic Club Seat<br>Donations, Bobcat Club Seat Obligation, Bobcat Club<br>Annual Fund |  |
| 06/28/2021 | \$13,535           | College of Science and Engineering – Think Film<br>Characterization Equipment Fund                                 |  |
| 06/30/2021 | \$5,000            | McCoy College of Business Administration –<br>Professional Selling Partners' Program                               |  |
| 06/30/2021 | \$6,000            | Office of the Provost and Vice President for<br>Academic Affairs – Bruce Lane Scholarship                          |  |
| TOTAL:     | <u>\$1,120,165</u> |  |  |

TOTAL: <u>\$1,120,165</u>

The following Gifts-in-Kind valued at \$5,000 or more were made to Texas State University.

| Date(s) of Gift | Gift Amount      | Beneficiary(ies)  |  |  |
|-----------------|------------------|---|--|--|
| 04/14/2021      | \$100,630        | Division of Information Technology – The Wittliff Collections       |  |  |
| 06/04/2021      | \$18,375         | Division of Information Technology – The Wittliff Collections       |  |  |
| 06/23/2021      | \$47,313         | Division of Student Affairs – Vice President for<br>Student Affairs |  |  |
| TOTAL:          | <u>\$166,318</u> |   |  |  |

The following Pay-Stock/Property valued at \$5,000 or more were made to Texas State University.

| Date(s) of Gift | Gift Amount     | Beneficiary(ies)   |
|-----------------|-----------------|--|
| 06/04/2021      | \$10,675        | Division of Student Affairs – Catherine Morrison<br>Endowed Scholarship for Zeta Tau Alpha |
| TOTAL:          | <u>\$10,675</u> |  |

The following gifts of \$5,000 or more were made payable to the Texas State University Development Foundation.

| Date(s) of Gift | Gift Amount | Beneficiary(ies)  |  |  |
|-----------------|-------------|---|--|--|
| 04/06/2021      | \$8,000     | College of Fine Arts and Communication – Swan<br>Condit Memorial Graduate Theater Design<br>Endowed Scholarship |  |  |
| 04/07/2021      | \$50,000    | Division of University Advancement - William and<br>Loma Hobson Endowed Scholarship                             |  |  |
| 04/07/2021      | \$50,000    | College of Applied Arts – William and Loma<br>Hobson Endowment in Agricultural Science<br>Research              |  |  |
| 04/08/2021      | \$50,000    | College of Health Professions – Edith and You-Kin<br>Chin Endowed Scholarship                                   |  |  |

| 04/08/2021 | \$9,304   | Honors College – Merry Kone FitzPatrick Endowed<br>Scholarship   |  |
|------------|-----------|--|--|
| 04/15/2021 | \$5,560   | Department of Athletics – The David and Beth<br>Bentley Endowed Scholarship for Texas state  |  |
| 04/16/2021 | \$25,000  | College of Science and Engineering – Sarah and Ernest Butler Endowed Scholarship in Mathworks  |  |
| 05/03/2021 | \$14,102  | Honors College – Merry Kone FitzPatrick Endowed Scholarship  |  |
| 05/11/2021 | \$13,300  | Division of University Advancement – Stelos<br>Alliance Leadership Endowment, William Hatfield<br>Hogue Memorial Scholarship   |  |
| 05/12/2021 | \$24,000  | Office of the Provost and Vice President for<br>Academic Affairs – Nina Vaca Innovation and<br>Entrepreneurship Award Scholarship, Nina Vaca<br>Innovation and Entrepreneurship Award<br>Endowment |  |
| 05/18/2021 | \$6,000   | Division of Student Affairs – Veronica Gonzales<br>Leadership Institute Endowment, Veronica<br>Gonzales Leadership Institute Scholarship   |  |
| 05/25/2021 | \$5,000   | College of Education – Carol Plassmann Endowed Scholarship   |  |
| 05/25/2021 | \$12,500  | Department of Athletics – Wayne and Deborah<br>Tiemann Endowed Scholarship   |  |
| 06/03/2021 | \$8,000   | Department of Athletics – Brad and Jill<br>Westmoreland Family Endowed Scholarship for<br>Texas State University   |  |
| 06/08/2021 | \$14,810  | Honors College – Merry Kone FitzPatrick Endowed<br>Scholarship   |  |
| 06/09/2021 | \$40,000  | Office of the Provost and Vice President of<br>Academic Affairs – Changemaker Scholarship<br>Fund  |  |
| 06/11/2021 | \$100,000 | Department of Athletics – The Brown Family/Brown<br>Distributing – Department of Athletics   |  |
| 06/18/2021 | \$5,000   | College of Science and Engineering – Marty<br>Heaney Memorial Endowed Scholarship  |  |

| 06/18/2021 | \$15,000         | Office of the Provost and Vice President for<br>Academic Affairs – Virtual Reality Dome in Spring<br>Lake Hall |
|------------|------------------|--|
| 06/21/2021 | \$13,000         | College of Education – Lila Lee Cleckler Bales<br>Memorial Endowment   |
| 06/29/2021 | \$5,000          | College of Applied Arts – Leslie Fossler Endowed Scholarship   |
| 06/29/2021 | \$25,000         | College of Education – George and Velia Flores<br>San Miguel Endowed Scholarship                               |
| TOTAL:     | <u>\$498,576</u> |  |

The following gifts of \$5,000 or more were made payable to the Emmett and Miriam McCoy College of Business Administration Development Foundation. These gifts benefit scholarships, programs, or initiatives at the McCoy College of Business Administration at Texas State University.

| Date(s) of Gift | Gift Amount     | Beneficiary(ies)   |  |  |
|-----------------|-----------------|--|--|--|
| 04/09/2021      | \$11,500        | McCoy College of Business Administration – EY<br>Scholarship Endowment for Accounting Education,<br>Excellence Endowment for the Department of<br>Accounting |  |  |
| 04/14/2021      | \$20,000        | McCoy College of Business Administration – Texas<br>State American Marketing Association Scholarship<br>Endowment  |  |  |
| 05/05/2021      | \$14,000        | McCoy College of Business Administration – Lu<br>Montondon, Ph.D., Professorship in Accounting   |  |  |
| 05/12/2021      | \$30,000        | McCoy College of Business Administration – Lu<br>Montondon, Ph.D., Professorship in Accounting   |  |  |
| 06/28/2021      | \$18,000        | McCoy College of Business Administration – Denise T. Smart Marketing Suite   |  |  |
| TOTAL:          | <u>\$93,500</u> |  |  |  |

## Explanation

### The following gifts of \$5,000 or more were made to Texas State University.

- An alumnus and spouse in Washington, D.C., donated \$6,000 to the Sound Recording Technology Scholarship in the College of Fine Arts and Communication.
- An anonymous couple in Rolling Hills Estates, California, donated \$10,000 to the Musical Theatre Excellence Fund in the College of Fine Arts and Communication.
- A foundation in Austin, Texas, donated \$30,000 to the Musical Theatre Excellence Fund in the College of Fine Arts and Communication. [Final pledge payment on a \$30,000 gift]
- A corporation in New Braunfels, Texas, donated \$10,000 to the Professional Selling Partners' Program in the McCoy College of Business Administration.
- A corporation in Irving, Texas, donated \$10,000 to the Professional Selling Partners' Program in the McCoy College of Business Administration.
- A corporation in College Station, Texas, donated \$5,000 to the Professional Selling Partners' Program in the McCoy College of Business Administration. [Final gift payment on a \$10,000 gift]
- An alumnus and spouse in Boerne, Texas, donated \$5,000 to the Men's Golf Birdie Club Non-Membership in the Department of Athletics.
- A couple in San Marcos, Texas, donated \$25,000 to the Football Locker Room and End Zone Project Donations in the Department of Athletics. [Gift pledge payment on a \$100,000 gift]
- A corporation in Round Rock, Texas, donated \$5,000 to the Professional Selling Partners' Program in the McCoy College of Business Administration.
- A corporation in Provo, Utah, donated \$10,000 to the Professional Selling Partners' Program in the McCoy College of Business Administration.
- A couple in San Marcos, Texas, donated \$10,000 to the College of Fine Arts and Communication Excellence Fund in the College of Fine Arts and Communication.
- A corporation in Charlotte, North Carolina, donated \$35,000 to the Chartwell's Undergraduate Scholarship in the Office of the Provost and Vice President for Academic Affairs.
- A corporation in Houston, Texas, donated \$5,000 to the Women's Golf Birdie Club Non-Membership in the Department of Athletics and \$5,000 to the Manufacturing Research Senior Design Fund in the College of Science and Engineering.
- A foundation in Pennington, New Jersey, donated \$130,000 to the Long-Term Care Administration Certificate Program in the College of Health Professions. [Final gift payment on a \$130,000 gift]

- A family foundation in San Francisco, California, donated \$60,000 to the Crankstart Reentry Scholarship Program in the Office of the Provost and Vice President for Academic Affairs.
   [Final gift payment on a \$120,000 gift]
- An alumnus and spouse in Los Angeles, California, donated \$5,000 to the Empress Y Zedler Endowment in the College of Education.
- A corporation in Houston, Texas, donated \$15,000 to the Athletic Suite Donations in the Department of Athletics.
- A couple in Falls City, Texas, donated \$3,000 to the Athletic Club Seat Donations, \$1,000 to the Bobcat Club Seat Obligation, and \$1,420 to the Bobcat Club Annual Fund in the Department of Athletics.
- A family foundation in Buda, Texas, donated \$75,000 to the Katherine A. Porter Operating in the College of Liberal Arts.
- A family foundation in Chatfield, Texas, donated \$5,000 to the Alumni Association Priority Fund in the Division of University Advancement.
- A foundation in Washington, D.C., donated \$17,710 to the Department of Geography in the College of Liberal Arts.
- An alumni couple in San Angelo, Texas, donated \$2,000 to the Bobcat Club Seat Obligation and \$6,000 to the Athletic Club Seat Donations in the Department of Athletics.
- A foundation in Houston, Texas, donated \$65,000 to Chemistry and Biochemistry in the College of Science and Engineering.
   [Final pledge gift payment on a \$195,000 gift]
- A foundation in Houston, Texas, donated \$5,000 to the Wittliff Collections Support Fund in the Division of Information Technology.
- An alumna and spouse in Houston, Texas, donated \$15,000 to the Bobcat Club Outright Gifts in the Department of Athletics.
- A couple in Falls City, Texas, donated \$10,000 to the Football Locker Room and End Zone Project Donations in the Department of Athletics. [Gift pledge payment on a \$25,000 gift]
- An estate gift from an alumnus in San Marcos, Texas, donated \$52,000 to the Fencing Sport Club in the Division of Student Affairs.
   [Final pledge gift payment on a \$52,000 gift]
- A corporation in Austin, Texas, donated \$30,000 to the Athletic Suite Donations in the Department of Athletics.
- An individual in Marble Falls, Texas, donated \$5,000 to the Wittliff Collections Renovations in the Division of Information Technology.

[Final pledge gift payment on a \$25,000 gift]

- A corporation in San Marcos, Texas, donated \$2,000 to the Bobcat Club Seat Obligation and \$6,000 to the Athletic Club Seat Donations in the Department of Athletics.
- An individual in San Marcos, Texas, donated \$10,000 to the Spencer Lockett Music Scholarship Fund in the College of Fine Arts and Communication.
- A foundation in Minneapolis, Minnesota, donated \$100,000 to the Department of Psychology in the College of Liberal Arts.
- A foundation in Austin, Texas, donated \$110,000 to the St. David's Foundation Scholarship in the College of Health Professions. [Pledge gift payment on a \$1,100,000 gift]
- An alumnus and spouse in Austin, Texas, donated \$1,000 to the Bobcat Club Seat Obligation, \$1,000 to the Bobcat Club Annual Fund, and \$3,000 to the Athletic Club Seat Donations in the Department of Athletics.
- An organization in Ponte Verda Beach, Florida, donated \$25,000 to the Industry Support Scholarship Fund in the College of Science and Engineering.
- An alumni couple in Austin, Texas, donated \$9,000 to the Athletic Club Seat Donations and \$1,500 to the Bobcat Club Seat Obligation in the Department of Athletics.
- A family foundation in Austin, Texas, donated \$5,000 to the Wittliff Collections Renovations in the Division of Information Technology. [Final pledge gift payment on a \$25,000 pledge]
- An alumna and spouse in Austin, Texas, donated \$1,000 to the Bobcat Club Seat Obligation and \$6,000 to the Athletic Club Seat Donation in the Department of Athletics.
- A donor advised fund in Houston, Texas, donated \$25,000 to the Meadows Center Headwaters Fund in the Office of the Provost and Vice President for Academic Affairs.
- A corporation in Cincinnati, Ohio, donated \$10,000 to the Professional Selling Partners' Program in the McCoy College of Business Administration.
- A corporation in Kerrville, Texas, donated \$5,000 to the Bobcat Club Seat Obligation, \$1,000 to the Bobcat Club Annual Fund, and \$15,000 to the Athletic Club Seat Donations in the Department of Athletics.
- An alumnus in San Marcos, Texas, donated \$10,000 to The Patrick Webb Price Award in the College of Fine Arts and Communication. [Final pledge gift payment on a \$55,000 pledge]
- An estate gift from an individual in Fredericksburg, Texas, donated \$5,000 to the Carol Whitcraft Fredericks Excellence Fund in International Studies in the College of Liberal Arts.

- An alumnus in Cedar Park, Texas, donated \$9,000 to the Athletic Club Seat Donations in the Department of Athletics.
- An estate gift from an individual in Fredericksburg, Texas, donated \$10,000 to the Carol Whitcraft Fredericks Scholarship in International Studies in the College of Liberal Arts.
- An individual from Blanco, Texas, donated \$20,000 to the Herman Casey Memorial Fund in Sculpture in the College of Fine Arts and Communication.
- A corporation in San Marcos, Texas, donated \$15,000 to the Athletic Suite Donations in the Department of Athletics.
- An alumnus in New Braunfels, Texas, donated \$9,000 to the Athletic Club Seat Donations, \$1,000 to the Bobcat Club Seat Obligation, and \$6,000 to the Bobcat Club Annual Fund in the Department of Athletics.
- A corporation in Austin, Texas, donated \$13,535 to the Thin Film Characterization Equipment Fund in the College of Science and Engineering.
- A corporation in Austin, Texas, donated \$5,000 to the Professional Selling Partners' Program in the McCoy College of Business Administration.
- An individual in Canyon Lake, Texas, donated \$6,000 to the Bruce Lane Scholarship in the Office of the Provost and Vice President of Academic Affairs.

## The following Gifts-In-Kind valued at \$5,000 or more were made to Texas State University.

- An individual in San Antonio, Texas, donated a collection of postcards and books worth \$100,630 to The Wittliff Collections account in the Division of Information Technology.
- An individual in San Antonio, Texas, donated a tile and wrought iron mural, eighteen glazed ceramic tiles, and an angel with wings worth \$18,375 to The Wittliff Collections account in the Division of Information Technology.
- A corporation in Stephenville Texas, donated merchandise, and apparel worth \$47,313 to the Vice President of Student Affairs in the Division of Student Affairs.

## The following Stock/Property valued at \$5,000 or more were made to Texas State University.

• An alumna in New Braunfels, Texas, donated 46 shares of stock worth \$10,675 to the Catherine Morrison Endowed Scholarship for Zeta Tau Alpha in the Division of Student Affairs.

The following gifts of \$5,000 or more were made payable to the Texas State University Development Foundation. These gifts benefit scholarships, programs, or initiatives at Texas State University.

- A couple in Austin, Texas, donated \$8,000 to the Swan Condit Memorial Graduate Theater Design Endowed Scholarship in the College of Fine Arts and Communication.
- An alumnus and spouse in Cat Spring, Texas, donated \$50,000 to the William and Loma Hobson Endowed Scholarship in the Division of University Advancement.
- An alumnus and spouse in Cat Spring, Texas, donated \$50,000 to the William and Loma Hobson Endowed in Agricultural Science Research in the College of Applied Arts.
- A couple in Austin, Texas, donated \$50,000 to the Edith and You-Kin Chin Endowed Scholarship in the College of Health Professions.
- A couple in San Marcos, Texas, donated \$9,304 to the Merry Kone FitzPatrick Endowed Scholarship in the Honors College.
- A corporation in Hudson, Ohio, donated \$5,560 in matching funds to The David and Beth Bentley Endowed Scholarship for Texas State in the Department of Athletics.
- A donor advised fund in Austin, Texas donated \$25,000 to the Sarah and Ernest Butler Endowed Scholarship in Mathworks in the College of Science and Engineering.
- A couple in San Marcos, Texas, donated \$14,102 to the Merry Kone FitzPatrick Endowed Scholarship in the Honors College.
- A foundation in San Antonio, Texas, donated \$8,100 to the Stelos Alliance Leadership Endowment and \$5,200 to the William Hatfield Hogue Memorial Scholarship in the Division of University Advancement.
- A corporation in Dallas, Texas, donated \$4,000 to the Nina Vaca Innovation and Entrepreneurship Award Scholarship and \$20,000 to the Nina Vaca Innovation and Entrepreneurship Award Endowment in the Office of the Provost and Vice President for Academic Affairs.
- An alumna and spouse in Edinburg, Texas, donated \$5,000 to the Veronica Gonzales Leadership Institute Endowment and \$1,000 to the Veronica Gonzales Leadership Institute Scholarship in the Division of Student Affairs.
- A corporation in Princeton, New Jersey, donated \$5,000 in matching funds to the Carol Plassmann Endowed Scholarship in the College of Education.
- A couple in Falls City, Texas, donated \$12,500 to the Wayne and Deborah Tiemann Endowed Scholarship in the Department of Athletics.
- Donor Advised Fund in Bay City, Texas, donated \$8,000 to the Brad and Jill Westmoreland Family Endowed Scholarship in the Department of Athletics.

- A couple in San Marcos, Texas, donated \$14,810 to the Merry Kone FitzPatrick Endowed Scholarship in the Honors College.
- A donor advised fund in New Braunfels, Texas, donated \$40,000 to the Changemaker Scholarship Fund in the Office of the Provost and Vice President for Academic Affairs.
- A corporation in Austin, Texas, donated \$100,000 to The Brown Family/Brown Distributing Department of Athletics in the Department of Athletics.
- A couple in Bellville, Texas, donated \$5,000 to the Marty Heaney Memorial Endowed Scholarship in the College of Science and Engineering.
- A foundation in Dallas, Texas, donated \$15,000 to the Virtual Reality Dome in Spring Lake Hall in the Office of the Provost and Vice President for Academic Affairs.
- A couple in Austin, Texas, donated \$13,000 to the Lila Lee Cleckler Bales Memorial Endowment in the College of Education. [Final pledge gift payment on a \$25,000 pledge]
- A corporation in Austin, Texas, donated \$5,000 to the Leslie Fossler Endowed Scholarship in the College of Applied Arts.
- An alumna and spouse in Austin, Texas, donated \$25,000 to the George and Velia Flores San Miguel Endowed Scholarship in the College of Education.

The following gifts of \$5,000 or more were made payable to the Emmett and Miriam McCoy College of Business Administration Development Foundation. These gifts benefit scholarships, programs, or initiatives at the McCoy College of Business Administration at Texas State University.

- A corporation in Secaucus, New Jersey, donated \$9,000 in matching funds to the EY Scholarship Endowment for Accounting Education and \$2,500 in matching funds to the Excellence Endowment for the Department of Accounting in the McCoy College of Business Administration.
- An organization in San Marcos, Texas, donated \$20,000 to the Texas State American Marketing Association Scholarship Endowment in the McCoy College of Business Administration.
- A corporation in Montvale, New Jersey, donated \$7,000 in employee gifts and \$7,000 in matching funds to the Lu Montondon, Ph.D., Professorship in Accounting in the McCoy College of Business Administration.
- An organization in San Marcos, Texas, donated \$30,000 to the Lu Montondon, Ph.D., Professorship in Accounting in the McCoy College of Business Administration.
- A donor advised fund in Leakey, Texas, donated \$18,000 to the Denise T. Smart Marketing Suite in the McCoy College of Business Administration.

## LAMAR INSTITUTE OF TECHNOLOGY ACKNOWLEDGEMENT OF GIFTS AT LEAST \$5,000

| DATE       | DONOR   | AMOUNT          | BENEFICIARY(IES) |
|------------|---|-----------------|------------------|
| 07/07/2021 | Sabine Neches Chiefs' Association   | \$<br>12,216.24 | Foundation       |
| 07/08/2021 | Donald T. Boumans Foundation  | \$<br>5,000.00  | Foundation       |
| 07/23/2021 | Total Petrochemicals & Refining USA, Inc.   | \$<br>8,231.00  | Development      |
| 07/29/2021 | Jean & Gus McFaddin   | \$<br>5,000.00  | Foundation       |
| 07/30/2021 | Kountze ISD High School Club  | \$<br>11,750.00 | Development      |
| 08/17/2021 | Houston Livestock Show & Rodeo  | \$<br>56,650.00 | Development      |
| 08/17/2021 | PVF Roundtable Charitable<br>Foundation   | \$<br>15,000.00 | Development      |
| 08/18/2021 | Joy & Will Crenshaw Family  | \$<br>10,000.00 | Foundation       |
| 08/19/2021 | Eber Ephlin Scholarship   | \$<br>15,500.00 | Development      |
| 08/20/2021 | GHS Foundation – Smith-Hutson<br>Scholarship  | \$<br>63,406.09 | Development      |
| 08/21/2021 | Scholarship America   | \$<br>6,000.00  | Development      |
| 08/25/2021 | Intn'l Scholarship & Tuition Services,<br>Inc Motiva Excellence Scholarship<br>Foundation for Southeast Texas – | \$<br>7,500.00  | Development      |
| 08/25/2021 | Golden Pass Products Scholarship<br>Fund  | \$<br>10,452.00 | Development      |
| 08/25/2021 | Port Arthur Higher Education<br>Foundation  | \$<br>5,323.61  | Development      |
| 09/07/2021 | Mamie McFaddin Ward Scholarship   | \$<br>11,740.00 | Development      |
| 09/27/2021 | TotalEnergies Petrochemicals & Refining USA, Inc.   | \$<br>5,000.00  | Foundation       |

TOTAL: \$248,768.86

This total represents a 42.3% decrease from the August 2021 gift report.

## EXPLANATIONS

\$12,216.24 was received on July 7, 2021 from the Sabine Neches Chiefs' Association for the benefit of the 2021 LIT Salute to the Real American Heroes event and its endowment. The endowment provides scholarships for the public service & safety programs, which include crime scene technician, criminal justice, emergency medical services, regional fire academy, emergency management and homeland security, and regional police academy programs.

\$5,000.00 was received on July 8, 2021, from the Donald T. Boumans Foundation for the Donald T. Boumans Scholarship Endowment, which provides scholarships for students enrolled in instrumentation and occupational safety and health programs.

\$8,231.00 was received on July 23, 2021 from Total Petrochemicals & Refining USA, Inc., which provided scholarships for four (4) students enrolled in process operating for the Fall 2021 semester.

\$5,000.00 was received on July 29, 2021 from Jean and Gus McFaddin for the benefit of the 2021 LIT Salute to the Real American Heroes event and its endowment. The endowment provides scholarships for the public service & safety programs, which include crime scene technician, criminal justice, emergency medical services, regional fire academy, emergency management and homeland security, and regional police academy programs.

\$11,750.00 was received in July and August 2021 from the Kountze ISD High School Club, which provided scholarships for four (4) students enrolled in biological science, instrumentation, and pre-dental hygiene for the Fall 2021 semester.

\$56,650.00 was received on August 17,2021 from the Houston Livestock Show and Rodeo which provides scholarships for twelve (12) scholarship recipients enrolled in air conditioning, computer drafting technology, HVAC, industrial mechanics, truck driving, utility line technology and welding for the FY22.

\$15,000 was received on August 17, 2021 from PVF Roundtable Charitable Foundation which provides scholarships for students enrolled in industrial mechanics, instrumentation and welding programs for FY22.

\$10,000.00 was received on August 18, 2021 from the Joy and Will Crenshaw Family for the benefit of the 2021 LIT Salute to the Real American Heroes event and its endowment. The endowment provides scholarships for the public service & safety programs, which include crime scene technician, criminal justice, emergency medical services, regional fire academy, emergency management and homeland security, and regional police academy programs.

\$15,500.00 was received on August 19, 2021 from the Eber Ephlin Scholarship, which provided scholarships for eight (8) students enrolled in emergency medical services, instrumentation, pre-diagnostic medical sonography, pre-radiologic technology, and process operating programs for the Fall 2021 semester.

\$63,409.09 was received on August 20, 2021, from GHS Foundation (Gerald H. Smith Foundation) for the Smith-Hutson Scholarship Program. The funds provided scholarships to twenty-three (23) students enrolled in advanced engine, associate of arts, biological science, business, child care and development, dental hygiene, diagnostic medical sonography, instrumentation, management development, pre-dental

hygiene, pre-radiologic technology, pre-respiratory therapy, process operating, regional fire academy, and respiratory care for the Fall 2021 semester.

\$6,000.00 was received in August 2021 from Scholarship America, which provided scholarships for three (3) students enrolled in computer drafting, pre-dental hygiene, and process operating programs for the Fall 2021 semester

7,500.00 was received in August, 2021 from the International Scholarship & Tuition Services, Inc. for the Motiva Excellence Scholarship which provided scholarships for three (3) students enrolled in instrumentation, pharmacy technician, process operating programs for the Fall 2021 semester.

\$10,452.00 was received on August 25, 2021, from the Foundation of Southeast Texas for the Golden Pass Products Scholarship Fund, which provided scholarships for three (3) students enrolled in the process operating program for the Fall 2021 semester.

\$5,323.61 was received in August 2021 from the Port Arthur Higher Education Foundation, which provided scholarships for two (2) students enrolled in computer drafting and regional fire academy programs for the Fall 2021 semester.

\$11,740.00 was received in September 2021 from the Mamie McFaddin Ward Scholarship, which provided scholarships for students enrolled in allied health sciences for the Fall 2021 semester.

\$5,000.00 was received on September 27, 2021 2021 from TotalEnergies Petrochemicals & Refining USA, Inc. for the benefit of the 2021 LIT Salute to the Real American Heroes event and its endowment. The endowment provides scholarships for the public service & safety programs, which include crime scene technician, criminal justice, emergency medical services, regional fire academy, emergency management and homeland security, and regional police academy programs.

#### LAMAR STATE COLLEGE PORT ARTHUR

The following gifts of \$5,000 or more were made payable to Lamar State College Port Arthur.

| <b>DATE</b><br>7/15/2021 | <b>DONOR</b><br>Mr. & Mrs. Martin Blitch |       | <b>AMOUNT</b><br>\$5,500 | <b>BENEFICIARY(IES)</b><br>Scholarships for LSCPA<br>Athletics |
|--------------------------|--|-------|--------------------------|--|
| 10/18/2021               | Sempra LNG                               |       | \$25,000                 | Scholarships for LSCPA<br>Athletics and STEM majors            |
| 10/25/2021               | Cheniere LNG                             |       | \$55,000                 | Process Technology<br>Program support                          |
|                          |  | TOTAL | \$85,500                 |  |

#### PORT ARTHUR HIGHER EDUCATION FOUNDATION Benefiting Lamar State College Port Arthur

The following gifts of \$5,000 or more were made payable to the Port Arthur Higher Education Foundation.

| DATE      | DONOR            | AMOUNT  | BENEFICIARY(IES)       |
|-----------|------------------|---------|------------------------|
| 6/15/2021 | Verna Rutherford | \$7,700 | Scholarships for LSCPA |

# TOTAL \$7,700

#### **EXPLANATION**

#### The following gifts of \$5,000 or more were made to Lamar State College Port Arthur:

Mr. & Mrs. Martin Blitch donated \$5,500 to the campus for athletic scholarships.

Sempra LNG donated \$25,000 to the campus for athletics and STEM majors scholarships.

Cheniere LNG donated \$55,000 to the campus for Process Technology Program support.

# The following gifts of \$5,000 or more were made to the Port Arthur Higher Education Foundation:

Verna Rutherford donated \$7,700 to the campus for scholarships.



#### President's Briefing for The Texas State University System Board of Regents November 2021

#### **RETENTION & RECRUITMENT**

Lamar University has a number of strategic initiatives underway to address recruitment and retention. Total preliminary enrollment numbers for Fall 2021 (all parts of term) reached a total of 17,129 students, an 6.3% increase over Fall 2019. Looking over the 3-year trend, new first-time in college freshman enrollment has continued to increase. Fall 2021 vs 2020 increased by 5%, reaching a total of 1,538, a net of 71 students and increased 24% since Fall 2019. In addition, despite the challenges of COVID-19 pandemic, the yield on new first time in college freshman admitted to enrolled increased by 4%. For Fall 2022, LU will continue broad outreach, but also have focused efforts to serve our diverse population of students. LU total undergraduate Hispanic headcount reached 21%, increasing by 3% over the last two years. Spring 2021 Hispanic headcount increased another percentage point to 22% of total undergraduate headcount. The institutional goal is to reach 25% Hispanic total undergraduate headcount by 2025 and to become a Hispanic Serving Institution (HIS). In order to meet this goal, LU is committed to supporting Hispanic prospective students through additional strategic planning in school districts where the Hispanic student application rate is high, and partnership with community-based organizations to increase enrollment yield. In addition, LU has begun delivering targeted services from bilingual staff members. This includes a text message phone line, Spanish event-based programming such as monthly bi-lingual virtual information sessions and targeted messaging and communication in Spanish, such as an enrollment website translated to Spanish, and targeted communication to parents. Finally, our new AI Chatbot admissions team member, Chirp, is now bi-lingual and answering questions on the LU Español enrollment website.

LU is committed to providing every student with the best possible service and believes everyone deserves access to a quality college education. In order for LU to reach disadvantaged students, break down barriers, and provide college access, we made changes to some of our current enrollment and communication practices. These changes include providing money management counseling, increased financial aid outreach, test-optional admission, and reducing admission fees where possible.

Given Lamar University's ongoing efforts to aggressively recruit, retain, and graduate transfer students, LU has a goal of developing Transfer Planning Guides (TPG) with our 2-year partners to assist with seamless transfer opportunities. These will be a resource for choosing which courses to take at LU, regardless of which transferring institution. TPGs will allow LU to develop and cultivate relationships with transferring institutions, advise and support students before, during, and after transferring to LU.

Enrollment yield was a primary focus for Fall 2021 new first-time college freshman. In Fall 2020, LU achieved a 2% gain in freshman enrollment yield from 21% to 23%, a net of 238 new students. In order to keep the previous fall momentum going and promote agility across the university, a cross collaborative "yield flight team" has been formed. This team is comprised of representatives from academic units, admissions, student engagement and support services. The purpose is to operate with a problem-solving mindset, assist with outreach for new student engagement and resolving bottlenecks- all to meet enrollment goals. Activities have included assigning responsibility for the most important re-enrollment, yield and melt activities for each day, tracking progress, and holding each other accountable. LU has seen great work from the "flight teams" with accelerated collaboration between colleges, faculty and staff to re-enroll current students and yield an incoming class is the top priority. Because of the collaborative work of this group, LU saw another increase in enrollment yield in freshmen by 4%.

LU continues to achieve record breaking graduations increasing every semester in the number of degrees awarded. Fall 2020 and Spring 2021 graduates were up almost 11% in comparison to Fall 2019 and Spring 2020. Lamar University awarded 5,535 degrees for the academic year of Fall 2020, Spring 2021 and Summer 2021. This resulted in an increase of 11.5% with 569 more degrees awarded over the previous academic year. Because of the pandemic, all courses were abruptly pushed online, and all academic and student service units quickly adapted and became virtual. Even after the pandemic and two hurricanes, LU's enrollment and retention numbers are remaining positive including an almost 2 percent

increase in six-year graduation rate. Six-year graduation rate has increased by an impressive 11.2 percentage points in the last four years. An initiative in the Undergraduate Advising Center which promotes 4-year graduation by students completing at least 30 hours during the freshmen year has to be somewhat successful with gains in student credit hours for first time in college students. The percent of freshmen students completing 30 semester credit hours in their first year continues to increase and has hit a record of 47.8%.

The university continues its work with real-time data and proactive outreach campaigns to support students' progression toward and completion of their degree. These efforts include coordination of success network teams ("retention flight teams") of academic and student support services, success coaches in each academic college to assist students in finding appropriate support for their concerns, the continued use of EAB's Navigate predictive analytics and advising platform and continued review of risk factor data.

#### **ACADEMIC AFFAIRS:**

#### **College of Arts & Sciences**

- Dr. Robert Vallin (Mathematics) was invited to address the Mathematical Association of America National Conference, "We Begin with a Deck of Cards..." on August 7, 2021.
- Dr. Jeffrey Forret won the 2021 Leadership in History Award (large press category) from the American Association for State and Local History (AASLH), for the book <u>Williams' Gang: A Notorious Slave Trader and His Cargo of Black Convicts</u> (New York: Cambridge University Press, 2020).
- Dr. Cindy Stinson was appointed as one of fourteen directors to the Texas Health Services Authority Board of Directors (THSA). She is the only Registered Nurse appointed in the State of Texas.
- Cristian Bahrim; Rishi Bharadwaj, student, Physics Department, Lamar University, and Nurul Azam, student, Auburn University, AL had their article accepted (Sep 2021) for publication in OSA Publishing's *Digital Library, Locking a Laser Beam on Dipoles of a Dielectric Surface*.

#### **College of Education & Human Development**

- Dr. J. Kenneth Young received the David J. Beck Teaching Excellence Award for 2020.
- Dr. Mamta Singh and Dr. Mohammad Hamza both received the Distinguished Faculty Teaching Fellowship Award for 2020 2021.
- The School Counseling Program and the Principal Program received accreditation by the Association for Advancing Quality in Educator Preparation (AAQEP) Accreditation.
- TEA is recommending Lamar University for continuing approval (19 TAC 229.6(a)-(c)) to the State Board for Educator Certification (SBEC).

#### **College of Engineering**

- Dr. Kendrick Aung Memorial Scholarship was established in August 2021. This scholarship will be awarded to the senior design projects of Mechanical Engineering, as well as individuals with strong leadership in senior design. We are grateful to all the donors that the first stage target amount was reached; estudents will start receiving the scholarship in Fall 2022.
- Mechanical Engineering students, Britney Sumayah and Christian Chavez, were awarded a \$4,000 Houston Gas Processors Association Scholarship. In 2002, the Houston GPA established \$25,000 endowed scholarships at six Texas universities, including Lamar University.
- Liv Haselbach is the Lamar PI for the NOAA Adaptation Sciences Program Understanding current and future coastal flood risk: How do local governance networks shape resilience efforts in response to perceived hazards? Lamar subcontract from University of Texas with Paola Passalacqua as the PI is \$49,403, beginning September 1, 2021.

# College of Fine Arts and Communication Art & Design

- Professor Donna M. Meeks, Chair of the Department of Art & Design, currently has artwork in the 2021 Irene Rosenzweig Biennial Exhibition at the ASC (The Arts & Science Center for Southeast Arkansas) in Pine Bluff, Arkansas. This exhibition was juried by Associate Professor Deidre Argyle, Department of Art and Design, Missouri State University and is on view from July 22 October 16, 2021.
- Professor Kurt Dyrhaug, Department of Art & Design, received an Honorable Mention for his sculpture in the *34th September Competition* at the Alexandria Museum of Art in Alexandria, Louisiana. This exhibition was juried by Dr. Andrew James Wulf, Director of the Albany Museum of Art in Georgia.
- Professor Prince Varughese Thomas, Department of Art & Design, is co-moderating a panel discussion with Curator Bridget Bray of the Asia Society in Houston, Texas with the on-site resident artists. Thomas has also been invited to jury the upcoming Learning Curve Exhibition at the H508 on Center for Photography.

• Professor Kurt Dyrhaug, Department of Art & Design, served as Coordinator for the *International Symposium: Cast Metal & 3d Printing* in Hilmsen, Germany during summer 2021. During this residency, he met with committee members for the International Conference on Contemporary Cast Iron Art scheduled for 2022 in Berlin which he is co-chairing.

#### **Communication and Media**

• LUTV News alumna and KXAN multimedia journalist Candy Rodriguez served as a news reporter conducting live shots from 2021 Olympics in Tokyo to Nexstar Media Group broadcasting stations across the country in English and Spanish.

#### **Deaf Studies and Dead Education**

- Autumn Barker, Designated Interpreter, was accepted into the final cohort of the DeafBlind Interpreting Institute (DBII) training program at Western Oregon University. She also participated in a grant-funded pilot program at the Arizona School for the Deaf and Blind focusing on Protactile language acquisition in DeafBlind children ages 0-7. She worked with Dr. Terra Edwards, Dr. Diane Brentari, and DeafBlind leaders Jelica Nuccio, John Lee Clark, and Hayley Broadway to break new ground with this research. Additionally, she obtained her Advanced Interpreting Certification.
- Barbara Johnson, Designated Interpreter, is the current Texas Society of Interpreters for the Deaf President and served as the conference chair for their 2021 virtual conference.
- The Early Hearing Detection and Intervention (EHDI) had a strong current faculty and alumni representation at the most recent conference. Alumni representation included Dr. Oscar Ocuto, tenure track at Gallaudet University; Dr. Katrina Cue, Outreach and Consultative Services Manager and Deaf Specialist for the state of Colorado; Dr. Natalie Delgado, Statewide Outreach Director of Deaf Education for Louisiana; and Dr. Ju-Lee Wolsey, tenure track faculty at Townson University. Our faculty members, Drs. Diane Clark, Ashley Greene, and Heidi MacGlaughlin also had presentations at this conference.
- ASL Undergraduate major Tristian Tonche presented her McNair project Plains Indian Sign Language (PISL): *Deaf Native Americans Current Acquisition of the Language* at the Baylor University McNair Conference on August 19, 2021.

#### **Speech & Hearing Sciences**

- Dr. Vinaya Manchaiah, Jo Mayo Endowed Professor, and Eldre Beukes, post-doctoral researcher:
  - Published two textbooks: (a) Cognitive Behavior Therapy for Tinnitus; and (b) Evaluating and Conducting Research in Audiology.
  - Is rated among the top 1% of audiologists in the world (No 2 in the World) in Experscape. <u>https://expertscape.com/ex/audiology.</u>
  - Has been appointed as the Extraordinary Professor (Honorary) at the University of Pretoria, South Africa.
- Lekeitha Morris, Associate Professor, contributed a chapter in a new textbook, Newkirk-Turner, B.L. & Morris, L.R. (2021). An Unequal Partnership: Communication Sciences and Disorders, Black Children, and the Black Speech Community. In Horton, R. (Ed). *Critical Perspectives on Social Justice in Speech-Language Pathology* (pp.180-196). IGI Global.

#### **Theatre and Dance**

- Alumni Tyler Rooney and current dance majors, Mia Paul and Lamar Reed, posed with Associate Professor Travis Prokop at The Institute of Contemporary Dance Houston's Summer Dance Intensive. Students had the opportunity to learn from nationally renowned choreographers and educators while dancing with professionals from across the globe.
- Travis Prokop, Associate Professor of Dance, danced with professional Houston dance company, Hope Stone Inc. Hope Stone Dance performed for "in the stillness of July," a night of harmonious movement, subterranean reflection, instantaneous joy, and watermelon. This work featured a multitude of Houston artists and dancers and musicians. The event was produced by The Moody Center for the Arts at Rice University.

**Lamar University Day of Giving.** Lamar University launched its inaugural day of giving, branded as Red Day, in September 2021. This 24-hour fund-raising campaign was designed to encourage alumni and friends of Lamar University to make annual fund contributions to support LU students. The Red Day schedule culminated on September 17<sup>th</sup>, Founders Day for Lamar University.

Red Day involved all six academic colleges along with Athletics, Financial Aid, and Alumni Affairs. Promotional videos and materials were distributed via social media, television, newspaper, and regional billboards in advance of Red Day.

During the 24-hour event, a live feed presented running totals and scrolled the names of donors. A leaderboard identified the areas of giving and the numbers of donors in real time. Staff and alumni volunteers sent text messages and hand-written thank you notes to donors as their gifts were received.

During the 24-hour Red Day, Lamar University raised \$124,229 in unrestricted contributions. 476 donors participated in Red Day, 46% of whom are LU alumni, 31% are LU employees, and 57% are first time donors.

**Lamar University Alumni.** The Lamar University Office of Alumni Affairs will recognize Hispanic Heritage Month, September 15 – October 15, 2021, with features of Hispanic alumni published on all social media platforms. Similar profiles have been published this year for alumni during Black History Month, Women History Month, and Asian and Pacific American Heritage Month.

Lamar University Planned and Estate Giving. Lamar University continues to expand opportunity for alumni and friends to make philanthropic contributions through their estate plans. The Estate of Robert C. Finch was recently settled, establishing at Lamar University the first Professorship in the JoAnne Gay Dishman School of Nursing along with one of the largest endowed scholarships in the School. Based on estate commitments, the Ronald P. and Charlotte C. Graves Memorial Scholarship endowment will receive the largest estate giving distribution in the history of Lamar University when the gift is realized. The <u>https://legacy.lamar.edu/</u> website provides guidance to prospective donors on the many options available for estate planning.

#### CAPITAL IMPROVEMENTS

#### Current projects

With the completion of the new Welcome Center, current efforts have shifted to renovations, upgrades and infrastructure repair or replacement. Improvements to multiple academic buildings continue as needs arise and funding is available. Construction is underway to replace roofs at the Plummer, Archer Physics and Carl Parker buildings but has been delayed due to material shortages and other supply chain backlogs. They are now expected to be completed in January 2022. Replacement of residence halls roofs has been prioritized and the Gentry Hall roof was replaced this summer. Construction documents will begin soon for the replacement of two more residence hall roofs in summer 2022. Replacement of the Geology Building envelope is complete and faculty and classes have returned to the building. Construction documents are underway for a similar envelope replacement to correct persistent water infiltration problems at the adjacent Social and Behavioral Sciences building. Construction is expected to begin in early spring 2022 and be complete by the end of 2022. Renovation and modernization of the auditorium in the Dishman Art Museum was completed in late summer 2021 and it is now being used for classes. Renovation at the new Advanced Technology Center in the CICE building is complete and equipment installation is nearing completion. The lab will provide comprehensive automation training, simulation and research solutions suitable for use in major manufacturing facilities. Construction documents for the relocation of faculty offices from the Hayes Biology to the Tom Maes Building are complete and the project was advertised for bid in early October. Construction is expected to be complete in mid-late spring 2022. Design efforts are starting for the relocation of faculty research labs from Hayes Biology to unused space in the Chemistry Building.

Many of Lamar's athletic facilities underwent upgrades and improvements in the last two years and several more remain in the planning stages. Marketing renderings for a revitalized baseball stadium complex are complete and improvements to the soccer/softball complex are envisioned pending donor contributions. Replacement of the artificial turf at Provost Umphrey Stadium is complete.

Facility condition assessments were conducted on the Mary and John Gray Library and the Plummer Building to determine renovation scope, budget, and phased renovation plans for life safety and building system upgrades. Construction continues on the new sprinkler system at the library and is scheduled to be complete in spring 2022. Lamar submitted a TRB request to the 87<sup>th</sup> Legislature for a major capital project to completely renovate and modernize the library and integrate a Digital Learning Center into the building. If the TRBs are not passed LU will begin planning for Library infrastructure upgrades and equipment replacement, with the first phase likely being replacement of aged electrical service and four passenger elevators. Plans for the Plummer Building replaced as part of the current roofing project.

Critical infrastructure is continually assessed and evaluated for maintenance or renewal. The old boilers in the South Plant were recently replaced with new energy efficient models and replacement of boilers and antiquated pumps in the North Plant was completed this summer. One of the existin**510**gh voltage feeders that serves several academic and

student services buildings in the center of campus had reached the end of its useful life and was replaced earlier this year and another is under assessment for replacement. Additionally, priorities have been identified for replacement of other aged infrastructure and LU has added a project to the current Capital Improvements Program to replace approximately 22 air handlers in five campus buildings. Additionally, we are assessing scope for Sightlines to perform facility condition assessments of major campus buildings to determine deferred maintenance and capital renewal priorities.

#### **INFORMATION TECHNOLOGY**:

#### Completed Projects

- Effective September 20, 2021 Lamar University enabled multifactor authentication (MFA) for all users. MFA is provided through the DUO app, which provides authentication for secure login through a user's cell phone. This added security has allowed us to relax the password complexity requirement simplifying user logins. Thus, users will no longer have to update their passwords on a periodic basis.
- The Lamar University Office of the Information Security Officer completed authoring of all but one planned information security policy. All authored policies have been approved and published.
- Campus-wide replacement of Symantec Antivirus with Microsoft's antivirus product is complete.

#### Current Projects:

- The Lamar University Office of the Information Security Officer is in the process of authoring the Acceptable/Appropriate Use Policy, which is the sole remaining policy to be authored and approved.
- The activity plan put in place in response to TSUS TAC 202 audit findings was received in December 2020 and is in progress.
- The project to upgrade our Linux servers to RHEL 7 is continuing. The remaining servers have not been upgraded due to applications on those servers not currently supporting RHEL 7
- Server upgrades from Microsoft Windows Server 2012 to 2016 or 2019 is under way. Completion is projected for June 2022.
- The Active Directory reorganization project was completed on September 20, 2021.
- Final testing of our implementation of Clean Student is underway and expected to production-ready by November 15, 2021.

#### <u>New</u>:

Implementation of the CyberArk Privileged Access Management (PAM) system was started at the beginning of June and is expected to be complete by the end of October. The system will provide enhanced control of access to systems by privileged users (system managers) and was required by our cyber insurer.



# President's Briefing for the TSUS Board of Regents November 2021

# **RECRUITMENT AND RETENTION**

As of September 15, 2021, unofficial overall enrollment headcount at SHSU was 21,280 (-1.97 percent) and unofficial overall semester credit hours were down 2.76 percent compared to Fall 2020. The enrollment headcount does not include the College of Osteopathic Medicine (185 students) and out of state online students (214 students). The university saw an increase in first-time freshmen (2.32 percent) and first-time transfer (3.38 percent) students this fall. New graduate student enrollment declined compared to the Fall 2020 surge during the pandemic but is higher than years immediately prior to the pandemic. As we look to Fall 2022, we are shifting our historical mindset of predicting student activity in the enrollment funnel. External factors influencing recruitment, admissions and enrollment decisions are constantly changing, including students' choices and timing during the college selection process.

Pipeline programs, which will support and educate students on their path to applying to medical schools, are being developed for the College of Osteopathic Medicine. SHSU-COM will form pipeline partnerships in three phases beginning with TSUS institutions, Texas A&M University College of Public Health, and Stephen F. Austin State University. Phase two will expand to universities within the SHSU-COM service area, and phase three will extend to high schools. SHSU-COM recently became a member of the Joint Admissions Medical Program, which is a special program created by the Texas Legislature to support and encourage highly qualified, economically disadvantaged Texas resident students pursuing a medical education.

The Student Success, Retention, and Engagement team implemented multiple outreach and nurturing campaigns to register incoming freshmen, readmit and support students placed on academic probation or suspended, and promote the return of students whose financial aid was impacted due to their academic standing. SHSU is actively and intentionally recruiting freshman and transfer students for the Spring 2022 semester. To support this process, Enrollment Management Communications developed a new marketing and communication plan/campaign designed to strategically target students in focused geographic and demographic categories. SHSU is reviewing other areas that would be impacted by increased spring enrollment, including course availability, beds in residence halls, parking, health services, and academic support needs. Internally, SHSU is working to improve the effectiveness and efficiency of course scheduling to eliminate enrollment pain points, and to support the expansion of using shorter term periods within the traditional 15-week term. This expanded structure will provide more flexibility for our students as they enroll as full-time students. Additionally, SHSU is implementing a dynamic student planning software, EduNav, which will provide students with individualized four-year plans that automatically adjust based on prior coursework and credit, student success, curricular needs, and course availability.



Recently, the university met its Hispanic/Latinx enrollment goal and is in the process of securing a Hispanic Serving Institution (HSI) designation. A cross-divisional Hispanic Serving Institution Transition Work Group has been established to assess the changing needs of students, employees, and other key stakeholders. Work group meetings are convening, and four town halls (students, staff, faculty, and Spanish-language) provided a campus-wide avenue for communication. The university is expected to receive the official HSI designation from the U.S. Department of Education in Fall 2023.

As a part of coordinated recruitment efforts, SHSU continues to improve transfer foundations by continuing its partnership in the Texas Transfer Alliance (TTA) and the Transfer Partnership Strategy. The 90-day plans, developed in conjunction with TTA, are nearing completion. Plan elements include the development of successful data sharing partnerships to identify potential transfer students, reverse transfer discussions and process clarification, conversations to provide specialized academic programming for students from these institutions (e.g., Lonestar College System's professional pilot program to a four-year degree), and establishing events planned for prospective transfer students to come to SHSU's campus for student development opportunities. Additionally, the university has been working with several strategic transfer partners (e.g., Lone Star College System, Dallas College, San Jacinto College, Alamo Colleges District) to develop transfer degree maps to aid in the reduction of excess semester credit hours upon transfer.

# **INSTITUTIONAL DEVELOPMENT**

At the close of the fiscal year on August 31, 2021, the university had received nearly \$9.4 million in contributions, pledges, and planned gifts from 10,500 donors who made more than 24,000 gifts. The amount was a decline from the previous fiscal year total, likely due to the close of the comprehensive capital campaign, operating under the constraints of a pandemic the entire year, and new executive leadership unfamiliar to donors. With increased activity in direct mail, digital communications, and telephone contact, an increase in donors of more than 10 percent was encouraging.

Alumni Association membership increased to 13,000, including more than 3,500 Life Members. The alumni office used a variety of promotions, including a National Championship flag premium for new members. Nearly 6,000 alumni members made additional gifts to the university during FY 2020-2021. Major events and regional activities are already scheduled for the academic year. The Annual Distinguished Alumni Awards Gala in October sold out more than a month in advance and generated more than \$100,000 in sponsorships.

Marketing and Communications completed more than 13,500 projects during FY 2020-2021 and won professional recognition for the quality of their work. The university received more than 27,000 media placements and had a Facebook monthly reach of more than 700,000.



On August 31, 2021, Mac Woodward retired as the director of the Sam Houston Memorial Museum. Derrick Birdsall has been named the new director. He has 18 years previous experience as a museum leader for Farmers Branch and eight years at the Sam Houston Memorial Museum.

# **CAPITAL IMPROVEMENTS**

The Ron Mafrige Field House Renovation is 100 percent complete as of October 2021. The Field House contains most university athletics offices, as well as locker rooms and athletic training facilities for various sports.

As of October 2021, the new parking structure on Avenue I is 68 percent complete. This 547-car parking garage will be located between the existing Sam Houston Parking Garage and the North Residence Hall.

The North Residence Hall construction is 43 percent complete as of October 2021 and remains on schedule to open for the Fall 2022 semester. The project will provide 640 beds needed on the north side of the main campus. This is an increase of 354 beds after SHSU razed housing that was inadequate for student living.

# **INFORMATION TECHNOLOGY**

Information Technology (IT) completed the installation of next-generation storage hardware with 24 TB of data, and included 45,000 faculty, staff, and student accounts. This hardware upgrade provides campus with reliable access to shared storage, when needed. Given escalating security threats, SHSU's Duo two-factor authentication expanded, and the authentication duration increased from a minimum of seven days to thirty days. This change is another layer of protection for the university's data and people. Additional security protection has been enabled across the Banner system which enhances the ability to perform security maintenance utility functions.

Cherwell, a service desk solution, was upgraded to help streamline required risk assessments and security incident tracking processes. In addition, IT is investigating options to improve portfolio and project management functions.

Campus service and support continues to strengthen through outreach and ongoing improvements in technology and tools. To manage the surge in IT support needed during the beginning of a semester, IT technicians known as the "Paw Patrol," were stationed throughout campus to ensure help was easily accessible.

The technology in eleven learning spaces (classrooms and/or labs) was upgraded for use in faceto-face or virtual course settings. These upgrades included projectors, screens, mics, cameras and more. Technicians are working to complete the addition of air media in ten of these areas.

3



# **CAMPUS HIGHLIGHTS**

# Awards and Recognition

The newest "U.S. News & World Report" 2022 Best Colleges rankings highlight SHSU's success in advancing social mobility. The university is listed at No. 1 in Texas and No. 24 (out of 391) nationally in the category of Top Performers on Social Mobility. According to the report, Top Performers on Social Mobility status is given to schools that put a focus on economically disadvantaged students. Approximately 60 percent of SHSU's student population is considered "at risk," more than 70 percent receive financial aid, and 48 percent are considered first-generation students.

Chosen for the program's effectiveness and outstanding impact on teacher education, SHSU's 4+1 TEACH program in the College of Education has been selected to receive the 2021 Excellence and Innovation Award for the Christa McAuliffe Excellence in Teacher Education Program, a national award given by the American Association of State Colleges and Universities. The 4+1 TEACH program allows eligible students interested in pursuing a career in education to earn both a bachelor's and master's degree, as well as the Texas Teacher Certification, in only five years.

SHSU professors whose scholarly accomplishments, service, and academic engagement stand out among their peers have been honored with the 2021 Faculty Excellence Awards. The recipients are William Wells, Excellence in Scholarly and Creative Accomplishments; Lee Miller, Excellence in Service; and Mary Breaux, the David Payne Academic Community Engagement Award.

Jerrell Sherman, associate dean of students for Judicial Affairs and Student Development, was honored with the 2021 North American Interfraternity Conference Advisor Award of Distinction. The award recognizes individuals who have shown exceptional commitment to guiding and mentoring a fraternity/sorority chapter, council, or community. This marks the first time that a SHSU Greek Life staff member has received an award from a national Greek council. Sherman has provided leadership for all areas within the university's Greek life community since November 2009.

Bill Jasper, professor in the Department of Mathematics and Statistics, has been recognized for his leadership in mathematics education at the state and national levels with the E. Glenadine Gibb Achievement Award. This award, presented for exceptional contributions to the field, is given by the Texas Council of Teachers of Mathematics and has been awarded every year since 1995 in honor of a successful mathematics educator.

Jeffrey L. Littlejohn, professor of history in the College of Humanities and Social Sciences, was named the first teaching faculty member in the Elliott T. Bowers Honors College. The duties of



the newly created Honors teaching faculty position will include teaching seminars, offering students opportunities for hands-on research, and working with them on student publications and conference presentations. The Honors teaching faculty member is also tasked with serving as a liaison between their home college and Honors.

Sam Houston outfielder Colton Cowser became the highest draft pick in Bearkat history when he was selected with the fifth overall pick by the Baltimore Orioles in the opening round of the MLB Draft. Cowser, one of the most decorated players in program history, is the first Bearkat to be taken in the opening round of the draft since Glenn Wilson was taken eighteenth overall by the Detroit Tigers in 1980.

# Research

SHSU Professor Jorn Yu in the Department of Forensic Science, in partnership with Forward Edge-AI, was awarded an Air Force/AFWERX Small Business Innovation Research (SBIR) Phase I contract for technology related to pathogen detection and outbreak analytics. Yu's research focuses on forensic chemistry, and he will lend his expertise to this technology that jumpstarts previous work done within the Air Force Research Laboratory. The SBIR is a highly competitive program that encourages domestic small businesses to engage in federal research and research and development with the potential for commercialization.

Associate Professor Khalid M. Khan, of the Department of Population Health, has been awarded a federal National Institute of Health RO1 grant, for his project titled, "Building Capacity to Study Mixed Metal-Induced Neurotoxicity in Rural Bangladeshi Children." This neuro-epidemiological project has been granted a five-year funding amount of approximately \$2.7 million. Khan will lead a team of researchers from several other local and international institutions, which include Columbia University, University of Houston, University of Iowa, and Baylor College of Medicine.

Over the summer, 10 students from across the nation had the opportunity to conduct scientific research first-hand through the Research Experiences for Undergraduates Site in Genome Science and Computational Biology. The National Science Foundation recently awarded SHSU a prestigious three-year, \$402,562 grant to conduct this program each summer. Sophomore and junior undergraduate students from minority institutions or institutions with limited research activity are eligible to apply, and underrepresented students are prioritized through this program to advance their career development towards higher education.

#### **Appointments**

The College of Business Administration has named Jill Sharp Vaughan as the Smith-Hutson Endowed Chair of Banking. In this position, Vaughan will oversee the college's accredited Bachelor of Business Administration and Executive MBA degree programs in Banking and



Financial Institutions. Vaughan, a SHSU alumna, will join the university in January 2022 upon retirement from Zions Bancorporation where she currently serves as executive vice president of Southwest Regional Credit.

# Community Impact

SHSU's Small Business Development Center (SBDC), a premier business assistance and resource program hosted by the College of Business Administration, has expanded its service offerings to all of Montgomery County, effective August 2021. In addition to Southern Montgomery County, SHSU-SBDC is responsible for providing small business assistance to the City of Cleveland and counties of San Jacinto, Walker, Montgomery, Trinity, and Madison.

Christus Southeast Texas Health System is taking an exciting step toward bringing the next generation of physicians to the Beaumont, Texas, region by partnering with SHSU College of Osteopathic Medicine (SHSU-COM) to educate medical students in the classroom and in the field. Christus St. Elizabeth is one of three sites where SHSU-COM third-year medical students will do their clinical rotations starting in 2022. The collaboration will allow dedicated physicians to teach some of the youngest and most diverse doctors in the state. The initiative also aims to recruit more physicians to the area.

Tripod's Thrift Shop opened at the start of the Fall 2021 semester after a year of careful planning and preparation. The thrift shop provides clothing for students and other essentials such as personal hygiene and household items. All these items are free thanks to generous donations from people around the university and community.

# CONCLUSION

Sam Houston State University recently initiated a strategic planning process to update the strategic plan; paying particular attention to changes in the higher education landscape, the economy, and expectations of students and their families post pandemic. The University community is enjoying a more normal semester and continues to look for ways not only to meet the challenges of the future but to thrive.



### SUL ROSS STATE UNIVERSITY President's Briefing Texas State University System Board of Regents November 2021

### **RETENTION AND RECRUITMENT**

Sul Ross State University continues to successfully offer face to face classes for the academic year. On campus plans have expanded and continue to grow for hosting in person events as part of the normalization phase for the COVID-19 response. The following information outlines some of the initiatives that Sul Ross is using to ensure better service to prospective students and enrolled students going forward:

#### **Outreach and Communication**

All departments have been given access to the Content Relationship Management system (CRM) in order to track and communicate with prospective and current students in major programs. This system allows each department to provide direct communication and outreach to students who expressed an interest in their majors or for current students who already participate in the program. Recently, the Theatre department utilized this system for an invitation-only event for area high schools and prospective students.

#### **Enrollment and Retention Updates**

Fall enrollment showed slight decreases in headcount and semester credit hour production. To address this shortfall, we increased our communication strategies to incoming and drop out students. Additionally, we created the Promise Scholarship to assist students financially with micro-grants that will help them towards degree completion.

Plans are underway for the Sully Showcase (College Preview Day) with registration already numbering over 100 prospects. The event is typically well attended by local and area high school juniors and seniors. The Enrollment Team is partnering with several Trio Grants to ensure that they reserve their seats for the event.

The Enrollment Specialists began their recruiting travel plans and will make their way across west, central, and south Texas over the course of three weeks in October and November. We are developing strategic initiatives to integrate recruiting activities at each of the four campuses.

The Sul Ross Rodeo Team grew from approximately 20 students in the 2019-2020 academic year to well over 60 athletes for 2020-2021. The growth is attributed to significant recruitment efforts by the Rodeo Coach with collaboration by the admissions and recruiting office. The Sul Ross Rodeo program continues to improve and appears to be on track for significant success. As the birthplace for NIRA, this program is a standout recruitment tool for the university.

#### INSTITUTIONAL EFFECTIVENESS

The Office of Institutional Effectiveness promotes continuous improvement as detailed in the following sections.

#### La Vida Lobo Service Initiative

The Office of Institutional Effectiveness coordinates this initiative. At the August 16, 2021 Fall Convocation, President Pete Gallego recognized 10 faculty and staff members who were selected to have the most outstanding service projects among the 23 projects that were submitted in May 2021. The projects ranged from enhancing hiking trails on campus to partnering with the local library for a children's weekly reading hour. Based on the success of the first year, SRSU has launched year two for the La Vida Lobo Service Initiative to encourage faculty and staff to design projects to promote student recruitment and retention and build bonds with our communities.

#### Sul Ross Awarded a Union Pacific Community Spaces Grant

Following the success of the first outdoor mural on campus to honor our multi-cultural heritage, the Office of Institutional Effectiveness partnered with the Diversity, Equity, and Inclusion Committee and the SR Foundation to write a grant proposal for \$25,000 to create another outdoor mural on campus. The goal of this initiative is to create a more culturally sensitive environment where students can see the accomplishments of diverse peoples depicted in the murals. The grant also will fund a walking tour app, so that visitors can access an interpretive narrative as they view the artwork.

#### Assistant Vice President for Institutional Effectiveness Keynote Speaker

Dr. Jeanne Qvarnstrom was invited to be the keynote speaker for the annual conference of the Texas Association for Higher Education Assessment held in San Antonio from September 27-29, 2021. Qvarnstrom's speech was entitled, "Centering Diversity, Equity and Inclusion in Assessment". She highlighted cases studies of innovative practices in universities and colleges across the country that have used disaggregated data to address the needs of marginalized students who seek opportunity on our campuses.

#### National Survey of Student Engagement Results

SRSU recently received the NSSE results for Spring 2021. Sixty-three first-year students and 127 seniors from all four campuses participated in the survey. SRSU students reported high levels of satisfaction with faculty. In the critical area of Student Engagement, SRSU students rated their "Student-Faculty Interaction" significantly higher than our comparison group. SRSU first-year students' positive responses to "Working with a faculty member on activities other than coursework" was significantly higher than students' responses at other institutions, too.

Students' responses also targeted areas for growth such as "understanding people of other backgrounds" and "being an informed and active citizen". The Office of Institutional Effectiveness tracks the data over time to measure progress on the key indicators that support a positive student learning and living environment.

#### Center for Big Bend Studies (CBBS) Fundraising

The CBBS continues to seek funding from various sources for operational expenses and past projects conducted as part of the Trans-Pecos Archaeological Program (TAP) while also focusing on new research and teaching initiatives. We resubmitted to the National Endowment for the Humanities (NEH) in September 2021. We have compiled a list of possible individual substantial donors which we will target within the next few months.

#### Education

The Center is still looking for avenues to expand a Research Associate program envisioned as a two-year post-doctoral position. The goal is to bring new researchers to the Big Bend region in the coming year and increase teaching opportunities. Additionally, the CBBS seeks to expand its public outreach to establish more organizational stakeholders with varied programs as Covid-19 restrictions ease. The Center has also taught an archaeological field school this summer that took place at San Esteban Rockshelter.

#### Ongoing Research

The Center remains actively engaged in archaeological research on several private ranches. Last summer with the aid of the University of Kansas we excavated the Genevieve Lykes Duncan site on the 02 Ranch. As a result, we found the first definitive evidence of a 13,000-year-old Clovis occupation representing the first Americans in North America; because of this, we will work at this site again this summer. We are also collaborating with the University of Kansas to dig a large rockshelter on the Marfa Plain that was occupied for at least 13,000 years. Staff has been working at Boot Ranch for the past two years and have written reports to the landowner; this project is partially funded by the landowner. Staff completed the project for the new Balmorhea school, performing archaeological records search, pedestrian surface survey, and subsurface testing; this project was funded by the Balmorhea Independent School District.

#### Publications

We have completed the more than 1,200-page report on our multi-year archaeological survey of Big Bend National Park; it is now under review by the National Park Service. The *Journal of Big Bend Studies* Vol. 31 was distributed to members in June. The 2020 *Journal* is in the process of being laid out and we expect to print and distribute it before the end of the year. Several other manuscripts are in various stages of completion.

#### Outreach

We staffed a booth at the SRSU Annual Fall on the Mall (for student organizations) in August. In September, we staffed a booth at the Marfa Lights Festival, and Dr. Schroeder presented a community lecture at the TransPecos Music Festival in Marfa. In October, Dr. Schroeder will be a guest speaker at "The Comanche Trail: In the Shadow of Santiago," a three-day event celebrating the cultural landscape of the Big Bend at the Gage Hotel in Marathon. The Center is currently in the process of redesigning and expanding our merchandise offerings, which will enable us to offer new, eye-catching item to distribute and/or sell to students, staff and members of the general public. We continue to produce an e-newsletter, enabling the Center to communicate to constituents more effectively. Our Annual Conference will take place November 5-6 this year.

# Borderlands Research Institute (BRI) within the College of Agriculture, Life, and Physical Sciences

The BRI's mission is to help conserve the natural resources of the Chihuahuan Desert Borderlands through research, education, and outreach. To meet that mission the BRI plans and conducts research investigations on various aspects of the natural world and provides the results to the land managers so that they may more effectively manage the resources with which they are entrusted. Here are highlights for July through September 2021:

### Grants and Gifts:

- BRI received a pledge of \$1,000,000 from The Nau Foundation for Habitat Enhancement for Scaled Quail.
- BRI received a \$280,000 grant from the Cynthia and George Mitchell Foundation for the new Center for Land Stewardship and Community Engagement.
- BRI received \$10,000 from Safari Club International West Texas Chapter for the Bighorn-Aoudad-Mule Deer study to focus on diets and telomere research.
- BRI received \$50,000 from Texas Parks and Wildlife Foundation as a pass-through gift for black bear research.
- BRI received \$10,000 from Wild Sheep Foundation for the Bighorn-Aoudad-Mule Deer study.
- BRI received \$30,600 in unrestricted gifts from various donors.

### Events, Activities and Awards:

- BRI held a departmental retreat at Caldwell Ranch.
- BRI assisted with the 2021 Davis Mountains Hummingbird Celebration in Fort Davis and online.
- BRI partnered with Texas Wildlife Association and AgriLife in hosting and promoting the Small Acreage—Big Opportunity workshop for local landowners.
- BRI students, faculty, and staff attended the Texas Wildlife Association 36th Annual Convention

# Museum of the Big Bend (MoBB)

The Museum's mission is telling the story of the Big Bend region. This includes the distinct counties of the Trans Pecos in Texas and the state of Chihuahua in Mexico. The MoBB is home to the Yana and Marty Davis Map Collection, recognized as one of the premier map collections in Texas.

# Grants and Fundraising: Museum of the Big Bend Operations

- Began charging an admission fee to the Museum on March 2, 2021 and as of August 31, 2021, generated \$19,700 in revenue.
- Fundraised +\$43,000 from the Annual Appeal in the form of memberships and gifts
- Fundraised +\$35,000 in sponsorships and ticket sales for Trappings of Texas
- As of September 21, 2021, sold 38 of 89 works in Trappings of Texas, netting for Trappings of Texas and the Museum of the Big Bend +\$15,000 in commissions.
- Received \$50,000 in HOT funds from the City of Alpine for advertising for the Museum and Trappings of Texas

- Received a \$35,000 grant from the StillWater Foundation for Museum operations
- Received \$15,000 from The William H. Pitt Foundation for Museum operations.

#### **Events/Activities/Awards**

- Groundbreaking for the Emmett and Miriam McCoy Building August 2021
- 35<sup>th</sup> Trappings of Texas Opening Weekend, September 16-18, 2021. All events were at the Museum including the Thursday evening, September 16 Preview Party and Friday evening, September 17, Opening Reception and Sale. Daytime activities included artist presentations and demonstrations in the gallery area and on the Museum's front porch
- Received the Texas Travel Award for a small market museum/cultural institution
- MoBB Curator Matt Walter gave presentations for patrons of the Museum of the Southwest, Midland, Texas; for members of the Brewster County Historical Commission, Alpine; for friends of the Marathon Public Library; Zoom presentation for the Business Women Leaders of Texas; and for members of the Texas Historical Foundation, Fort Davis, Texas.
- MoBB Director Mary Bones was featured on the City of Alpine Podcast and livestream with Gabe Biderman during the Opening Weekend of the TPS *At Night* exhibit.

#### **Rio Grande Research Center (RGRC)**

Dr. Urbanczyk and three undergraduate students are scheduled to participate in a 7-day river science trip in Boquillas canyon, Big Bend National Park from October 18 to 24. Other trip participants include hydrologists from the USGS in Flagstaff, AZ and faculty and a Ph.D. student from Colorado State University. The goal of the trip is to study the connection between invasive vegetation and sediment mobility during high flow events. An overabundance of sediment on the Rio Grande is problematic, and studies such as this help us solve the sediment problem.

Dr. Urbanczyk is also involved with a new federal funding initiative: "West Texas Water Innovation Hub for Rural Water Justice and Sustainability". This is a cooperative project with Alex Mayer at the Center for Environmental Resource Management at the University of Texas at El Paso. If funded, the Sul Ross component will focus on the development of a better understanding of water resources and a sustainable groundwater supply in far west Texas. Representative Escobar and Gonzales have been contacted briefed on the effort.

#### University Grant Proposals Awarded

- Funder: National Science Foundation
- Project Title: Robert Noyce Teacher Scholarship Program: Noyce Scholars en la Frontera
- Summary: Sul Ross aims to increase the pipeline of highly-qualified STEM teachers by 15% to serve in high need school districts located along the Texas-Mexico border by leveraging long-standing partnerships between SRSU, Southwest Texas Junior College, and five geographically isolated highneed school districts: Alpine ISD, Ft. Davis ISD; Marfa ISD; Presidio ISD; and Uvalde CISD. Scholarships will be provided to at least 18 SRSU STEM students in their junior and senior years to support persistence to

graduation, with at least 9 of those scholarships provided to graduates of SWJTC interested in transferring to SRSU to pursue a bachelor's degree in STEM and complete teaching certification in a STEM field. There are three primary objectives of the Noyce Scholars en la Frontera program: 1) Increase the number of underrepresented minority undergraduate STEM students pursuing and earning teaching certifications; 2) Increase self-efficacy of pre-service teachers and STEM faculty to integrate technology in STEM content courses; and 3) Improve pedagogical practices and culturally-responsive teaching of STEM teachers and faculty serving high need school districts, bilingual students, and English Language Learners. \$1,333,429

. ,

Awarded:

Funder: U.S. Department of Education

Project Title: TRIO: Sul Ross Talent Search

Summary: Identify and assist individuals from disadvantaged backgrounds who have the potential to succeed in higher education, providing academic, career, and financial counseling to participants and encouraging them to graduate from high school and continue on to complete postsecondary education. Talent Search publicizes the availability of financial aid and assists participants with the postsecondary application process, and encourages persons who have not completed education programs at the secondary or postsecondary level to enter or reenter and complete postsecondary education. Sul Ross Talent Search services are provided to participants from the following school districts: Alpine ISD; Ft. Davis ISD; Fort Stockton ISD; Pecos ISD: and Presidio ISD.

Awarded: \$1,294,825

Funder: Texas Education Agency

Project Title: EdTPA Pilot Support Grant

Summary: This project will improve educator quality and effectiveness by offering an educator certification assessment that is performance-based, content-specific, and grade-band specific. The increase in rigor and relevance of the assessment will improve the practices of curriculum and training that lead to educator quality and effectiveness.

Awarded: \$9,000

| Funder: Union Pacific Foundation |
|----------------------------------|
|----------------------------------|

Project Title: Living the Dream – Cultural Pride on Campus

Summary: Fund the creation of a mural to depict historical images from the local area and remarkable Texans of Hispanic descent who have achieved their dreams. The mural is intended to inspire the community and Sul Ross State University students, many who are first generation college students, to believe in themselves and make a difference.

Awarded: \$25,000

#### Funder: U.S. Department of Education

Project Title: Promoting Postbaccalaureate Outcomes for Hispanic Americans: Advancing Graduate Programs en la Frontera

(1) Expand postbaccalaureate educational opportunities for, and improve Summary: academic attainment of, Hispanic students; and (2) expand the postbaccalaureate academic offerings available at SRSU. Specifically, the project is designed to: a) increase retention of graduate students; b) provide professional development opportunities for faculty teaching online courses; c) add a new Sports Administration concentration; d) adjust the ED Counseling program to meet CACREP accreditation; e) add a M.S. Animal Science degree program: and f) launch a Strategic Communication concentration within the Master of Communication degree program. \$2,557,780

Awarded:

#### Funder: U.S. Department of Education

Project Title: HSI-STEM & Articulation Program: LoboTrack to Success in STEM Summary: The priorities of the HSI-STEM & Articulation Program include: (1) Increase the number of Hispanic and low-income students attaining degrees in STEM; (2) Develop model transfer and articulation agreements between two-year and four-year HSIs in STEM; (3) Improve collaboration between education providers and employers to align learning objectives with skills and knowledge required for employment; (4) Provide work-based learning opportunities that align with in-demand industry sectors or occupations; (5) Develop student service programs designed to improve academic success; and (6) Provide integrated student support services to address mental health and academic support. To accomplish these goals, SRSU will, over a 5-year project period, provide development summer bridge programming for students who have not cleared TSI-standards; provide summer experience programming designed around high impact practices to increase engagement and retention; increase the career correlation of existing STEM programs, including interdisciplinary / co-curricular career tracks; increase its focus on internships and other similar opportunities; and provide additional in-semester supports such as supplemental instructors. peer mentors, and other student support services to assist students along their path to timely graduation and successful careers.

Awarded: \$4,959,149

#### INFORMATION TECHNOLOGY

Sul Ross continues to develop strategies to increase technology access for students, faculty, and staff.

#### **Upgrade Banner 9 Self Service Banner**

The University rolled out Banner 9 SSB for our current implementation of Electronic Time and Leave, Registration, and Financial Aid Verification projects. These projects allow technology to supplant multiple paper processes, enabling us to reach DOE and EEOC compliance, and vastly improving constituent services (including access).

#### **Distance Education Classroom Updates**

The Office of Information Technology has completed all updates to all Distance Education spaces. New architectures and state of the art facilities have been upgraded across all Sul Ross campuses.

#### Wireless Improvements

Wireless access in high traffic student locations was completed for the University Mall and SALE Arena. Planning continues for wireless expansion into the University Center, and the Gallego Center. These improvements provide more bardwith and allow greater access.

#### Internet Bandwidth

Internet bandwidth speeds in Alpine have been updated to 10Gbs. We are finalizing similar upgrades for the RGC campuses. Also, an alternate internet path from Alpine through El Paso is being implemented.

#### CAMPUS SPECIFIC ITEMS

The following informational items provide a brief description of the numerous activities across all campuses as well as accolades featuring students, faculty, and staff.

#### College of Agriculture, Life and Physical Sciences

The College of Agriculture, Life and Physical Sciences continually strives toward our mission of producing the next generation of leaders across the theoretical and applied STEM fields by recruiting and educating graduate and undergraduate students with a high quality experiential educational experience in preparation for their entry into diverse and dynamic fields.

#### Academic restructuring

The new College of Agriculture, Life, and Physical Sciences (ALPS) went into effect this Fall semester. Planning is underway for Departmental and Program structure with active discussions on how to most effectively align programs on the Alpine campus, as well as the inclusion of Math and Biology faculty from SRSU RGC. Recommendations on departmental structure and degree location within departments will be made at the February meeting. Nursing is developing as a program and will have a virtual site visit November 3-5 for accreditation.

#### Recruiting

Faculty and staff are active in recruiting opportunities including meeting with prospective students individually, hosting the FFA Greenhand event, Hosting the FFA CDE competition, and working actively to develop articulation agreements. The Avenzando en la Frontera USDA grant is just ending its second year with a focus on increasing transfer students in agriculture at Sul Ross. A new articulation agreement with Dallas College has been signed and transfer pathways for multiple degrees are being developed. Geology is

currently busy with Earth Science week, with visits to high schools and demonstrations of different technology.

#### Retention

All faculty are engaged in retention strategies including mentoring, undergraduate research and course specific tutoring. COVID-19 had a disproportionate impact on programs where the students had expectation of hands on learning and field experiences that were negatively impacted by the necessary health restrictions. This was particularly seen in retention at the sophomore and junior level. A new Title III grant focused on STEM at HSIs that was recently awarded to Sul Ross State University will focus efforts on retention including providing opportunities for enhanced experiential learning in classes, tutoring, summer bridge programs and internships.

#### **Experiential Educational Opportunities**

Faculty are fully transitioned back to in-person labs with small group experiences in many disciplines. In Animal Science, the feed-lot and meat lab are providing students opportunities with the Avenzando en la Frontera USDA grant. In ranch management, students have been focusing on the SRSU Sierra Blanca Ranch, engaging in ranch planning and improvement with both faculty and staff. The Nursing program is preparing students to start working in a hospital setting this October. Industrial Technology students had an evening event with a local contractor and several subcontractors to learn how to build a wall and run electrical and plumbing. Geology students are preparing for a weeklong data collection trip in conjunction with a doctoral student from Colorado state on the Rio Grande in Boquillas Canyon. Students across all disciplined have worked with faculty on undergraduate research in the McNair program and BRI BUMP program. Multiple student workers were hired in positions that give them experience in their field of professional interest including: meat lab, ranch, feed lot, equine barn, welding and metal shop, science labs, and math tutoring.

#### Rodeo

The rodeo team, led by Coach C.J. Aragon, is excelling in the arena and in the classroom. The 2020-21 season ended with the SRSU Men's team finishing 6<sup>th</sup> at the CNFR, Tristen Hutchings winning the National Title in Bull Riding, Garrett Jacobs finishing third team roping-heeler, and both Tristen and Lane Cooper winning go rounds. The Fall rodeo season is underway with SRSU hosting the largest NIRA college rodeo in history, with over 800 runs across the three days. The Men's team is currently ranked 3<sup>rd</sup> in the region and the Women's team is ranked 11<sup>th</sup> in the region. Tristen Hutchings is ranked 2<sup>nd</sup> in the region in All Around and won the All-Around Men's title at the Sul Ross Rodeo. He is also ranked 4<sup>th</sup> in the Bull Riding and 9<sup>th</sup> in the steer wrestling. Brandon Lansford is ranked 1<sup>st</sup> in the Saddle-Bronc riding. Another 5 students are ranked in the top 10 across Men's and Women's events. and ranked 23<sup>rd</sup> nationally. Retention rates for students from Spring to Fall was 94%. New recruitment is high with the team now at 44 members.

#### Borderlands Research Institute (Please refer to BRI section, pg 4)

#### **College of Education and Professional Studies**

Sul Ross State University is proud to announce the collaborative partnership with Andrews ISD, Odessa College and XTO Energy, an affiliate of Exxon Mobil Corporation, which is

funding the new program in Andrews to help address the severe teacher shortage in the Permian Basin.

The new Teachers' Academy will allow Andrews ISD students to complete an associate degree through Odessa College while they are still attending high school. After obtaining the Associate degree, students will complete a Bachelor's degree through Sul Ross State University. This no cost program allows students to obtain a degree leading to teaching certificate.

Sul Ross State University, in collaboration with the University of Texas at El Paso, and the Preventative Care Health Services were awarded a \$480,000 HRSA, Behavioral HealthWorkforce Education and Training grant. This is a historic collaboration between SRSU, UTEP and PCHS.

Dr. Tucker in collaboration with Dr. Juan Pedro Martinez Ramon from the University of Murcia are conducting research titled "Interpersonal Variables that affect the process teaching-learning: A comparative study".

#### Education

Dr. Jennifer Miller, Assistant Professor of Education, has spent over 2 years pursuing a National Science Foundation grant. Dr. Miller and her collaboration with an outstanding SRSU group of professionals were awarded a \$1.3 million-NSF HIS STEM grant.

Dr. Miller was awarded \$12,500. HSI STEM Hub NSF Mini-Grant for HSI STEM Hub MiniGrant Semillas Grantmanship for NSF HSI Proposal.

Dr. Miller has several peer reviewed publications and presentations including "Supporting Early Literacy and English Learners in Makerspace Program, "Building Community Presence, Cognitive Presence, and Teaching Presence in Virtual Learning Spaces", and "Improving reading comprehension across disciplines through STREAM: a makerspace project-based literacy process.

Dr. Nate Smith, Assistant Professor of Education, presented at the Association for Counselor Education and Supervision in Atlanta, GA. and at the Texas Association for Counselor Education and Supervision virtual conference, on "Coming Out and Coming ofAge: Bildungsroman and the Methodology of Narrative Inquiry in the stories of queer youth". Dr. Smith has presented at the Society for Affectional, Intersexed, and Gender Expansive (SAIGE) conference on "Internalized Homophobia and the Central Relational Paradox." He has presented at Three Rivers Counseling Association on "Social Justice and Diversity for Counselors using Pop Culture." He has published in the Journal of Creativity in Mental Health, titled "Lesbian, Gay, and Bisexual International Students Transitions from a Relational-Cultural Perspective".

Dr. Isela Peña, Assistant Professor of Education, has published her doctoral dissertation, titled "Impact of School Closures on Principal Leadership and Identity? She has published the Frontiers of Education, titled "A Call for Rethinking Schooling and Leadership in the Time of COVID."

#### **Homeland Security and Criminal Justice Department**

Dr. Oguzhan Basibuyuk, Associate Professor, presented on "Public Cooperation with

Police in Countering Terrorism at the Criminology Consortium Annual Meeting. He has submitted a paper for publication titled "Group-Motivated and Periodic Fire Settings for Terrorism in Urban Landscape: An Analysis in Time and Space.

Dr. Ismail Gunes, Assistant Professor, published an Op-Ed article in Modern Diplomacy titled, "From "Information" Society to "Self-Sufficient" Society". A second Op-Ed article published in The Defense Post, titled, "What Does Al-Qaeda Tell US About the Base?" A third Op-Ed article published in Modern Diplomacy titled, "Reversing the Rhetoric on Immigration Demonization". Dr. Gunes presented on "Managing Prison and Jail Population amid COVID-19: An International Comparison", at the Academy of Criminal Justice Sciences annual meeting.

#### H. Joaquin Jackson Law Enforcement Academy

Graduated 13 cadets all successfully passing the state exam. All are certified and all are currently employed as peace officers around the Big Bend area. H. Joaquin Jackson Law Enforcement Academy received a donated vehicle from Texas Tech University P.D.

#### Kinesiology

New Master of Science in Sports Administration was approved to start Fall 2021 Dr. Billy Jack Ray, Assistant Professor, presented "Social Media Recruiting: Improving the ROI on Recruiting." at the inaugural Texas Higher Education Kinesiology Summit. He presented "A Brave New World - The Science Behind Teaching Kinesiology Via On-line Format." at the 97th Annual TAHPERD Conference.

Dr. Chris Herrera, Assistant Professor, presented "Sleep, Health & Performance" to UK military clients in collaboration with Mind Power Solutions. He presented "History of Ultra Stage Racing & Overview of Trans-Pecos Ultra" at the Summer Adult Speaker Series, Marathon Public Library. Dr. Herrera presented "Integration of Outdoor Education within Kinesiology Programs as a high impact practice" at the *1st Annual Texas Higher Education Kinesiology Summit*.

Dr. Shanna Moody, Assistant Professor, partnered with Blue Cross and Blue Shield to provide a 'College Culture and Wellness Assessment'. She presented, "Kinesiology Accreditation: Process or Status?" at the 1<sup>st</sup> Annual Texas Higher EducationKinesiology summit. Dr. Moody attended the SACSCOC summer conference and AngeloCoaches Clinic.

#### **College of Literature, Arts and Social Sciences**

Dr. Ian Peddie, Associate Professor of English, published an article, "Hustlers, Junkies, and Prostitutes: Nelson Algren's White Slums" in *The Cambridge History of Chicago Literature*, edited by Frederik Bryn Kohler (2021, Cambridge UP, 294-308).

Dr. Joey Velasco, Associate Professor of Communication, published an article, "Accuracy Comparison of Single-Purpose and Dual-Purpose Narcotic Detection Canines," in Volume 243 of *Applied Animal Behaviour Science* (October 2021).

Dr. Karrin Ford presents a paper October 8, at the National Conference of College Music as part of the centennial celebration for Eastman School of Music at the University of Rochester. The paper deals with a largely forgotten nineteenth century figure associated with social activism and women's suffrage named Matilda Gage (1826-1898) through a

2018 opera entitled, *Pushed Aside*, commissioned by the Syracuse Society for New Music, that celebrates her tireless commitment to justice and equality.

Visiting artist Kyle Chaput presented his exhibition "Border Relics" starting October 4, and running through November 5, in the Fine Arts gallery. He is a printmaker and teaches at Baylor University. The show is open to the public from 8-5 Monday-Friday. Mr. Chaput will conduct an artist talk Wednesday, November 4, from 4-5 p.m., and the SRSU Art Club will host its first closing reception since the beginning of COVID that same evening from 5-6 p.m.

Adjunct professor of digital art, Avram Dumitrescu, illustrated a book for the late historian Lonn Taylor and the Marfa Book Company. It was selected as this year's Texas Great Reads: <u>The Texas Great Read for 2021 is "Marfa for the Perplexed" by Lonn Taylor | TSLA</u>. Avram is also launching a video game he wrote: <u>Schmutznik on Steam (steampowered.com)</u>

The mural dedication of *Living the Dream Mural* occurred was on Friday, October 8. Professor of Art, Carol Fairlie, coordinated the project, and the mural was painted by local and guest artists. The mural is intended to inspire our SRSU students that they, too, can achieve. The SRSU Art Club have also recently worked on murals at the park and downtown Alpine at Trans Pecos Bank.

First main stage production *Blithe Spirit* by Noel Coward ran from 22<sup>nd</sup> October through 7<sup>th</sup> November in Marshall Auditorium. Assistant Professor of Theatre Eva Gil directed.

#### CAPITAL IMPROVEMENTS

Sul Ross continues to make progress as we enhance and renovate our facilities located in Alpine and the Middle Rio Grande Region. Sul Ross leases facilities from Southwest Texas Junior College for campuses in Del Rio, Eagle Pass, and Uvalde.

#### **Campus Access Phase One**

The construction on the Zuzu Verk Memorial Amphitheater and been completed and closed out.

#### Campus Access Phases Two and Three

This project is now at 45% complete. We had unforeseen delays due to underground impediments found. We discovered shallow main water line and gas lines that needed to be rerouted. The additional delays were due to sidewalk demolition, deteriorating waterline trench for irrigation, and in lieu of concrete pavement for fire lanes near buildings, the University had geo-grid. We had some change orders for lighting/light pole bases, tree pruning, additional irrigation and some fire hydrant repairs. The project did not complete as anticipated in August due to weather, pending proposed change orders that increase the scope of the project and constructions complications related to inaccurate elevations and hidden storm water lines, underground electric lines and sewer lines bypassing construction area. Work continues to progress with the Orientation Pavilion frame erected, islands in the parking lot have had trees planted and the walking path has been carved out in front of the campus and is being prepared for gravel. Additional landscaping has been placed at the turnaround and in front of the university and irrigation lines are in place. A conflict over footings for a wall at the Centennial Plaza is awaiting review due to

a hidden storm drain under the footing but it is expected that within the next two weeks concrete will be poured for the sidewalks and the Centennial Plaza and the stone masonry veneer will take place and the wall built at the Centennial Plaza as well as the concrete stage being poured. Light poles are on site and within 3 weeks the parking lot will be micro-surfaced. By the middle of October designs will be available for change orders involving the front of BAB as well as the mall area/fountain area to see if those plans are feasible and within budget. The canopy for the UDPS vehicles/Mules/charging station will be erected by the 3<sup>rd</sup> week of October.

#### Museum of the Big Bend Expansion

With the bid awarded to Spartan Construction, ground has been broken on this project. Work is underway with utility locates nearly complete. Fencing has been placed to secure the work area and additional potholing taking place to verify underground utilities. Soon the electricity will be rerouted as well as telecom and chill water lines that may be in the way of construction. The design for electrical underway and conduit is being ordered. Telecom will also be rerouted around this time. Excavation has started and footings are being prepared to be poured. There is a conflict with chill water lines that we are still examining to optimize the path and reduce expenses as much as possible. It is expected that pipe will be ordered by October 12 and there is a 6 – 8 week backlog to receive it in order to reroute the chill water line. At this time the schedule has been adversely affected by about a 4-6 weeks. Some electrical and telecommunication lines have currently been relocated. Iron and metal siding/roofing has been ordered. It is believed that chill water reroute will be resolved to the satisfaction of all parties within the week of 10/18 with reroute occurring in approximately 8 weeks. Work is proceeding on the northwest corner of building with electrical/telecommunication lines rerouted. Final Completion will need to be adjusted due to this unforeseen problem regarding rerouting of the chill water lines.

#### **Roofing Repairs in Alpine**

Work is complete and project is closed out.

#### Horse Stalls at the Range Animal Science Center Grounds

Work is complete, horse barns are erected and are housing horses. This project is complete.

#### **Campus Master Plan**

The Campus Master plan was presented at the last Board of Regents Meeting in August. This will remain a guide and blueprint going forward and a basis of what is to be worked on regarding Capital Projects in creating the vision for the campus for the next 10 years.

#### **University and Foundation Endowments**

Sul Ross State University's endowment had a market value of \$26,412,737.85 through August 2021. Additionally, Sul Ross State University Foundation had a balance of \$1,440,793.67 between endowments and current use funds.

#### Advancement and Donor Relations

Sul Ross and its foundations received 203 gifts from July 1<sup>st</sup> to September 30<sup>th</sup> 2021 totaling \$341,289.46. Advancement is working with departments across campus to set up their own individual donation pages where they can direct donors and friends to support their area. The Library, Archives, Football and Alumni have been completed. In addition,

Advancement is working with a new email system, Campaign Monitor, that has helped to highlighted issues with our email list and past processes to maintaining it.

#### Alumni Relations

Alumni Relations currently has 294 lifetime alumni memberships and 261 annual alumni memberships. Alumni attended the Alumni ANRS Rodeo Exes reunion in July and had a membership drive at the event. Additionally, Alumni, Advancement and the President's Office in September hosted Rodeo Alumni at the collegiate rodeo for all three days.



### TEXAS STATE UNIVERSITY President's Briefing for the Board of Regents November 18-19, 2021

# PLANNING, ASSESSMENT, AND ACCREDITATION

### **SACSCOC Reaffirmation**

Texas State University successfully completed the requirements for reaffirmation of accreditation by the Southern Association of Colleges and Schools Commission on Colleges (SACSCOC). The university awaits the announcement of the SACSCOC Board of Trustees' decision at the SACSCOC Annual Meeting in December 2021.

### 2017-2023 University Plan

The 2020-2021 Strategic Plan progress reports for divisions, colleges, and the university are being gathered using Texas State's standard plan progress reporting template. Final progress reports will be posted on the University Planning website in early spring. Meanwhile, preliminary steps are being taken to guide the development of the 2023-2029 University Plan. Key phases, responsibilities, and a timeline are being developed.

#### Data Management

Texas State has been reexamining its data management policy, committee structure, and leadership to ensure compliance with Texas Senate Bill (SB) 475, relating to state agency and local government information management and security. Staff in the Office of Institutional Research along with representatives from Information Security, continue to provide leadership to ensure compliance with SB 475.

# **RECRUITMENT AND RETENTION**

With a record-breaking new student enrollment of more than 11,000 graduate and undergraduate students for the fall 2021 semester, Texas State took a significant step in overcoming the pandemic-related enrollment drop in 2020. The momentum and growth in new students were not by accident, but rather by strategic investments in new academic programs and new scholarships during the past few years. In particular, Texas State expanded financial support in response to the pandemic, awarding \$40 million in student assistance this fall through the federal Higher Education Emergency Relief Fund and providing Bobcats-to-Bobcats scholarships to help hundreds of students stay enrolled and work toward their degrees.

# **Undergraduate**

Texas State's freshman class of 6,625 is the largest in the institution's history. In addition to the financial support described above, the rise in first-year student enrollment is also due, in part, to Texas State's expansion of the tuition-free Bobcat Promise program to give more Texas students the chance to attend Texas State. Bobcat Promise is designed to increase access for Texas students with a family-adjusted gross income (AGI) that does not exceed \$50,000 annually. Previously, the upper AGI limit was set at \$35,000.

Beginning fall 2021, Texas State increased the freshman assured scholarships by \$10.5 million, from \$5.4 million to \$15.9 million. Impact on the quality of the freshman class was also immediate as freshmen ranked in the top 10 percent of their high school graduating class increased by 27 percent (175 registrants).

As of September 8, 2021, Census Day, and compared to the same time in 2020:

- freshman applications received were 30,943, a five percent decrease (-1,742 applications);
- freshman acceptances were 21,670, a 1.7 percent increase (365 acceptances);
- freshman registered for new student orientation were 7,734, a 6.1 percent increase (442 registrants);
- freshman enrolled were 6,625, a 13.2 percent increase (770 registrants);
- transfer applications were 6,665, a one percent decrease (-84 applications);
- transfer acceptances were 5,072, a 2.9 percent increase (145 acceptances);
- transfers registered for new student orientation were 3,749, a 1.8 percent increase (65 transfers); and
- transfers enrolled were 3,118, a 1.9 percent increase (59 more registrants).

Texas State is a popular destination. Via Apply Texas Applications, Texas State was ranked third in undergraduate applications behind The University of Texas at Austin and Texas A&M University, receiving more than 38,000 applications for fall 2021.

# Graduate

As of September 8, 2021, Census Day, and compared to the same time in 2020:

- doctoral applications received were 309, a one percent increase (three applications);
- doctoral acceptances were 165, an 11.5 percent increase (17 acceptances);
- new doctoral registrations were 99, a 20.7 percent increase (17 registrations);
- master's applications received were 3,930, a 1.8 percent decrease (-74 applications);
- master's acceptances were 2,151, an 8.9 percent decrease (-211 acceptances); and
- new master's registrations were 1,187, a 13.6 percent decrease (-187 registrations).

Overall graduate enrollment of new and continuing graduate students is up 1.3 percent (55 students). This increase was largely due to a higher number of continuing master's students than in the previous year.

# **CAPITAL IMPROVEMENTS**

### Status of Construction and Renovation Projects

This status report is organized by the phase in which each project falls in the development cycle. The phases include:

- <u>Planning and Programming</u> The process of identifying space needs and general magnitude of project cost.
- <u>Design</u> The process of developing detailed blueprints and cost estimates.
- <u>Construction</u> The entire process of building the project.
- <u>Project Completion</u> The construction is complete, the bills are all paid, the building has been turned over for use, and The Texas State University System (TSUS) has officially approved project close-out.

*Note.* When multiple projects are underway in one building, all projects are presented together for ease of understanding regardless of their phase in the development cycle.

### Projects in the Planning and Programming Phase

The feasibility study for **Bobcat Stadium South End Zone Complex** has been completed. The project size is 34,458 Gross Square Feet (GSF), and the Total Project Cost (TPC) is \$17 million. Currently, the project feasibility study is being revised to include more breakout team rooms in the existing building, to relocate the athletic performance center to open up into the end zone, to connect the west and east concourse level balcony, and to create an alumni pavilion and deck on the roof of the building. A preliminary budget and phasing plan is being developed. This project is on the Capital Improvement Program (CIP) and will be initiated pending successful fundraising.

The **Music Building** will be located on the San Marcos Campus near the Performing Arts Center and the Theatre Center to address the pressing needs of the School of Music. The new building will include classrooms, offices, and rehearsal spaces. A draft program of design was prepared in 2010 and updated in June 2019 with a project size of 110,128 GSF and an estimated inflation adjusted TPC of \$90 million. The draft program is being adjusted and fundraising materials are being prepared and updated. This project is on the CIP and will be initiated pending successful fundraising.

The **Science, Technology, Engineering, and Mathematics Building** will be located on the San Marcos Campus and will include classrooms, labs, and offices to support the Department of Mathematics, Department of Computer Science, and the School of Criminal Justice and Criminology. The building will also provide teaching space for several other academic disciplines. The draft program of design has been completed with a projected size of 200,000 GSF and an estimated TPC of \$157 million. The program document was used in preparing a Tuition Revenue Bond (TRB) funding request for the 87<sup>th</sup> Texas Legislature. This project is on the CIP and will be initiated pending TRB funding.

**Esperanza Hall** will be the fourth academic building on the Round Rock Campus and will include classrooms, labs, and offices to support four departments in the College of Health Professions, the College's Advising Center, and the Dean's Office. The draft program of design has been completed with a project size of 107,665 GSF and an estimated TPC of \$88 million. The program document was used in preparing a TRB funding request for the 87<sup>th</sup> Texas Legislature. This project is on the CIP and will be initiated pending TRB funding.

### Projects in the Design Phase

The TPC for the planned **Hilltop Housing Complex** on the San Marcos Campus is \$96.7 million based on 1,006 beds. Barnes Gromatzky Kosarek Architects is the architect, and Vaughn Construction is the Construction Manager at Risk (CMR). Demolition of Hornsby and Burleson Halls and utility upgrades have been completed. Design development was approved during the May 2019 Board of Regents meeting. The architect has completed 100 percent construction documents. The construction phase is being delayed until student enrollment stabilizes after the COVID-19 pandemic.

#### Projects in the Construction Phase

The construction of the **Infrastructure Research Laboratory** began in July 2021 and the General Contractor, Bartlett Cocke, has mobilized and begun site work. Located at the Science, Technology, and Advanced Research (STAR) Park, this laboratory will provide the College of Science and Engineering with state-of-the-art capabilities and innovative technology for advanced testing of beams, girders, and other concrete components under high stress and tension as well as provide research space for the civil engineering degree program. The TPC is \$14.1 million. Alamo Architects provided design services for the project.

The construction of **Live Oak Hall** began in May 2021. This is a one-story, 10,291 square foot structure that will provide much needed space for film, journalism, and mass communication majors. Teaching spaces include a sound stage, video editing lab, sound recording/mix classroom, and a state-of-the-art television studio. The TPC is \$10 million. The Lawrence Group Architects is the architect. Vaugh Construction is the CMR and site work for the project is underway

The construction of the **Pecan Building** began in October 2020. This project will include approximately 14,000 GSF and will relocate the University Police Department from its current home in the Nueces Building to make room for academic programs. The TPC is \$9 million. The building is nearing substantial completion scheduled in November 2021. Atkins is the architect, and Vaughn Construction is the CMR.

#### Projects Completed

The following completed projects took place on the San Marcos Campus:

The **LBJ Student Center Expansion Project**, with a TPC of \$31.2 million and a total size of 36,866 GSF, is now complete. The final report is being prepared.

The **Round Rock Campus Services Building**, with a TPC of \$6.2 million, reached substantial completion in May 2021. The final report is being prepared.

The **Roy F. Mitte Space Reconfiguration Project**, with a TPC of \$6.5 million, is now complete. The final report is being prepared.

The **University Events Center Expansion Project**, with a TPC of \$62.5 million, is now complete. The final report is pending the completion of a construction audit.

# INSTITUTIONAL DEVELOPMENT

In the fourth quarter of fiscal year 2021, the university added nearly \$7 million in philanthropic gifts, bringing the fundraising total for fiscal year 2021 to approximately \$19 million. That is more than double the same period in fiscal year 2020. In total, the university has received 30 gifts valued at \$100,000 or more this fiscal year, including a \$4 million planned gift for endowed scholarships, \$1 million for the football training facilities in the Bobcat Stadium South End Zone Complex, \$1 million for graduate fellowships in psychology, and \$500,000 from The Meadows Foundation for climate change research.

The university launched the public phase of the Capital Campaign during the Centennial Celebration of the university bands gala event on October 8, 2021. University Advancement worked with University Marketing to align the fundraising campaign with the roll-out of the new Texas State NEXT branding initiative. Since the Capital Campaign began in 2014, the focus has been on advancing Texas State as a national research university. As of the end of fiscal year 2021, over 40,000 donors have contributed more than \$172 million to support university priorities through the campaign. These gifts have also contributed to the increase in the university endowments, which have nearly doubled in the last seven years from \$164 million in fiscal year 2014 to more than \$299 million as of August 31, 2021.

The strong fundraising results in the last quarter of the fiscal year were supported by the ongoing efforts to continue engaging with alumni and donors throughout the pandemic. Over the last year, Texas State engaged in over 1,250 meetings and phone calls with alumni and donors, submitted 106 proposals to prospective donors, and hosted 63 events with a total attendance of approximately 3,500. Many of these events and meetings were conducted virtually when meeting in person was not possible. The alumni and development teams have returned to engaging in person this fall.

# SPONSORED PROGRAM AWARDS - RESEARCH AND INSTRUCTIONAL

The initial analysis of research expenditures for fiscal year 2021 indicates that the recovery of restricted research expenditures (RRE) and total research and development (TRD) expenditures began in April 2021 and has continued through the fourth quarter. In fact, the fourth quarter was the largest recorded at Texas State for both key research metrics. Currently, for fiscal year 2021:

- RRE is \$34.6 million which is the third highest RRE ever recorded at Texas State \$3.5 million more than last year and only \$1 million shy of the university's record RRE in fiscal year 2018; and
- TRD is \$71.9 million which is the highest TRD ever recorded at Texas State.

Both key metrics are still under development as the Annual Financial Report is being finalized and both are tracking toward near record highs. Based on the fourth quarter expenditures coupled with the number and magnitude of submitted proposals and new awards received, Texas State is poised during fiscal year 2022 to make consistent progress toward its institutional goals of achieving National Research University Fund (NRUF) eligibility and Research 1 university status.

New sponsored program awards obtained during the fourth quarter of fiscal year 2021 include ones in both the Instructional Awards and the Research Awards categories. The Instructional Awards category consists of awards that cannot be classified as research according to definitions provided by the Texas Higher Education Coordinating Board. The Research Awards category impacts both restricted research and total research and development expenditures for the university. Both research-related metrics contribute to determining NRUF eligibility and the Core Research Support Funding allocated by the Texas Legislature to Emerging Research Universities.

Below are the Research and Instructional Awards over \$100,000 received during the fourth quarter of fiscal year 2021.

| Recipient/Unit  | Funding   | Project Title and Purpose  |
|---|---|--|
| <b>Dr. Norma Judith Perez-<br/>Brena</b><br>School of Family and<br>Consumer Sciences | <b>\$913,815</b><br>United States Department<br>of Health and Human<br>Services                       | Strong Relationships/Strong<br>Futures: Healthy Relationship<br>and Adult Preparation<br>Education will provide<br>adolescent parents with a<br>comprehensive relationship<br>education program that<br>strengthens the multiple<br>relationships they manage as new<br>parents. |
| <b>Dr. Tania Betancourt</b><br>Department of Chemistry and<br>Biochemistry            | <b>\$853,110</b><br>National Science<br>Foundation  | Central Texas PREM: A<br>Partnership Between Texas<br>State and The University of<br>Texas at Austin's MRSEC will<br>provide research opportunities for<br>underrepresented students in<br>materials science research.   |
| <b>Dr. John P. Blair</b><br>ALERRT Center   | <b>\$762,670 Year 3 of 3;</b><br><b>Total Award \$1,782,670</b><br>Federal Bureau of<br>Investigation | ALERRT Active Shooter<br>Training will support Active<br>Shooter training for state, local,<br>tribal, campus law enforcement<br>and federal agencies.   |

| Dr. Kathy Erin Martinez-   | \$756,521                 | Tobacco Youth Prevention and        |
|----------------------------|---------------------------|-------------------------------------|
| Prather                    | Texas Department of State | Control Program Fiscal Year         |
| Texas School Safety Center | Health Services           | <b>2022</b> will continue planning, |
|                            |                           | implementation, and oversight of    |
|                            |                           | the Texas Teen Ambassador           |
|                            |                           | Initiative, Regional Teen Tobacco   |
|                            |                           | Summits, Statewide Tobacco          |
|                            |                           | Conference, Texas Tobacco-Free      |
|                            |                           | Kids Day, and Say What! Youth       |
|                            |                           | Conference.                         |
| Dr. David Rodriguez        | \$635,333                 | CAREER: Unraveling Post-            |
| Department of Biology      | National Science          | Invasion Dynamics of the            |
|                            | Foundation                | Amphibian-Killing Fungus will       |
|                            |                           | elucidate post-invasion pathogen    |
|                            |                           | dynamics in equatorial forests by   |
|                            |                           | identifying which hosts have        |
|                            |                           | driven the transition from an       |
|                            |                           | epizootic pathogen.                 |
| Dr. Jangmin Kim            | \$601,457                 | Title IV-E Year 28 will expand      |
| School of Social Work      | Texas Department of       | the contractual relationship        |
|                            | Family and Protective     | between the Texas Department of     |
|                            | Services                  | Family and Protective Services      |
|                            |                           | Center for Applied                  |
|                            |                           | Interdisciplinary Research and      |
|                            |                           | Texas State to enhance the skills   |
|                            |                           | of current and perspective Child    |
|                            |                           | Protective Services employees.      |
| Mr. John Robert Curnutt    | \$472,909 Year 3 of 3;    | Active Shooter Incident             |
| ALERRT Center              | Total Award \$1,661,468   | Management will provide             |
|                            | Texas A&M Engineering     | research-based training for Active  |
|                            | Extension Service         | Shooter Incident Management         |
|                            |                           | Courses.                            |
| Dr. Norma Judith Perez-    | \$421,875                 | Strengthening                       |
| Brenna                     | United States Department  | Relationships/Strengthening         |
| School of Family and       | of Health and Human       | Families will provide pregnant      |
| Consumer Sciences          | Services                  | and parenting adolescents with      |
|                            |                           | comprehensive relationship and      |
|                            |                           | sex education to reduce sexual      |
|                            |                           | risk behaviors, lower repeat        |
|                            |                           | pregnancies, improve adolescent     |
|                            |                           | well-being, and increase school     |
|                            |                           | retention.                          |

| <b>Dr. Taylor W. Acee</b><br>Department of Curriculum | <b>\$315,837</b><br>Greater Texas Foundation | Investigating Effectiveness of<br>Learning Frameworks Courses    |
|---|--|--|
| and Instruction                                       |  | Supporting Success will be used<br>to investigate the effects of |
|   |  | learning frameworks courses on                                   |
|   |  | students' academic achievement,                                  |
|   |  | persistence, and college   |
|   |  | completion outcomes over a                                       |
|   |  | three-year period.   |
| Ms. Carrie Lynne                                      | \$275,000                                    | An Integrated Flooding   |
| Thompson  | Texas Water Development                      | Framework for Texas will   |
| The Meadows Center for                                | Board  | develop a strategic approach for                                 |
| Water and the Environment                             |  | technical experts to manage                                      |
|   |  | flooding in Texas in collaboration                               |
|   |  | with the Texas Water   |
|   |  | Development Board.   |
| Dr. Merritt L. Drewery                                | \$274,999                                    | HSI: Science, Technology,  |
| Department of Agricultural                            | United States Department                     | Engineering, Agriculture, and                                    |
| Sciences  | of Agriculture                               | Mathematics Integration will                                     |
|   |  | provide experiential learning                                    |
|   |  | opportunities; provide mentoring                                 |
|   |  | for underrepresented students;                                   |
|   |  | and enhance student recruitment                                  |
|   |  | and retention across the academic continuum.                     |
| Dr. Shawna R. White                                   | \$220,000                                    | An Evaluation of a Statewide                                     |
| Texas School Safety Center                            | WestEd                                       | Approach to Prevention and                                       |
| Texas School Salety Center                            | WestEd                                       | Intervention of Violence Using                                   |
|   |  | School Threat Assessment   |
|   |  | <b>Teams</b> will evaluate the impact                            |
|   |  | of behavioral threat assessment                                  |
|   |  | on student discipline outcomes in                                |
|   |  | Texas.   |
| Dr. Tahir Ekin  | \$207,045                                    | Hardening JADC2 to   |
| Department of Computer                                | United States Department                     | Adversarial Data: Theory,  |
| Information Systems and                               | of Defense Airforce                          | Algorithms and Applications                                      |
| Quantitative Methods                                  | Office of Scientific                         | will be used to develop a  |
|   | Research                                     | statistical framework, Adversarial                               |
|   |  | Statistical Decision Theory,                                     |
|   |  | implement the framework, and                                     |
|   |  | illustrate methods tailored to the                               |
|   |  | information environment in                                       |
|   |  | accordance with recent events in                                 |
|   |  | the United States.   |

| Dr. Robert Earl Mace      | \$195,307               | Blanco River-Aquifers               |
|---------------------------|-------------------------|-------------------------------------|
| The Meadows Center for    | Hays County             | Assessment Tool for Water and       |
| Water and the Environment |                         | Understanding Sustainability        |
|                           |                         | will be focused on the              |
|                           |                         | construction of an integrated       |
|                           |                         | surface water/groundwater           |
|                           |                         | numerical model that will           |
|                           |                         | simulate how the Blanco River       |
|                           |                         | interacts with its aquifers.        |
| Dr. Kecheng Yang          | \$175,000               | CRII: CNS: Supporting Mixed-        |
| Department of Computer    | National Science        | Criticality Real-Time Systems       |
| Science                   | Foundation              | Heterogeneous Platform will         |
|                           |                         | aim to develop an effective and     |
|                           |                         | efficient framework for modeling    |
|                           |                         | and realizing a micro-controller    |
|                           |                         | real-time system on a shared        |
|                           |                         | hardware platform.                  |
| Dr. Stanley A. McClellan  | \$170,613               | Jacobs JETS Task Order M.           |
| Office of Research and    | Jacobs Technology, Inc. | Thorpe will be used for Astro-      |
| Sponsored Programs-JETS   |                         | materials curation Mars sample      |
|                           |                         | return that scientist will provide  |
|                           |                         | relevant knowledge and              |
|                           |                         | participate in scientific and       |
|                           |                         | technology assessments on best      |
|                           |                         | practice for storage and            |
|                           |                         | maintenance of future returned      |
|                           |                         | Mars samples.                       |
| Dr. Stanley A. McClellan  | \$155,210               | Jacobs JETS Task Order-             |
| Office of Research and    | Jacobs Technology, Inc. | McCarthy will allow Astro-          |
| Sponsored Programs-JETS   |                         | materials Curation Cell Biologist   |
|                           |                         | to be responsible for growing and   |
|                           |                         | sustaining cell-based organ         |
|                           |                         | models for experiments to           |
|                           |                         | evaluate planetary dust toxicity to |
|                           |                         | astronauts and laboratory           |
|                           |                         | personnel at NASA.                  |

| Dr. Nicholas Paul            | \$150,000                | Skeletal Blast Trauma:              |
|------------------------------|--------------------------|-------------------------------------|
| Herrmann                     | National Institute of    | Determining the Effect of           |
| Department of Anthropology   | Justice                  | Known and Experimental Blast        |
|                              |                          | will be used to analyze records     |
|                              |                          | from known blast events to          |
|                              |                          | synthesize skeletal blast trauma    |
|                              |                          | profiles of accidental, intentional |
|                              |                          | (suicidal and homicidal), and       |
|                              |                          | warfare-caused blast events, and    |
|                              |                          | then compare these data to real-    |
|                              |                          | world experimental blast events     |
|                              |                          | using human cadavers.               |
| Dr. Timothy Paul Gocha       | \$150,000                | Finding the Missing and             |
| Department of Anthropology   | National Institute of    | Unidentified: The Application       |
|                              | Justice                  | of Predictive will be used to       |
|                              |                          | improve methods for detecting       |
|                              |                          | the unmarked burials of             |
|                              |                          | unidentified human remains and      |
|                              |                          | to refine these methods within      |
|                              |                          | cemeteries.                         |
| Dr. Michelle D. Hamilton     | \$150,000                | An Examination of                   |
| Department of Anthropology   | National Institute of    | Musculoskeletal Markers in          |
|                              | Justice                  | Modern Populations for              |
|                              |                          | Forensic Study will be used to      |
|                              |                          | investigate the utility of          |
|                              |                          | musculoskeletal markers to          |
|                              |                          | estimate occupation, physical       |
|                              |                          | level, or socio-economic status in  |
|                              |                          | unidentified skeletal remains for   |
|                              |                          | the purposes of medicolegal         |
|                              | φ1 40,000                | casework.                           |
| Dr. Keisuke Ikehata          | \$149,999                | Development of Multi-               |
| Ingram School of Engineering | United States Department | parameter Direct Water              |
|                              | of Interior Bureau of    | Quality Monitoring System will      |
|                              | Reclamation              | continuously monitor two            |
|                              |                          | different byproducts, along with    |
|                              |                          | bacteria using novel direct         |
|                              |                          | methods in the hybrid pilot-scale   |
|                              |                          | water purification system           |
|                              |                          | involving ozone and reverse         |
|                              |                          | osmosis.                            |

| <b>Dr. Carolyn Elizabeth Boyd</b><br>Department of Anthropology          | <b>\$144,848</b><br>National Endowment of<br>the Humanities             | Origins and Tenacity of Myth,<br>Ritual, and Cosmology in<br>Archaic Period Rock Art of<br>Southwest Texas and Northern<br>Mexico will perform studies of<br>myth, forager social organization,<br>art history, and the origins of   |
|--|---|--|
| <b>Dr. Karen A. Lewis</b><br>Department of Chemistry and<br>Biochemistry | <b>\$143,033</b><br>National Institutes of<br>Health                    | Mesoamerican myth and art.<br>U-RISE at Texas State will<br>implement an undergraduate<br>research training initiative to<br>increase the diversity and number<br>of Texas State students entering<br>Ph.D. programs in biomedical<br>research.  |
| <b>Dr. Jessica Dutton</b><br>Department of Biology                       | \$142,564 Year 1 of 2;<br>Total Award \$247,528<br>Texas A&M University | Mercury and Plastic in<br>Commercial and Recreational<br>Fisheries in Lavaca,<br>Matagorda, and San Antonio<br>Bays: Risk Assessment and<br>Interaction between the Two<br>Areas will determine the<br>concentration of mercury in<br>plastic debris, water, sediment,<br>fishes, and shellfishes collected<br>throughout Lavaca Bay, Texas. |
| Mr. Nicholas Everett<br>Weimer<br>University College                     | <b>\$126,108</b><br>Texas Higher Education<br>Coordinating Board        | Work-Study Student Mentoring<br>Program Fiscal Year 2022 will<br>be used to pay work-study<br>students who serve as mentors to<br>incoming and high school and<br>first year students on financial aid<br>and educational applications.  |
| <b>Dr. Aimee Kendall</b><br><b>Roundtree</b><br>Department of English    | <b>\$125,000</b><br>Texas Department of State<br>Health Services (DSHS) | Usability and User Experience<br>Research and Consultation for<br>the DSHS will perform testing,<br>research, and training for the<br>DSHS Center for Health<br>Statistics.  |

## **INFORMATION TECHNOLOGY**

## University Libraries Self-Check-out Stations

The University Libraries implemented self-check-out stations in the Albert B. Alkek Library. These stations allow patrons to check out items from the library without having to go to the main circulation desk. This additional service, implemented on the second, third, fifth, and sixth floors of the library reduces the need for students and other library patrons to visit the main circulation desk, further eliminating any perceived barriers to obtaining library materials.

## Expanded Printing Services and Related TXST Mobile App Upgrade

The University Libraries released expanded printing services for students this semester. This project, in coordination with the Student Government, overhauled existing printing services. New print kiosks have been installed in the library, in all University Libraries managed computer labs, and in other strategic locations around campus. This expanded service allows students added flexibility and functionality when choosing where to print their materials. The TXST Mobile App was also updated to reflect printing changes such as location and printer availability. This added convenience has been well received by students on the San Marcos Campus and will be expanded to more locations on the San Marcos Campus and at the Round Rock Campus.

## Renovated Academic Services Building (ASB) TechSpot

The University Libraries successfully completed the renovation and rebranding of library-managed computer labs at Texas State, starting with the Academic Services Building. The newly renovated space mirrors the look and feel of the main library computer labs and offers expanded services to students, including reservable group study spaces and quiet spaces. The rebranding of the computer labs to TechSpot strives to provide state-of-the-art computer environments to students in support of faculty instruction.

## **Opening Celebrations for Alkek One**

On September 2, 2021, the University Libraries celebrated the official opening of the renovated Albert B. Alkek Library, including Alkek One, the technology-focused space located on the first floor of the Albert B. Alkek Library, and The Wittliff Collections expansion. Alkek One features a variety of technology supporting the "maker culture," immersive reality, geographic information systems, and digital design. The Wittliff Collections was expanded to include three new galleries, plus a newer, larger gallery hosting the Lonesome Dove Collection. The celebration was attended by various members inside and outside of the Texas State community, including industry leaders and dignitaries from libraries around the state. The celebration was the culmination of the multi-year renovation and reimagination of the library's spaces.

## Remote Instruction Classroom Upgrades

The IT Assistance Center completed upgrades in all medium sized classrooms at the university to improve their audio and video conferencing capabilities. These upgrades aided in the delivery of remote instruction by providing improved camera and microphone functionality to further enhance the remote experience for students attending classes virtually. More upgrades will be completed in the future for large classrooms to better provide a seamless remote-learning experience.

## J. C. Kellam Network Upgrades

As part of ongoing network improvements on the university campuses, the J.C. Kellam Administration Building network was upgraded to enhance network scalability and security. The upgrade to Multi-Protocol Label Switching creates different virtual networks for various applications such as credit card readers, building lighting and controls, research networks, and student WIFI. It delivers each service with its unique security and performance characteristics over the same underlying physical infrastructure. In addition, HP legacy switches in the building will be replaced with new Juniper switches enhancing network performance and availability.

## Cyber Security Awareness Month

The Information Security team held Cyber Security Month in October 2021. The event brings in speakers from the cyber security industry for talks and other events at the San Marcos Campus. The event is held virtually to allow as many people to attend as possible and is focused on a holistic security approach for students, incorporating security practices for students to implement in their university and personal interactions.

## UNIVERSITY SPECIFIC ITEMS

On August 20, 2021, President Denise M. Trauth announced that she will retire effective May 31, 2022. "After almost 20 wonderful years in this position, I have decided it is time to move on to the next chapter of my life," Dr. Trauth wrote in an email to students, faculty, and staff. Dr. Trauth became president in 2002. Before joining the university, she was provost and vice chancellor for academic affairs at the University of North Carolina at Charlotte.

Texas State celebrated its decade-long designation as a Hispanic Serving Institution in September 2021. The U.S. Department of Education designation requires a minimum enrollment of at least 25 percent undergraduate Hispanic students to qualify, and Texas State achieved that milestone in 2010. As of fall 2021, approximately 44 percent of incoming first-time Texas State students are Hispanic.

*Military Times* ranked the university number 60 out of 188 of the best ranked four-year schools for military students in 2021. Texas State and other universities were ranked after hundreds of colleges across the United States were surveyed. Their survey answers were then analyzed, along with federal data. The rankings are based on university culture, academic quality, policies, student support, and financial aid.

Texas State was honored with a gold designation in the first-ever Veterans Education Excellence Recognition Award by the Texas Veterans Commission's (TVC) Veterans Education Program. Established by the State of Texas, the new award recognizes universities and colleges that provide excellence in education and related services which significantly contribute to the academic success of student veterans and military connected students. TVC provides three levels of recognition -- gold, silver, and bronze -- intended to highlight the depth and breadth of services provided to veteran students and their families.

*U. S. News and World Report* named Texas State among the Best National Universities for 2022. In the overall list, Texas State fell within the range of No. 299 to No. 391 among 1,466 U. S. bachelor's degree-granting institutions and based on 17 measures of academic quality. In addition, Texas State was ranked No. 132 for Top Performers in Social Mobility and fell within the range of No. 156 to No. 209 for Top Public Schools and No. 195 to No. 210 for Best Undergraduate Engineering Programs.

*The Princeton Review* named Texas State one of the top institutions in "The Best 387 Colleges: 2022 Edition." Only about 13 percent of America's 3,000 four-year colleges are included in *The Princeton Review*'s annual book. The book does not rank universities in numerical order.

The university received \$5.1 million over the biennium from the 87th Texas Legislature to establish the Community Health and Economic Resiliency Research (CHERR) Center for Excellence. Expanding the university's ongoing program of applied health research, the new center of excellence will be led by Dr. Melinda Villagran, director of the Translational Health Research Center. CHERR is a strategic initiative funded by the State of Texas to help individuals and businesses across the state to better be able to prepare, adapt, and recover from public health emergencies.

St. David's School of Nursing at Texas State was ranked second out of 48 on the list of best prelicensure bachelor of science in nursing programs in Texas for 2021 by *Nursing Schools Almanac*.

Texas State's strong commitment to student success and to lowering the costs of learning materials for students is signaled in the work of the Managing Textbook Costs Committee (MTCC). This university-wide committee was appointed by the Provost to comprehensively research the issue of learning material costs and propose solutions to lower the same. One of MTCC's activities for Fiscal Year 2022 is to support the effort of faculty to apply for the Texas Higher Education Coordinating Board administered Open Educational Resources (OER) Grant Program. The OER grant program, that included both development and implementation grants, required that the target courses be part of the Texas Core Curriculum (TCC). Each successful faculty applicant would receive \$5,000 per grant for implementation grants toward the substantial redesign of one or more TCC courses to incorporate OER. Texas State submitted five implementation grant applications. All five grants were funded for a total funding amount of \$25,000. Courses impacted include those from the disciplines of Biology, English, History, and Psychology.

Dr. Alexander Kornienko, a professor in the Department of Chemistry and Biochemistry, was selected as the inaugural holder of the Texas State University Denise M. Trauth Endowed Presidential Research Professorship. His research explores novel synthetic organic chemistry and possible applications in anticancer drugs. The endowed presidential research professorship was established in 2020 with a \$1 million gift from Dr. Miriam McCoy of San Marcos and named after Texas State President Dr. Denise Trauth at McCoy's request. This research professorship marks the first time the university has had such a prestigious award for faculty.

Astronomer, physics professor emeritus and Texas State University System Regents' Professor Dr. Donald Olson applied his distinctive brand of celestial sleuthing to the question of who discovered the gegenschein and determined that Danish astronomer Theodor Johann Christian Ambders Brorsen was actually the first person to observe and record the elusive celestial phenomenon in 1854, more than a century after the supposed discovery by French Jesuit astronomer Esprit Pezenas. Dr. Olson published his findings in the October 2021 issue of *Sky and Telescope* magazine.

Playwright Mr. José Rivera received a career tribute during the 19th annual Black and Latino Playwrights Celebration (BLPC) at the university. Organized by the Department of Theatre and Dance, the BLPC featured two plays selected for workshopping and staged readings after a nationwide call for submissions.

# Lamar Institute of Technology



President's Briefing (Nov. 2021)

## TSUS Vision 2020 (The Results are In)

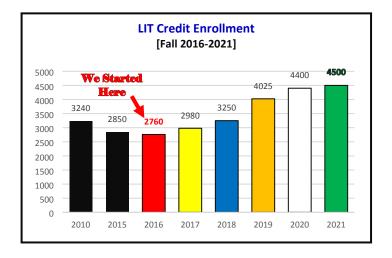
With the conclusion of TSUS Vision 2020, LIT has **exceeded** its targets in almost every category. Regarding efficiency, annual operating expenditures were down while revenues were up. Even though the college has had remarkable growth in the last 5-years (55%), the administrative costs as a percentage of the operating budget is down, student loan default rates are down, and the avg. debt of all graduates is down (by -50%) from \$6,652 to only \$3,346. This helps LIT students!

## Enrollment 2016-21 (LIT is still Growing)

In Context: With two types of strong enrollment streams '*Credit*' and '*Non-Credit*,' LIT has now become one of the largest and fastest growing two-year institutions in Southeast Texas, Deep East Texas, and Southwest Louisiana.

## Credit (4,500 Students):

Nationally, many community and technical colleges had enrollment peaks and valleys. Since being hired in July 2016, under Dr. Howard's leadership, LIT 'credit' enrollment has *consecutively* grown every fall/spring (14 semesters including summers) for the last 5-years and this amazing feat is continuing for Fall 2021. The college is rapidly trending to report a record-breaking **4,500** 'credit' students for this semester. See the chart below.



## Non-Credit (7,363 Students):

Plus, rallying from the impact of COVID-19 in which enrollment significantly dropped, for Sept. 2020 - Aug. 2021, LIT is reporting a record-breaking **7,363** 'non-credit' students.

By combining credit with non-credit, Dr. Howard's 2016 vision of '10-in-10,' enrolling **10,000** students in 10-years (2026) could become a reality. Always humble, he says, "*My role as president is a small one. It's our faculty/staff (LIT Family) that did the work! They've been focused, motivated, and inspired...that's who deserves the recognition.*"

## Vista College-Beaumont (A LIT Opportunity)

Friday, October 8, Vista College-Beaumont [a for-profit school in the Gateway Shopping Center] closed abruptly without notification to its students. By Monday, October 11, at 7:59 a.m., LIT had a team already on-site to speak with their representatives. This is a great opportunity to: (1) help their students and (2) lease 38,100 sq. ft. of *much-needed* classroom space. LIT's technical and 'non-credit' programs align well with those at Vista College. Thanks to TSUS for its assistance.



#### LAMAR STATE COLLEGE ORANGE PRESIDENT'S BRIEFING TSUS BOARD OF REGENTS November 2021



## ENROLLMENT

Beginning this Fall, LSCO has transitioned to a majority 8-week course format, which we believe will improve retention and completion metrics and overall student success, as indicated by evidence from our own pilots in certain program areas and from other colleges that have adopted this format. In addition, we have just transitioned to the Non-Traditional Reporting Program with THECB, allowing us to count enrollment, contact hours, and credit hours for all sessions that occur within a long semester as opposed to "flexing" the 2nd 8-week course numbers into the next semester. This will allow us to more accurately capture headcount and hours within the Fall and Spring semesters and should equate to long-term growth in our numbers.

Our certified Summer 2021 enrollment was down compared to last year; however, it should be noted that Summer 2020 was an all-time record term for us, partly fueled by offering free courses for students trying to catch up after the onset of the COVID-19 pandemic. Not counting last summer, our Summer 2021 enrollment was higher than any other previous summer term. Although preliminary numbers for Fall 2021 show a slight decline in overall enrollment compared with last year, we believe that additional enrollment will emerge with the second 8-week session that begins Monday, October 25. Additionally, we are seeing record enrollment for our steadily growing dual-credit student population which is currently 5% higher than last Fall. We suspect that the persistence and recent surge of COVID-19 continues to negatively impact our traditional students, many of whom have jobs and are caring for their families.

## PLANNING AND BUDGETING

This Fall, students have the opportunity to take advantage of "Buy One Class, Get One Free" or "Buy Two Classes, Get Two Free" offers using HEERF Institutional funds. Our enrollment has remained flat from last Fall. The budget for FY22 has been issued with the new fiscal year that started September 1, and it is a flat budget. Travel has been lifted as of September 1, so employees may begin participating in professional development and conferences again. Lamar State College Orange received additional General Revenue Appropriations for parity this biennium, so designated tuition was decreased an additional 33% for students. We have also contracted with Barnes and Noble to offer First Day Complete, or the Gator Book Pack Textbook Rental Program, to students for \$25 per semester credit hour, and the parity has allowed us to scholarship \$10 per semester credit hour of that fee. The students are paying a relatively small fee of \$15 per semester credit hour for their books.

## **CAPITAL PROJECTS**

As of October 5, 2021, we have reached substantial completion of the Gatemouth Student Plaza. Hurricane Laura repairs continue with parking lot light pole repairs and work at the Brown Estate left to be completed. We are in the process of purchasing property at 105 Green Avenue for the expansion of our Workforce Education programs. The demolition of the Capital One Bank building is in progress and is expected to take approximately 30 days.

## INFORMATION TECHNOLOGY

The Information Services department successfully completed the following projects: Ellucian Experience (MyGator), Barnes and Noble First Day Complete program (Gator Book Pack), Fixed Assets, multi-factor authentication (DUO) for all employees, single sign-on via MyGator to all Microsoft Office365 applications, Blackboard, all Banner applications, and the automation of computer account creation. The Information Services department started implementing a new work order system called TeamDynamix in conjunction with LSCPA. Other upcoming projects include a website redesign that is out for RFP, implementation of DigArc and Acalog, a product of Modern Campus, evaluation of a new vendor for hosted voice services, obtaining a new internet connection provider, and evaluation of all infrastructure systems including network, servers, and desktop hardware and software. LSCO is also pleased to report we are in 100% compliance with Cybersecurity training for FY21.

## ACADEMICS

## SACSCOC

LSCO successfully submitted the referral report to SACSCOC on September 8, 2021.

## **Grant Proposals**

LSCO submitted a TRUE Grant proposal for \$500,000 to THECB for equipment with the new Mechanical, Manufacturing, and Maintenance (MMM) program. Grant award notifications are due in mid-October.

In consortium with LSCPA and LIT, LSCO submitted a TRUE Grant proposal for \$1.3 million to seek equipment and evening training space for a CDL program on LSCO's campus. Grant award notifications are due in mid-October.

## WORKFORCE and CONTINUING EDUCATION

## LSCO Hires New Associate Dean of Technical Studies

LSCO welcomed Keith Jones, Ed.D., to the Gator Family as the new Associate Dean of Technical Studies. Dr. Jones has been tasked with leading the technical education programs, including Instrumentation, Industrial Technology, Maritime, Process Technology, and Welding. He is also charged with developing new programs, ensuring students and faculty have resources to be successful, connecting faculty with business and industry partners, supporting internships and apprenticeships, and pursuing grants for buildings, equipment, and other resources.

"The environment here is incredible. The faculty and staff serve with such kindness and enthusiasm that it elevates the entire college experience and carries over into the attitudes and performance of the students. This is a fantastic place for a young person to learn the skills to make an excellent living," Dr. Jones said. "I began to take notice [of LSCO] when my son

would come home from college excited about his day. Every week he had new stories about how fantastic his instructors were, how everyone on campus goes out of their way to make folks feel appreciated, and how even the President would stop and sit on a bench and listen to students talk about their experiences," Dr. Jones said.

## Louisiana Workforce Commission Partnership

LSCO is excited to announce that in a new agreement with the State of Louisiana, Louisiana residents who wish to enroll in certain job training technical programs can now receive funding from the Louisiana Workforce Commission (LWC) to cover their enrollment in those programs at LSCO.

LSCO is considered an Eligible Training Provider (ETP) by LWC, which is an entity with job training programs that provide Workforce Innovation and Opportunity Act (WIOA)–funded training services. The State of Louisiana has agreed to fund enrollment for any Louisiana resident wishing to enroll in these LSCO job training programs that have been listed as an ETP service.

This exciting partnership means that Louisiana students will have a new source of funding to support their educational goals through specific technical programs at Lamar State College Orange, including Industrial Technology, Class A and Class B Commercial Driver's License, Instrumentation Technology, Mobile Crane Operator Training, Vocational Nursing, and Registered Nursing programs.

## STUDENT SERVICES

## Admissions and Advising

Lamar State College Orange was honored to host the Texas Association of Collegiate Registrars and Admissions Officers (TACRAO) College Fair on our beautiful campus. LSCO and over 20 other schools in Texas and Louisiana had representatives available to speak with students about their current or future college endeavors.

LSCO and Southeast Texas Workforce Solutions co-hosted a Job Fair on LSCO's campus this semester. Students and the local community visited with over 30 employers about potential job openings.

## Student Activities

LSCO is thrilled to have student activities back on campus this semester. Our Student Activities Department planned all summer in preparation to welcome our students back to campus with fun activities. The activities started with Welcome Week, hosted by Student Activities and Student Government Association. Tables were set up across campus providing snacks and school supplies to students during the first week of school.

Student Appreciation Day was held on September 16, and our Gator Campus did not let rain from Tropic Storm Nicholas keep us from having fun. Students enjoyed games, snacks, music, prizes, and free swag in the Student Center Gym. <u>Faculty, staff, and students</u>, <u>including Dr.</u> <u>Johnson</u>, enjoyed stuffing an LSCO Gator!

Mission: IMPROVable, UMass Amherst's premier short-form improv comedy troupe, founded in 1991, provided a gym full of laughter for our students in early October. Students enjoyed the break from studying to participate in this highly interactive comedy experience!

LSCO's annual Octoberfest is back! The Community Trick-or-Treating Event will be held on the LSCO campus on Thursday, October 28. Costume contests, inflatables, games, giveaways, and more are lined up for Octoberfest. The highlight of the evening will be the unveiling and ribbon-cutting of the newly-constructed Gatemouth Plaza.

## Financial Aid

LSCO awarded more than \$170,000 in scholarships to over 300 students in Fall 2021. Over 37% of the Gator student population is receiving financial aid. Our Financial Aid Department has been very busy participating in FAFSA Workshops and Information meetings at our local High School campuses.

## **CAMPUS SPECIFIC ITEMS**

- LSCO welcomed faculty back to campus on August 19 with Dr. Luis Ponjuan as the keynote speaker at the Fall 2021 Convocation. Dr. Ponjuan spoke about engaging two-year college students and meeting them where they are in order to support their educational journey. Dr. Wendy Elmore, Provost/Executive Vice President, led the two-day conference, and department directors provided updates on their various programs.
- LSCO student Steven Wilkerson received a Special Certificate of Congressional Recognition from Congressman Brian Babin's office for completing their 2021 Summer Intern Program. On campus, Steven is a member of the Phi Theta Kappa and the Speech and Debate Team. He hopes to go to law school and become an attorney. We are #GatorProud of Steven!
- The Orange Chamber of Commerce presented the LSCO Employee of the Semester award to Crystal Compton and the Student of the Semester award to Carlos Gutierrez Vilches. Carlos is currently a pre-vocational nursing student and has already completed his Dental Assisting Certificate at LSCO. Faculty members describe Carlos as an active student, demonstrating leadership with positive energy, a desire to learn, and gracious manners. He is not only a successful student himself, but also a wonderful role model for his classmates.

Crystal is the Administrative Assistant III to the Dean of Student Services and the Executive Director of College Affairs. Crystal's immediate supervisor said it best, "To put it simply, Crystal gets things done." Crystal is a passionate, determined, and dedicated employee who always puts our students first. A coworker said, "Crystal has filled numerous roles, at a moment's notice, and has done so with grace and dignity."

LSCO's Learning Technology Director, Alicia Lloyd, has been appointed to the Texas Higher Education Coordinating Board Learning Technology Advisory Committee (LTAC). LTAC serves as a forum for problem-solving and generating ideas to improve digital learning in higher education that reflect the goals of the 60x30TX strategic plan. The committee has 23 voting members and one non-voting student member that represent diverse institutions from across the State and serve in a variety of leadership capacities related to learning technology. Lloyd's appointment began on September 1, 2021, and ends on August 31, 2024. Congratulations to Mrs. Lloyd on this prestigious appointment.

- Dr. Tom Johnson and his wife, Karen, hosted new Lamar University President Dr. Jaime Taylor and his wife, Stacy, on the campus of LSCO in September. "We couldn't be more thrilled that Dr. Taylor has joined us in Southeast Texas to transform lives through education. Dr. Taylor is a product of a two-year school like myself and has shared his passion for two-year degrees with me. We are honored to host him and his wife, Stacy, here at their first visit to our beautiful college on the Sabine," said Dr. Tom Johnson. "I foresee our colleges working incredibly well together in the many years to come. This is the beginning of a beautiful partnership," said Dr. Johnson.
- LSCO is hosting one COVID-19 vaccine clinic per month during the Fall 2021 semester. The clinics are free and open to our faculty, staff, and students, and the community. Moderna and Johnson & Johnson vaccines are available, and Moderna booster shots are available for those who qualify. LSCO is proud to partner with the Orange and Hardin County Health Departments to bring the vaccine clinics to the campus.
- The Association of Collegiate Anglers released their latest update in the Bass Pro Shops School of the Year rankings presented by Abu Garcia, and our LSCO Gators are ranked #14 nationally! We are so incredibly proud of our Gator Fishing Club. They have continued to make a name for themselves on the national stage in just two years of existence. Good luck to our Gators as they continue to participate in tournaments this year.
- The LSCO Speech and Debate Team competed in a virtual tournament hosted by the University of West Florida. There were over 22 colleges representing nine different states with 130 competitors in the competition.

In Novice IPDA Debate, Steven Wilkerson represented LSCO with an undefeated record in four preliminary rounds of competition. Mr. Wilkerson was the first seed going into elimination rounds with wins over Georgia Tech University, Texas Christian University, Valdosta State University, and the University of Texas - El Paso. In Quarter finals, Mr. Wilkerson won a 2-1 decision over the University of Central Florida and then lost in Semifinals to Georgia Tech University. Mr. Wilkerson placed third in the Division and received a 2nd Place Speaker Award over the entire Novice Division. Mr. Wilkerson is a graduate of

West Orange-Stark High School debate team experience. This tournament.



and had no prior speech and was his first academic debate

552



## LAMAR STATE COLLEGE PORT ARTHUR President's Briefing November 2021

#### **GRANT FUNDED PROJECTS AND CONSTRUCTION**

The EDA Grant to renovate and expand the Armory has begun and will continue into 2022.

The newest EDA Grant for the Commercial Driving Training and Examination Center has moved into the design phase. PDG Architects met to discuss the center needs and has completed site and building plans.

The renovation of the Fuller Building was completed mid-July and subsequently occupied. A ribbon cutting was held on September 15, 2021 and attended by elected officials, community leaders, employees, and supporters.

#### FINANCE AND OPERATIONS

For FY2021, LSCPA's actual tuition and fee revenues exceeded our budgeted revenues despite the continued effect of COVID 19 on our community. Our Fall 2021 Semester enrollment has remained relatively flat when compared with Fall 2020, even after offering a "buy one get one free class" or "buy two get two free classes" made possible by our HEERF II Institutional Funds. We are hopeful the Spring 2022 Semester will see a boost to enrollment as a result of the tuition and fee reduction approved by the 87<sup>th</sup> Legislative Session. The approval of the reduction occurred days before the beginning of the Fall 2021 Semester so advertising the reduction was not possible. It was good news to the campus that the prison system has allowed the return of face-to-face classes. The return to a more traditional schedule is planned so there is optimism that the Spring Semester will reflect favorable enrollment trends.

## ACADEMIC AFFAIRS

LSCPA celebrated *National Hispanic Serving Institution Week* with multiple events, hosted by the Pathway to Excellence office (Title V). The events included the grand opening of the renovated Ruby Fuller Building, which houses several classrooms, offices, a tutoring center, and meeting spaces. The week concluded with a festival celebrating Hispanic culture with music, food, and games.

Allied Health students continued their tradition of recognizing and honoring First Responders in commemoration of the 20th anniversary of September 11<sup>th</sup>. Breakfast was delivered to the community fire stations and police departments.

LSCPA's Small Business Development Center's new Director, Dana Espinal reports that in September 2021 the Center facilitated seven business openings, created 13 jobs, and helped retain 18 jobs in the area.

Ten new full-time faculty started teaching at LSCPA this fall, and all of them are participating in the VPAA's Seminar Series for New Faculty, in which a host of instruction-related topics are discussed, including pedagogy, classroom management, instructional assessment, professional development, and more. The faculty are embracing the opportunity to develop cross-disciplinary relationships and to discuss issues related to teaching.

## ENROLLMENT

The campus experienced an enrollment decline last fall as a result of COVID 19. Enrollment for the Fall 2021 Semester increased slightly (.4%) when compared to the previous year.

#### WORKFORCE TRAINING AND CONTINUING EDUCATION

Construction continues on the EDA Grant for Armory renovation.

Commercial driving training remains strong and classes continue and private classes for local trucking companies are ongoing. An additional site for commercial driving is being planned and faculty are in the process of being hired.

The Commercial Truck Driving Training and Examination Center has moved into the architectural phase.

The College has reopened classes in scaffolding to support BrandSafway in its local contracts.

#### **STUDENT SERVICES**

**Academic Advising and Retention.** The department welcomed a new Director of Academic Advising and Retention in October and has begun preparations to advise international students.

**The Office for Disability Services (ODS)**. The biannual Disability Awareness Days event was held in November. The event was held over a two-day period to reach all students. Faculty and staff were also trained during this event to assist students with disabilities and students who met the criteria of Special Populations (Perkins).

Admissions and Registration. Admissions and Registration has begun processing international students' applications for Spring 2022 Semester. Two new employees, an Assistant Director of Financial Aid and Financial Aid Specialist were also welcomed. The office has implemented the first web bot, Arthur the Seahawk, to the LSCPA website to assist students with information and access 24 hours a day, seven days a week.

**Enrollment Services.** The Enrollment Service team attended 48 enrollment events, assisting with the admissions application, completing the FAFSA/TASFA applications, and hosted Parent Night events to make the transition easier for seniors and their families. The department also held a Seahawk Saturday enrollment event on campus for prospective students and parents.

**Financial Aid.** A total of \$531,130.00 of the HEERF II Coronavirus Response and Relief Supplemental Appropriations Act, or CRRSAA, was spent for the Fall 2021 Semester to assist students. The department also held a Financial Aid week during the month of October.

**Student Activities.** Student Activities held a total of 21 events and activities, including Welcome Week, Constitution Day, Hispanic Heritage Month celebrations, Bingo, Build-A-Bear and movie nights. Wellness and educational programs also took place as well as awareness events, such as the Breast Cancer Awareness walk, Domestic Violence Awareness day, and a *Dia de los Muertos* event.

#### INFORMATION TECHNOLOGY SERVICES

The Office of Information Technology is in the process of implementing cloud based SmartCatalog software that will greatly enhance the college's process of creating, maintaining, and publishing the college catalog. The Office of Information Technology has begun the process of implementing Finance Fixed Assets component of the Banner finance system in preparation for the SPA system being decommissioned at the end of August 2022 per state comptroller's office. The implementation will include TSUS, LSCO, and LIT and should be completed in 4th quarter of 2021.

The Office of Information Technology is assisting Lamar State College Orange with the Argos reporting and other Banner related projects. Several projects have begun including but not limited to the implementation of a new shared work order system, Infrastructure assessment and possible network refresh.

The Office of Information Technology is in the process of evaluating a new VOIP solution to replace outdated PBX switch. The system will be a state-of-the-art system capable of interfacing with O365 and Microsoft Teams. The system is also expected to be implemented at LSCO. The system has been evaluated and tested. Procurement is expected in early 4th guarter of 2021.

The Office of Information Technology continues to assess and make necessary changes to the college's Electronic and Information Resources (EIR) Accessibility posture.